



Understanding the Hygroscopic Properties of BC/OC Mixing States: : Connecting Climate and Health Impacts of Anthropogenic Aerosol

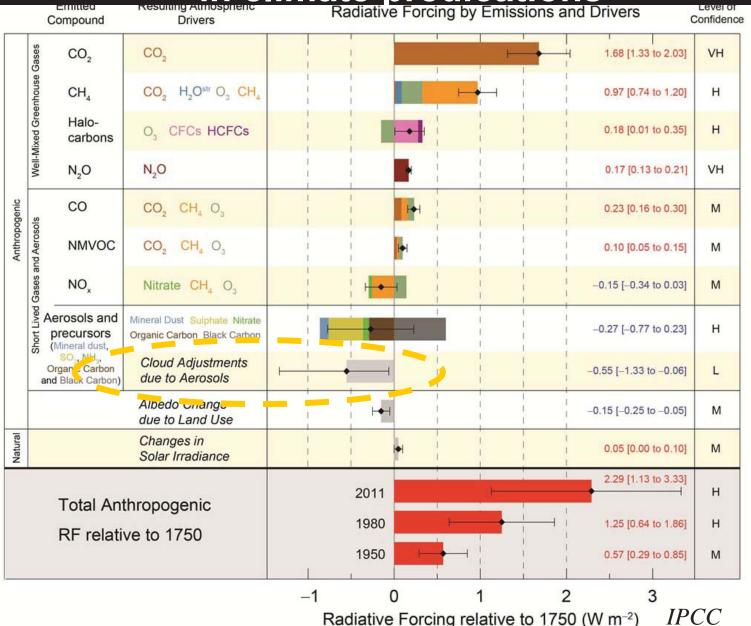
<u>Akua Asa-Awuku</u>

¹ University of California-Riverside Dept of Chemical and Environmental Engineering Bourns College of Engineering Center of Environmental Research and Technology

Funding: EPA Black Carbon STAR November 13th, 2014 UNIVERSITY OF CALIFORNIA, RIVERSIDE

Clouds contribute the greatest uncertainty

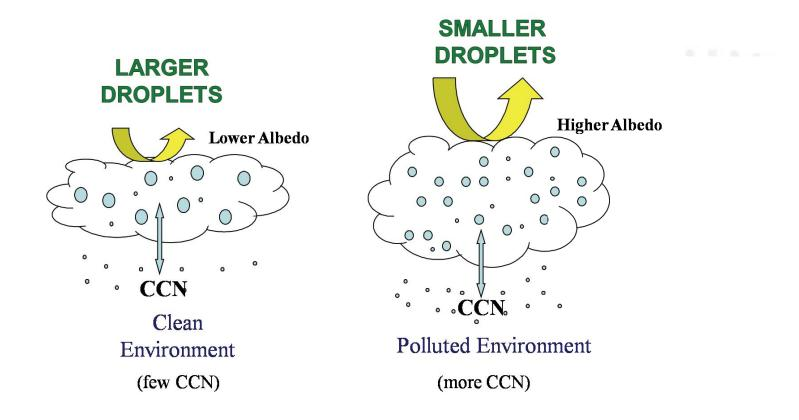
in climate predications Radiative Forcing by Emissions and Drivers



RELEVANT PROPERTIES OF COMPLEX CCN

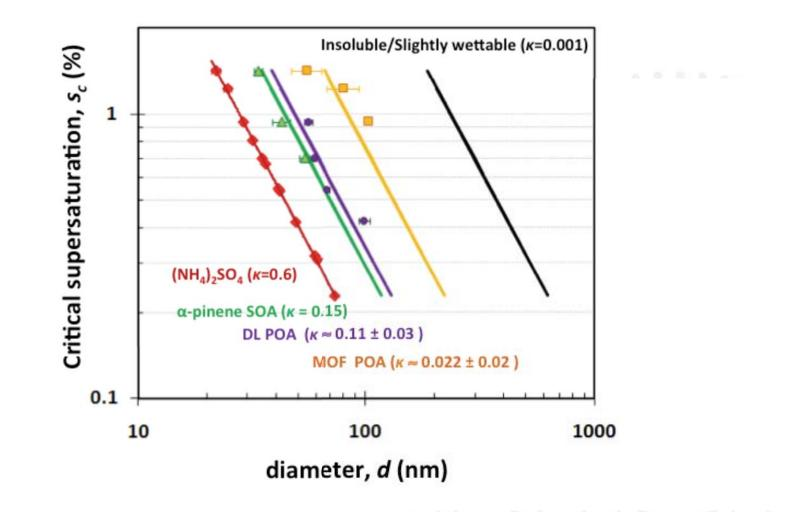
<u>Cloud condensation nuclei (CCN)</u> activate and become cloud droplets

The ability to be CCN depends on particle size and chemistry



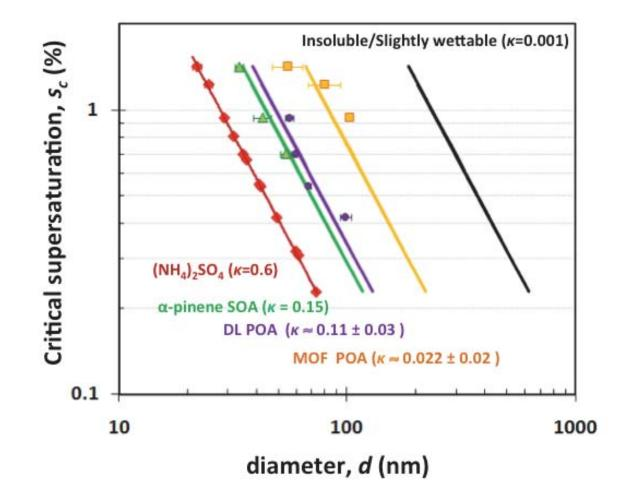
<u>Cloud condensation nuclei (CCN)</u> activate and become cloud droplets

The ability to be CCN depends on particle size and chemistry



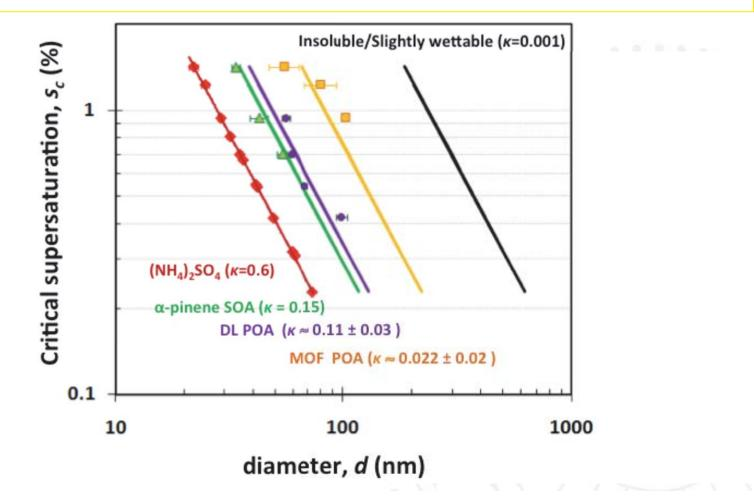
The more complex the aerosol source,

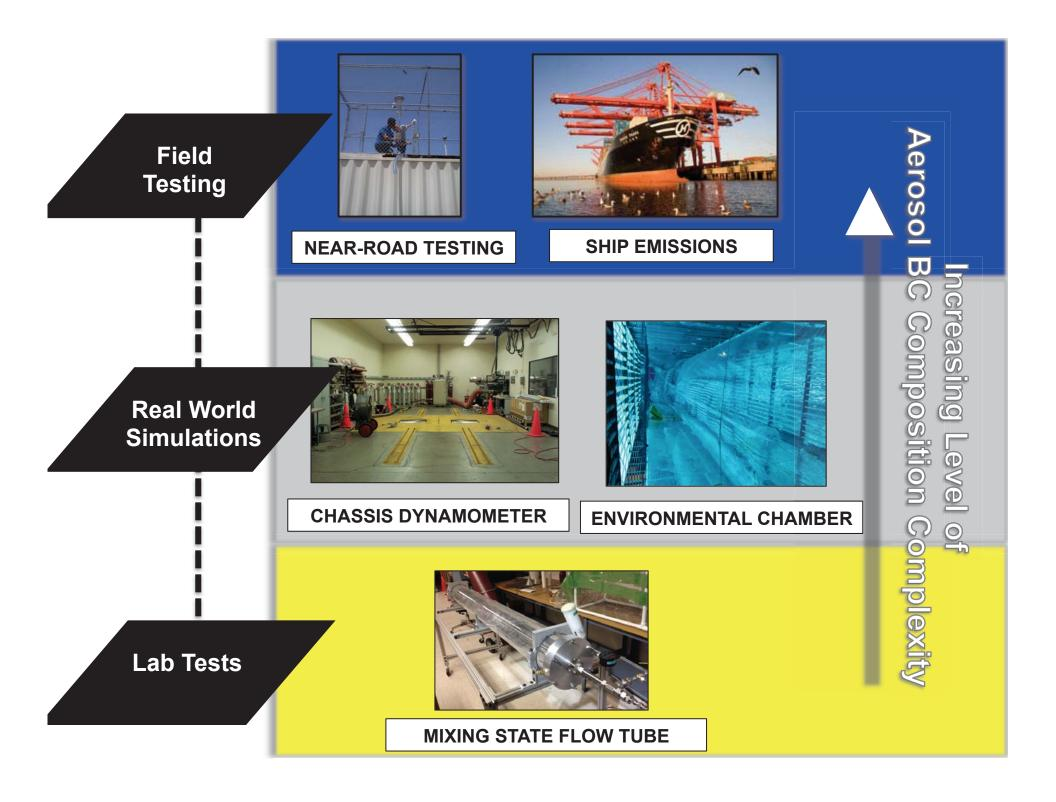
the more difficult it becomes to characterize the changing chemical and physical properties of the CCN.



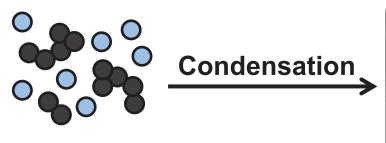
The apparent hygroscopicity of complex CCN can be modified


Prevalent assumptions can shift the perceived the single hygroscopicity parameter κ for complex CCN by 100% or more





OUR APPROACH TO COMPLEX HYGROSCOPIC PARTICLES





Source: NASA : Black Carbon Cloud Droplets (artist rendition)

(1) Provide Fast Measurement Techniques for Real-World BC Sources

(2) Characterize changes in Physical and Chemical Properties that can alter perceived Hygroscopicity of BC sources

(3) Refine Analysis Methods for complex CCN Mixing States



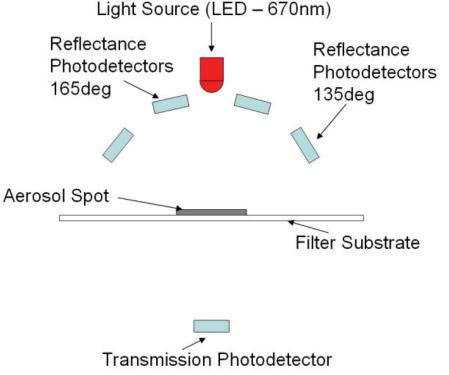
Part 1: Vehicle Emission Sources

- 1) Traffic-related sources are a known emitter of particulate matter and black carbon aerosol
- 2) Exposure within 30 m of roadway traffic has been known to affect respiratory functions

Multi-Angle Absorption Photometer

- Black Carbon (BC) is measured with a Multi-Angle Absorption Photometer (MAAP)
- The MAAP uses multiple light sources to determine the reflective aerosol properties





*University of Manchester, Centre for

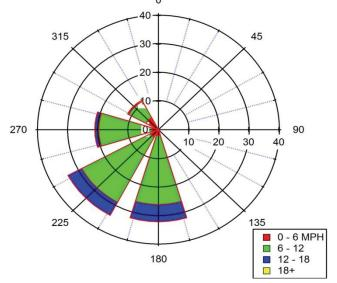


I-710 Highway Field Measurements

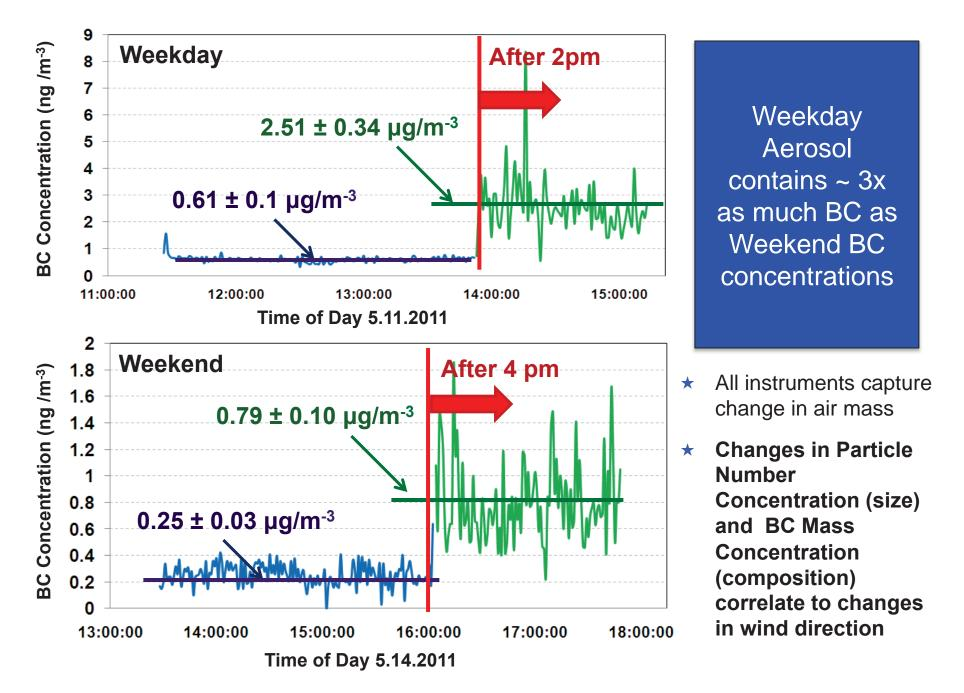
- ★ Instrument trailer was located 15 meters downwind of freeway
- Study focuses on measurements from two different days
 - ★ Weekday May 11th and
 - ★ Weekend May 14th







Changes in BC Concentration due to Wind Direction



Differences in <u>Weekday</u> Particle Distribution **Butanol** Particle Size (Dp, nm) 2-100-8 30x10³ 2-10____ 20 1:00 PM 2:00 PM 3:00 PM 4:00 PM Time (PDT) Water 2-10 Particle Size (Dp, nm) 100_____ 6-2-10-2:00 PM 3:00 F Time (PDT) 3:00 PM 1:00 PM 4:00 PM Weekday May 11th, 2011

How are Particles sized?





TSI 3081 Electrostatic Classifier

 Dry Particles are first size selected with an electrostatic classifying system

Scanning Mobility Particle Sizer (SMPS)

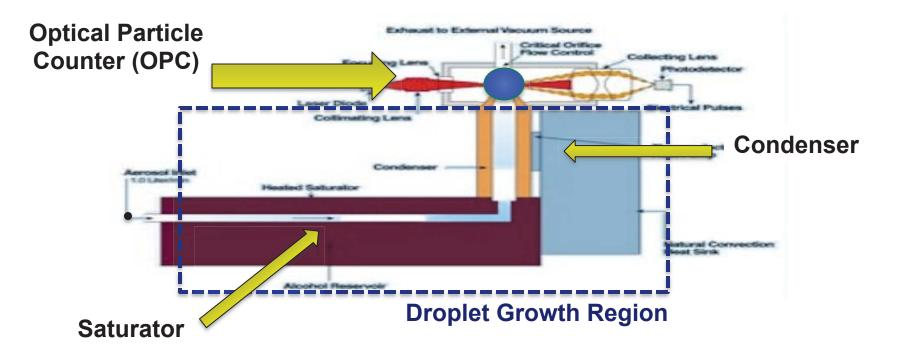
- Long DMA (TSI 3081) selects sizes in the range of 5 to 350 nm
- Uses a Kr-85 radiation source to charge the aerosol
- Then applies a voltage in which electron mobility will size select the particles

Mono-disperse particles then flow into the Condensational Particle Counter (CPC) to be counted

How are Particles counted?



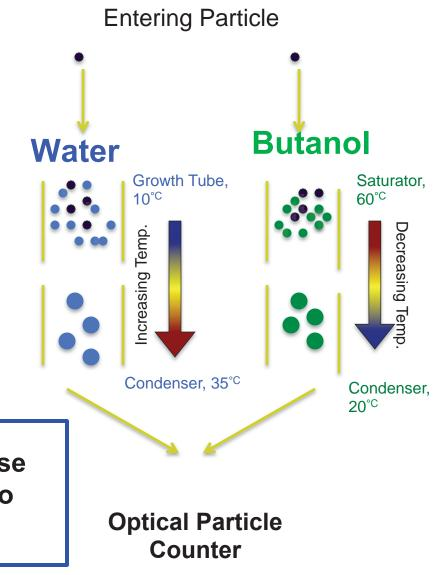
- Dry nanoparticles are exposed to a supersaturation region in which wetted droplets are grown to micron sizes
- ★ Condensational Particle Counters (CPC) detects larger micron size droplets with an optical particle counter (OPC)
- ★ CPC supersaturation is generated with two different working fluids, Butanol (TSI 3772) and Water (TSI 3785)



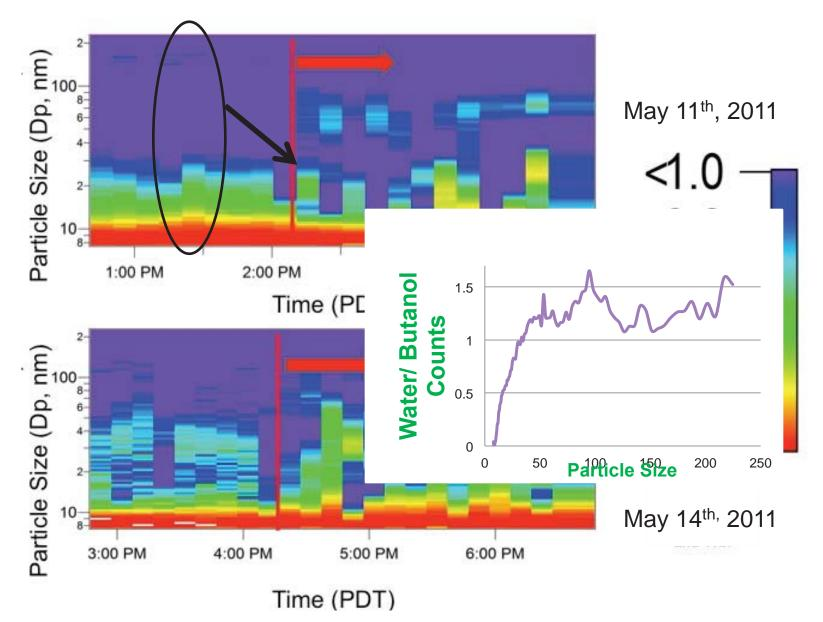
Understanding Particle Counters

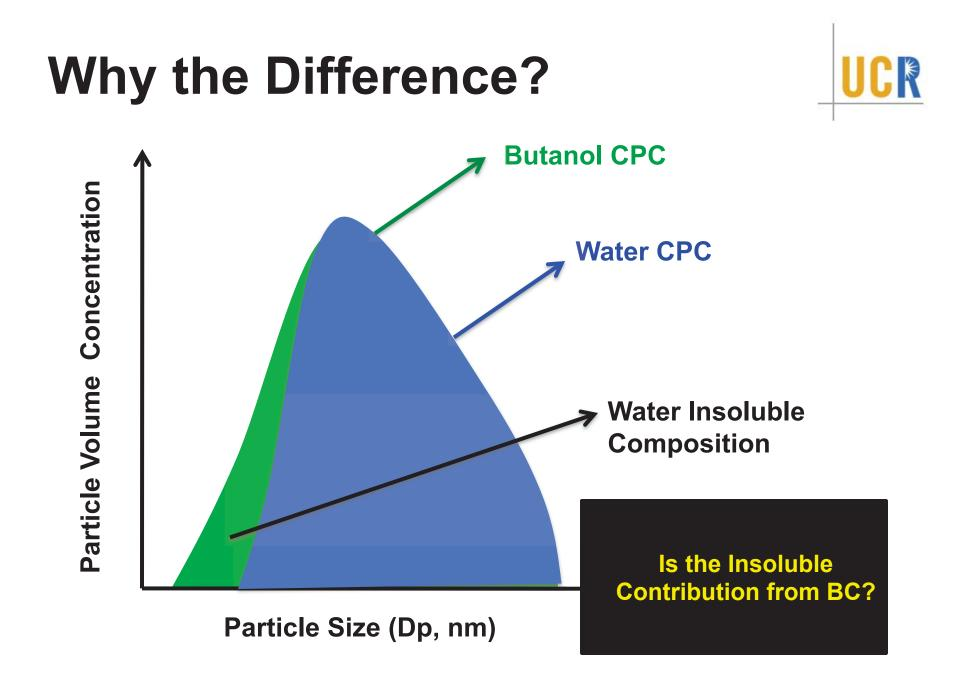
- ★ <u>Water</u> and <u>Butanol</u> CPCs_exploit temperature and mass transfer principles to grow droplets
 - Butanol has a lower vapor pressure than and is larger in size (> Mol. wt) than air
 - Larger Butanol vapors diffuse more slowly than both air and water
 - ★ Butanol vapors are cooled to condense and grow droplets

Water vapor from wetted walls diffuse <u>faster</u> than air and must be <u>heated</u> to condense on dry particles



Counting Efficiency, Ratio of Water / Butanol





Summary



Aerosol Science and Technology

Publication details, including instructions for authors and subscription information: http://www.tandfonline.com/loi/uast20

A Unique Online Method to Infer Water-Insoluble Particle Contributions

Daniel Short^{ab}, Michael Giordano^{ab}, Yifang Zhu^c, Phillip M. Fine^d, Andrea Polidori^d & Akua Asa-Awuku^{ad}

^a Department of Chemical and Environmental Engineering, University of California–Riverside, Riverside, California, USA

^b College of Engineering, Center for Environmental Research and Technology, University of California–Riverside, Riverside, California, USA

^c Department of Environmental Health Sciences, University of California–Los Angeles, Los Angeles, California, USA

^d South Coast Air Quality Management District, Diamond Bar, California, USA Accepted author version posted online: 23 Apr 2014.Published online: 25 Jun 2014.

***** BC is prevalent at all times in near-roadway measurements

 The Butanol (TSI 3772) and Water based (TSI 3785) CPCs report significantly different particle size and number concentrations for traffic-related aerosol.

Summary



Aerosol Science and Technology

Publication details, including instructions for authors and subscription information: http://www.tandfonline.com/loi/uast20

A Unique Online Method to Infer Water-Insoluble Particle Contributions

Daniel Short^{ab}, Michael Giordano^{ab}, Yifang Zhu^c, Phillip M. Fine^d, Andrea Polidori^d & Akua Asa-Awuku^{ad}

^a Department of Chemical and Environmental Engineering, University of California–Riverside, Riverside, California, USA

^b College of Engineering, Center for Environmental Research and Technology, University of California–Riverside, Riverside, California, USA

^c Department of Environmental Health Sciences, University of California–Los Angeles, Los Angeles, California, USA

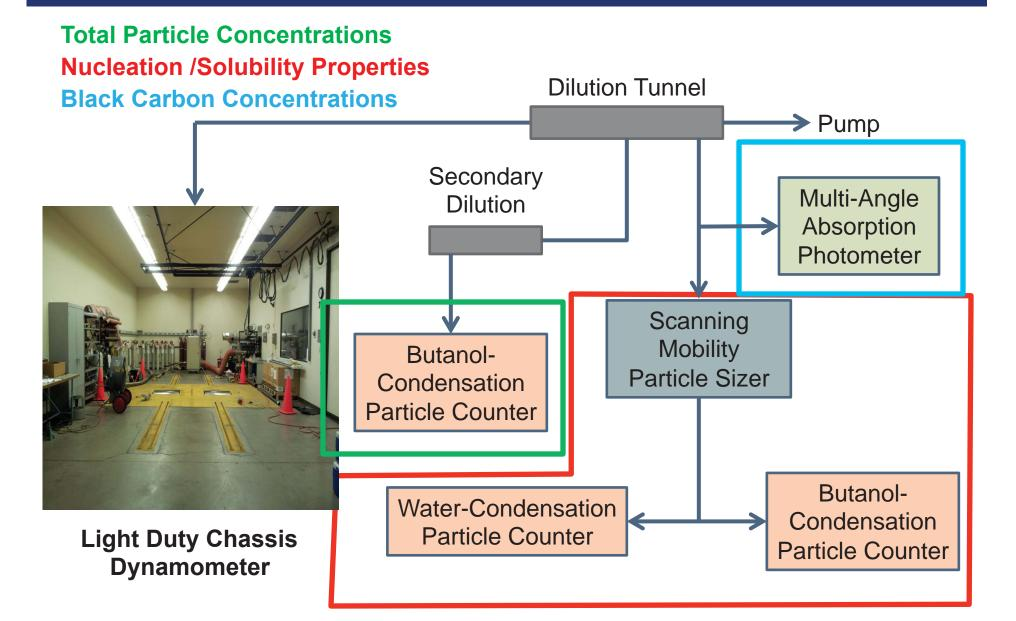
^d South Coast Air Quality Management District, Diamond Bar, California, USA Accepted author version posted online: 23 Apr 2014.Published online: 25 Jun 2014.

★ On average, <u>there are more butanol particle counts</u> than there are water particle counts for sizes less than 100nm.

★ Below 30nm, the W-CPC is less than 50% efficient

Can we apply these measurements to controlled vehicle tests?

UCR CE-CERT Dynamometer Facilities



Impacts of BC Emissions



How will changes in 1) vehicle technology and 2) fuels impact emissions?

- Vehicles emit carbonaceous particles that can be water-insoluble and or black carbon concentration
 - Changes in water-insoluble/ BC composition will modify heterogeneous particle nucleating behavior
- Changes in fuel combustion will modify vehicular emissions
 - Gas phase, particle composition and concentration
- Changes in Vehicle Technology cam modify vehicular emissions

2 Gasoline Engine Technologies Tested

Port Fuel Injection (PFI)

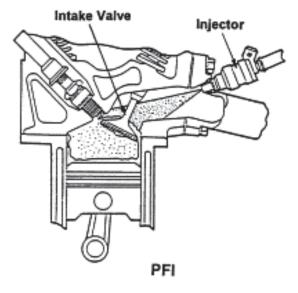
Gasoline Direct Injection (GDI)



 Mixes fuel and air together before injection into the combustion chamber (Zhao et al. 1999)

Vehicles tested using this technology:

- 2007 Honda Civic and Dodge Ram
- 2012 Toyota Camry





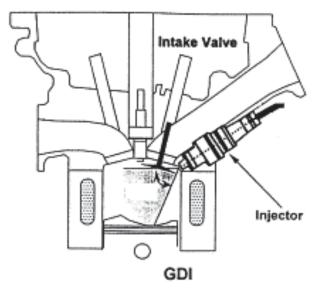




2 Gasoline Engine Technologies Tested

Port Fuel Injection (PFI)

Gasoline Direct Injection (GDI)



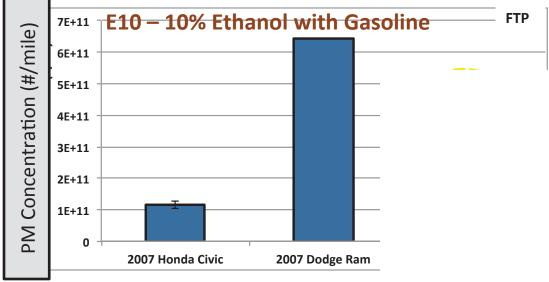
- GDI Vehicles have increased fuel efficiency when compared to the typical PFI (Zhao et al. 1999)
 - Gasoline and air are mixed in the combustion chamber;
- Vehicles tested using this technology:
 - 2012 Kia Optima
 - 2012 Chevy Impala





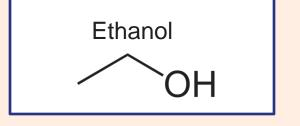
PFI vs. GDI Engine Technology impacts PM Number

- Larger Volume Engines will produce more Particles
 - 2007 Dodge Ram- 5.7L 8-Cylinder Engine
 - 2007 Honda Civic- 1.8L 4-Cylinder Engine
- The Newer PFI Technology can produce fewer particle emissions
 - 2012 Toyota Camry- 3.5L 6-Cylinder Engine
- PFI vehicles produce fewer particles than GDI.
 - 10 times the order of magnitude of particle emitted by a GDI than a PFI

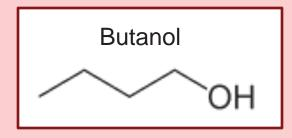


Port Fuel Injection Vehicles (PFI)

Fuel Chemistry and Alcohol Blends



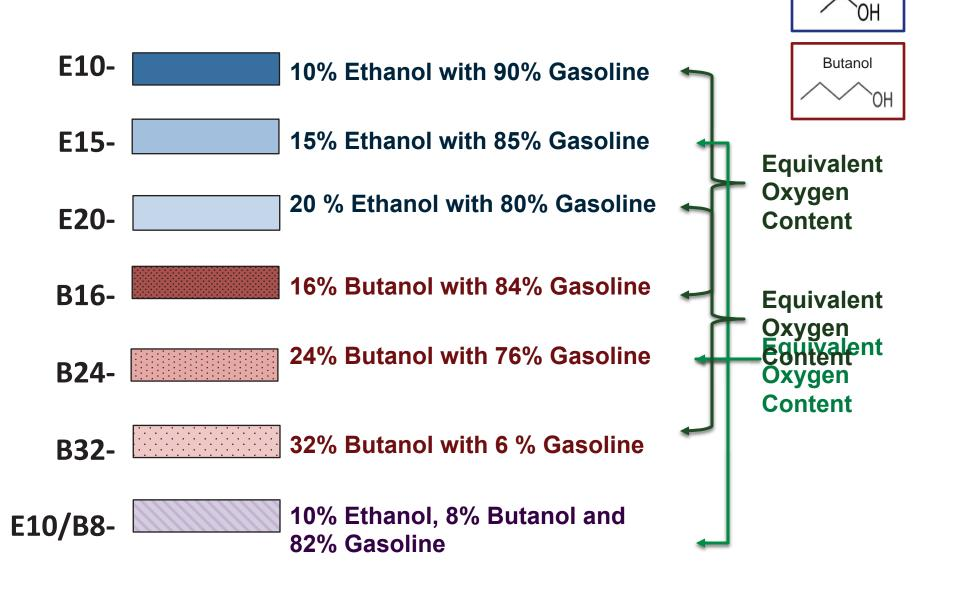
- ✤ Molecular Weight = 46.07 g mol⁻¹
- Flash Point is 15°C
- Renewable Fuel made from corn and other biomaterials
- Pure Form has a higher Octane
 Number than Gasoline
- 95% of U.S. gasoline contains ethanol fuel blend (E10)



- Molecular Weight = 74.12 g mol⁻¹
- Flash Point is 35°C
- Butanol can be produced using existing ethanol production facilities with few modifications
- Butanol, compared to ethanol, has a lower vapor pressure and is more easily blended with gasoline
- B16 is the oxygenated equivalent of E10 fuel

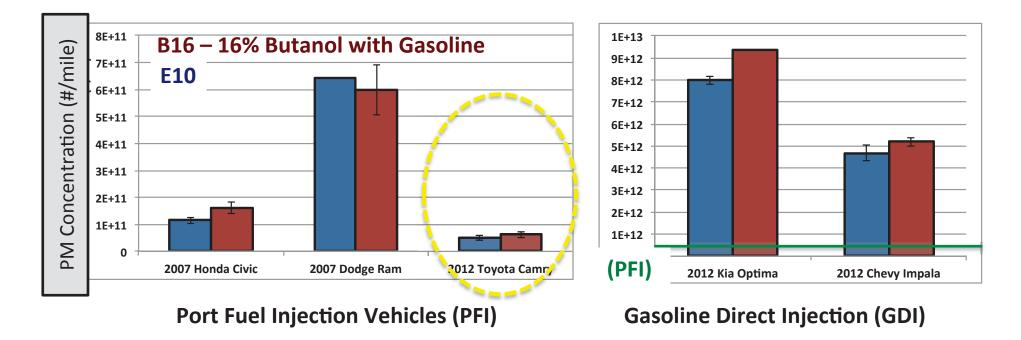
Seven Alcohol Fuel Blends

Ethanol

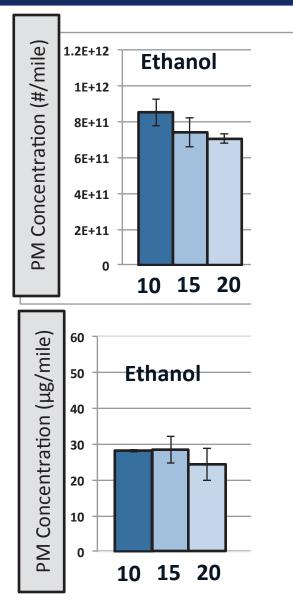


B16 and E10 Emissions

- Again PFI vehicles produce fewer particles than GDI vehicles.
- B16 Fuel blends can produce more particles than E10 emissions
 - Butanol has a lower vapor pressure, easily mixed with gasoline, and more likely to form lower-vapor pressure products during combustion



Fuel Blend Composition Affects PM Number



Port Fuel Injection Vehicle (PFI)

Does Driving Cycle/ Measurement Protocol Matter? Yes!

- Higher Oxygenated Content for a given fuel blend reduces PM Number and Mass concentrations for the FTP cycle
- Equivalent oxygenated Butanol Fuels B24 and B32 produce less particles than Ethanol Blend Counterparts.

Driving Cycles

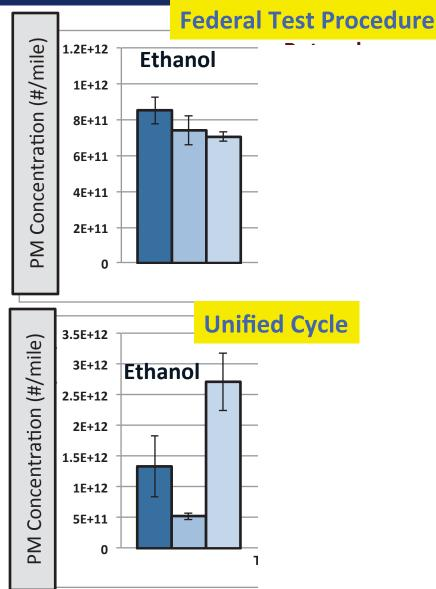
Federal Test Procedure (FTP)

Developed by the Environmental Protection Agency

Unified Cycle (UC)-

Developed by the California Air Resources Board)
 better represents California driving styles

Driving Cycle Affects PM Concentrations

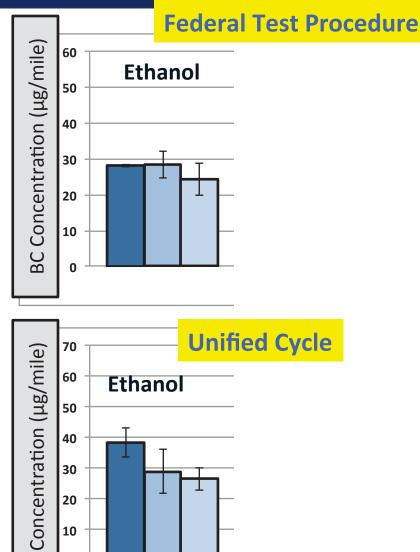


E10- E15- E15- E20- E20-

- More particles can be produced in the Unified Cycle with the Toyota Camry
- And there is a greater variation in fuel emission results

Port Fuel Injection Vehicle (PFI)

Black Carbon Concentrations modified by Fuel Blends



40

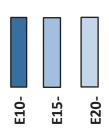
30

20

10

0

BC

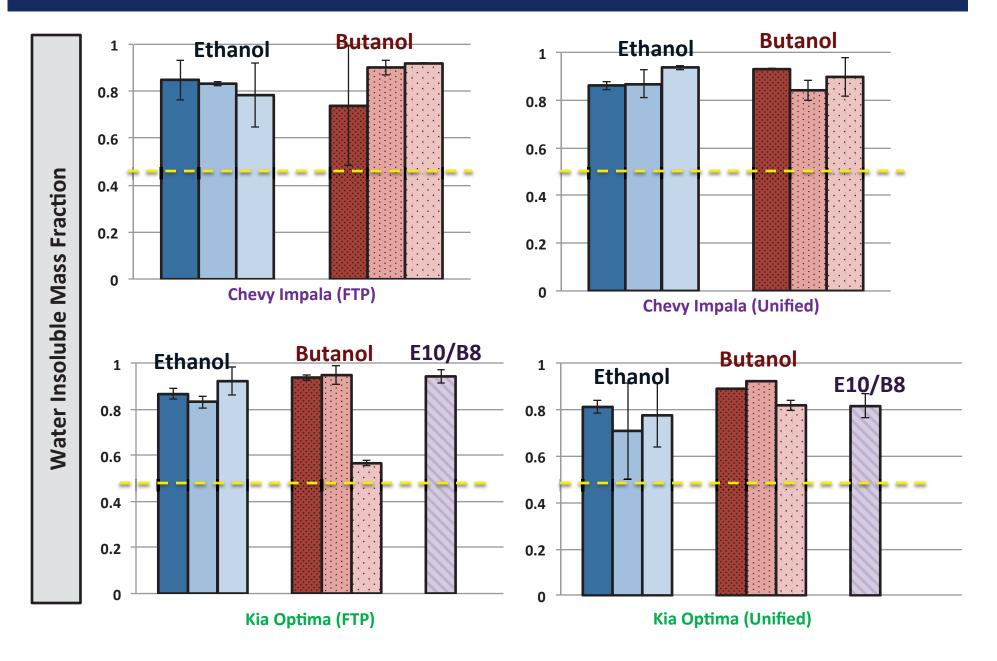


More Black Carbon Produced in Unified Cycle; consistent with greater PN concentration

> **The Particle Composition will vary** by Fuel type and **Driving Cycle**

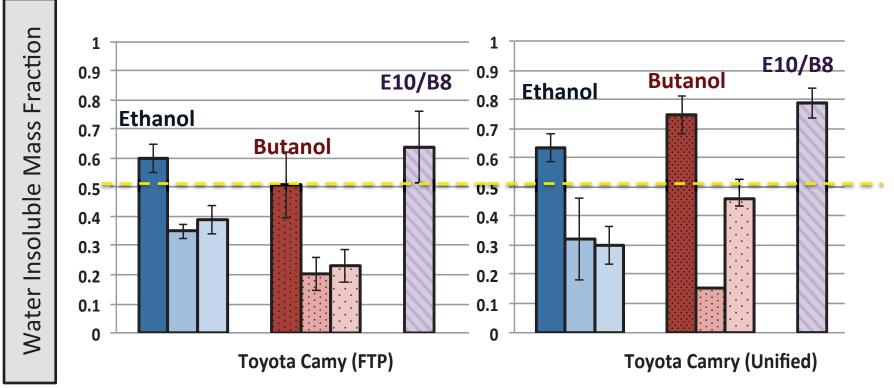
Port Fuel Injection Vehicle (PFI)

GDI Water Insoluble Mass Fraction



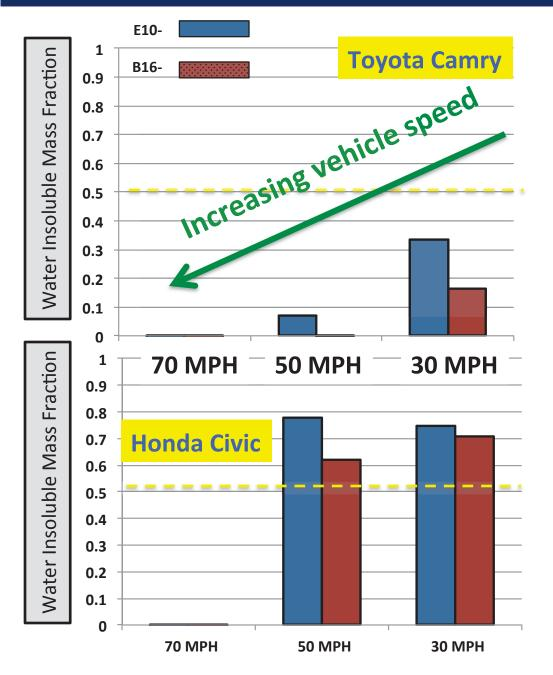
PFI Water Insoluble Mass Fraction

- 2012 Toyota Camry produces mostly water soluble aerosol
 - Oxygen content for and butanol the hygroscopicity of the particles
 - E10/B18 produces the most insoluble particles.



• The properties of the fuels are not additive

Higher speeds produce water-soluble particles



- The chemical composition of aerosol from steady-state emissions is
 NOT the same as the emissions tested on driving cycles.
- This is true for Varying Fuels, Vehicles, and Cycles

Summary

- On average, PN and BC concentrations were shown to decrease with larger concentrations of butanol and ethanol gasoline mixtures
 - Alcohol fuel blends can modify particle size, number, mass, and composition,
- GDI Vehicles emit 10 times more particles than PFI vehicles, even though they have better fuel economy.
- Of the vehicles tested the 2012 Toyota Camry had the fewest PM emissions for every fuel type
- PFI emissions can be more water-soluble compared to the GDI particle emissions
- Emission Particle hygroscopicity is dependent on vehicle speed.

Summary



| Evaluating Particulate Emissions from a Flexible Fuel Vehicle with Direct Injection when Operated on Ethanol and Iso-butanol Blends | 2014-01-2768 Published 10/13/2014 |
|--|--------------------------------------|
| George Karavalakis, Daniel Short, Vincent Chen, Carlos Espinoza, Tyle Thomas Durbin, Akua Asa-Awuku, and Heejung Jung University of California | r Berte, |
| Leonidas Ntziachristos and Stavros Amanatidis Aristotle University of Thessaloniki | |
| Alexander Bergmann Instrumentation and Control Systems | |
| CITATION: Karavalakis, G., Short, D., Chen, V., Espinoza, C. et al., "Evaluating Particulate Emissions Vehicle with Direct Injection when Operated on Ethanol and Iso-butanol Blends," SAE Technical Pape 2014, doi:10.4271/2014-01-2768. | |
| Copyright © 2014 SAE International | |
| Contents lists available at ScienceDirect | × |
| Fuel | |


Fuel

journal homepage: www.elsevier.com/locate/fuel

Evaluating the regulated emissions, air toxics, ultrafine particles, and black carbon from SI-PFI and SI-DI vehicles operating on different ethanol and iso-butanol blends



Georgios Karavalakis^{*}, Daniel Short, Diep Vu, Mark Villela, Akua Asa-Awuku, Thomas D. Durbin University of California, Bourns College of Engineering, Center for Environmental Research and Technology (CE-CERT), 1084 Columbia Avenue, Riverside, CA 92507, USA



ENVIRONMENTAL CHAMBER

Part 2: BC from Biomass Burning Sources

Biomass Burning (BMB)

- Biomass burning is a widespread phenomena that is a major source of global aerosol emissions (2-5 petagrams C/yr) (Crutzen and Andreae, 1990)
 - Burning can be anthropogenic: it is a common agricultural practice in land use management, especially in the tropics
 - It can also be biogenic: eg. Wildfires
- Biomass burning emissions are a complex mixture gases and aerosols



The Rim Fire in Yosemite National Park (8/22/2013) which covered over 340 mi². Source: NASA Earth Observatory

- Biomass burning aerosol emissions can directly absorb or scatter light
- Emissions from biomass can be cloud condensation nuclei (CCN) active (e. g. Englehart et al., 2012; Petters et al., 2009; Giordano et al 2013; 2014)



Getting closer to Ambient: *From Filters to Chambers*

Manzanita and Chamise are common shrubs in Southern California (Keeley and Davis, 2007)

★ in wildfires shrubs <u>can account for</u> <u>nearly 80% of all biomass burned</u> (Clinton et.al.,2006)

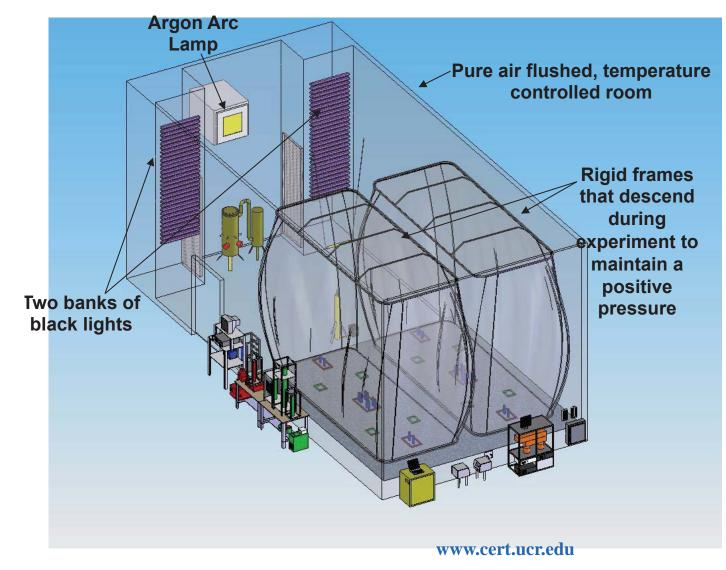


Manzanita Chamise

We explore online aging of dilute concentrations of BMB aerosols with particular attention to CCN ability as a function of photochemical aging.

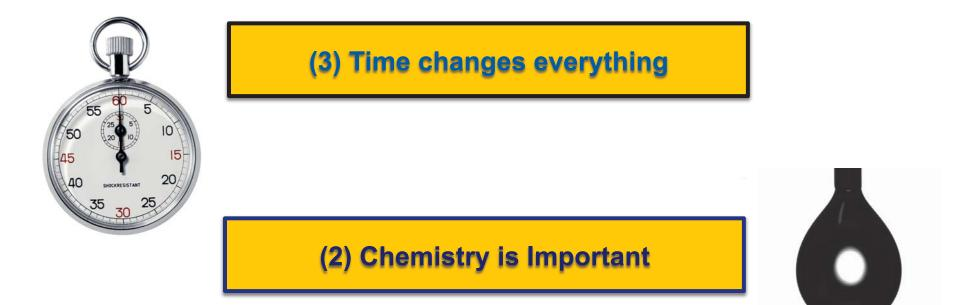


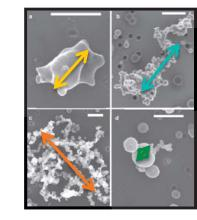
UCR/CE-CERT Environmental Chamber



- Dual 90 m³ Teflon reactors
- Entire room is temperature controlled (5-45C ±1°C)
- 200 kW Argon arc lamp or 80 115 W 4ft blacklights
- Humidification (dry <0.1 % to humid)
- Enclosure continually flushed with pure air

CCN RELEVANT PROPERTIES OF BIOMASS BURNING

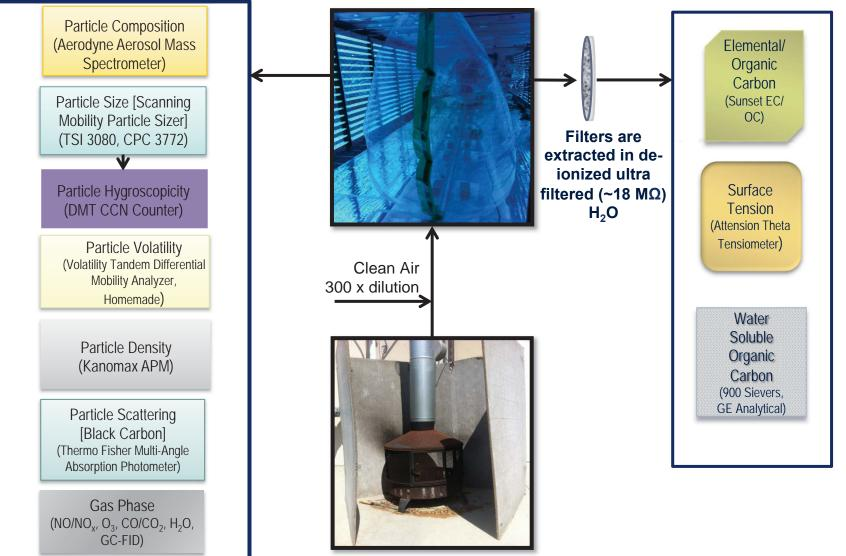


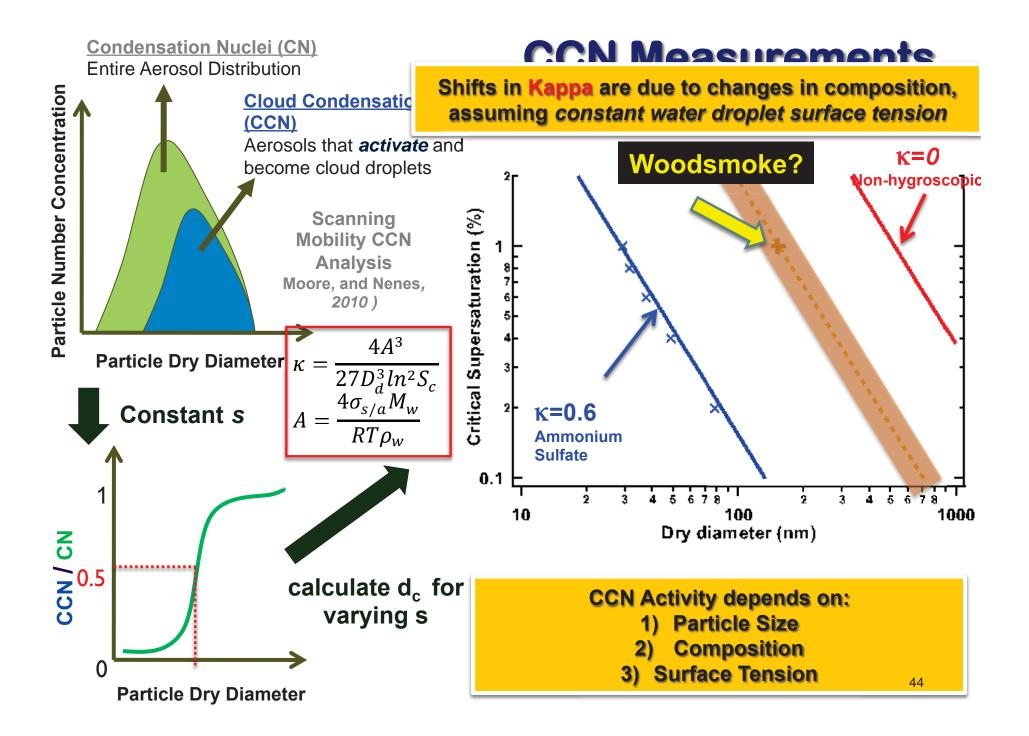


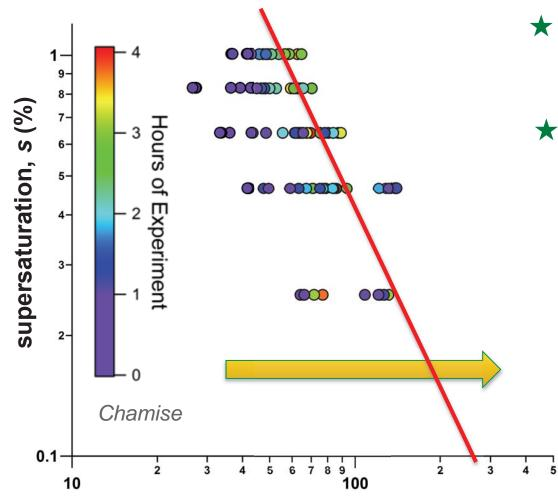
(1) Size Does Matter

Online

Instrumentation Offline



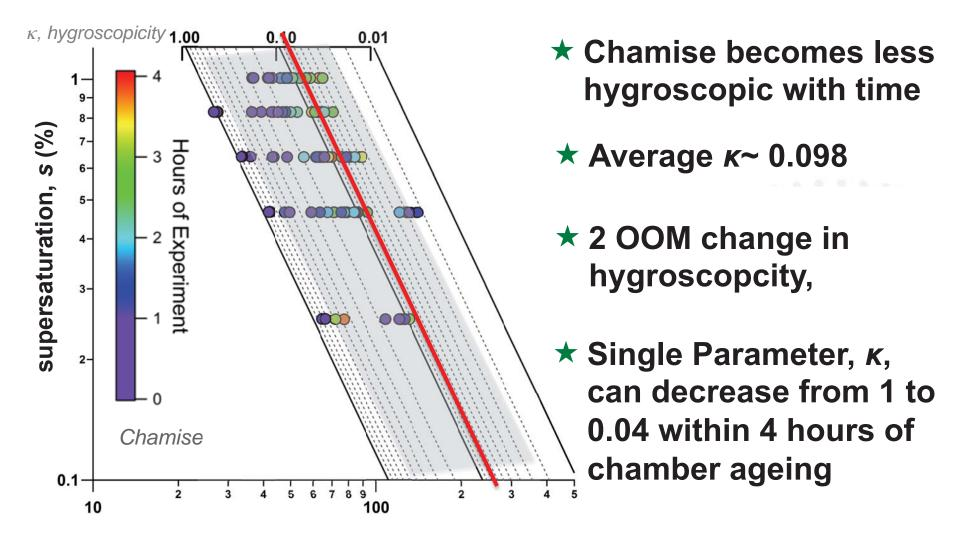




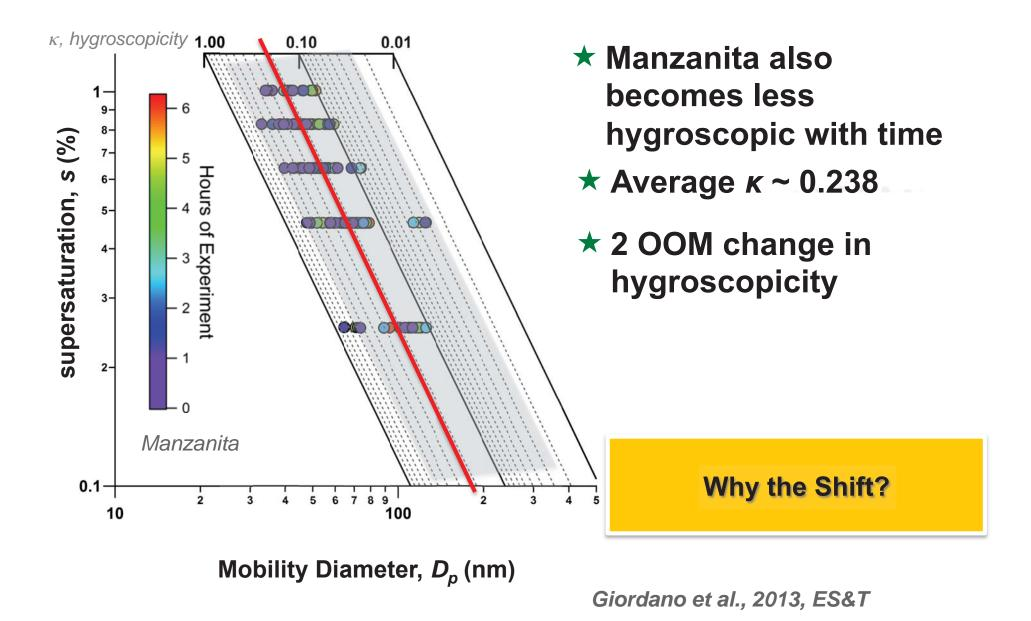
Mobility Diameter, D_{p} (nm)

 Chamise becomes less hygroscopic with time

★ Average *κ*~ 0.098



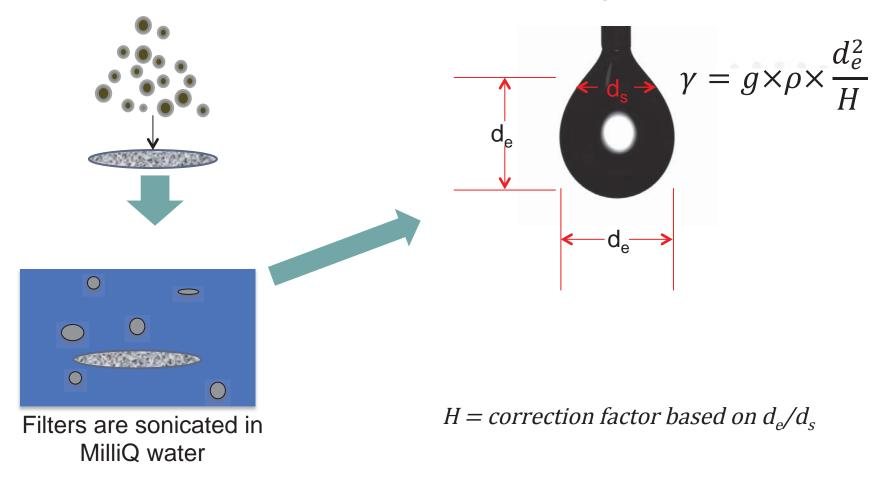
Mobility Diameter, D_{p} (nm)



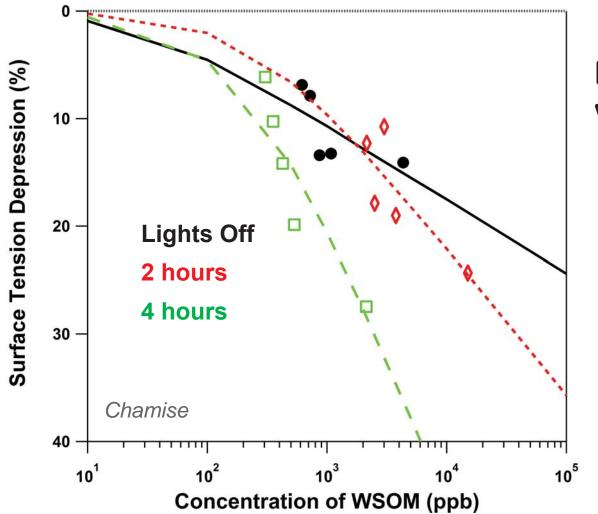
Surface Tension Measurement

Aerosols are deposited onto a Teflon filter

Samples are photographed with a Pendant Drop Tensiometer (PDT) and the <u>Young-Laplace Equation</u>

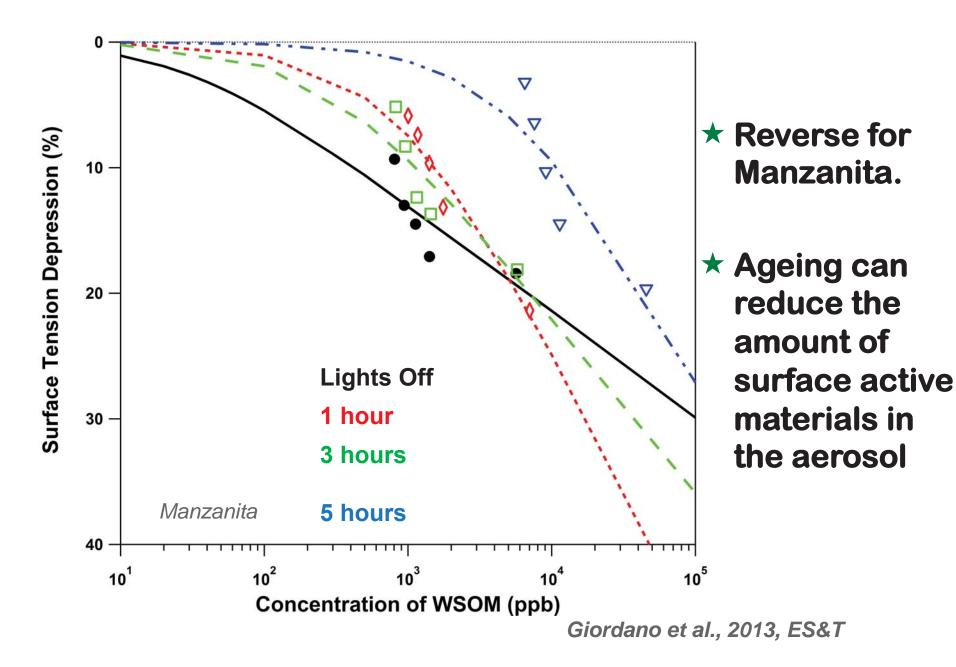


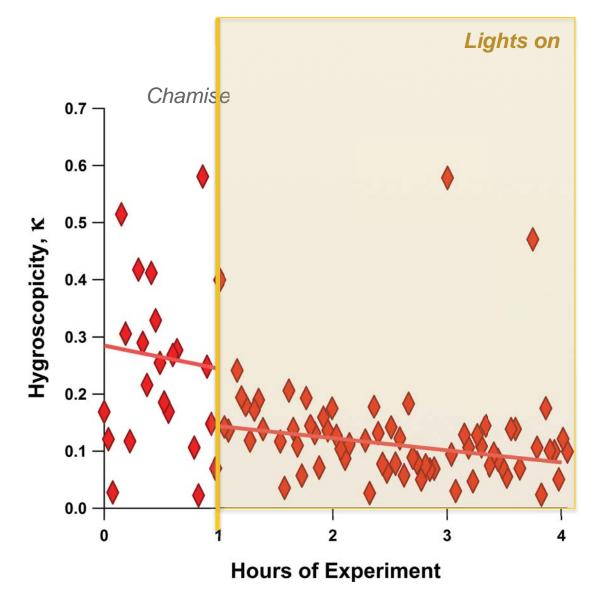




More surfactants with time

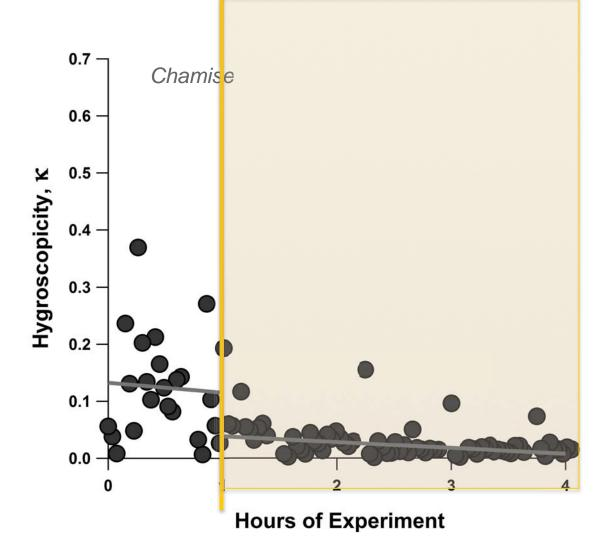






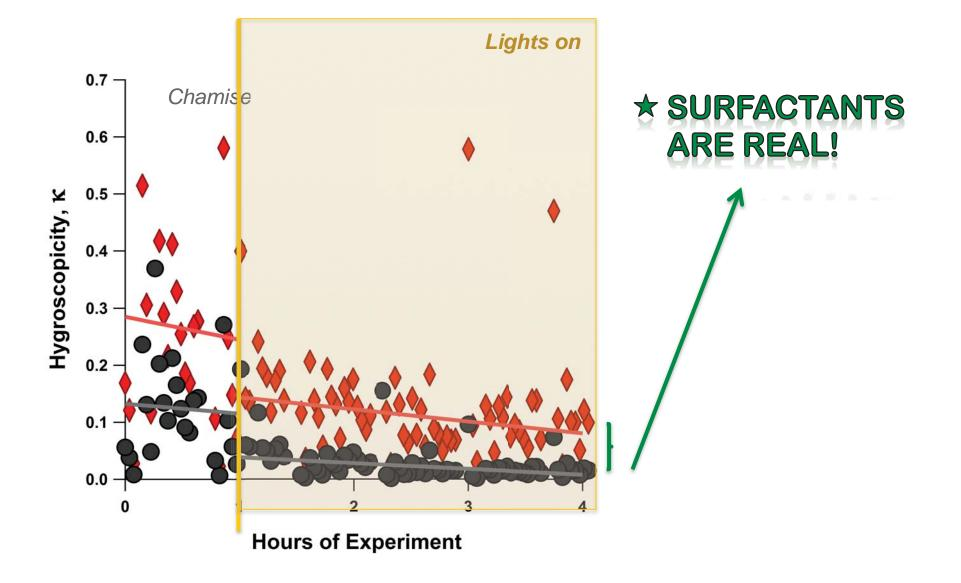
 ★ The apparent κ shows the material is hygroscopic

* solute κ must be corrected for σ

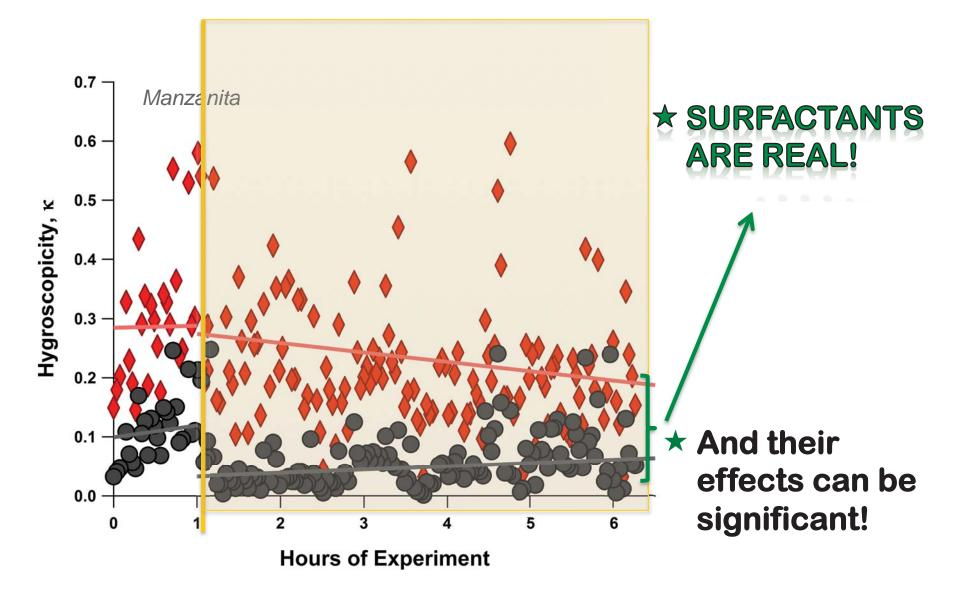


★ The corrected
 CCN κ derived
 values are
 much lower

★ Lower values Consistent with values observed with HTDMA data sets



UCRIVERSITY OF CALIFORNIA

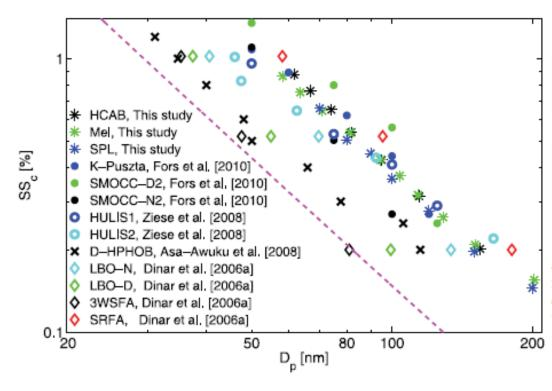


Surfactants are never the same!

Hygroscopic growth and CCN activity of HULIS from different environments

Thomas B. Kristensen,¹ Heike Wex,² Bettina Nekat,² Jacob K. Nøjgaard,³ Dominik van Pinxteren,² Douglas H. Lowenthal,⁴ Lynn R. Mazzoleni,⁵ Katrin Dieckmann,² Christian Bender Koch,¹ Thomas F. Mentel,⁶ Hartmut Herrmann,² A. Gannet Hallar,⁷ Frank Stratmann,² and Merete Bilde¹

Received 21 June 2012; revised 21 September 2012; accepted 29 September 2012; published 28 November 2012.



(3) Time changes everything

UC RIVERSITY OF CALIFORNIA


(2) Chemistry is Important

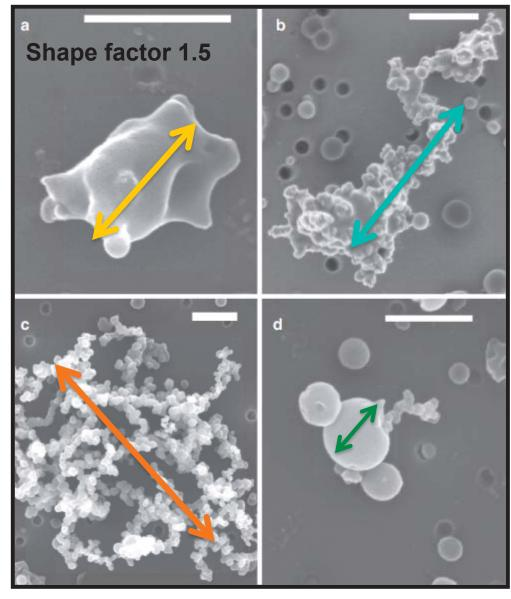
Figure 1. CCN activities of atmospheric HULIS samples as reported in the literature, together with values obtained in this study. For comparison SRFA is included, and the dashed line gives the theoretical values for ammonium sulfate. For details about the studies and samples see Table 1.

Size Does Matter!

DeCarlo et al., 2010 ACP


China et al., 2013; Nature





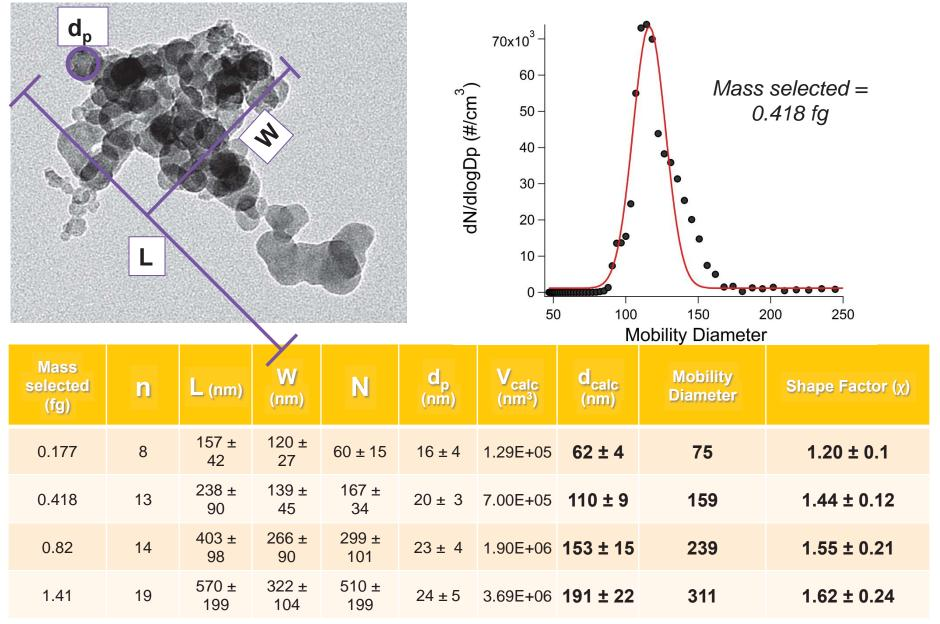
Shape Factor (χ)

- > Use APM to select a single particle mass
 - > Electrostatically precipitate onto a TEM grid



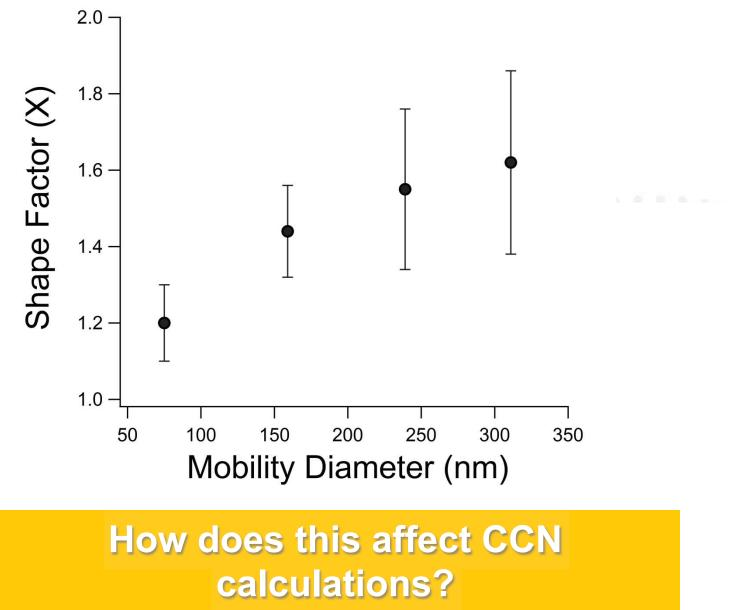
Giordano et al., 2014, ACP

Shape Factor (χ)



1.0

Shape Factor (χ)

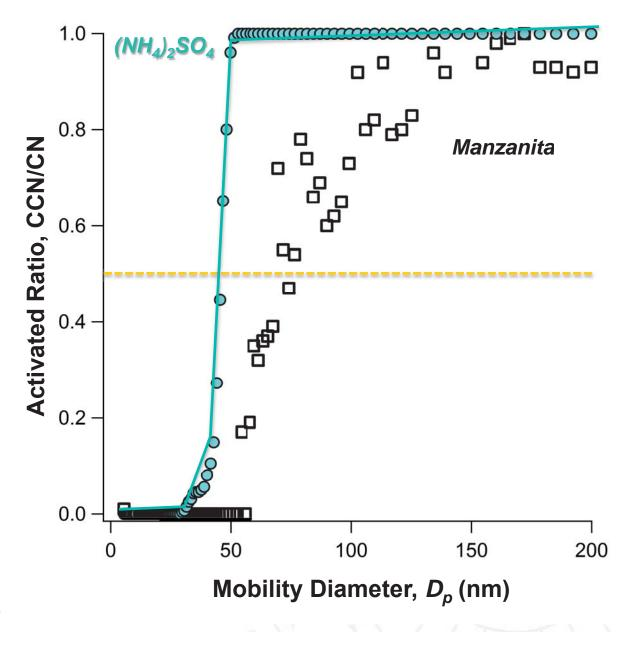


Giordano et al., 2014, ACP



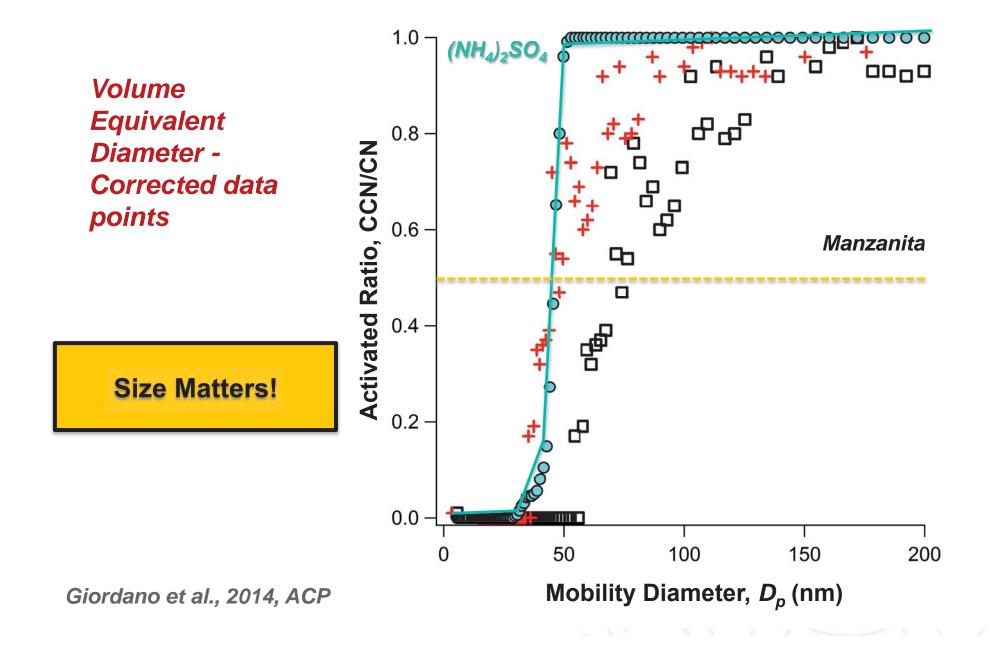
★ For CCN, mobility diameter alone is <u>inadequate</u>

★ We need effective density/fractal dimension and shape factor information to correct data points



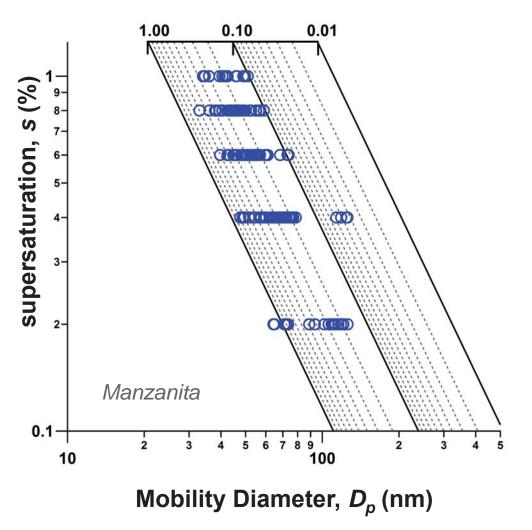
Giordano et al., 2014, ACP

UCRIVERSITY OF CALIFORNIA



UCRIVERSITY OF CALIFORNIA

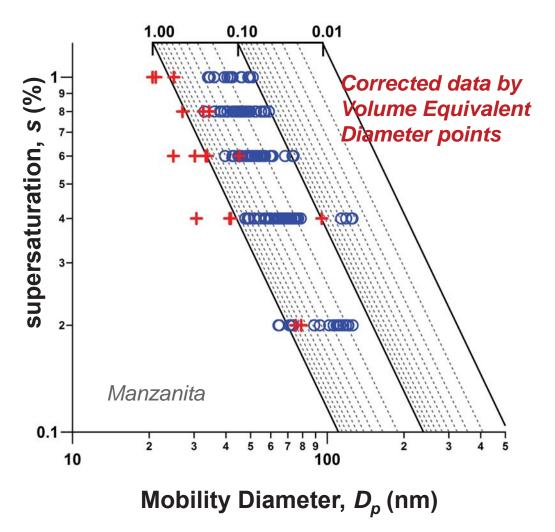
к, hygroscopicity



Giordano et al., 2014, ACP

UCRIVERSITY OF CALIFORNIA

κ, hygroscopicity

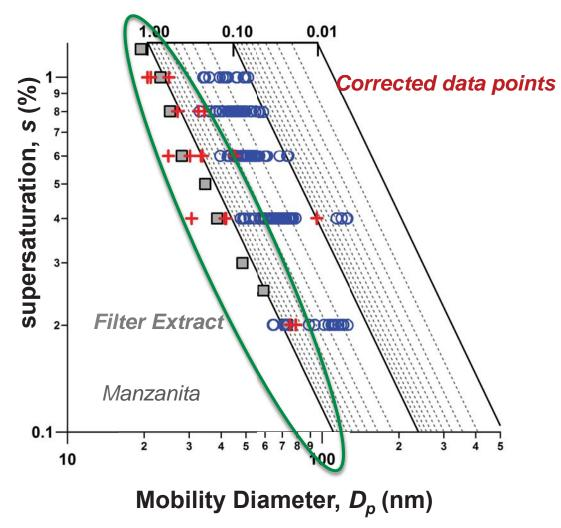


 Correcting for available solute mass shifts activity to the left

Giordano et al., 2014, ACP

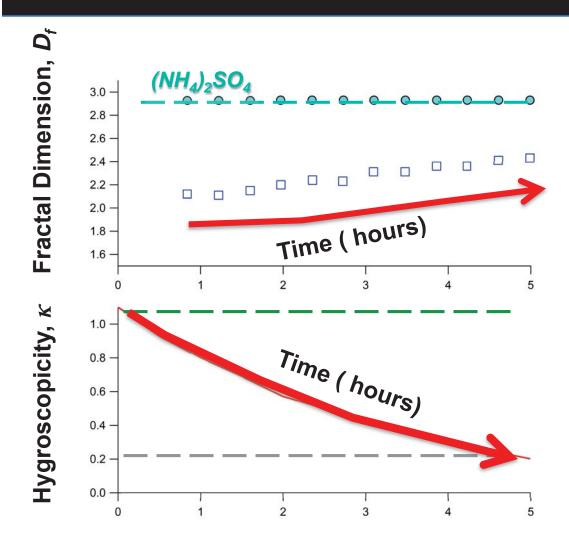


κ, hygroscopicity



 Correcting for available solute mass shifts activity to the left

Shifting from non-spherical to spherical





 Secondary Ageing, reduces fractal nature and hygroscopicity also decreases

Photochemical Ageing Time (hours)

Photochemical ageing will change sphericity Giordano et al., 2014, ACP

Conclusions

> Surfactants are Real

- Surfactants are indeed present in aerosol systems, can be generated under controlled conditions, and may alter observed hygroscopicity and droplet formation ability by twofold.
- Surfactant properties depend on aerosol aging and can be ephemeral thus explaining the lack of consensus in the current body of literature, .
- The changing fractal/sphericity of fresh and aged biomass burning aerosol can be accounted for in CCN Analysis
- Size, Chemistry and Time are critical and relevant properties for CCN Biomass Burning Analysis.



Giordano et al., 2013, EST



pubs.acs.org/est

Changes in Droplet Surface Tension Affect the Observed Hygroscopicity of Photochemically Aged Biomass Burning Aerosol

Michael R. Giordano,^{†,‡} Daniel Z. Short,^{†,‡} Seyedehs and Akua A. Asa-Awuku^{*,†,‡}

[†]Department of Chemical and Environmental Engineering, Univer [‡]College of Engineering—Center for Environmental Research and [§]Department of Mechanical Engineering, University of California—

Supporting Information

Atmos. Chem. Phys. Discuss., 14, 12555–12589, 2014 www.atmos-chem-phys-discuss.net/14/12555/2014/ doi:10.5194/acpd-14-12555-2014 © Author(s) 2014. CC Attribution 3.0 License.

Atmospheric O Chemistry and Physics

This discussion paper is/has been under review for the journal Atmospheric Chemistry and Physics (ACP). Please refer to the corresponding final paper in ACP if available.

Experimentally measured morphology of biomass burning aerosol and its impacts on CCN ability

M. Giordano^{1,2}, C. Espinoza^{1,2}, and A. Asa-Awuku^{1,2}

¹Department of Chemical and Environmental Engineering, University of California – Riverside, Riverside, California, USA

²College of Engineering – Center for Environmental Research and Technology (CE-CERT), Riverside, CA, USA

Received: 10 April 2014 - Accepted: 17 April 2014 - Published: 16 May 2014

Correspondence to: A. Asa-Awuku (akua@engr.ucr.edu)

Published by Copernicus Publications on behalf of the European Geosciences Union.

Giordano et al., 2014, in press

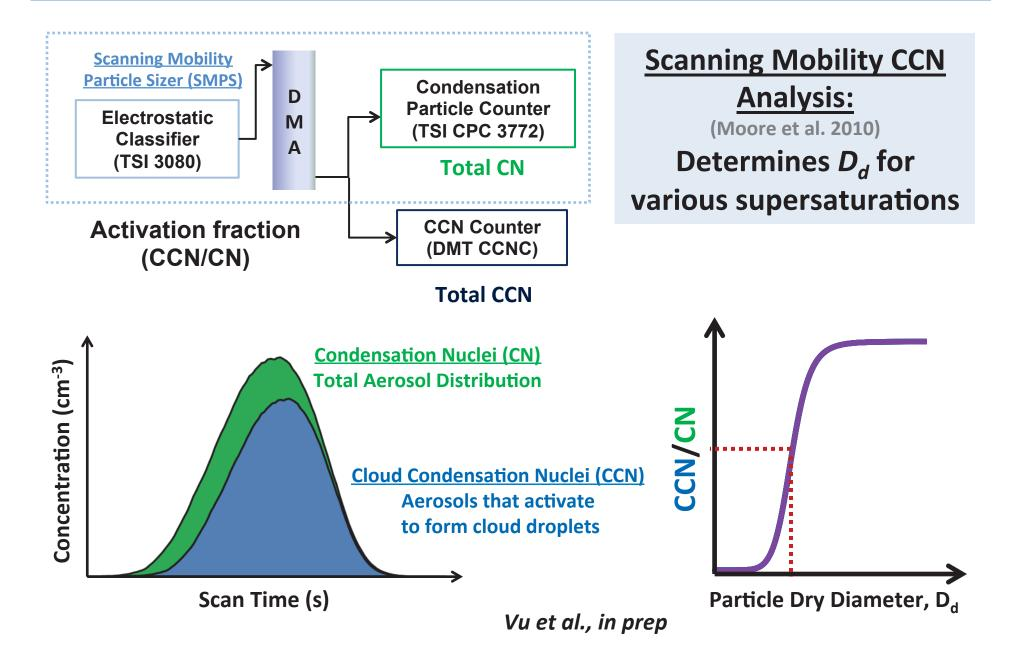




MIXING STATE FLOW TUBE

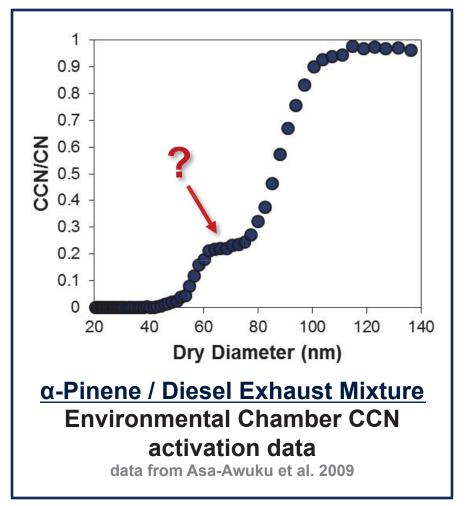
Part 3: BC/OC Mixing State CCN

Measuring CCN Activity



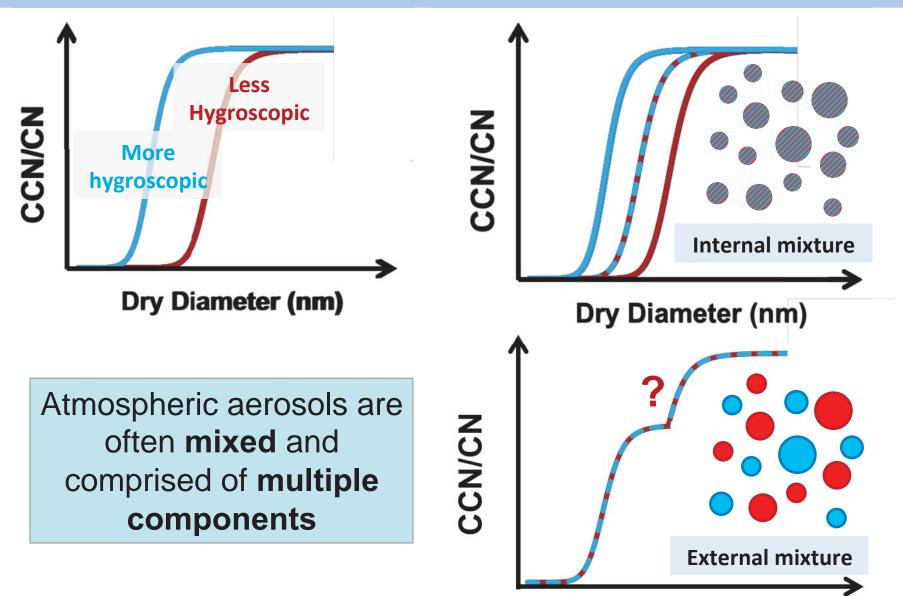
Real Data Sets

- CCN data sets from ambient and environmental chamber studies can consist of complex mixtures of organic and inorganic aerosols
- Common assumptions
 - Doubly charged aerosols
 - Uniform composition
 - \rightarrow Single fit
- Multiple activation curves...?
 - Different components?
 - Mixing state? Type / Extent?
 Complex mixtures?



GOAL: Improve experimental analysis techniques of CCN of complex mixtures

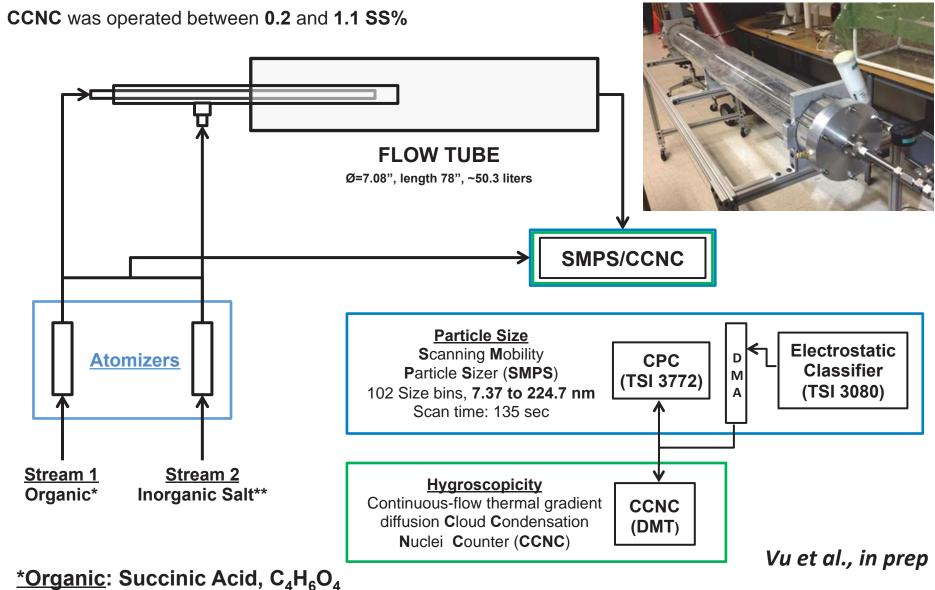
Mixing States: Internal / External Mixtures



Vu et al., in prep

Dry Diameter (nm)

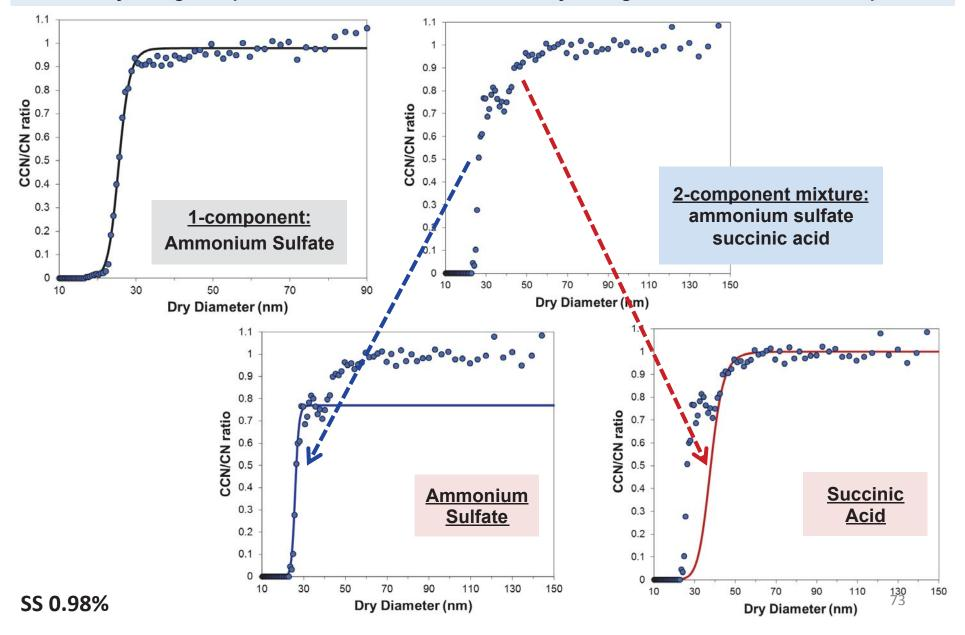
Recreating Activation Curves: Known Mixtures



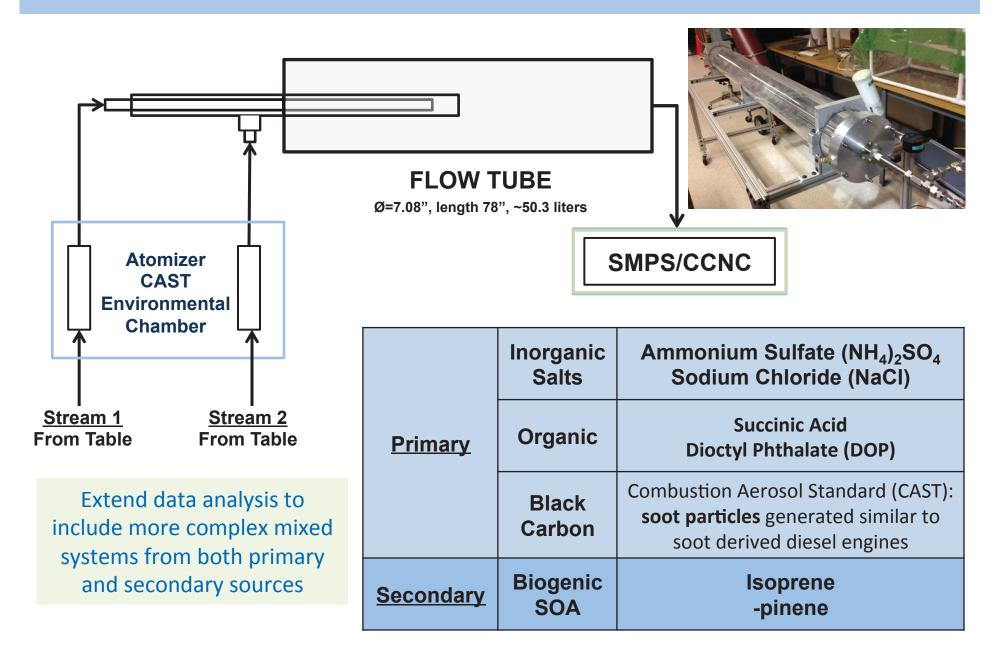
**Inorganic Salt: Ammonium Sulfate, (NH₄)₂SO₄. Sodium Chloride, NaCl

Multiple Activation Curves: External Mixtures

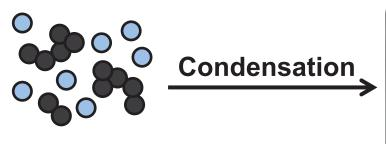
Data sets yielding multiple activation curves were recreated by mixing two well characterized compounds



Future Work



OUR APPROACH TO COMPLEX HYGROSCOPIC PARTICLES





Source: NASA : Black Carbon Cloud Droplets (artist rendition)

(1) Provide Fast Measurement Techniques for Real-World BC Sources

(2) Characterize changes in Physical and Chemical Properties that can alter perceived Hygroscopicity of BC sources

(3) Refine Analysis Methods for complex CCN Mixing States

References

Published

Short, D., Giordano, M., Zhu, Y., Fine, P., Polidori, A., Asa-Awuku, A. A Unique On-line Method to Infer Water-Insoluble Particle Contributions. *Aerosol Science and Technology*. Vol. 48: 7 p. 706-714. 9p. 2014

Karavalakis, G., Short, D., Vu, D., Villela, M., Asa-Awuku, A., Durbin, T. Evaluating the regulated emissions, air toxics, ultrafine particles, and black carbon from SI-PFI and SI-DI vehicles operating on different ethanol and iso-butanol blends. *Fuel*. Vol. 128: p.410-421., 2014

Giordano, M., Espinoza, C., Asa-Awuku, A. 2014. Experimentally measured morphology of biomass burning aerosol and its impacts on CCN ability. Atmospheric Chemistry and Physics. Vol. 14: p. 12555-12589.

Giordano, M., Asa-Awuku, A. Rebuttal to Correspondence on "Changes in Droplet Surface Tension Affect the Observed Hygroscopicity of Photochemically Aged Biomass Burning Aerosol". *Environmental Science and Technology*. Vol. 48: 3 p. 2084-2085, 2014.

Giordano, M. R., D. Z. Short, E. Hosseini, W. Lichtenberg, and A. Asa-Awuku. Changes in Droplet Surface Tension Affect the Observed Hygroscopicity of Photochemically Aged Biomass Burning Aerosol. *Env. Sci. & Tech.* doi:10.1021/es401867j, 2013

Accepted, Submitted (In Review)

Short, D., Vu, D., Durbin, T., Karavalakis, G., Asa-Awuku, A. Particle Speciation of Emissions from Iso-Butanol and Ethanol Blended Gasoline in Light-Duty Spark-Ignition Vehicles. Journal of Aerosol Science. (*Submitted* 06/24/2014. 38 manuscript pages.)

Karavalakis, G., Short, D., Russell, R., Jung, H., Johnson, K.C., Asa-Awuku, A., Durbin, T. Assessing the Impacts of Ethanol and Iso-Butanol Impacts on Gaseous and Particulate Emissions from Flexible Fuel Vehicles. Environmental Science and Technology. (*Submitted* 07/17/2014. 25 manuscript pages.)

Short, D., Vu, D., Durbin, T., Asa-Awuku, A. Components of Particle Emissions from Light- Duty Spark-Ignition Vehicles with Varying Aromatic Content and Octane Rating in Gasoline. Environmental Science and Technology. (*Submitted* to *ES&T* Prepared 08/10/2014.)

Conference Papers

Karavalakis, G., Short, D., Hajabeibi, M., Vu, D., Villela, M., Russell, R., Durbin, T., Asa-Awuku, A. 2013. Criteria Emissions, Particle Number Emissions, Size Distributions, and Black Carbon Measurements from PFI Gasoline Vehicles Fuelled with Different Ethanol and Butanol Blends . SAE, doi:10.4271/2013-01-1147. 10p. Detroit, Michigan. 04/08/2013.

Karavalakis, G., Short, D., Vu, D., Villela, M., Russell, R., Jung, H., Asa-Awuku, A., and Durbin, T. "Regulated Emissions, Air Toxics, and Particle Emissions from SI-DI Light-Duty Vehicles Operating on Different Iso-Butanol and Ethanol Blends", SAE Technical Paper,, 2014

Karavalakis, G., Short, D., Chen, V., Espinoza, C., Berte, T., Durbin, T., Asa-Awuku, A., Jung, H. 2014. "Regulated Emissions, Air Toxics, and Particle Emissions from SI-DI Light-Duty Vehicles Operating on Different Iso-Butanol and Ethanol Blends", SAE Technical Paper, 2014

UCCR Correspondence: akua@engr.ucr.edu Aerosol-Climate Effects Group



Additional Acknowledgments (in no particular order):



Michael Giordano, Daniel Short, Diep Vu, Ashley Vizenor, Linht Tong, Carlos Espinoza, Emmanuel Fofie, Pedro Piqueras, Vincent Chen, Tyler Berte, Taylor Stennjhem, Bibiana Cualo Lopes, Carola Acurio, Georgios Karavalakis, Shaokai Gao, Mark Viella, Kurt Bumiller, Wayne Miller, David Cocker, R. Russell, Thomas Durbin, Xiaochen Tang, David Weise,



Understanding the Hygroscopic Properties of BC/OC Mixing States: : Connecting Climate and Health Impacts of Anthropogenic Aerosol

<u>Akua Asa-Awuku</u>

¹ University of California-Riverside Dept of Chemical and Environmental Engineering Bourns College of Engineering Center of Environmental Research and Technology EPA Black Carbon STAR Meeting November 13th, 2014

UNIVERSITY OF CALIFORNIA, RIVERSIDE