## Encouraging the Recovery and Beneficial Use of Biogas Generated from Municipal Solid Waste

Lauren Aepli

Landfill Methane Outreach Program

U.S. Environmental Protection Agency

#### Agenda

- Introduction to LMOP
- Why LFGE Projects?
- •Where are LFGE Projects?
- Barriers to Project Development
- LFG Processing and Uses
- LFG for Vehicle Fuel
- •How Can LMOP Help?

# Landfill Methane Outreach Program (LMOP)

- Established in December 1994
- Voluntary program that creates partnerships among states, energy users/providers, the landfill gas (LFG) industry and communities

Mission: To work cooperatively with industry stakeholders and waste officials to reduce or avoid methane emissions from landfills by encouraging the recovery and beneficial use of biogas generated from organic municipal solid waste.

#### 1,100 LMOP Partners

- Benefits of LMOP Partnership
  - Recognition of your commitment to renewable energy
  - Identification on LMOP website
  - Access to Partner network
  - Technical support
- Interested?
  - Fill out and submit an MOU (available on our website)
  - Sign up for LMOP listserv messages

- Industry Partners: 766
- Community Partners: 145
- Energy Partners: 111
- Endorser Partners: 39
- State Partners: 39



# Why LFG Energy (LFGE) Projects?

# Why the EPA is Concerned about Landfill Gas

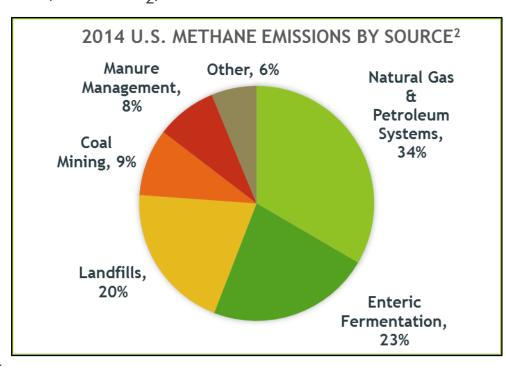
•LFG is a by-product of the anaerobic decomposition of municipal solid waste (MSW)

Landfill gas contains about 50% methane, 50% CO<sub>2</sub>, and a small

amount of NMOCs

•Methane as a GHG is 28 to 36 times more effective than CO<sub>2</sub> at trapping heat in the atmosphere over a 100-year period<sup>1</sup>

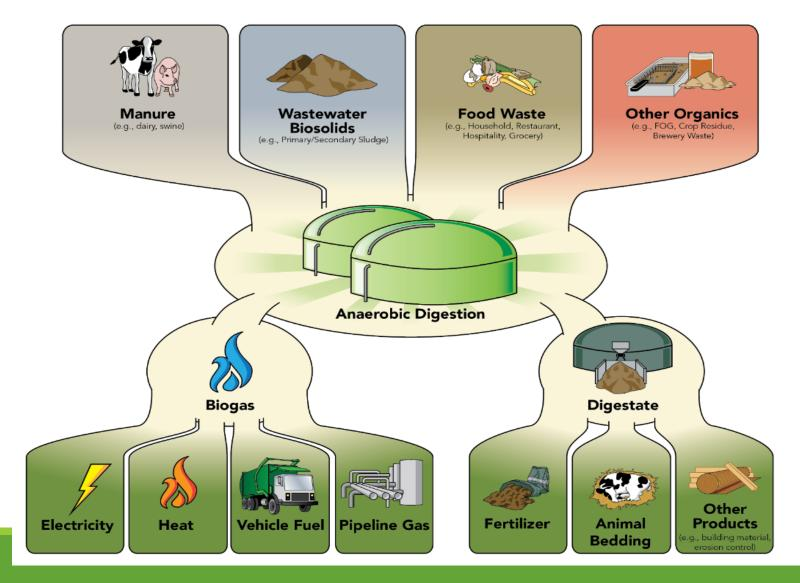
 Landfills are the third largest human-made source of U.S. methane emissions, accounting for 20% of these emissions in 2014<sup>2</sup>



<sup>1.</sup> IPCC (2014). Fifth Assessment Report.

<sup>2.</sup> U.S. EPA (April, 2016). Inventory of U.S. Greenhouse Gas Emissions and Sinks.

# Sources of Biogas



#### LFG Energy Benefits



Create local, renewable, and consistent energy

Generate revenue and jobs in the community

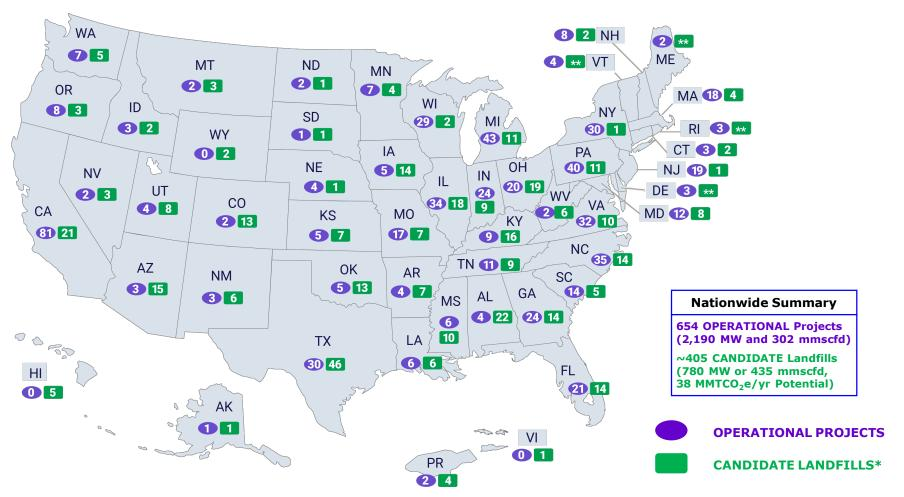
Reduce local air pollution and GHG emissions



Lead to health benefits

# Where are LFGE Projects?

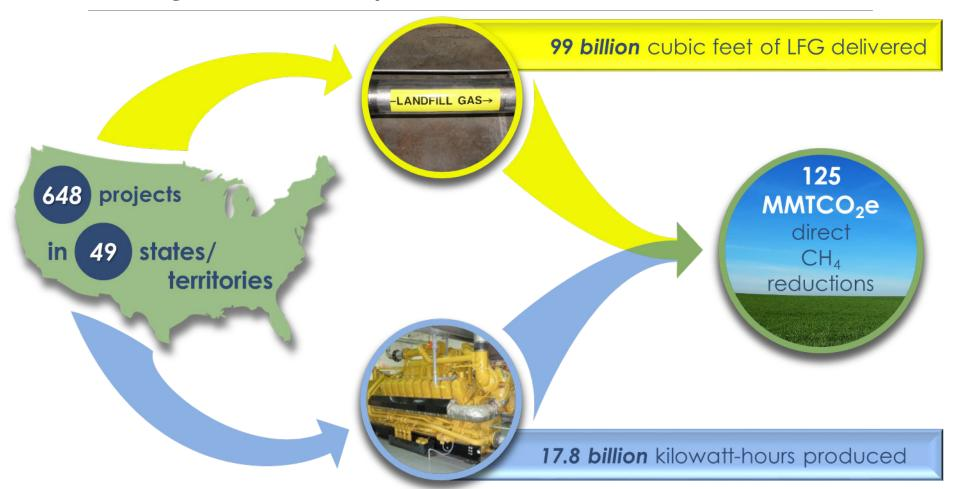
### LFG Energy Project Development in the U.S.



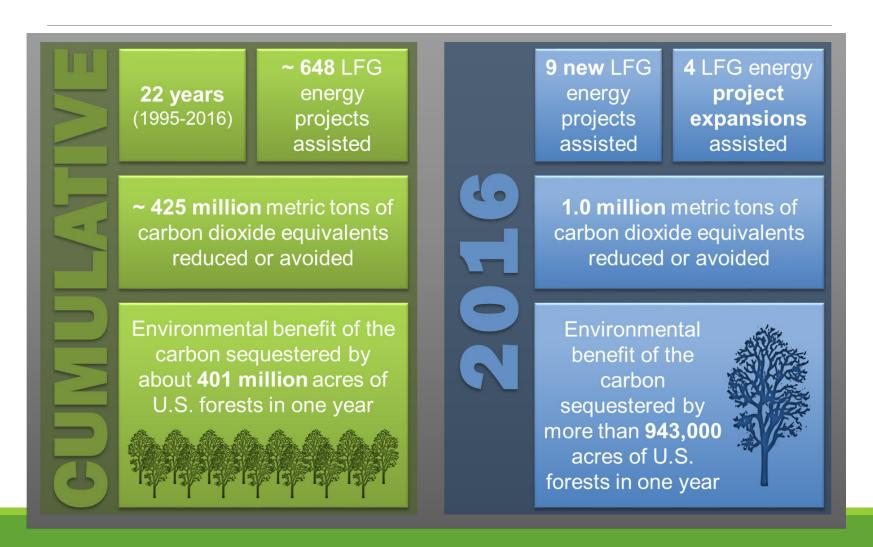
<sup>\*</sup> Landfill is accepting waste or has been closed 5 years or less, has at least 1 mm tons of waste, and does not have an operational, under-construction, or planned project; can also be designated based on actual interest by the site.

<sup>\*\*</sup> LMOP does not have any information on candidate landfills in this state.

# Project Snapshot for 2016



### LMOP Accomplishments



# Barriers to Project Development

### Revenue, Funding & Incentives

for the development of LFG energy

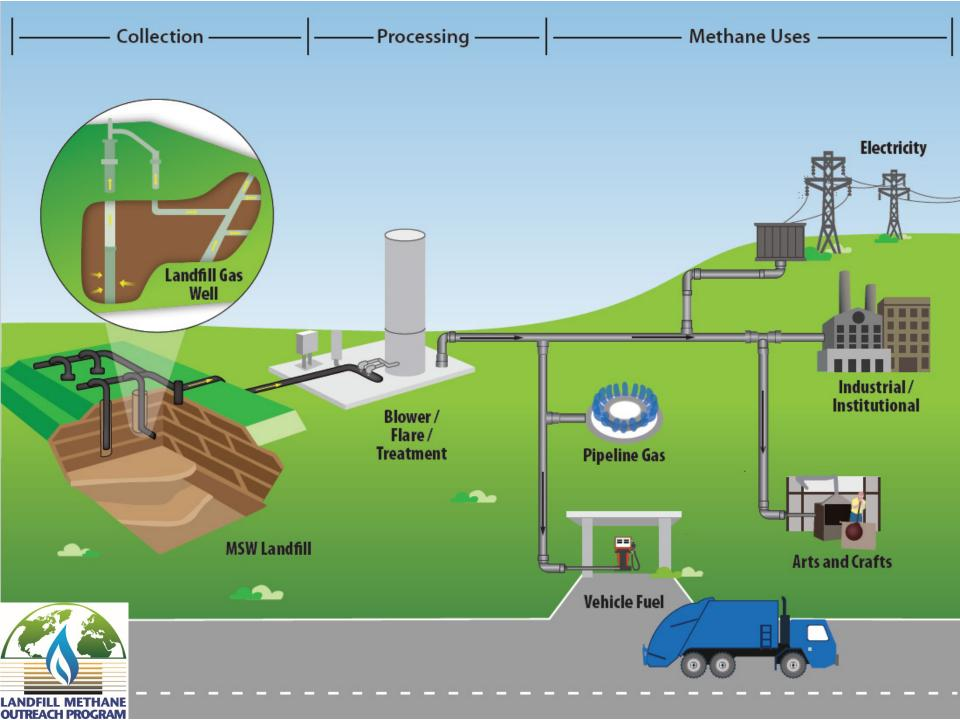
- Direct sale of LFG
- Sale of power generated from LFG
- Renewable Energy Certificates (RECs)
- RINs under Renewable Fuel Standard (RFS)
- California Low Carbon Fuel Standard credits
- Greenhouse gas reduction credits

- Renewable Electricity Production Tax Credit (PTC)
- Federal or state grants
- Low-cost bond programs
  - Clean Renewable Energy Bonds (CREBs)
  - Qualified Energy Conservation Bonds (QECBs)
- Loans
  - U.S. DOE Loan Guarantee program

# Trends in the U.S. Solid Waste Industry

- States and municipalities are increasingly moving towards diversion of organic waste from landfills
  - ~26 states have laws that address landfilling organic waste
- Federal and local initiatives emerging to address/minimize food waste
- Growing and sustained interest in LFG to vehicle fuel
- LFG energy project development growth has slowed in recent years
  - 9 new projects and 4 expansions in 2016
  - Economic factors continue to challenge project financial feasibility

# LFG Processing and Uses



# Electricity Project Types

Internal
Combustion Engine
(range from 100 kW
to 3 MW)



Gas Turbine (range from 800 kW to 10.5 MW)



Microturbine (range from 30 kW to 250 kW)




### Medium-BTU End Uses of LFG

- Boiler applications replace natural gas, coal, fuel oil
- Direct thermal (dryers, kilns)
- Greenhouse
- Infrared heaters
- Leachate evaporation
- Glassblowing, pottery, blacksmithing, hydroponics, aquaculture



Greenhouse

Jackson County, NC



Glassblowing
Jackson County, NC



Infrared Heater - Lorton, VA

# High-BTU End Uses of LFG

- Natural gas pipeline injection
- Vehicle fuel (CNG, LNG)



**CNG Fueling Station – St. Landry Parish, LA** 

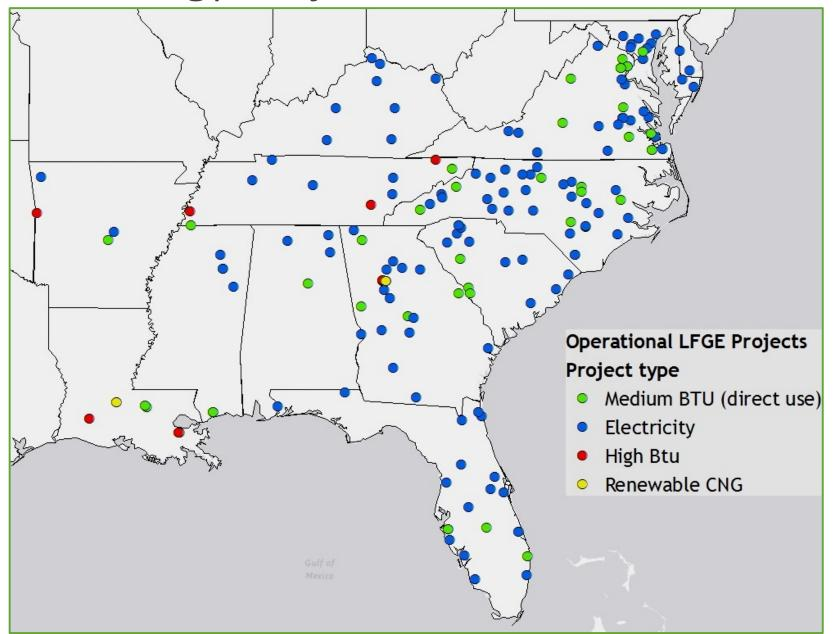


Natural Gas Pipeline Injection - Rochester, NH



BioCNG System - Dane County, WI

### LFG Energy Projects in the Southern U.S.



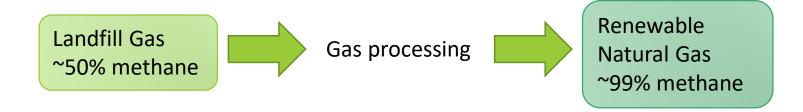
### LFG for Vehicle Fuel

# Using Biogas for Vehicle Fuel

- Two primary project designs:
  - On site fueling of vehicles
  - Injection into natural gas pipeline to fuel vehicles elsewhere
- Biogas (from any source: landfills, anaerobic digesters) must be upgraded to high gas quality standards
- Facilities with multiple sources of biogas
  - Who are your neighbors: waste water treatment plants, farmers?
- •Who is the end user?
  - Distance to nearest natural gas pipeline
  - Create vehicle fuel for municipal vehicles

# Conversion to High-BTU Gas

- •Must increase methane concentration by removing:
  - Moisture, nitrogen, oxygen, carbon dioxide, hydrogen sulfide, NMOCs, siloxanes
- •Gas processing methods and technologies
  - Water scrubbing
  - Amine (or chemical) scrubbing: physical solvent process
  - Molecular sieve or pressure swing adsorption (PSA)
  - Membrane separation
  - Cryogenic liquefaction



### LFG to Onsite Vehicle Fuel (all projects in the U.S.)

Landfill	City	State	Use details	Project LFG (mmscfd)
Sonoma County			CNG to fuel county buses; pilot scale	
Central Disposal Site	Petaluma	CA	project	1.24
Altamont Landfill & Resource Recovery				
Facility	Livermore	CA	13,000 gal/day LNG for garbage trucks	3.6
Seminole Road MSW			Onsite CNG fueling station for 40	
Landfill	Ellenwood	GA	county garbage trucks and public use	0.198
			250 GGE/day bioCNG for 1 passenger van, 5 sedans, and 10 fleet pick-up trucks; With expansion, total	
St. Landry Parish LF	Washington	LA	production now ~630 GGE/day	0.27
Riverview Land				
Preserve	Riverview	MI	450-500 GGE/day CNG for City vehicles	0.14
Dane County LF #2- Rodefeld	Madison	WI	250 GGE/day for public works vehicles	0.07

Data from LMOP Database as of March 2017

# LFG for Pipeline Injection (projects in southern states)

				Project LFG	Vehicle
Landfill	City	State	LFG Upgrade Technology Details	(mmscfd)	Fuel?
	City of Fort				
Fort Smith SLF	Smith	AR	Physical solvent process	0.64	Yes
Seminole Road					
MSW Landfill	Ellenwood	GA	Unknown	0.594	Yes
			Air Liquide process; uses membrane		
Live Oak LF	Conley	GA	technology	6.48	Unk
			Air-Liquide membrane separation; biological		
River Birch Landfill	Westwego	LA	sulfur removal system (Thiopak)	6.336	Yes
Jefferson Davis					
Parish Landfill	Welsh	LA	Physical solvent process	2.14	Yes
North Shelby					
Landfill	Millington	TN	Unknown	Unk	Yes
			Refrigeration, PSA, carbon filtration,		
Meadow Branch			membrane separation, Air Liquide-Medal		
Landfill	Athens	TN	Biogaz System	2.5	Yes
Carter Valley					
Landfill	Church Hill	TN	Membrane technology	1.44	Unk

# Programs for Biogas Credits

- Renewable Fuel Standard (RFS) Program administered by EPA
  - Obligated parties (gasoline or diesel importers or refiners) must meet a Renewable Volume Obligation
  - May meet these obligations by purchasing credits of Renewable Identification Numbers (RINs)
  - Producers of biogas (landfills, WWT plants, manure digesters) generate advanced biofuel (D5) RINs
    - Biogas is the feedstock, CNG or LNG is the fuel
  - Fuels from landfill biogas also qualify for cellulosic biofuel (D3) RINs
- Low Carbon Fuel Standard administered by CA Air Resources Board
  - Market based mechanism to encourage low-carbon fuels in CA vehicles
  - Certified fuel from a lower carbon intensity fuel pathway can generate and sell credits
  - Landfill and digester biogas

# How Can LMOP Help?

#### LMOP Resources

- Technical publications and tools
- Landfill and LFGE Project Database
- Network of 1,100 Partners
- Webinars and other events
- Listserv messages upcoming events, news, RFPs

#### Key LMOP Resources

# Project Development Handbook (PDH)

Improve understanding to develop successful projects

- Provides project-specific considerations
- Helps stakeholders who are new to LFG energy projects
- Highlights useful online resources and successful LFG energy projects





# LFG Energy Project Development Handbook

September 2016

#### Key LMOP Resources

#### LFGcost-Web

Evaluate the initial economic feasibility of an LFG energy project

#### **Version 3.1 released November 2016**

Updated based on a 2015 peer review as well as other revisions

- Updated approach for calculating electricity revenue and avoided CO<sub>2</sub> grid factors based on regional electricity grids
- Added ability to enter user-defined project sizes without entering landfill waste data



#### Key LMOP Resources

#### LMOP Landfill and LFG Energy Project Database

Download details about projects and landfills

Includes data for *over 2,400 landfills* in the U.S.

- ■Excel files cut the LMOP data in various ways to help you find what you are looking for
- •Cross-references EPA's greenhouse gas reporting program (GHGRP)



Help us keep this up to date!

#### LMOP Activities for 2017

- Provide new technical materials
- Release new version of LFGcost-Web
  - Job creation estimates
- Host webinars on topics of interest to stakeholders
  - May 23 LFG to vehicle fuel webinar

#### How Can We Work Together?

- Facilitating information sharing
- Providing technical information
- Analyzing resource availability through LFG modeling
- Performing initial feasibility analysis using LFGcost-Web



#### LMOP Contact Information

Lauren Aepli aepli.lauren@epa.gov

www.epa.gov/Imop

