

# NIOSH Activities in Additive Manufacturing and 3D Printing

CIAQ Overview October 4, 2107

#### Charles L. Geraci, PhD, CIH

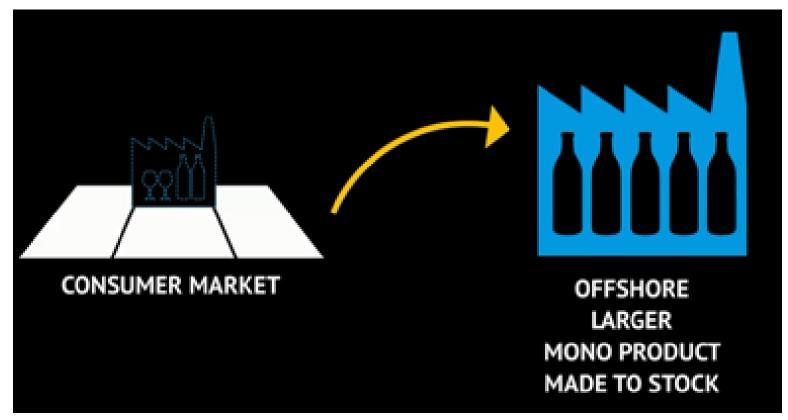
#### **Associate Director**

National Institute for Occupational Safety and Health

The findings and conclusions in this presentation have not been formally disseminated by the National Institute for Occupational Safety and Health and should not be construed to represent any agency determination or policy.



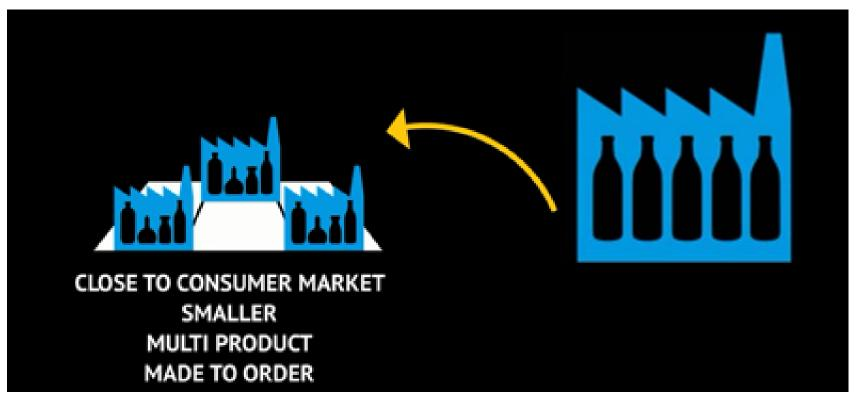
Changing State of Manufacturing Current but Fading Model



Global changes in labor and energy costs and consumer demand are changing



## **Emerging Manufacturing Model**



Distributed Manufacturing Micro Factories, Home Factories Made to Order: Just in time, Just to order, Just next door



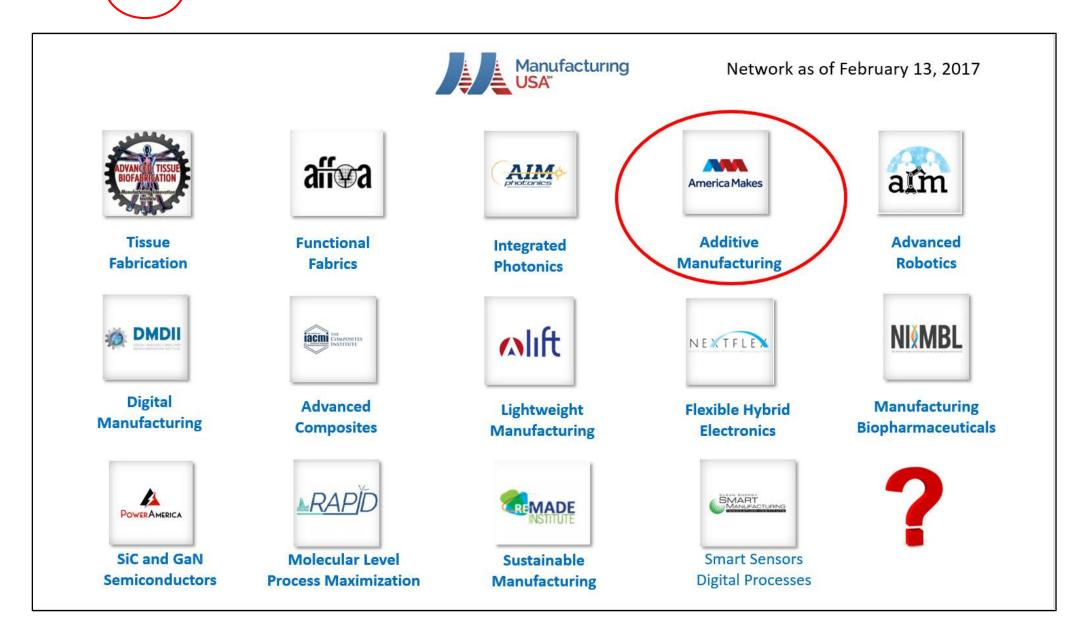
# Advanced Manufacturing

- Use of and information, automation, computation, software, sensing, and networking
- Uses cutting edge materials and emerging capabilities enabled by nanotechnology, biotechnology, chemistry, and biology.
- New ways to manufacture existing products, and the use of new and advanced technologies
- Organized in the US as Manufacturing USA





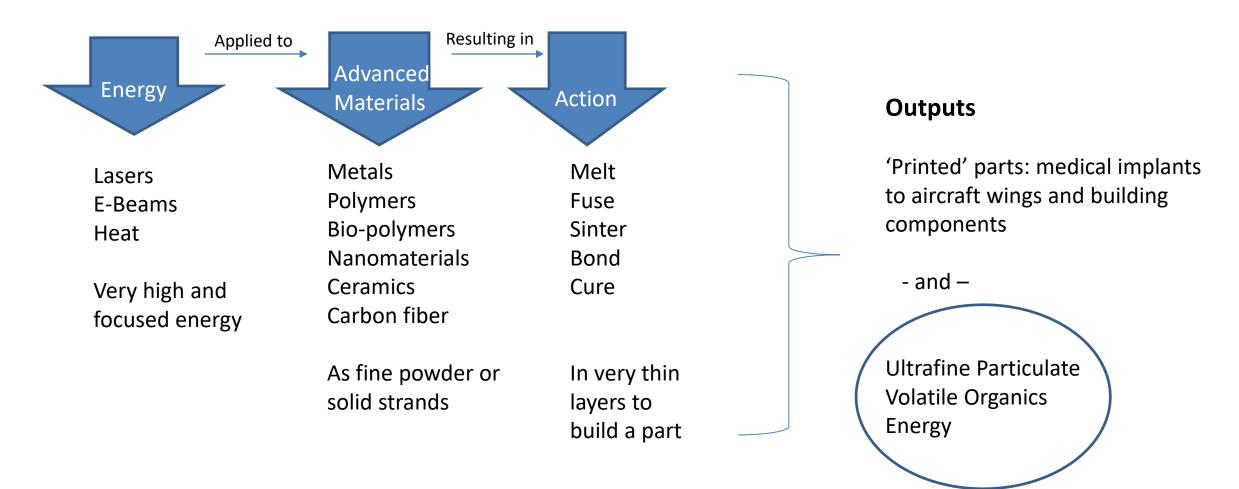
#### Most mature, fastest growing, applied in multiple sectors



# **3D** Printing

# What is it?

# **Additive Manufacturing**





## What is additive manufacturing/3D printing?

Joining materials to make objects from 3D model data, usually layer upon layer (ISO/ASTM 52900:2015....Formerly ASTM F2792).

#### Subtractive Manufacturing



Photo: Fabricatingandmetalworking.com

#### Additive Manufacturing


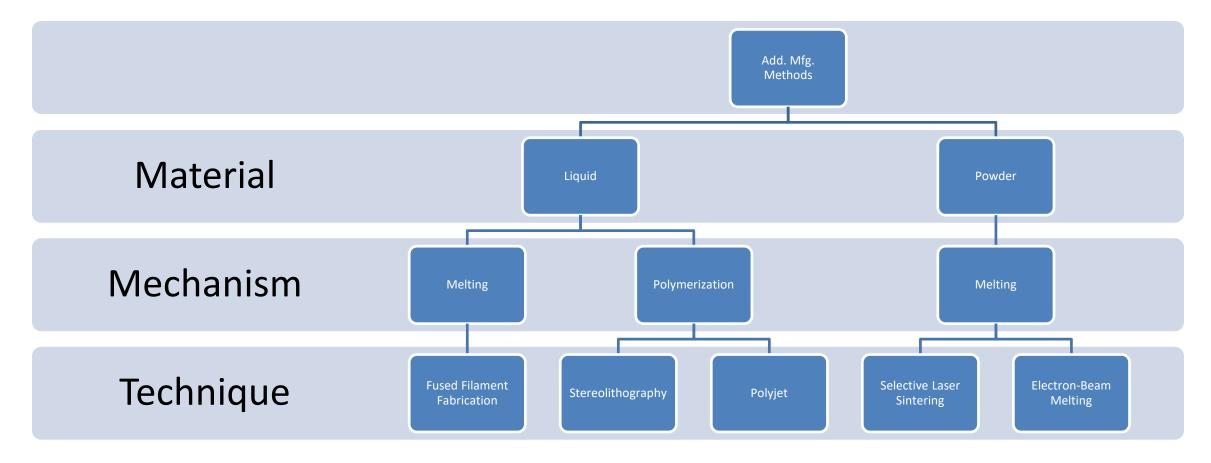


Photo: Canadianmetalworking.com





## Taxonomy





# **Fused Filament Fabrication**

Most commonly referred to as '3D Printing"

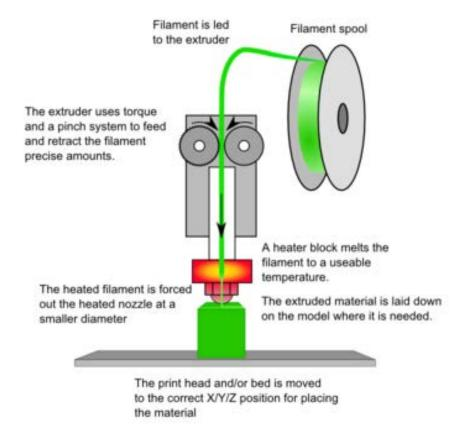
#### **Operation:**

- 1. Thermoplastic heated in print head.
- 2. Print head scans platform, deposits plastic.
- 3. Thermoplastic cools and solidifies.
- 4. Platform lowers or print head raises. Subsequent layers add height.

#### **Key Aspects:**


- Inexpensive (< \$1,000)
- Poor resolution
- Thermoplastics only; additives (including nanomaterials) are being explored
- Most common consumer 3D printing technology

Image source: Spiritdude, 2012.





# **Desktop 3D Printing**



- Readily available
- Multiple polymer strands available
- Custom 'at home' strand compounding
- Prices dropping, units getting larger





## **Selective Laser Sintering**

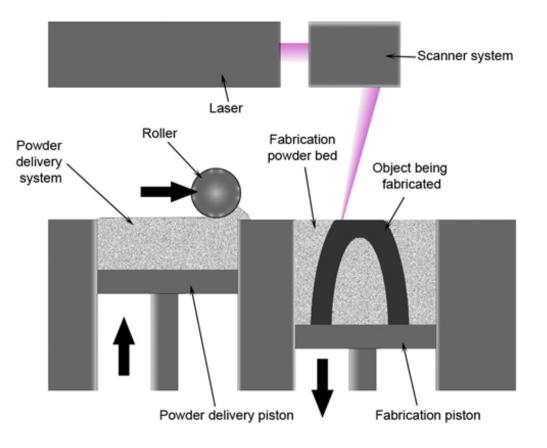
Most often referred to as "Additive Manufacturing"

#### **Operation:**

- 1. Chamber filled with N<sub>2</sub>, temperature raised.
- 2. Powder rolled across platform.
- 3. High-power laser scans platform, bonding particles.
- 4. Elevator lowers. Steps 1 & 2 repeated to add subsequent layers.
- 5. Excess powder can be reclaimed & reused.

#### **Key Aspects:**

- Extremely expensive (> \$1,000,000)
- High resolution (sub-micron)
- Materials-flexible (metal, plastic, ceramic)
- Most venerable metal-printing method Image source: Materialgeeza, 2008.





## Additive manufacturing





• Photo credit: 3dprintingindustry.com



## This is also a 3D Printer







# Is this a '3D Printer'? Sorry, this is Additive Manufacturing



**Building envelope:** 800 x 400 x 500 mm<sup>3</sup> (x,y,z) (a 6 cu ft build volume)

Laser system: Fibre laser 2 x 1 kW (cw)

Hundreds of pounds of metal powder per charge. Metal and Metal Alloy blends vary based on application

#### Rethink risk management?

- EHS, Security, Response Issues
- Uses pure (pyrophoric) Aluminum
- Up to 400 lb per charge
- Warehouse feedstock for 10 charges
- Emission, exposure, waste





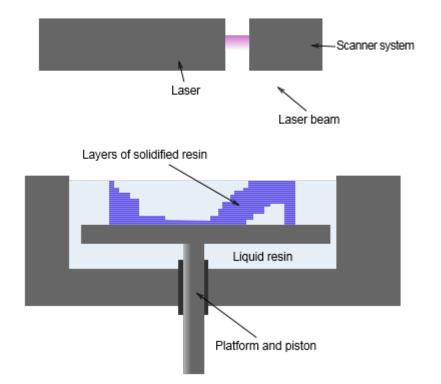
# Stereolithography

#### **Operation:**

- 1. Photopolymer resin added into chamber. Elevator platform raised just below surface.
- 2. UV Laser scans surface, curing exposed resin.
- 3. Elevator lowers, allowing successive layers.
- 4. Final product removed for additional postcuring. Remaining resin can be reclaimed.

#### **Key Aspects:**

- Photopolymers only
- Usually single material
- Strength inconsistent
- High resolution





# **Powder Bed Inkjet Printing**

#### **Operation:**

- 1. A platform is covered in powder by a roller.
- 2. A print head scans the surface, depositing a binder in a selected pattern to solidify areas.
- 3. The chamber lowers, allowing the deposition of addition powder and solidifying successive layers.

#### **Key Aspects:**

- Extremely high throughput
- Amenable to differing materials
- Inexpensive
- Low-strength products

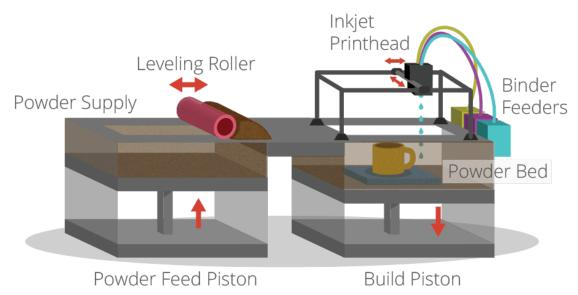
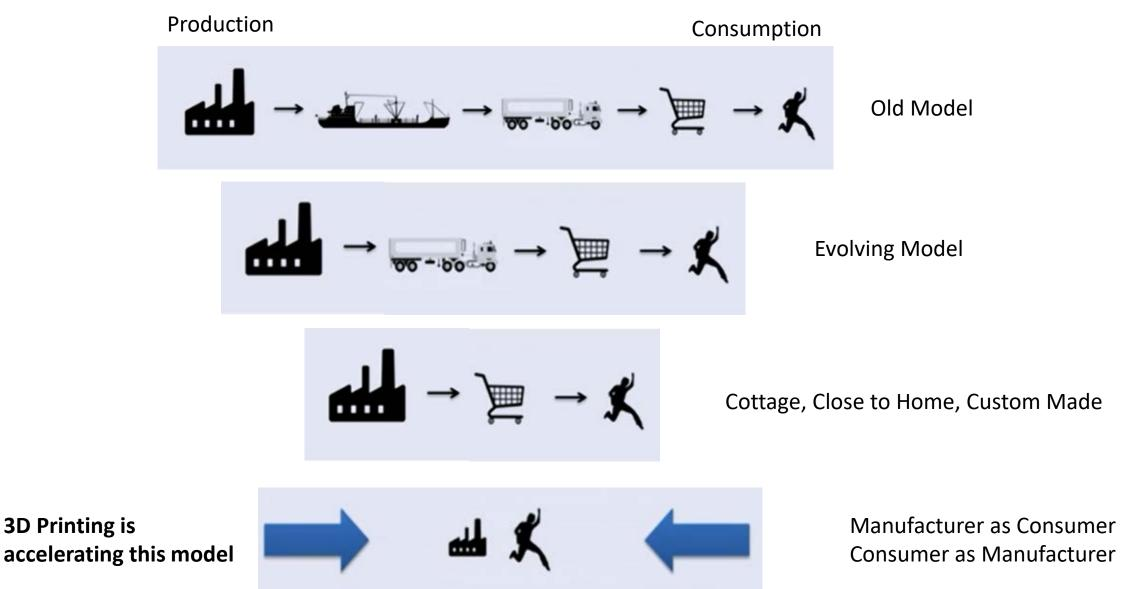




Image source: 3DPI's Beginner's Guide to 3D Printing, 2013.

#### What is the Impact of 3D Printing?



# NIOSH Approach

- Use current Nanotechnology Research Center resources, experience, and presence with partners
- Conduct lab and field evaluations of emissions and controls
- Bring the 'lab to the field' for most realistic picture of emissions





## NIOSH Nanotechnology Research Center (NTRC)

- Increase understanding of new hazards, exposures, and related health risks
- Expand understanding of the initial hazard findings
- Support the creation of guidance documents and best practices
- Support epidemiologic studies for workers in these fields
- Assess and promote national and international adherence with risk management guidance

## NTRC Field Team – Advanced Materials and Manufacturing Technologies Activities

On site assessments to gain real world insight to potential exposures, develop mitigation strategies, and develop and share best practice guidance that support safe development and commercialization





# Lab Studies: Background

- Fused deposition modeling (FDM) 3-D printers
  - Extrude thermoplastic filament through heated nozzle
  - Heating thermoplastic polymer  $\rightarrow$  chemical emissions
- Numerous factors may influence emissions
  - Printer (design, operating temperature, etc.)
  - Consumable (additives, colorants, composition, etc.)
- Little understanding of actual 'as used' emissions
  - Chamber studies
  - Gather "real-world" data from field studies





### **Field Study Methods**

- Combination of traditional industrial hygiene methods and newly developed sampling techniques
  - Personal and area air sampling for Total Particulate, Respirable Particulate, with TEM
  - Volatile Organic Compounds, or other potential exposures of interest.
  - Chemical and or gravimetric analysis
  - TEM/SEM sampling for identification, sizing and morphology
- Direct Reading Instrumentation for particle counts, sizing, classification
  - CPC, OPS, DustTrak , Nano Scan, FMPS, EPLI,





## **Additional NIOSH Studies**

#### In Progress

- NTRC Advanced Materials and Manufacturing Field Team
  - LCDR Kevin L Dunn
- Chemical Emissions from a Desktop 3-Printer
  - Dr. Alexander Stefaniak et al (CDC/NIOSH/RDH)
- "Emissions and Controls"-Lab into the Field
  - CDR Duane Hammond (CDC/NIOSH/DART)
- Proposed
  - Pulmonary and Cardiovascular Responses to Aerosolized Emissions from 3D Printers
    - Yong Qian et al (CDC/NIOSH/HELD)
    - Larger scale lab-based emission studies





### **Larger Scale Laboratory Emissions Test Chamber**

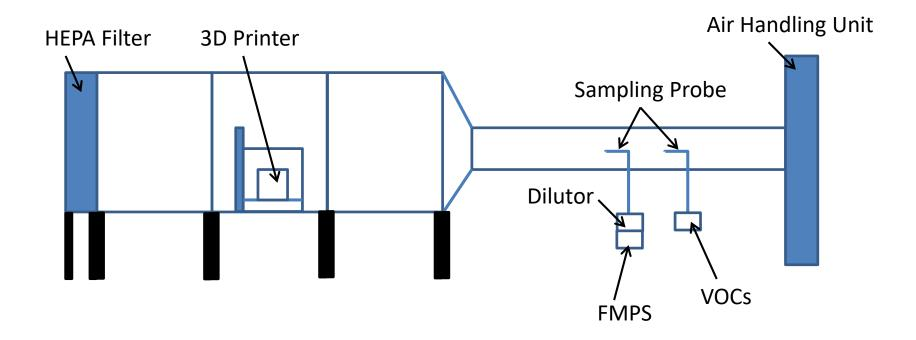


Photo and Diagram Credit: Chaolong Qi (NIOSH)

## Laboratory Emissions Test Chamber



# **NTRC Field Team Activities**

- Currently have five commercial, two equipment manufacturer, and two university partners for Additive Manufacturing & Advanced Materials collaborations
- FDM
- SLS
- SLA
- Polyjet
- Wide variety of feed stocks from metal powders, thermoplastics, with and without nanomaterials added





### Bringing the lab to the field







### **Engineering Control Studies**

- Specific Aim 1: Conduct field studies to better understand existing engineering controls used to contain industrial 3D printer emissions.
- Specific Aim 2: Evaluate the effectiveness of engineering control techniques for containing industrial 3D printer nanoparticle emissions and develop new approaches as needed.
- Specific Aim 3: Conduct laboratory evaluations of engineering controls and containment techniques for a variety of common desktop and industrial 3D printers that are known to emit nanoparticles.





## **Closing Thought**

What we hope to gain is the combination of solid laboratory and field based research to help guide the rapid and responsible development of emerging technologies.

## Thank you!



Charles L. Geraci, Jr, Ph.D., CIH, FIAHA Associate Director for Nanotechnology CGeraci@cdc.gov

## www.cdc.gov/niosh/topics/nanotech



