End-to-End Use of ALPHA Vehicle Simulation in EPA's GHG Standards Assessments: From Baseline to Future Fleets

SAE Government-Industry Meeting January 25, 2018

Michael Olechiw Light-duty Vehicle and Small Engine Center Director U.S. Environmental Protection Agency





Overview

- Where are we?
 - Recent EPA initiatives
 - Stakeholder input
- EPA work on the assessment of technology effectiveness estimates
- End-to-End ALPHA Modeling
 - ALPHA, start Simulation of Baseline Fleet
 - ALPHA, middle Large scale simulation of possible future packages
 - ALPHA, end Simulation of Future Fleet
- Conclusions

Consideration of New Data/Analysis since 2016 Proposed Determination

March 22, 2017 FR Notice from Administrator Pruitt - Announces EPA's plans to reconsider the January 2017 Final Determination, and to issue a new Final Determination by end of March, 2018, in accordance with EPA's regulations EPA's regulations provide a specific list of technical information EPA will consider

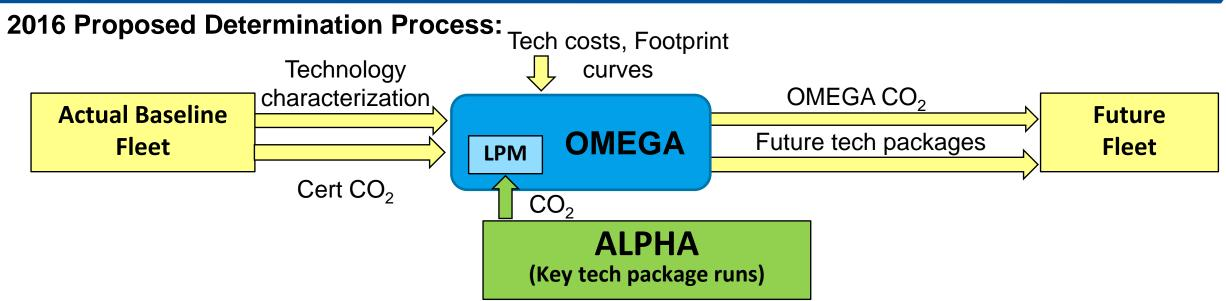
Following the Administrator's March 22, 2017 FR Notice announcing that he would be reconsidering the Final Determination, the Administrator sent a letter (May 2, 2017) to California Governor Brown saying:

"this reconsideration will be based on the **best available data** and part of a robust, timely and inclusive process"

Administrator's August 21, 2017 FR Notice:

- "EPA is announcing that it is reconsidering whether the light-duty vehicle greenhouse gas standards previously established for model years 2022-2025 are appropriate under section 202(a) of the Clean Air Act and invites stakeholders to **submit any comments**, data, and information they believe are relevant to the Administrator's reconsideration of the Final Determination and in particular, highlight any new information."
- "This additional comment period provides an opportunity for commenters to submit to EPA additional studies and other materials as well as to complete the preparation of their comments, or submit additional comments in light of newly available information."

Stakeholder input on EPA's effectiveness modeling approach



Themes from Stakeholder Comments:

Comment: It is important to appropriately asses the level of technology in current vehicles

Comment: Methodologies for calibrating the Lumped Parameter Model (LPM) and generating tech package effectiveness values are not transparent

Comment: Uncertainty when applying tech effectiveness values for vehicle classes to individual vehicles

- The LPM 0-D modeling introduces uncertainty
- The modeled benefits of mass reduction should be consistent with the benefits in certification
- The OMEGA model output proliferates the number of engine displacements

Response to Stakeholder input on EPA's effectiveness modeling approach: Expanded application of ALPHA simulation

Expanded application of ALPHA simulation end-to-end throughout process, from baseline fleet to future fleet:

 Comment: It is important to appropriately asses the level of technology in current vehicles

New: Refine technology characterization through simulation of individual baseline vehicles

• Comment: Methodologies for calibrating the Lumped Parameter Model (LPM) and generating tech package effectiveness values are not transparent

Middle New: Replace LPM with Response Surface Equations based on full combinatorial simulation

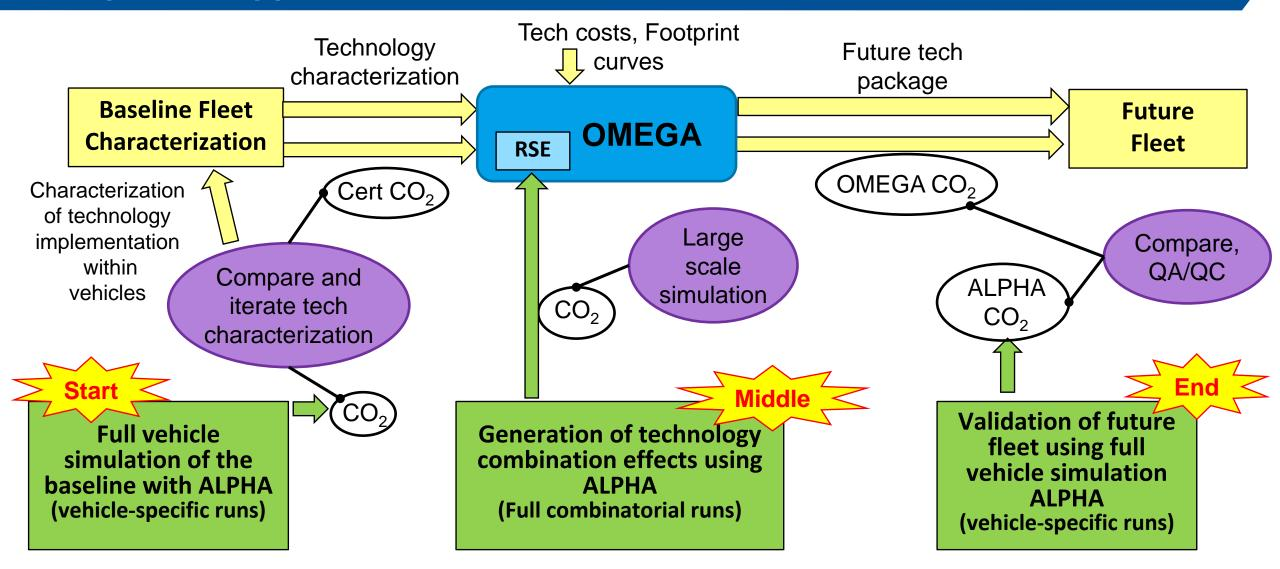
- Comment: Uncertainty when applying tech effectiveness values for vehicle classes to individual vehicles
 - The LPM 0-D modeling introduces uncertainty

SAF INTERNATIONAL

- The modeled benefits of mass reduction should be consistent with the benefits in certification
- The OMEGA model output proliferates the number of engine displacements

New: ALPHA simulation of OMEGA future tech packages for individual vehicles

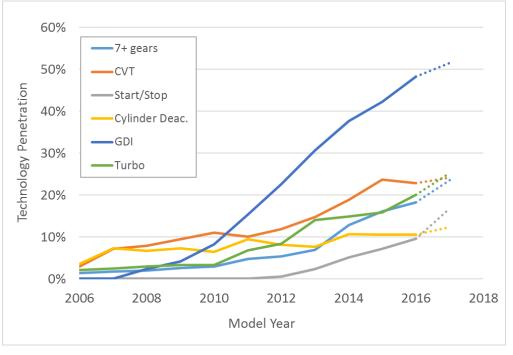
Response to Stakeholder input on EPA's effectiveness modeling approach: Expanded application of ALPHA simulation



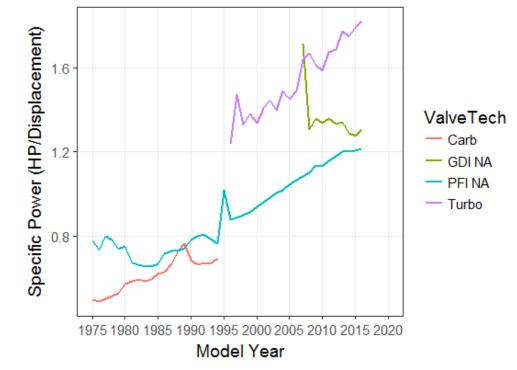
Characterizing the Baseline Fleet: Overview

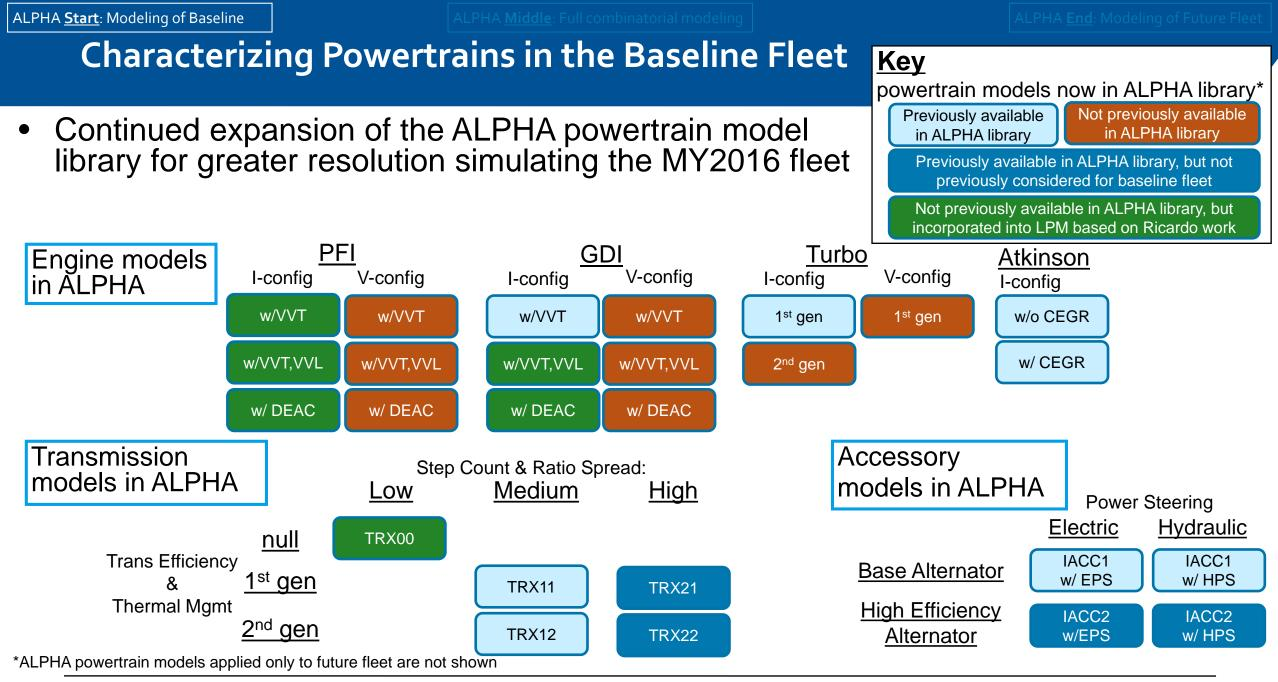
- Every year, emissions-reducing technologies are introduced into the fleet
- Technology must be evaluated each time baseline is updated

(E.g. MYs 2014 \rightarrow 2015 \rightarrow 2016)



- Difficult to classify technologies based only on descriptions since implementations may vary
 - Differences in application
 - Technology improvements over time (E.g. different generations of turbocharged engines)

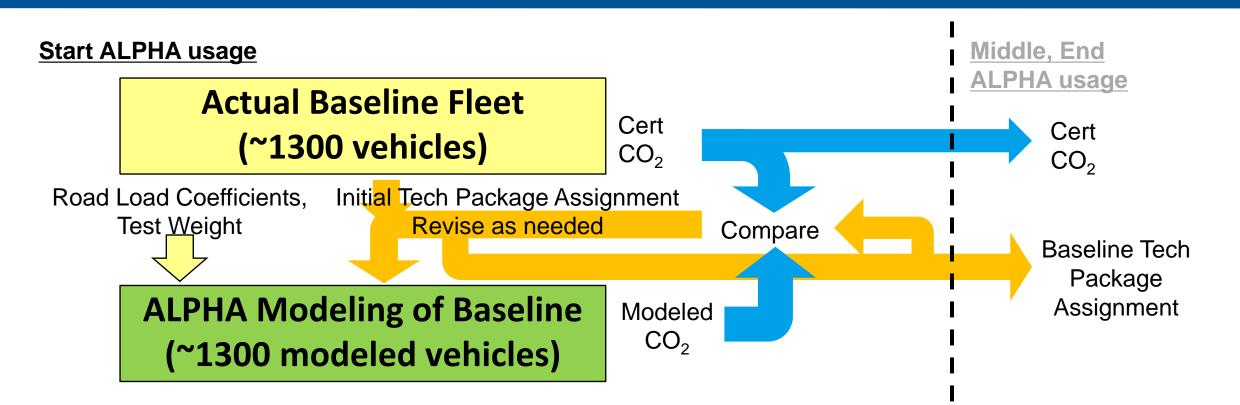




SAE INTERNATIONAL

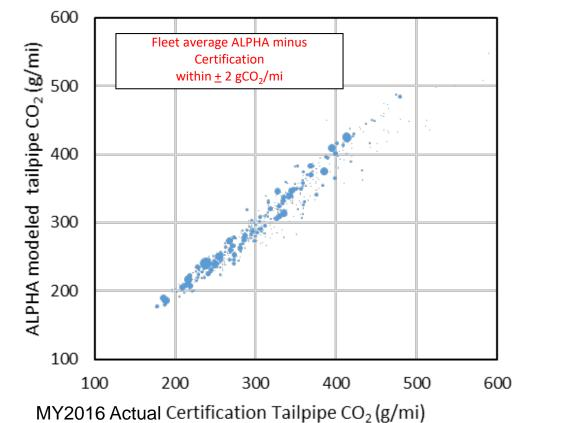
ALPHA **<u>Start</u>**: Modeling of Baseline

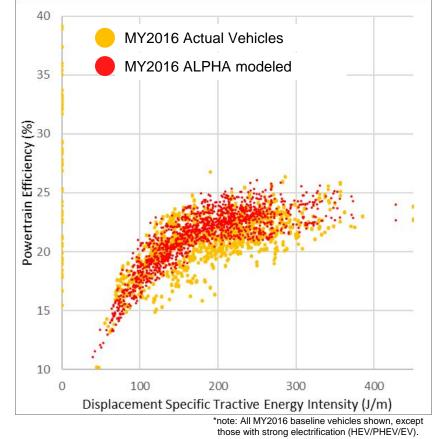
ALPHA Simulation of Individual Vehicles in the Baseline Fleet



Results: ALPHA Simulation of Individual Vehicles in the Baseline Fleet

- ALPHA simulation results for MY2016 fleet within <u>+</u>2g CO₂/mi (sales-weighted) of actual certification CO₂ values
- Some outliers exist, potentially due to either 1) uncertainty in road load, test weight, or CO₂ values in certification data, or 2) powertrains that fall outside the scope of EPA's powertrain model library





A note on Characterizing Road Load Reductions in the Baseline Fleet

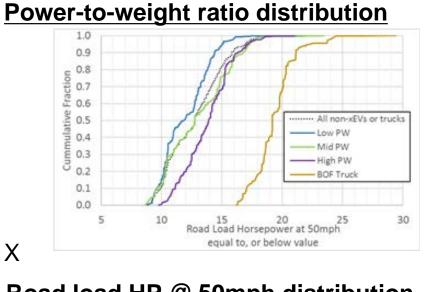
- Simulation of individual vehicles in the baseline fleet can be conducted without specific data for load-reducing technologies by direct use of road load coefficient and test weight values
- However, technology characterization is still needed for cost estimation and for identifying the
 opportunity for additional improvement
- EPA's goal for characterizing road load technologies is to use publicly available data and methodologies that are replicable by stakeholders, specifically:
 - Aerodynamic and non-aerodynamic technology characterization
 - Utilize road load coefficients and dimensional data from various public sources
 - Generate distributions of aero- and non-aero drag by within market classes
 - Bin vehicles into aero- and non-aero technology groups to indicate potential for improvement
 - Mass reduction characterization (multiple approaches);
 - Longitudinal: Curb weight changes between redesigns, adjusting for key factors (E.g. vehicle size, AWD)
 - Cross-sectional: Curb weight comparison amongst MY2016 vehicles, accounting for differences in various vehicle attributes

Large Scale ALPHA Simulation of Future Technologies : Overview

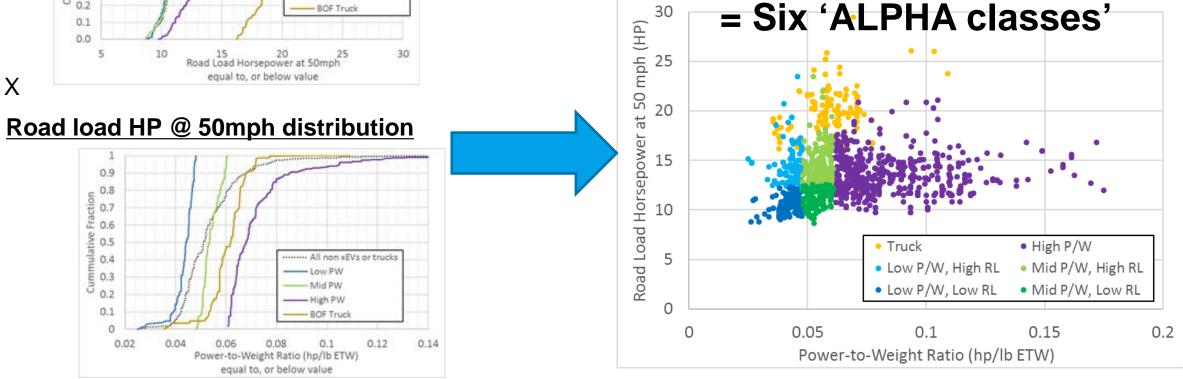
- Use effectiveness values only for technology combinations modeled in ALPHA
- Adjust class-specific effectiveness values appropriately for application to individual vehicles
- Leverage parallel computing to perform large number of runs in reasonable time
- Conduct runs at a level of resolution that provides accurate effectiveness values while minimizing use of computational resources

ALPHA <u>**Start</u>: Modeling of Baseline _____</u></u>**

Determination of Vehicle Classes



- Assign vehicles to classes according to where engines operates over certification test cycles
- Inertial (power-to-weight) and road load dimensions considered independently



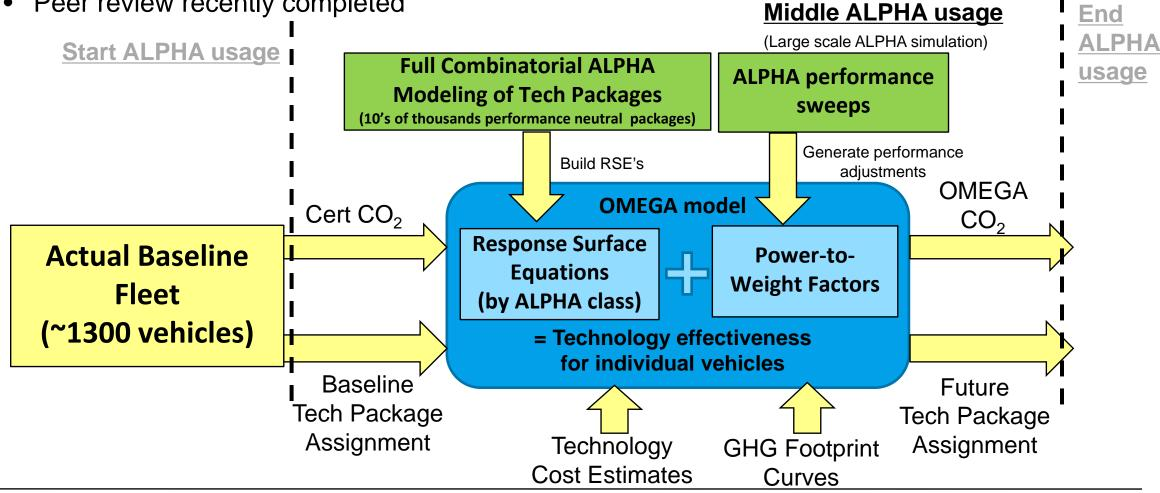
All considered combinations of Future Technologies now simulated in ALPHA

- >500 powertrain combinations (engines, transmissions, accessories)
- Road load sweeps (mass reduction, aero and non-aero drag reduction)
- Six vehicle classes
- Tens of thousands of tech combinations

		Engine															
		OMEGA tech	PFI		PFI + VVL		GDI		GDI + VVL		ATK2	ATK2+CE GR	ATK2+CE GR+DeacP D		S11	TDS12	TDS21
		map	I-config	V-config	I-config	V-config	I-config	V-config	I-config	V-config				I-config	V-config		
nission	OMEGA tech																
	Null																
	TRX11		B + DeacPD/FC	B + DeacPD/FC			B + DeacPD/FC	B + DeacPD/FC					C + DeacPD*		B + DeacPD/FC	B + DeacPD/FC	
ansı	TRX12		B + DeacPD/FC	B + DeacPD/FC			B + DeacPD/FC	B + DeacPD/FC					C + DeacPD*		B + DeacPD/FC	B + DeacPD/FC	
Ē	TRX21		B + DeacPD/FC	B + DeacPD/FC			B + DeacPD/FC	B + DeacPD/FC					C + DeacPD*		B + DeacPD/FC	B + DeacPD/FC	
	TRX22		В	B + DeacPD/FC			В	B + DeacPD/FC					C + DeacPD*		В	B + DeacPD/FC	

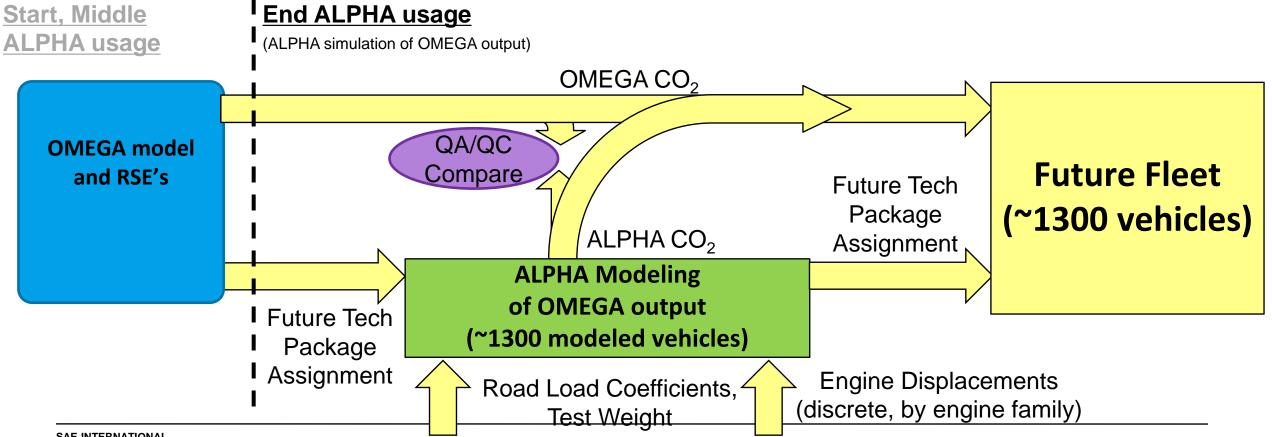
Response Surface Equations (RSEs)

- Response Surface Equations are created to represent the entire set of ALPHA simulations ulletfor real-time access in the OMEGA process
- Peer review recently completed ullet



Final CO₂ values of future fleets using ALPHA simulation

- Use ALPHA simulation of individual vehicles to validate OMEGA CO₂ values
 - Responsive to stakeholder recommendations for greater use of 1-D vehicle simulation
- Consolidate engine displacements test weight bins
 - Responsive to stakeholder comments about the proliferation of unique engine displacements and the effectiveness benefits of curb weight reductions within test weight bins



Conclusion

- EPA has continued the development of tools and processes for modeling technology effectiveness
- Responsive to stakeholder recommendations
- Use of vehicle simulation for characterizing technology in the baseline
- Use of large scale simulation for building Response Surface Equations, enabling greater transparency in the development of effectiveness values
- Use of vehicle simulation for validating CO₂ values of technology packages applied to future vehicles

Thank you!

References

- 1. 2008 EPA Staff Report: https://nepis.epa.gov/Exe/ZyPDF.cgi/P10025VN.PDF?Dockey=P10025VN.PDF
- 2. 2009 EPA/NHTSA NPRM: https://www.gpo.gov/fdsys/pkg/FR-2009-09-28/pdf/E9-22516.pdf
- 3. 2010 EPA/NHTSA FRM: <u>https://www.gpo.gov/fdsys/pkg/FR-2010-05-07/pdf/2010-8159.pdf</u>
- 4. 2011 EPA/NHTSA NPRM: <u>https://www.gpo.gov/fdsys/pkg/FR-2011-12-01/pdf/2011-30358.pdf</u>
- 5. 2012 EPA/NTHSA FRM: <u>https://www.gpo.gov/fdsys/pkg/FR-2012-10-15/pdf/2012-21972.pdf</u>
- 6. 2016 EPA/NHTSA/CARB DTAR: <u>https://nepis.epa.gov/Exe/ZyPDF.cgi/P100OXEO.PDF?Dockey=P100OXEO.PDF</u>
- 7. 2016 EPA Proposed Determination: <u>https://www.epa.gov/sites/production/files/2016-11/documents/420r16021.pdf</u>
- 8. 2017 EPA Final Determination: https://www.epa.gov/sites/production/files/2017-01/documents/420r17001.pdf
- 9. "Characterization of GHG Reduction Technologies in the Existing Fleet", SAE Technical Paper 2018-01-1268.
- 10. "Representing GHG Reduction Technologies in the Future Fleet with Full Vehicle Simulation", SAE Technical Paper 2018-01-1273.