High Throughput Screening and Environmental Risk Assessment: Viewing the Forest and a Tree

> Dan Villeneuve US EPA\*, Center for Computational Toxicology and Exposure, Great Lakes Toxicology and Ecology Division, Duluth, MN


\* The contents of this presentation neither constitute nor necessarily reflect US EPA policy

## Vision

"Transform toxicity testing from a system based on whole-animal testing to one founded primarily on in vitro methods that evaluate changes in biologic processes using cells, cell lines, or cellular components, preferably of human origin"

"The vision emphasizes the development of <u>suites of</u> <u>predictive</u>, <u>high-throughput assays</u> ....."

"The mix of tests in the vision include tests that <u>assess</u> <u>critical mechanistic endpoints involved in the</u> <u>induction of overt toxic effects rather than the effects</u> <u>themselves</u>."





Introduce participants to the HTS data sources, tools, and resources to aid their interpretation

Provide examples of current and emerging applications of HTS data in different regulatory/risk assessment contexts

Stimulate innovation that can further enhance the utility of HTS data for environmental risk assessment applications

#### **High-Throughput Screening and Environmental Risk Assessment**

STATE OF THE SCIENCE AND EMERGING APPLICATIONS

SETAC North America Focused Topic Meeting 16-18 APRIL 2018 | DURHAM, NC, USA



## Outline

• Toxicity testing in the 21st century – six critical needs

- Perspectives on progress related to the critical needs
- Application of HTS, state of the science in 2018

• Opportunities for impact – moving forward

## Outline



#### Macro perspective on how the field has evolved

Environmental Toxicology and Chemistry—Volume 38, Number 1—pp. 12–26, 2019 Received: 25 July 2018 | Revised: 26 August 2018 | Accepted: 9 November 2018

#### Critical Perspective


12

#### High-Throughput Screening and Environmental Risk Assessment: State of the Science and Emerging Applications

Daniel L. Villeneuve,<sup>a,\*</sup> Katie Coady,<sup>b</sup> Beate I. Escher,<sup>c</sup> Ellen Mihaich,<sup>d</sup> Cheryl A. Murphy,<sup>e</sup> Tamar Schlekat,<sup>f</sup> and Natàlia Garcia-Reyero<sup>9</sup>

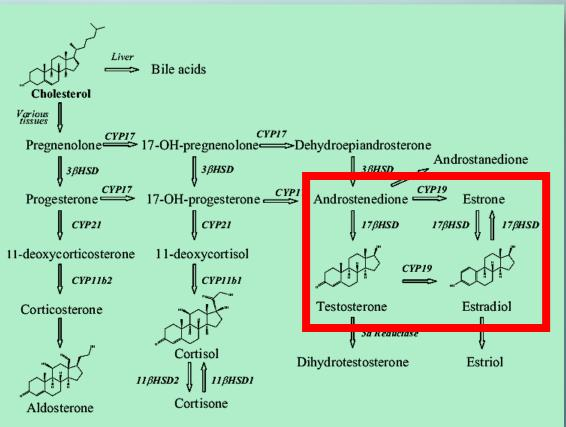
<sup>a</sup>US Environmental Protection Agency, Mid-Continent Ecology Division, Duluth, Minnesota <sup>b</sup>Toxicology and Environmental Research and Consulting, The Dow Chemical Company, Midland, Michigan, USA <sup>c</sup>Helmholtz Centre for Environmental Research–UFZ, Leipzig, Germany <sup>d</sup>Environmental and Regulatory Resources (ER<sup>2</sup>), Durham, North Carolina, USA <sup>e</sup>Michigan State University, Fisheries and Wildlife, East Lansing, Michigan, USA <sup>f</sup>Society of Environmental Toxicology and Chemistry, Durham, North Carolina, USA <sup>g</sup>Environmental Laboratory, US Army Engineer Research and Development Center, Vicksburg, Mississippi

As informed by presentations, discussions, and follow up from 2018 FTM



## Outline

- Specific example reflecting progress over a decadal scale research effort.
- Inhibition of the enzyme aromatase (cyp19) – mode of endocrine disruption
- Use HTS assays/data & AOP
  - identify aromatase inhibitors,
  - understand their apical hazards
  - predict what exposures are likely to produce adverse effects
  - İdentify assays/endpoints to confirm predicted effects





TOXICITY TESTING IN THE 21ST CENTURY A VISION AND A STRATEGY



## Six Critical Needs

1) development of appropriate suites of HTS assays

2) availability of targeted in vivo data to complement and provide an interpretive context for the HTS results

3) computational extrapolation models that could predict which exposures may result in adverse changes

4) infrastructure to support the basic and applied research to develop the assays and models

5) validation of the assays and data for incorporation into guidance regarding their interpretation and use

6) evidence that the new approaches are adequately predictive of adverse outcomes





- Over 1500 assay endpoints in the latest public release
- Commercial assays
- Targeted assay development to fill gaps
- Biological and chemical coverage continues to expand

#### 1) Development of appropriate suites of HTS assays

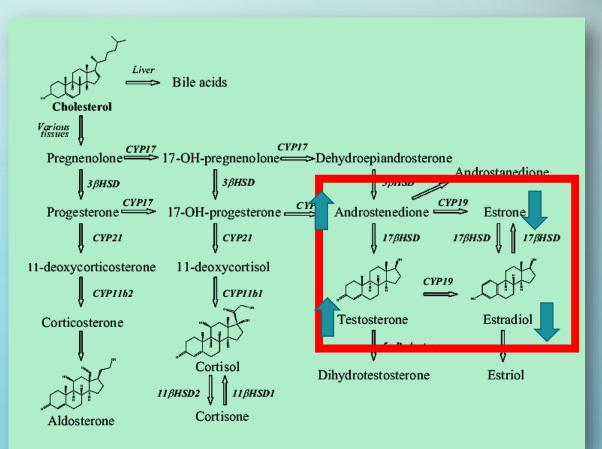
#### TOX21\_Aromatase\_Inhibition

- Luciferase reporter gene under control of ERE, loss of signal
- Al blocks endogenous E2 production

#### NVS\_ADME\_hCYP19A1

- Enzyme activity assay
- Aromatase inhibition = less production of fluorescent product

CEETOX\_H295R\_ESTRADIOL\_dn CEETOX\_H295R\_ESTRONE\_dn CEETOX\_H295R\_TESTOSTERONE\_up CEETOX\_H295R\_ANDR\_up





#### 2) Aggregation of in vivo data to complement and provide an interpretive context for the HTS results

United States EPA Environmental Protection Home Advanced Search Batch Search Lists V Predictions Downloads Share 🔻 Submit Comment Q Search all data Сору 🔫 Phenol 108-95-2 | DTXSID5021124 Searched by DSSTox Substance Id. DETAILS **Executive Summary** EXECUTIVE SUMMARY Quantitative Risk Assessment Values PROPERTIES IRIS values available No PPRTV values ENV. FATE/TRANSPORT EPA RSL values available I REGIONAL SCREENING Minimum RfD: 0.20 mg/kg-day (chronic, ACToR, inhalation, 4) HAZARD Minimum RfC: 0.20 mg/m3 (chronic, RSL, inhalation, 7) Class Value THQ IVIVE POD not calculated ADME GIABS (unspecified) THQ = 1 1 Quantitative Hazard Values EXPOSURE Minimum oral POD: 1.8 mg/kg-day (chronic, EFSA, oral, 5) ABS (unspecified) THQ = 1 0.1 Minimum inhalation POD: 19 mg/m3 (chronic, Wignall, inhalation, 3) I RFDo (mg/kg-day) THO = 10.3 BIOACTIVITY Lowest Observed Bioactivity Equivalent Level: ESR1 RFCi (mg/m3) 0.2 THQ = 1 Cancer Information SIMILAR COMPOUNDS No cancer slope factor screening level (residential Soil) (mg/kg) THQ = 1 19000 🐼 No inhalation unit risk value GENRA (BETA) Carcinogenicity data available: IARC: undefinedEPA OPP cancer class: screening level (industrial soil) (mg/kg) THQ = 1 250000 undefinedNLM ToxNet HSDB carcinognicity warningUniversity of Maryland RELATED SUBSTANCES screening level (residential air) (ug/m3) THQ = 1210 carcinogenicity warning; Solution No genotoxicity findings reported 880 screening level (industrial air) (ug/m3) THO = 1SYNONYMS Reproductive Toxicology 5800 screening level (tap water) (ug/L) THQ = 1 Reproductive toxicity PODs available I LITERATURE risk-based SSL (mg/kg) THQ = 1 3.3 Chronic Toxicology LINKS GIABS (unspecified) THQ = 0.1 1 Chronic toxicity PODs available I COMMENTS ABS (unspecified) THQ = 0.1 0.1 Subchronic Toxicology Subchronic toxicity PODs available I RFDo (mg/kg-day) THO = 0.103 Developmental Toxicology 0.2 RFCi (mg/m3) THQ = 0.1 O Developmental toxicity PODs available I available screening level (residential Soil) (mg/kg) THQ = 0.1 1900 Acute Toxicology 25000 Acute toxicity PODs available III screening level (industrial soil) (mg/kg) THQ = 0.1 screening level (residential air) (ug/m3) THQ = 0.1 Subacute Toxicology 21 le subsoute tovisitu

#### CompTox Chemicals Dashboard

#### https://comptox.epa.gov/dashboard

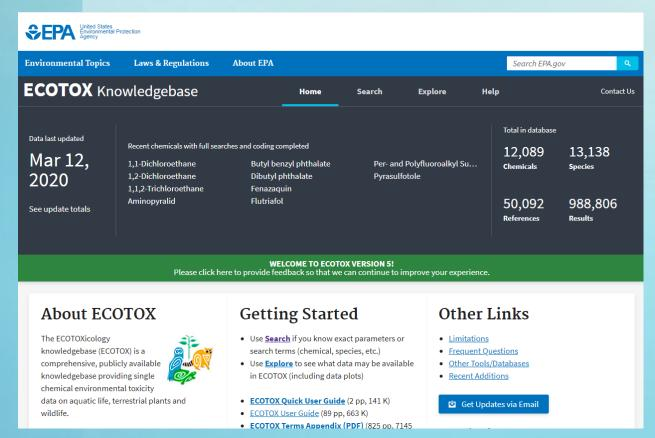


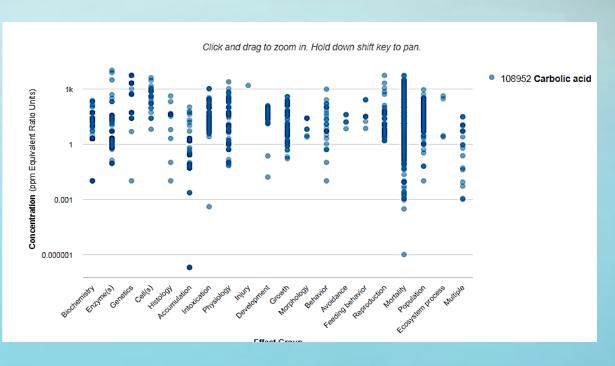
Antony "Covid hair" Williams



#### 2) Aggregation of in vivo data to complement and provide an interpretive context for the HTS results

#### https://cfpub.epa.gov/ecotox/

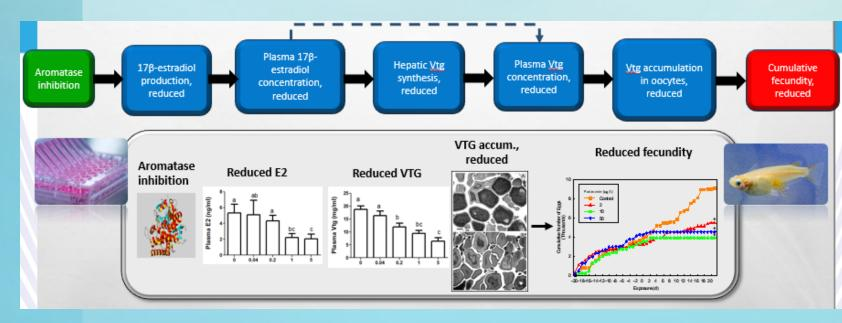






# 2) Aggregation of in vivo data to complement and provide an interpretive context for the HTS results

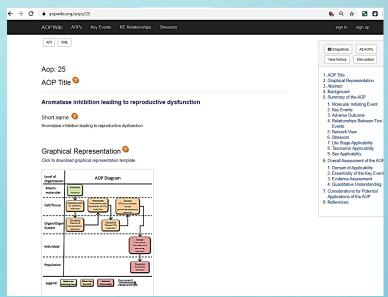
#### Adverse outcome pathway: Aromatase inhibition leading to reproductive impairment



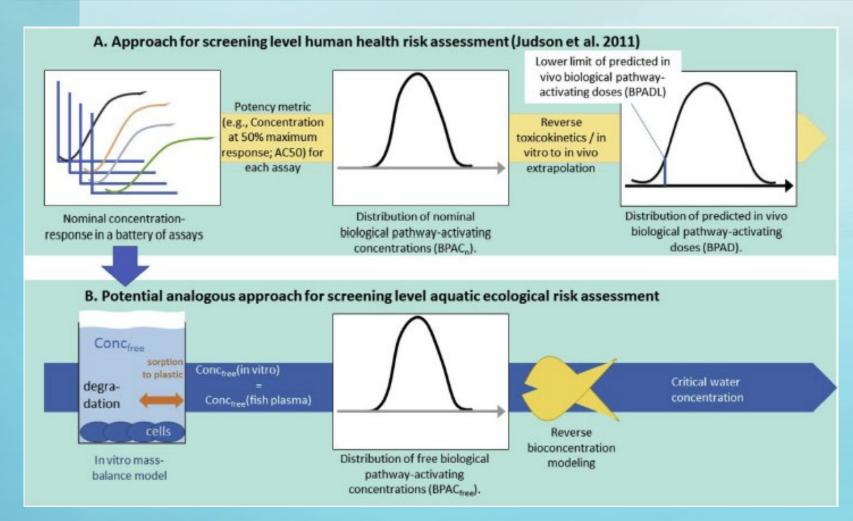
- Simple to follow graphical and narrative format
  - Supported by scientific literature and evidence
  - Searchable, globally accessible, and transparent

#### Adverse Outcome Pathway WIKI


#### https://aopwiki.org/aops/25

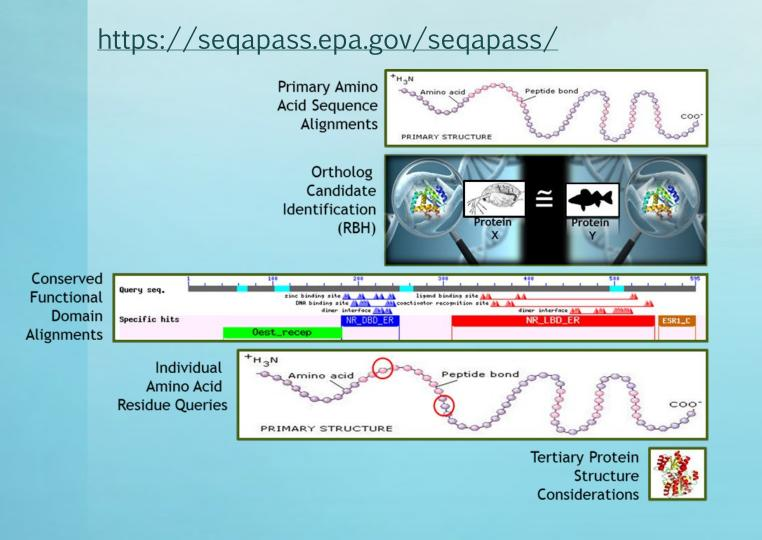






Extrapolating in vitro effect concentration to equivalent human plasma or environmental concentration.

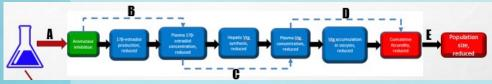




	Query Protein	CYP19A1
	<sup>b</sup> SeqAPASS Cut-off	46.79
	Mammalia	Yes (111 of 121)
	Actinopteri	Yes (137 of 147)
	Amphibia	Yes (8 of 10)
s	Aves	Yes (65 of 67)
Vertebrates	Chondrichthyes	Yes (4 of 5)
Verte	Coelacanthiformes	
	Crocodylia	Yes (4 of 4)
	Lepidosauria	Yes (6 of 6)
	Myxiniformes	-
	Testudines	Yes (7 of 7)
	Anthozoa	No (0 of 5)
	Arachnidia	No (0 of 15)
Invertebrates	Bivalvia	No (0 of 10)
erteb	Branchiopoda	No (0 of 2)
"Inv	Branchiostomidae	No (0 of 2)
	Gastropoda	No (0 of 6)
	Insecta	No (0 of 172)



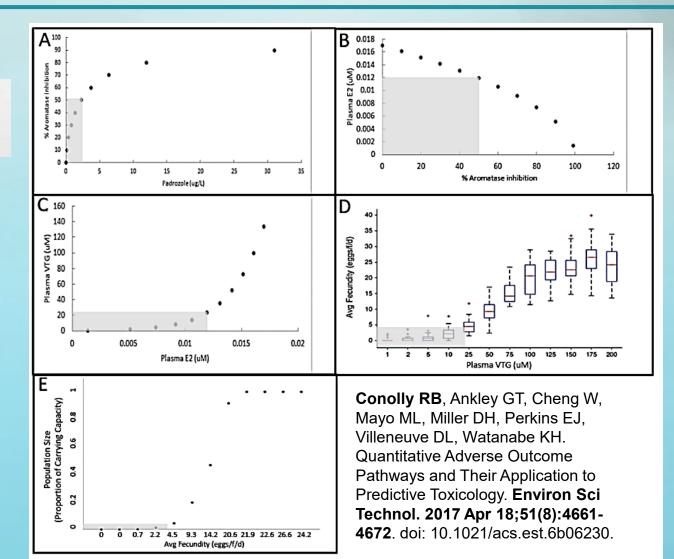
Quantitative AOP construct



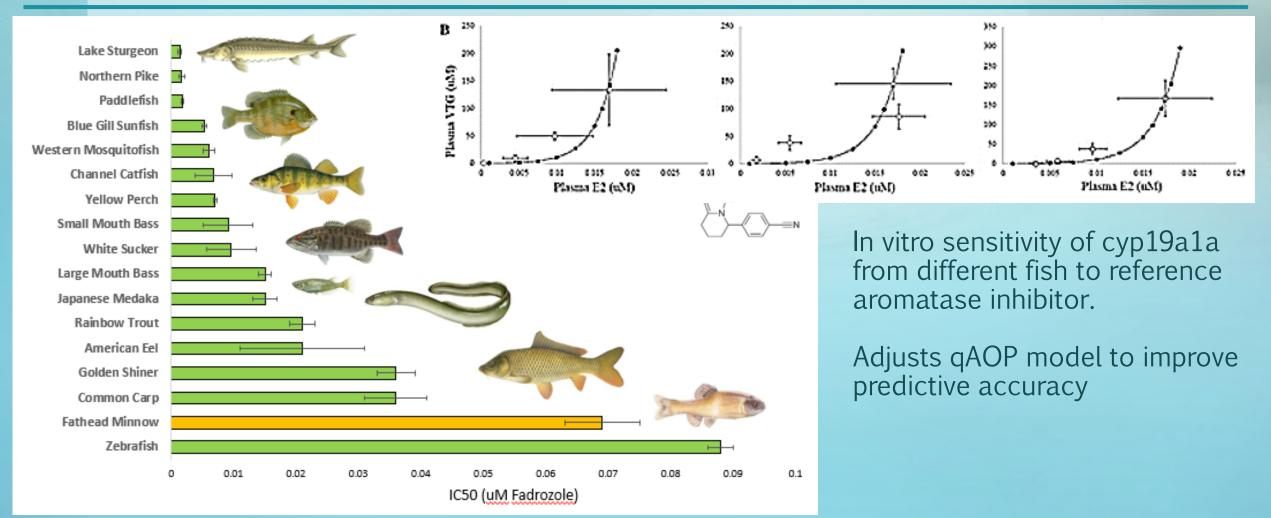
HPG axis model (Cheng et al. 2016)

Oocyte growth and dynamics model (Watanabe et al. 2016)


Population matrix model (Miller and Ankley, 2004)








Doering et al. 2019, Toxicol Sci 170:394-403; Doering et al. 2019, Environ Sci Technol 53 10470-78



4) Infrastructure to support the basic and applied research to develop the assays and models

*Technologies do not implement themselves and obstacles are not resolved without effort (Kleinstreuer)* 

A Strategic Roadmap for Establishing New Approaches to Evaluate the Safety of Chemicals and Medical Products in the United States




16 US Federal Agencies



Towards the Replacement of in vivo Repeated Dose Systemic Toxicity Testing



Large scale European Projects and consortia

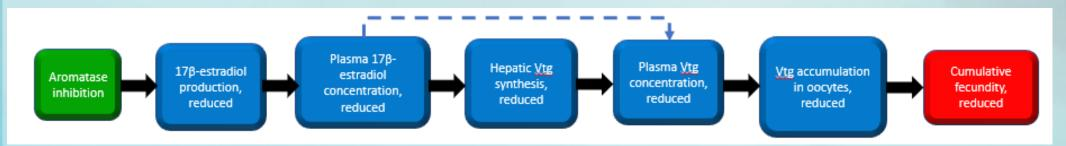




International efforts



4) Infrastructure to support the basic and applied research to develop the assays and models





- US EPA, ORD Four divisions
- US Army Corps of Engineers
- Pacific Northwest National Laboratories
- Five academic institutes
- 58 different co-authors



#### 5) Validation of the assays and data for incorporation into guidance regarding their interpretation and use

#### Unclassified

ENV/JM/MONO(2014)35



Organisation de Coopération et de Développement Économiques Organisation for Economic Co-operation and Development

15-Dec-2014

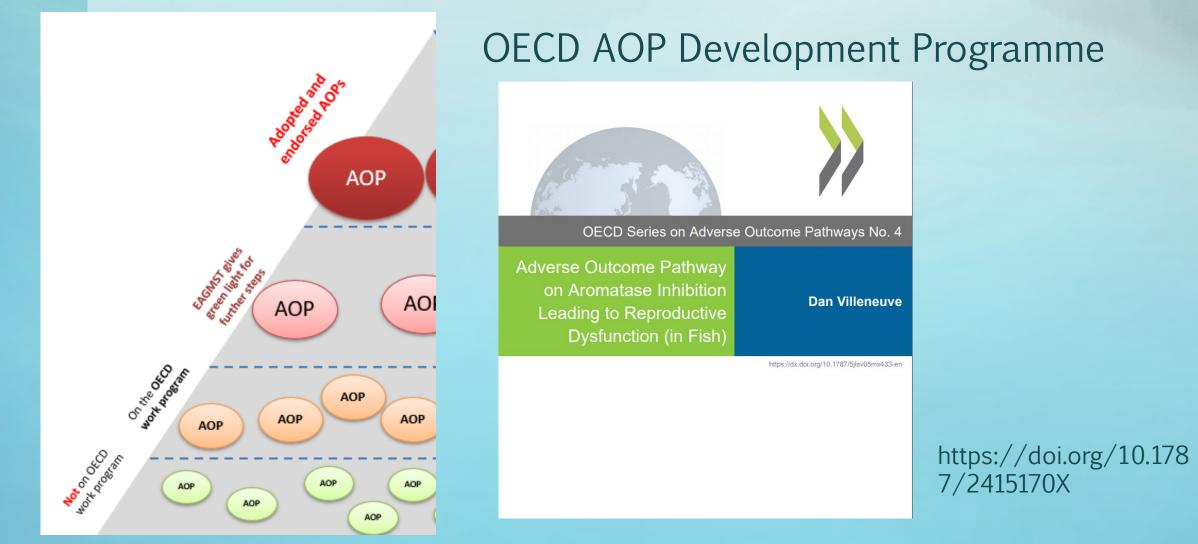
English - Or. English

ENVIRONMENT DIRECTORATE JOINT MEETING OF THE CHEMICALS COMMITTEE AND THE WORKING PARTY ON CHEMICALS, PESTICIDES AND BIOTECHNOLOGY OECD 211 Guidance Document for Describing Non-guideline in vitro Test Methods

GUIDANCE DOCUMENT FOR DESCRIBING NON-GUIDELINE IN VITRO TEST METHODS

Series on Testing and Assessment No. 211

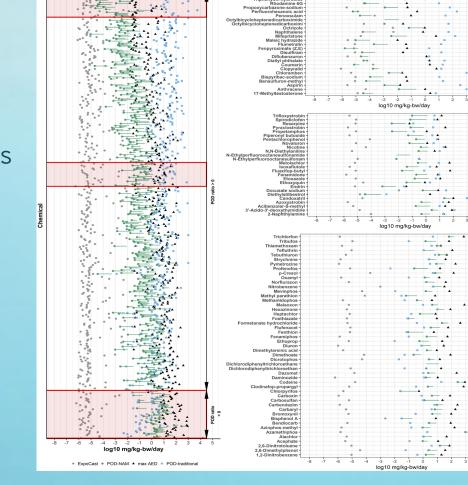
# 5) Validation of the assays and data for incorporation into guidance regarding their interpretation and use





# 6) Evidence that the new approaches are adequately predictive of adverse outcomes

448 chemicals POD<sub>NAM</sub> Vs POD<sub>trad</sub>



NTP Research Report on National Toxicology Program Approach to Genomic Doseresponse Modeling; NTP RR 5; April 2018



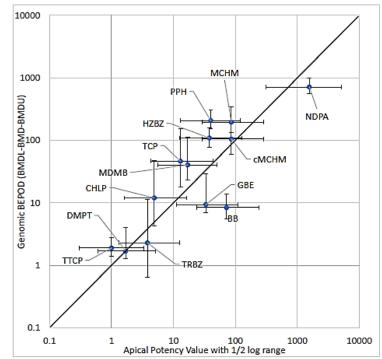


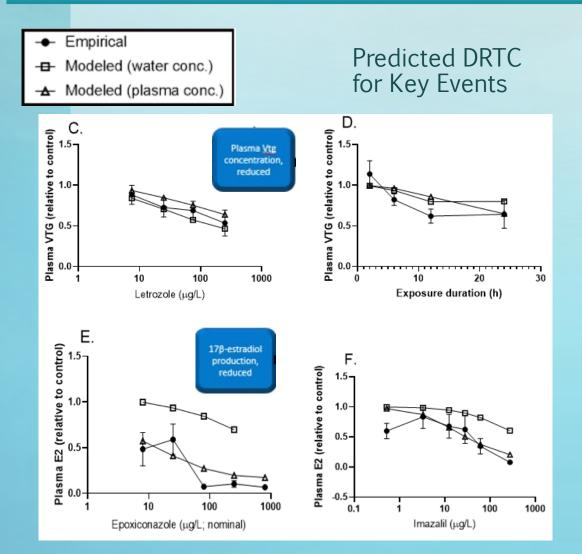
Figure 14. Comparison of the Most Sensitive Apical ½ Log Potency Range to the Most Sensitive GO Biological Processes BEPOD

Data from Figure 1–Figure 13 in this document were compiled to allow a larger scale comparison of apical and gene set-based biological potency estimates. The most sensitive apical potency values (NOAEL or BMD) from guideline toxicity assessments are plotted on the x-axis and the BEPOD transe (B&MD), HOM the GO Biological Processes analysis from 4- or 5-day GDRS studies are plotted on the y-axis. A diagonal 1-to-1 line is drawn as reference to perfect agreement between the potency values. The points to the left of the line demonstrate more sensitive apical endpoints, whereas those to the right exhibited more sensitive BEPODs. Overall, the agrical and BEPOD values strongly agree, as indicated by R<sup>2</sup> = 0.89.

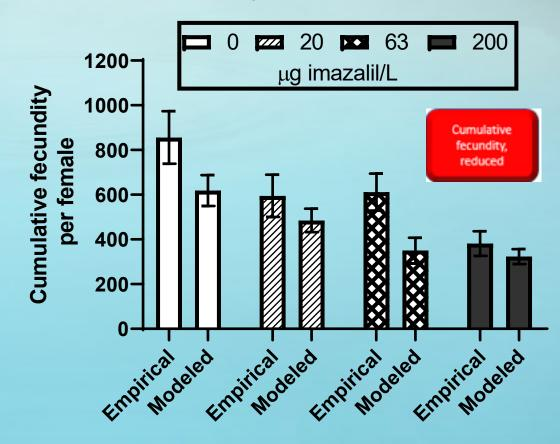
Paul Friedman et al. Toxicol Sci. 2020; 173(1):202-225. doi: 10.1093/toxsci/kfz201.



# 6) Evidence that the new approaches are adequately predictive of adverse outcomes



#### Predicted apical effect (cumulative reproduction)







• By no means comprehensive, but considerable progress has been made in all six critical areas.

1) development of appropriate suites of HTS assays

2) availability of targeted in vivo data to complement and provide an interpretive context for the HTS results

3) computational extrapolation models that could predict which exposures may result in adverse changes

4) Infrastructure to support the basic and applied research to develop the assays and models

5) validation of the assays and data for incorporation into guidance regarding their interpretation and use

6) evidence that the new approaches are adequately predictive of adverse outcomes



#### STATE OF APPLICATION OF HTS TO ENVIRONMENTAL RISK ASSESSMENT (circa 2018)

Risk assessors have expressed awareness of the HTS data themselves and conceptual recognition of the many ways in which those data might be used in the future

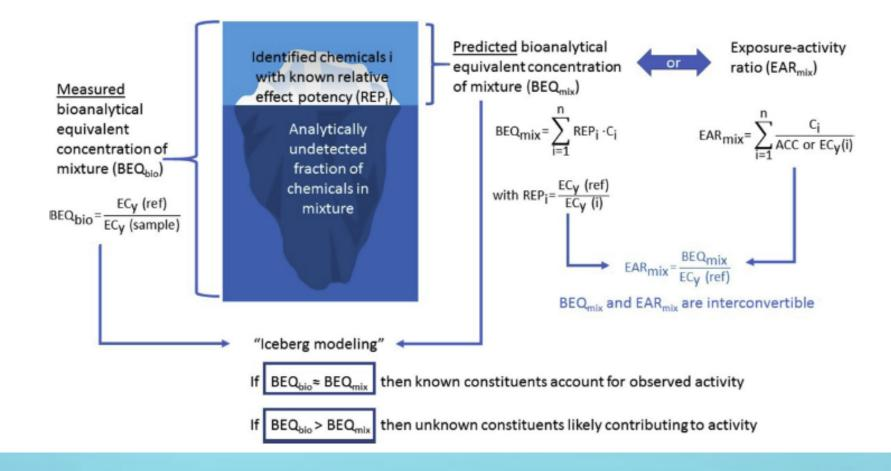
Adoption and acceptance into the chemical risk-assessment process have been limited

Well-developed AOPs to aid interpretation of these data do not exist in most cases, and even where they do exist, they provide only a qualitative connection,

Legacy nature of much of the legislation and regulatory structures under which risk assessments are conducted

Do not feel confident in how to interpret and extrapolate those data, and it remains unclear how to place the data into proper context for decision-making

## **BROADENING THE SCOPE**



Great potential for the application of HTS data and assays for retrospective assessments, environmental monitoring, and complex mixtures.



Progress toward the NRC Vision

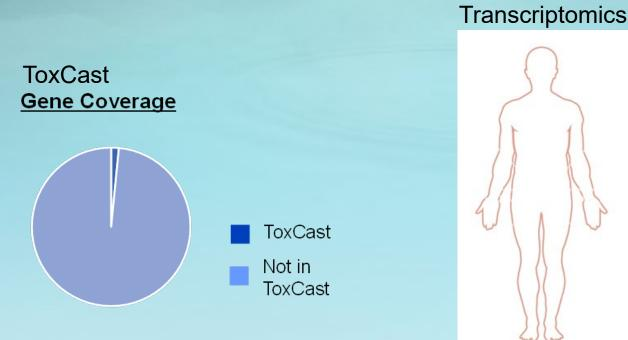
The committee believes that with a concerted research effort, over the next 10 years high-throughput test batteries could be developed that would substantially improve the ability to identify toxicity hazards caused by a number of mechanisms of action.

Those results in themselves would be a considerable advance.

The time for full realization of the new test strategy, with its mix of in vitro and in vivo test batteries that can rapidly and inexpensively assess large numbers of substances with adequate coverage of possible end points, could be 20 or more years. (p. 63) Global support for this ongoing transformation in chemical safety assessment appears strong

Six Opportunities for Impact

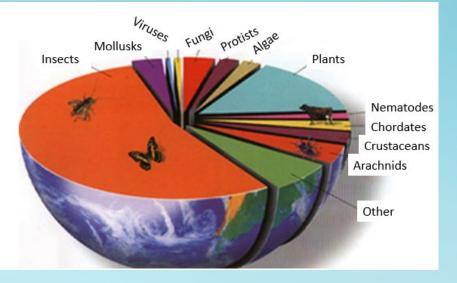
## 1. HTS assays for nonmammalian physiology



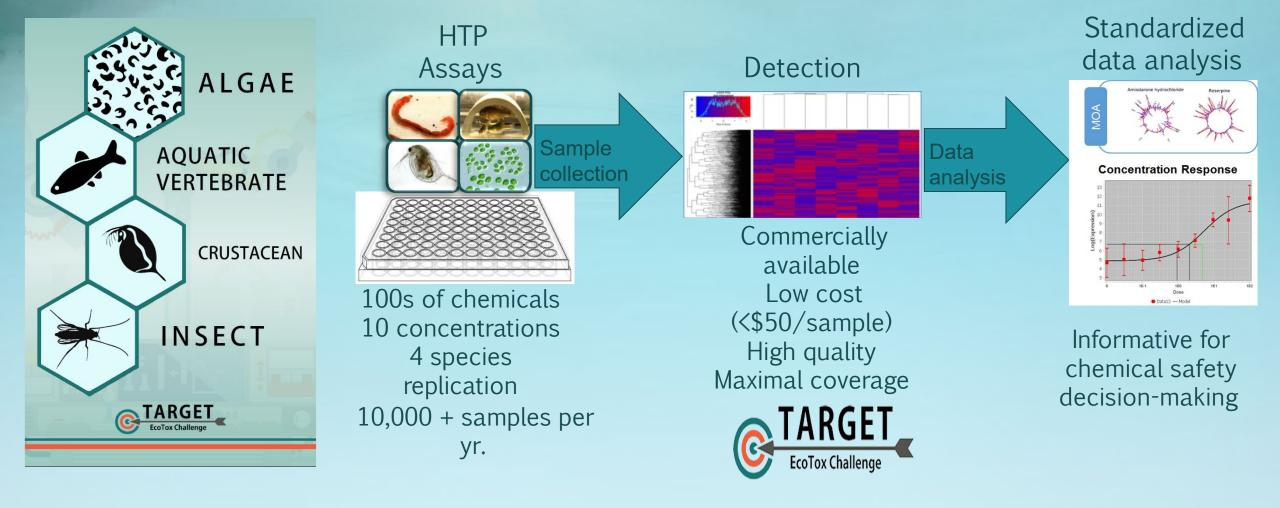
HTP

Entire human genome

Still just a tiny slice of life on the planet



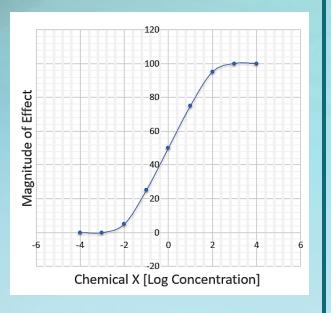
## 1. HTS assays for nonmammalian physiology

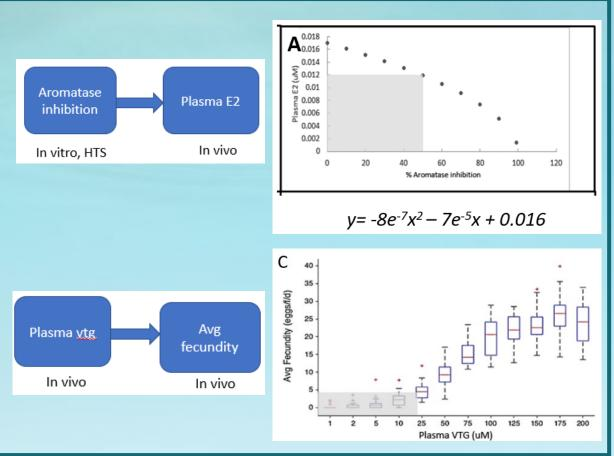


### 2. Response-response, not just dose-response

- Little skepticism that HTS data can be generated
- Quantitative extrapolation along AOPs is currently limited by a lack of data that address the critical question: *how much perturbation of a key event is too much?*
- How much change in some upstream biological response (i.e., an early key event in an AOP) is needed to evoke a defined level of downstream biological effect (e.g., eliciting a later key event in an AOP) and under what conditions.
- Many toxicities are associated with competing damage and repair processes throughout the life of an organism – not simple to define a "tipping point"

### 2. Response-response, not just dose-response



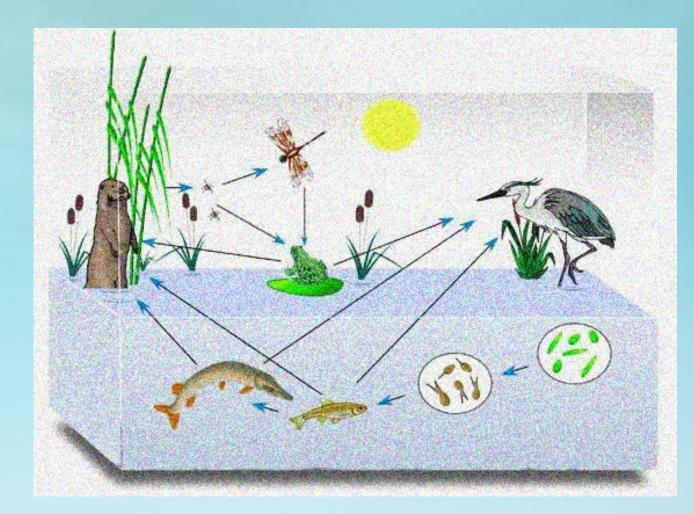


- Conolly et al. Environ Sci Technol. 2017 51:4661-4672.
- Hassan et al. Toxicol Sci. 2017 Nov 1;160(1):57-73
- Foran et al. ALTEX. 2019 . 36: 353-362.

## 3. Ecosystem relevance

AOPs have typically been extended to the individual or population level.

Can't ignore the effects that impacts on one component of the ecosystem may have on others.



## 3. Ecosystem relevance

S.EPA	A 104 ADM 10402 Spaces (20) (merga person)		
	Chemical Safety for Sustainability PATEGIC RESEARCH ACTION PLAN 2016-2019	CSS.4.6.4	Development and application of ecosystem level projection models coupled with AOPs
		CSS.6.4.5	Development of ecosystem level projection models coupled with adverse outcome pathways and results from the Sequence Alignment to Predict Across-Species Susceptibility tool for fish and bees.
		CSS.6.1	Develop and apply models to translate data from submitted studies into input for models that estimate population- and landscape-level impacts of pesticide use.

### 4. Enhanced international coordination

- International collaboration and coordination is quite good in some arenas
- Application of HTS in environmental monitoring has not been one of those:
  - relatively limited amount of interaction and awareness between various global efforts to develop the approaches, models, tools, terminologies to support the application of HTS in environmental monitoring.
- Global scientific societies (e.g., SETAC) and organizations (e.g., OECD) are uniquely positions to help coordinate a global research strategy.
- Providing developing countries access and training related to HTS technology and its applications

## 5. Accessible testing infrastructure



- Most HTS to date supported by large scale government contracts or individual laboratories testing a library of chemicals in a single assay.
- At present, it is generally not practically feasible for an individual investigator, manufacturer, or regulatory body to rapidly have a chemical or sample screened through a well established and validated battery of HTS assays.

## 5. Accessible testing infrastructure

- Establishment of one or more certified, accessible, HTS testing facilities would also have substantial benefits for validation and mutual acceptance of data.
- Creative public-private partnerships
  - Expand the amount of data in the public domain while protecting CBI
  - E.g, through substantially discounted pricing for users who agree to make their data public
- Guidelines, performance-based measures, controlled vocabularies, and databases that could be used to establish the quality, and comparability of low- to medium-throughput assays that would be <u>accepted as comparable</u> to those available through commercial HTS services.







### 6. Aggregation of ecological exposure data sets

- Temporal and spatial variability of exposure concentrations in the field and their intersection with the different life histories, behaviors, and physiological attributes of different species is an aspect of ecological risk assessment that cannot be ignored
- Human exposure and absorption, distribution, metabolism, and elimination data are being aggregated through sources like the USEPA's Chemistry Dashboard
- To date, there are no ongoing parallel efforts to aggregate ecological exposure data or relevant parameters needed to develop robust toxicokinetic models for a wide range of vertebrate and invertebrate wildlife and plants.

https://www.bio.vu.nl/thb/deb/deblab/ add\_my\_pet/ An example of the type of aggregation that could be done for TK parameters

"The committee envisions that the new knowledge and technology generated from the proposed research program will be translated to noticeable changes in toxicity-testing practices within 10 years".

"Within 20 years, testing approaches will more closely reflect the proposed vision than current approaches."



- Progress feel slows.
- Tendency to focus on the limitations and challenges that remain.
- SETAC FTM was an opportunity to take stock of the progress made
- Optimism about the progress made.
- Continue to grow the community that can nurture and strengthen our chemical safety evaluation system.

## Acknowledgements



Meeting co-organizers: Beate Escher, Natalia Garcia-Reyero, Katie Coady, Cheryl Murphy, Ellen Mihaich SETAC Office: Tamar Schlekat, Nikki Mayo

#### Presenters and participants

#### Meeting supporters







COLGATE-PALMOLIVE

CropLife E<sup>x</sup>ponent

GLOBAL SILICONES COUNCIL





