

Agency Financial Report

Fiscal Year 2014



ABOUT THIS REPORT

For fiscal year 2014, the U.S. Environmental Protection Agency (EPA) is producing an *Agency Financial Report (AFR)*, an *Annual Performance Report (APR)*, and an *FY 2014 Financial and Program Performance Highlights*, in accordance with the Chief Financial Officers Act and Office of Management and Budget (OMB) Circular A-136, *Financial Reporting Requirements*.

EPA's AFR includes fiscal and high-level performance results that allow the President, Congress, and the public to evaluate the Agency's accomplishments for each fiscal year beginning October 1 through September 30. The FY 2014 AFR contains EPA's FY 2014 Financial Statements Audit Report and FY 2014 Management Integrity Act Report. These reports present the Administrator's assurance statement on the soundness of the Agency's internal controls for financial and programmatic activities and report on progress toward addressing audit recommendations by the Office of Inspector General (OIG).

EPA's FY 2014 APR provides information on the Agency's performance and progress toward achieving the goals established in its FY 2011–2015 Strategic Plan and FY 2014 performance budget. The APR is prepared according to the requirements set forth in OMB Circular A-11, Preparation, Submission and Execution of the Budget and the Government Performance and Results Modernization Act of 2010 (GPRMA). EPA will produce the FY 2014 APR in conjunction with the FY 2015 Congressional Budget Justification and will post it on the Agency's website at http://www.epa.gov/planandbudget/annualplan/fy2014.html by February 2015.

Additionally, EPA will publish an online *Financial and Program Performance Highlights*, which presents key financial and performance information from both the AFR and APR in a brief, nontechnical, user-friendly format. The *Highlights* will be posted on the Agency's website at http://www.epa.gov/planandbudget/.

How the Report Is Organized

Administrator's Letter

The Administrator's letter transmits EPA's *FY 2014 AFR* from the Agency to the President and Congress. The letter assures financial and performance data presented in the *AFR* is reliable and complete. The letter also assures that the report communicates significant internal control weaknesses and actions the EPA is taking to resolve them.

Section I—Management's Discussion and Analysis

The Management's Discussion and Analysis contains information on EPA's mission and organizational structure; selected Agency performance results; an analysis of the financial statements and stewardship figures; information on systems, legal compliance, and controls; and other management initiatives.

Section II—Financial Section

The Financial Section includes the Message from the Chief Financial Officer (CFO) and the Agency's independently audited financial statements, which are in compliance with the CFO Act. This section also contains the related Independent Auditor's Report and other information on the Agency's financial management.

Section III—Other Accompanying Information

This section provides additional material, as specified under OMB Circular A-136, *Financial Reporting Requirements*, and the Reports Consolidation Act of 2000. The subsection titled "Management Challenges and Integrity Weaknesses" discusses EPA's progress toward strengthening management practices to achieve program results and presents the OIG's list of top management challenges and the Agency's response.

Appendices

The appendices include links to relevant Agency websites and a glossary of acronyms and abbreviations.

TABLE OF CONTENTS

About This Report	
How the Report Is Organized	i
Table of Contents	ii
MESSAGE FROM THE ADMINISTRATOR	
Section I Management's Discussion and Analysis	1
About EPA	
History and Purpose	
Mission	
Organization	
Regional Map	
Collaborating With Partners and Stakeholders	4
A Framework for Performance Management	
FY 2014 Advances in Performance Management	5
FY 2014 Program Performance	7
Strategic Goals	7
Financial Analysis and Stewardship Information	
Sound Financial Management: Good for the Environment, Good for the Nation	
Financial Condition and Results	
Financial Management for the FutureLimitations of the Principal Financial Statements	
Limitations of the Frincipal Financial Statements	20
Improving Management and Results	
Office of Inspector General Audits, Evaluations, and Investigations	
Grants Management	22
Accountability: Systems, Controls, and Legal Compliance	
Federal Managers' Financial Integrity Act (FMFIA)	
Management Assurances	
Federal Financial Management Improvement Act (FFMIA)Federal Information Security Management Act (FISMA)	
Inspector General Act Amendments of 1988—Audit Management	
Defense Contract Audit Agency Audits	
Section II Financial Section	33
Message from the Chief Financial Officer	34
EPA's Fiscal 2014 and 2013	36
Consolidated Financial Statements (with Restatements)	36
Section III Other Accompanying Information	91

Schedule of Spending	92
Management Integrity and Challenges	94
Overview of the EPA's Efforts	
2014 Key Management Challenges	95
Office of Inspector General-Identified Key Management Challenges	95
AUDIT OF EPA'S FISCAL YEARS 2014 AND 2013 (RESTATED) CONSOLIDATED FINANCIAL	0.6
STATEMENTS	96
Progress in Addressing FY 2014 Weaknesses and Significant Deficiencies	105
Material Weaknesses	
Agency Weaknesses	106
Significant Deficiencies	108
Improper Payments Compliance	116
Risk Assessments	117
Statistical Sampling	122
Corrective Actions	124
Improper Payment Reporting	126
Recapture of Improper Payments	126
Accountability	133
Agency Information Systems and Other Infrastructure	133
Statutory or Regulatory Barriers	133
Do Not Pay Initiative	133
Conclusions	134
Freeze the Footprint	135
Appendix A Public Access	136
Appendix B Acronyms and Abbreviations	138

MESSAGE FROM THE ADMINISTRATOR

The President
The White House
Washington, D.C. 20500

Dear Mr. President:



As I submit the U.S. Environmental Protection Agency's Fiscal Year 2014 Agency Financial Report, I am pleased to share with you some of our key accomplishments during the past year.

After an unprecedented outreach effort, the EPA in June released the Clean Power Plan proposal. As you know, this proposal cuts carbon pollution from existing power plants, the single largest source of carbon pollution in the U.S. Indeed, power plants account for roughly one-third of all domestic greenhouse-gas emissions. While there are limits in place for the levels of arsenic, mercury, sulfur dioxide, nitrogen oxides and particle pollution that power plants can emit, there are currently no national limits on carbon pollution. The goal is to cut carbon emissions from the power sector by 30 percent below 2005 levels by 2030, which is equal to the emissions from powering more than half the homes in the U.S. for one year.

Furthermore, as a co-benefit, the proposal will cut particle pollution, nitrogen oxides and sulfur dioxide by more than 25 percent by 2030 as well. This reduced pollution will provide up to \$93 billion in climate and public-health benefits, averting up to 6,600 premature deaths, up to 150,000 asthma attacks in children and up to 490,000 missed work or school days. It will also make our electricity bills roughly 8 percent cheaper than they would be without the Plan by 2030 through increased energy efficiency and reduced demand in the electricity system. It will protect public health, move our nation toward a cleaner environment and fight climate change while supplying Americans with reliable and affordable power.

Demonstrating a solid commitment to protecting America's waters, the EPA and U.S. Army Corps of Engineers released a proposed rule to clarify protection under the Clean Water Act for streams and wetlands that form the foundation of the nation's water resources. The proposed rule will benefit businesses by increasing efficiency in determining coverage of the Clean Water Act, a request made by members of Congress, state and local officials, industry, agriculture, environmental groups and the public for nearly a decade.

These streams and wetlands provide many benefits to communities: They trap floodwaters, recharge groundwater supplies, remove pollution and provide habitat for fish and wildlife. They also are economic drivers because of their roles in fishing, hunting, agriculture, recreation, energy and manufacturing. About 60 percent of stream miles in the U.S. flow only seasonally or after rain but have a considerable impact on the downstream waters. And approximately 117 million people – one in three Americans – get drinking water from public systems that rely in part on these streams. These are the important waterways for which the EPA and the Army Corps are clarifying protection through this rule. The proposed rule was supported by the latest peer-reviewed science, including the EPA's draft scientific assessment, which presents a review and synthesis of more than 1,000 pieces of scientific literature. The rule will not be finalized until the final version of this scientific assessment is complete. In addition, the EPA received many constructive

comments during the public review period which we shall also review and, where appropriate, incorporate into the final rule.

In April we released our FY 2014-2018 Strategic Plan, which provides a blueprint for advancing the EPA's mission to protect public health and the environment nationwide. The plan envisions a new era of partnerships with state and local governments, tribes, federal agencies, businesses and industry leaders to achieve environmental benefits in a pragmatic, collaborative way. The agency will continue to deliver significant public-health benefits through improved air quality and reduced emissions of toxic pollutants and will take action to keep communities safe and healthy by reducing risks associated with exposure to toxic chemicals in commerce, indoor and outdoor environments, products and food. The agency also will continue efforts to improve water quality, given the nation's significant water-infrastructure needs, focusing on common-sense, flexible approaches that rely on sustainable solutions, such as green infrastructure, and that build resiliency to help us adapt to the effects of a changing climate. The plan prioritizes environmental justice, continuing to focus on urban, rural and economically disadvantaged communities to ensure that everyone, regardless of age, race, economic status or ethnicity, has access to clean water, clean air and the opportunity to live, work and play in healthy communities.

In June 2014 as part of the FY 2014 Federal Managers' Financial Integrity Act process, no material weaknesses were identified. Subsequently, OIG identified a material weakness during the FY 2014 Financial Statement Audit related to the recording of transactions and capitalization of software costs. The agency agrees with the financial statement audit material weakness and expects to complete corrective actions by FY 2018.

In FY 2014, the agency found no new material weaknesses in regards to the design or operation of our internal controls over programmatic operations and no non-conformances in our financial management systems. We completed corrective action to close eight significant deficiencies from previous years.

I am committed to ensuring that the EPA fulfills Americans' expectations of a clean, healthy environment in all communities nationwide. We will continue to do our work with the utmost professionalism, responsibility and accountability for the financial resources entrusted to us.

Gina McCarthy

SECTION I

MANAGEMENT'S DISCUSSION AND ANALYSIS

ABOUT EPA

History and Purpose

Born in the wake of elevated concern about environmental pollution, EPA was established on December 2, 1970 to consolidate in one agency a variety of federal research, monitoring, standard-setting and

enforcement activities to ensure environmental and human health protection. Since its inception, EPA has been working for a cleaner, healthier environment for the American people.

In its first four decades, EPA has made great strides. By conducting focused cleanup efforts, monitoring and regulating pollutants, evaluating new chemicals, and encouraging reuse, recycling, and better environmental decision-making, EPA is creating a healthier national environment for today and for the future.

The Agency safeguards a nation with multi-faceted environmental issues, which requires effective cooperation among diverse stakeholders at all levels. From international organizations working on global environmental issues to state, tribal, and local governments addressing challenges in



Clean up of Love Canal, NY. Effects from the dumping of 21,000 tons of toxic waste heightened public awareness of the grave and imminent perils of unregulated hazardous waste. This tragedy contributed to the passage of CERCLA, or "Superfund," in 1980.

their own backyards, EPA welcomes the opportunity to collaborate with its many partners to develop innovative approaches and realize common benefits. The EPA will continue to work with its partners and stakeholders to identify, evaluate, and execute scientifically sound, sustainable solutions.

Mission

What EPA Does

- ✓ Develops and enforces regulations
- ✓ Responds to the release of hazardous substances
- ✓ Gives grants to states, local communities and tribes
- ✓ Studies environmental issues
- ✓ Sponsors partnerships
- / Teaches people about the environment

EPA's mission is to protect human health and the environment.

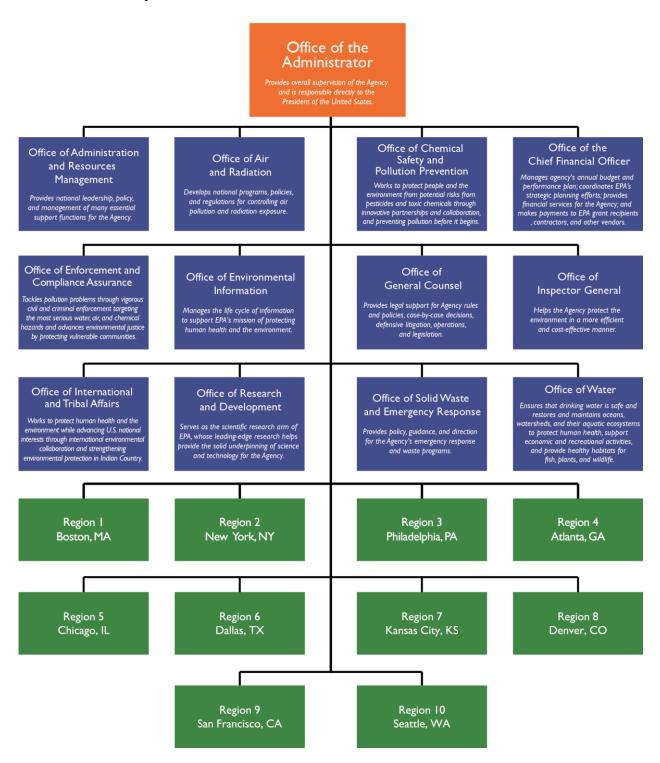
The Agency uses the best available scientific information to evaluate environmental risks to ensure that all Americans are protected from significant risks to their health and environment. The Agency strives to fairly and effectively enforce all federal laws protecting human health and the environment, allowing America's ecosystems to remain diverse and sustainable and our communities economically prosperous.

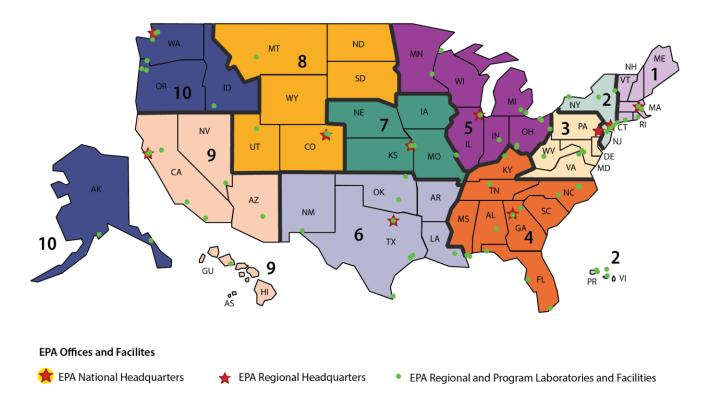
EPA's science provides the foundation for Agency decisionmaking and the basis for understanding and preparing to address future environmental needs and issues. Increased transparency is vital for improving programmatic and financial performance. By

making environmental information both available and understandable, EPA advances its work and furthers public trust in its operations.

Organization

EPA's headquarters are located in Washington, DC. Together, EPA's headquarters offices, ten regional offices, and more than a dozen laboratories and field offices across the country employ a diverse, highly educated, and technically trained workforce of over 15,000 individuals.





Collaborating With Partners and Stakeholders

EPA's partnerships with states, tribes, local governments, and the global community are central to the success of the national environmental protection enterprise. This Administration has placed high value on strengthening these partnerships and has established a new cross-agency strategy, "Launching a New Era of State, Tribal, Local and International Partnerships," to focus the Agency's work. EPA works in concert with its partners to improve coordination, promote innovation, and leverage resources. Along with its coregulators, EPA works with the regulated community, private industry, nonprofit organizations, and the public to use new tools and strategies to enhance coordination, manage resources effectively, and share information. For example, through tools such as ECHO, "Enforcement and Compliance History Online," the Agency has made environmental data more available and transparent. EPA will continue working with its partners and stakeholders to improve implementation of national environmental programs, seeking the most efficient use of resources, streamlining business processes, and developing innovative solutions to achieve results. As we work together, our relationships will continue to be based on integrity, trust, and shared accountability to leverage our expertise, authorities, resources, and capabilities

A Framework for Performance Management

To carry out its mission to protect human health and the environment and comply with GPRMA, EPA develops a *Strategic Plan*, which establishes its long-term strategic goals, objectives, and measures. To further these strategic goals and objectives, EPA commits to a suite of annual performance measures established in its *Annual Performance Plan and Budget*. The Agency reports its results against these annual performance measures and discusses progress toward longer term objectives and measures in its *APR*.

EPA's Performance Management Framework

Strategic Planning

- FY 2014-2018 Strategic Plan
- FY 2014-2015 Agency Priority Goals

Results Measurement, Reporting, and Evaluation (Accountability)

- FY 2014 Annual Performance Report/Highlights
- FY 2014 Agency Financial Report
- · Agency Management Integrity Report and Certification
- Annual Audit Management
- Program Evaluation
- Deputy Administrator Performance Progress Reviews/Strategic Review

Annual Planning and Budgeting

- FY 2016 EPA Annual Plan and Budget
- FY 2014-2015 Agency Priority Goal Action Plans
- · Cross-Agency Strategy Action Plans

Operations and Execution

- FY 2014 National Program Manager Guidance
- Regional Performance Commitments/ Annual Commitment System (ACS)
- Regional and State/Tribal Grant Work Plans

FY 2014 Advances in Performance Management

During FY 2014, EPA designed and implemented a number of key initiatives to further strengthen its performance management.

The FY 2014-2018 EPA Strategic Plan: EPA's FY 2014-2018 Strategic Plan, transmitted to the President and the Congress and released to the public on April 10, 2014, updated our five strategic goals and thirteen objectives and established four cross-agency strategies. During the development of the Plan, EPA engaged with key partners and stakeholders, regularly briefed the Local Government Advisory Committee and the Environmental Council of the States, formally consulted with Native American tribes, and held information sessions during the public comment period.

Strategic Reviews: In compliance with GPRMA, EPA conducted its first round of strategic reviews as an integral part of its performance management practices. The strategic reviews considered a wide array of data and evidence to assess longer term progress toward each of EPA's thirteen strategic objectives and four cross-agency strategies. Senior leaders met in spring 2014 to assess the agency's long-term progress and to discuss the most important successes and challenges to inform critical planning, budgeting, and program management decisions. The Agency summarized strategic review findings for each objective and discussed them with the Deputy Administrator, the Acting Chief Financial Officer, and the Office of Management and Budget. The results of the Agency's strategic reviews will be reflected in EPA's *FY 2014 Annual Performance Report* and *FY 2016 Congressional Budget Justification and Annual Performance Plan*.

Agency Priority Goals: In FY 2014, EPA established six FY 2014–2015 Agency Priority Goals (APGs) as part of the *FY 2014–2018 Strategic Plan* and made steady progress to implement action plans. EPA also contributed to Cross-Agency Priority (CAP) Goals across the federal government, notably for Cybersecurity, Benchmarking, and Infrastructure Permitting. In addition to quarterly internal discussions, EPA reported

APG/CAP progress on http://www.performance.gov and will discuss end-of-year progress for APGs in its FY 2014 Annual Performance Report.

Agency Performance Reviews: EPA's Deputy Administrator and Acting Chief Financial Officer meet with senior leadership quarterly to discuss progress on APGs and twice a year (mid-year and end-of-year) to discuss progress toward the Agency's five goals and four cross-agency strategies. EPA officials use this forum to discuss performance information, policy/programmatic issues, and the impact of resource levels on Agency priorities and strategies. The reviews also help shape program strategy and budget initiatives moving forward. During the FY 2014 mid-year review, EPA focused on its new strategic reviews and how mid-year results inform and complement the longer view.

Transition to Two-Year National Program Manager (NPM) Guidance: In FY 2014, the Agency convened a workgroup of state, regional, and national program representatives to strengthen and make more meaningful state and tribal engagement in Agency programs; increase flexibility for EPA regions, states, and tribes; streamline the workload associated with joint planning activities; and better align the Agency's NPM and grant guidances. A key part of this effort has been transitioning to a two-year cycle for the NPM guidance process. The NPM guidance identifies program priorities, strategies, and operational measures consistent with EPA's *Strategic Plan* and *Annual Plan and Budget* and serves as a national framework for regions to use as they establish work plans and work-sharing strategies with states and Native American tribes. The new cycle for the NPM Guidance process began with implementation of the new exceptions-based FY 2015 Addendums to the FY 2014 NPM Guidances. The FY 2016-2017 NPM Guidances will reflect increased engagement with EPA partners to jointly identify the most important environmental and human health work and clearly define flexibilities within work planning.

Enhanced Stewardship: To increase attention to the Agency's stewardship responsibilities for managing programs and resources effectively and efficiently, EPA institutionalized Management Accountability Reviews, conducting FY 2014 reviews in the Office of the Administrator, Office of Solid Waste and Emergency Response, and EPA Regions 9 and 10. Onsite visits, conducted each year in selected program and regional offices, focus attention on the Agency's responsibilities for audit management and implementation of the Federal Managers' Financial Integrity Act, helping to ensure that EPA programs and activities are managed to prevent waste, fraud, and abuse.

FY 2014 PROGRAM PERFORMANCE

During FY 2014, EPA and its partners made progress under the five strategic goals, thirteen supporting objectives, and four cross-agency strategies established in the Agency's *FY 2014–2018 Strategic Plan*.

Detailed FY 2014 performance results, including the Agency's progress in implementing its cross-agency strategies, will be presented in EPA's FY 2014 Annual Performance Report, which the Agency will issue with its FY 2016 Congressional Budget Justification and Annual Performance Plan and post on its website at http://www2.epa.gov/planandbudget in February 2015.

Strategic Goals

Goal 1: Addressing Climate Change and Improving Air Quality

EPA develops national programs, policies, and regulations for controlling GHG emissions, air

pollution, and radiation exposure to protect human health and the environment. EPA has prevailed in several recent cases in the Supreme Court and D.C. Circuit Court of Appeals on the <u>Cross-State Air Pollution Rule</u>, the <u>GHG Tailoring Rule</u>, and the Mercury and Air Toxics Standards, reaffirming its central clean air and climate change strategies.

EPA's strategies to address climate change reflect the President's Climate Action Plan (June 2013), which, among other initiatives, tasks EPA with setting carbon dioxide (CO₂) standards for power plants, setting motor vehicle emission and fuel standards, and applying the Agency's authorities and other tools to address hydrofluorocarbons (HFCs). In June 2014, EPA proposed the first ever standards to address carbon pollution from existing power plants. By 2030, the standards will cut carbon emissions from the power sector by 30 percent nationwide below 2005 levels. Additionally, EPA expects the proposed standards will cut particle matter pollution, nitrogen oxides, and SO₂ by more than 25 percent as a cobenefit, avoiding up to 6,600 premature deaths and up to 150,000 asthma attacks in children—providing up to \$93 billion in climate and public health benefits. OAR continues to lead an unprecedented public outreach effort on the proposed rule reaching thousands through webinars, public hearings, public listening sessions, and numerous stakeholder meetings across the US. To date, over 1 million comments have been received in the federal docket.

Further advancing the President's Climate Action Plan, EPA is taking new steps to curb emissions of HFCs, which are potent GHGs, by listing new HFC alternatives for use in industrial applications, identifying refrigerant management options to reduce emissions, and organizing sector-specific workshops on moving away from high global warming potential HFCs. EPA also developed five technical white papers as part of the interagency Methane Strategy on potentially significant sources of emissions in the oil and gas sector focusing on technical issues covering emissions and mitigation techniques that target methane and volatile organic compounds (VOCs). The papers, along with the peer review and public input, are integral to how EPA will determine to best pursue additional source reductions.

EPA's Strategic Goals

- Goal 1: Addressing Climate Change and Improving Air Quality
- Goal 2: Protecting America's Waters
- **Goal 3:** Cleaning Up Communities and Advancing Sustainable Development
- **Goal 4:** Ensuring the Safety of Chemicals and Preventing Pollution
- Goal 5: Protecting Human Health and the Environment by Enforcing Laws and Assuring Compliance

EPA's Cross-Agency Strategies

- Working Toward a Sustainable Future
- Working to Make a Visible Difference in Communities
- Launching a New Era of State, Tribal, Local, and International Partnerships
- Embracing EPA as a High-Performing Organization

EPA <u>finalized the Tier 3</u> motor vehicle emission and fuel standards that set new vehicle emission standards and lower the sulfur content of gasoline. These standards, which will take effect in 2017, consider the vehicle and its fuel as an integrated system and will provide immediate air quality and health benefits as soon as they are implemented. By 2030, the Tier 3 standards are expected to prevent up to 2,400 premature mortalities annually and 23,000 cases of respiratory ailments in children.

In addition, EPA published an Advance Notice of Proposed Rulemaking to update air toxics standards for petroleum refineries including the first ever proposed requirement for fence-line monitoring to better understand the risks to neighborhoods located near refineries. EPA is proposing additional emission control requirements for storage tanks, flares and coking units at petroleum refineries. When fully implemented, the provisions in this rule will result in a reduction of 5,600 tons per year of toxic air pollutants and 52,000 tons per year of VOCs.

EPA also finalized an innovative rule to reduce regional haze caused by air pollution from the <u>Navajo Generating Station</u> (NGS), the culmination of five years of efforts between the federal government and tribes, utilities, water users, and environmental groups. In crafting the rule, EPA held five public hearings, had 50 consultations with tribes and considered 77,000 public comments. When fully implemented by 2030, the EPA plan will reduce NOx emissions by about 80 percent and the visual impairment from the NGS by roughly 73 percent at 11 national parks and wilderness areas.

EPA proposed standards for <u>residential woodheaters</u>, which are expected to reduce emissions of fine particle pollution from new manufactured woodstoves, pellet stoves, hydronic heaters and forced air furnaces by an estimated 4,825 tons a year – an 80 percent reduction over estimated emissions without the rule. In addition to the health benefits provided by the proposed rule, woodheaters meeting the proposed standards generally would be more efficient than older ones, meaning homeowners will be able to heat their homes using less wood.

In response to the growing asthma problem, a serious, life-threatening respiratory disease that affects nearly 26 million Americans, EPA created a national, multifaceted asthma education and outreach program to share information and deliver training about managing environmental factors that trigger asthma symptoms. As a result of EPA's 10-year investment, approximately 45,700 healthcare professionals are now trained to address environmental asthma management as part of comprehensive asthma care.

EPA continues to be challenged to complete reviews of air toxics standards for stationary sources as required by the Clean Air Act (CAA). Under Section 112 of the CAA, EPA must review and revise all air toxics standards that have been promulgated since 1990, as necessary, within 8 years. Based on this requirement, there are currently over 80 air toxics rules due for review. EPA sets review priorities based on legal deadlines, resources, and the impact individual sectors have on low-income and disproportionately impacted communities. Completing these reviews continues to be a challenge, and the Agency anticipates potential litigation over pending or missed deadlines.

Goal 2: Protecting America's Waters

The nation's water resources are the lifeblood of our communities, supporting our economy and way of life. Today we enjoy and depend on reliable sources of clean and safe water, but this was not always the case. In the past, drinking water was too often the cause of illnesses, and many of our surface waters were so polluted that swimming and fishing were impossible. The country has made significant progress since enactment of landmark clean water legislation over 40 years ago. However, serious challenges remain, and we continue to look for ways to make improvements as we deal with persistent water quality problems.

In December 2013, EPA announced a new collaborative framework to enhance the overall efficiency of the <u>Clean Water Act (CWA) Section 303(d) Program with States</u>. This Long-Term Vision for Assessment, Restoration, and Protection under the Clean Water Act Section 303(d) Program focuses attention on priority waters and gives states the flexibility to use tools beyond the Total Maximum Daily Load (TMDL) rule to attain water quality restoration and protection.

On June 16, 2014, representatives from the entire watershed signed the new Chesapeake Bay Watershed Agreement, for the first time committing the Bay's headwater states to full partnership in the Bay Program. This plan for collaboration across the Bay's political boundaries establishes goals and outcomes for the restoration of the Bay, its tributaries, and surrounding lands. The agreement builds from the foundation laid by the 2009 Executive Order and contains ten goals that will advance the restoration and protection of the Bay watershed. Each goal is linked to a set of time-bound and measurable targets that will directly contribute to its achievement. Chesapeake Bay Program partners are now developing management strategies for achieving the agreement's targets and outcomes.

On April 21, 2014, EPA and the U.S. Army Corps of Engineers released a <u>proposed rule</u> to clarify protection under the Clean Water Act for streams and wetlands that form the foundation of the nation's water resources. The agencies launched a robust outreach effort after release of the proposal, holding discussions around the country and gathering input needed to shape a final rule. To date, the agencies have held over 300 meetings with interested stakeholders.

While these accomplishments attest to our success in protecting the nation's waters, challenges remain such as excess phosphorus loadings around the country and in the Great Lakes that contribute to water quality impairments including harmful algal blooms. This summer, the City of Toledo issued a "Do Not Drink" order for nearly 500,000 people in northwest Ohio and southeast Michigan when a drinking water treatment plant was adversely impacted by a toxin produced in connection with a harmful algal bloom. EPA immediately re-aligned approximately \$12 million from FY 2014 Great Lakes Restoration Initiative (GLRI) funding to protect public health by targeting harmful algal blooms in western Lake Erie. Under the second GLRI Action Plan, agencies will support long term solutions for nutrient pollution through work that will: (1) advance drinking water source protection; (2) increase voluntary agricultural conservation practices; (3) use voluntary, incentive-based and existing regulatory approaches to reduce nutrient losses; and, (4) encourage producers and agribusinesses to adopt innovative technologies and approaches to reduce nutrient runoff and soil losses.

A <u>January 2014 leak</u> from a <u>chemical storage tank into the Elk River in West Virginia</u>, which left upwards of 300,000 residents, businesses, hospitals, and schools in nine counties in the Charleston, West Virginia metropolitan area without safe drinking water for several days, highlighted the vulnerability of our drinking water sources to contamination and the challenges of effectively responding to large-scale incidents. This event has prompted states, large water utilities, and EPA to look at ways to improve spill emergency response and preparedness as well as coordination across jurisdictions, programs, and authorities as well as emergency preparedness and resiliency measures.

Goal 3: Cleaning Up Communities and Advancing Sustainable Development

Uncontrolled releases of waste and hazardous substances can contaminate our rivers, streams, drinking water and land and can threaten healthy ecosystems. Local land use and infrastructure investments can also generate unanticipated environmental consequences, such as increased stormwater runoff, loss of open space, and increased GHG emissions. EPA continues working to prevent and reduce exposure to contaminants, to accelerate the pace of cleanups, and to promote smart growth and the reuse of formerly contaminated land sites.

The Agency took critical steps in implementing Executive Order 13650 (August 1, 2013), Improving Chemical Facility Safety and Security, bringing together federal regulatory representatives and stakeholders with a vested interest in reducing the risks associated with handling and storage of chemicals at stationary facilities within our communities. In May 2014, the Working Group released the final report to the President highlighting progress and providing a plan to support and enable efforts by states, tribes, and local communities to improve chemical facility safety. Furthermore, EPA's Region 2 developed standard operating procedures for a unified federal, state and local approach for identifying and responding to risks at chemical facilities and a plan to improve operational coordination. These procedures are now being used as a model for other Regions across the nation. EPA also published a Request for Information on the risk management program in July 2014 which describes 19 potential modifications to the program and requests stakeholder feedback.

EPA's <u>Brownfields Program</u> strengthened efforts to create sustainable and resilient communities by finalizing two checklists to help grant recipients address changing climate concerns during reuse planning and cleanup. One checklist will help cleanup and Revolving Loan Fund recipients meet a new term and condition to take potential changing climate conditions into consideration when evaluating cleanup alternatives. A second checklist will help area-wide planning grantees plan for reuses as they consider climate conditions. Brownfields re-development and cleanup activities resulted in more than 12,300 jobs leveraged, and grant recipients indicated that \$1.29 billion dollars were leveraged through Brownfields cleanup and redevelopment activities in FY 2014.

EPA continues to make significant progress developing and implementing a targeted <u>Sustainable Materials Management (SMM)</u> program centered on four focus areas: responsible management of used electronics; sustainable food management; reducing the environmental footprint of the federal government; and strengthening partnerships with state and local governments. Achievements in FY 2014 include: preventing food waste through the Food Recovery Challenge, with participants diverting 375,000 tons of food from landfills; diverting from landfills more than 220,000 metric tons of end-of-life electronics through EPA's Electronics Challenge; and reducing the environmental footprint of over 400 federal facilities through the Federal Green Challenge by diverting 523,000 tons of waste from landfills, saving taxpayers an estimated \$42 million.

EPA issued a final rule that helps create a consistent national framework to ensure the safe and effective deployment and provide regulatory clarity for the implementation of <u>Carbon Capture and Storage</u> (CCS). The new rule clarifies that CO_2 streams captured from emission sources, injected underground via Underground Injection Control (UIC) Class VI wells approved for the purpose of geologic sequestration under the Safe Drinking Water Act, and meeting certain other conditions (e.g., compliance with applicable transportation regulations), will be excluded from EPA's hazardous waste regulations. Further, EPA clarified that CO_2 injected underground via UIC Class II wells for enhanced oil recovery is not expected to be a waste management activity. EPA's determination will help provide a clear pathway for deploying CCS technologies in a safe and environmentally protective manner while also ensuring protection of underground sources of drinking water.

Working with the White House, EPA chairs the <u>Climate Change Subgroup</u> as part of the <u>White House Council on Native American Affairs</u> and seeks to provide tribes with data and information to improve federal collaboration and assist with climate change adaptation and mitigation efforts through specific projects and pilot programs. The Subgroup is collaborating with the President's Council on Environmental Quality to address recommendations from the <u>Task Force on Climate Preparedness and Resilience</u>. This effort is contributing to the long-term vision of strengthening existing and building new tribal partnerships and bilateral relationships with other federal agencies to promote sustainability principles and goals.

Goal 4: Ensuring the Safety of Chemicals and Preventing Pollution

Chemicals are released into the environment as a result of their manufacture, use in industrial and commercial processing, use in households, and disposal. Chemical safety remains one of EPA's highest priorities. EPA uses a variety of approaches and tools to assess, prevent, and reduce chemical releases and exposures.

In FY 2014, the Agency completed final <u>Toxic Substances Control Act (TSCA) Risk Assessments</u> for four VOCs under its TSCA Work Plan: trichloroethylene (TCE), dichloromethane (DCM), antimony trioxide (ATO), and 1,3,4,6,7,8-Hexahydro-4,6,6,7,8,8-hexamethylcyclopenta-γ-2-benzopyran (HHCB). As a result of findings of risk for both TCE and DCM, which are used as solvents in a wide variety of industrial, commercial, and consumer use applications, the Agency has begun discussions with stakeholders about safer alternatives and risk reduction approaches, including voluntary and regulatory actions. The <u>assessments</u> of ATO, used in flame retardants, and HHCB, an ingredient in perfumes, cosmetics, shampoos, detergents, and household cleaners, did not identify risk concerns.

Additionally, in FY 2014, the Agency released a revised TSCA Work Plan Chemicals list, updating the original list of 83 chemicals based on the latest available TSCA Chemical Data Reporting and Toxics Release Inventory information.

EPA expanded the <u>ChemView</u> database to include more than 8,300 chemicals. For the first time, the database includes 298 Consent Orders as well as 73 test rule chemicals, for a total of 167 test rule chemicals (including data adequacy reviews), and an additional 1,000 New Chemical Significant New Use Rules (SNURs), for a total of over 1,700 SNURs. Improvements to ChemView included introducing accessibility to the Toxic Release Inventory (P2) Pollution Prevention tool from the ChemView user tab; providing the functionality to search by Significant New Use Notices for SNUR-related information; and developing the tools/resources to quickly upload and provide information for public display.

EPA's Endocrine Disruptors Screening Program continues to evaluate through external peer review the use of computational toxicology, CompTox, to prioritize and rapidly screen almost 1,800 chemicals for endocrine testing. Integration of highly sophisticated exposure models provide critical data for risk-based prioritization of thousands of EDSP chemicals. CompTox has significantly increased the Agency's capacity to prioritize, screen, and predict chemical toxicity and exposure and to address the limitations of traditional chemical toxicity testing.

EPA supported the United States as a signatory to the Minamata Convention on Mercury, a global agreement to protect human health and the environment from the adverse effects of mercury. The major highlights of the Minamata Convention on Mercury include a ban on new and a phase-out of existing mercury mines, controls on air emissions, and the actions to address the informal sector for artisanal and small-scale gold mining. Once fifty countries join the Convention and it enters into force, EPA will continue its work supporting U.S. efforts to encourage full participation by the world community and to ensure that decisions taken under the treaty are consistent with U.S. laws and regulations.

In FY 2014, the Design for the Environment (DfE) Program recognized 164 additional products that meet the criteria for the <u>Safer Products Labeling Program</u>, which includes products formulated with the safest possible ingredients for human health and the environment based on best available science and protective criteria. This addition brings the total number of products bearing the DfE logo to approximately 2,500. DfE also added 49 chemicals to the Safer Chemicals Ingredients List. EPA helps partners participating in the program switch to safer, more sustainable products by providing technical tools and expertise. To increase public awareness of the availability of consumer products that are safer and more sustainable for the

environment, EPA released four new proposed logo designs and is soliciting public comment on their effectiveness. A decision on a new logo will be announced next year.

Goal 5: Protecting Human Health and the Environment by Enforcing Laws and Assuring Compliance

Vigorous enforcement supports EPA's ambitious mission to protect human health and the environment. Achieving its goals for safer water to drink, swimmable and fishable streams, cleaner air, and communities and neighborhoods that are free from chemical contamination requires both new strategies and compliance with the rules already in place. To help achieve these goals, EPA authorizes state, tribal, and territorial agencies to directly implement environmental laws. In this way, federal, state, and tribal agencies work cooperatively together as co-regulators to achieve compliance—with delegated or authorized states conducting the vast majority of enforcement activities across the country.

In FY 2014, in partnership with delegated or authorized states and tribes, EPA worked to assure compliance with environmental laws and requirements to protect human health and the environment. Over the past year, EPA focused federal enforcement resources on the highest priority environmental problems where noncompliance is a significant contributing factor, and where federal civil or criminal enforcement actions can have a significant impact. For example, Alpha Natural Resources, Inc., one of the largest coal companies, and its 66 subsidiaries agreed to spend an estimated \$200 million to install and operate wastewater treatment systems and implement system-wide upgrades to reduce discharges of pollution from coal mines in Kentucky, Pennsylvania, Tennessee, Virginia, and West Virginia. The settlement with EPA covers approximately 79 active mines and 25 processing plants in 5 states. Under the consent decree, Alpha must address CWA NPDES permit exceedances from their mining operations in Appalachia by conducting comprehensive audits, implementing corrective measures, and installing treatment technologies. Upgrades and advanced treatment required by the EPA settlement will reduce discharges of total dissolved solids by over 36 million pounds each year, and cut metals and other pollutants by approximately 9 million pounds per year. The companies will pay a civil penalty of \$27.5 million for thousands of permit violations, the largest penalty in history under Section 402 of the Clean Water Act. The U.S. government will receive half of the penalty and the other half will be divided between the co-plaintiffs, the states of West Virginia, Pennsylvania, and Kentucky.

Under EPA's national enforcement initiatives, EPA also addressed pollution problems that make a difference in communities, including overburdened communities. For example, Flint Hill Resources of Port Arthur, Texas agreed to a \$350,000 civil penalty for CAA violations and to spend approximately \$44 million to implement innovative technologies to control harmful air pollution from industrial flares and leaking equipment at its chemical plant in Port Arthur. When fully implemented, the new controls and requirements under the settlement with EPA are estimated to reduce 1,860 tons of VOCs including hazardous air pollutants annually. The company will also spend \$350,000 to purchase and install technologies to reduce energy demand in low income homes, and agreed to make its fence line monitoring data available online to the public. Fence line monitoring is an example of Next Generation Compliance, which takes advantage of new information and monitoring technologies as well as innovative strategies to make rules and permits more effective. EPA hosted a "Next Generation Compliance Advanced Monitoring Tech Demo Day" that convened some of the latest advances in pollution monitoring across the country. Electronic reporting is another feature of Next Generation Compliance. Under EPA's settlement with Titanium Metals Corporation, one of the world's largest producers of titanium parts for jet engines, the company must electronically submit monitoring data biannually to EPA for three years showing that it is appropriately managing any PCBs (polychlorinated biphenyls) it generates. The company has agreed to pay a record \$13.75 million civil penalty and perform an extensive investigation and cleanup of potential contamination stemming primarily from the unauthorized manufacture and disposal of PCBs at its manufacturing facility in Henderson, Nevada. The penalty is the largest ever imposed for violations of the TSCA at a single facility. The settlement will result in the removal of approximately 84,000 pounds of PCB-

contaminated waste from the environment each year, and will prevent the improper disposal of 56 million pounds of hazardous waste each year.

As a result of another EPA settlement, <u>Lowe's Home Centers</u> agreed to implement a corporate-wide compliance program at 1,700 stores nationwide to ensure that its contractors minimize lead dust when performing home renovation activities. The consent decree protects children from lead paint exposure by resolving violations of the Federal Lead, Renovation, Repair and Painting (RRP) Rule and requires payment of a \$500,000 civil penalty, the largest to date for violations of the RRP Rule. E.I. du Pont de Nemours and Company will pay a \$1.275 million penalty and take corrective actions to prevent future releases of harmful levels of hazardous substances at a cost of approximately \$2,276,000. DuPont was fined for eight alleged releases of harmful levels of hazardous substances over 4 years at its Belle, West Virginia facility, which resulted in significant risk to people on the Kanawha River and the death of one DuPont worker. DuPont will implement enhanced risk management operating procedures to improve its process of responding to alarms triggered by releases of hazardous substances. Tonawanda Coke Corporation was ordered to pay a \$12.5 million penalty and make \$12.2 million in community service payments for criminal violations of the CAA and the Resource Conservation and Recovery Act. Tonawanda Coke released coke oven gas containing benzene into the air through an unreported pressure relief valve. The community service payment will fund an epidemiological study and an air and soil study to determine the extent of health and environmental impacts on the Tonawanda community. Other examples of case settlements with significant impacts on public health or the environment include East Bay Municipal Utility District and seven East Bay Communities, carbon black manufacturer Cabot Corporation, pesticide producer Harrell's LLC, Elementis Chromium, Inc., Chesapeake Appalachia, and Newfield Production Company.

EPA continued to modernize its compliance monitoring and enforcement information systems, including the Integrated Compliance Information System (ICIS) Air Facility System (ICIS-Air), and conducted training sessions with more than 150 state and local agency users. In support of the National Pollutant Discharge Elimination System (NPDES) Electronic Reporting Rule, EPA developed new capabilities for the Electronic Notice of Intent tool, called the NPDES eReporting Tool (NeT), which supports reporting of NPDES data by applicants for general NPDES permits. EPA completed work necessary to move EPA's NPDES Multi-Sector General Permit (MSGP), which supports 27 different sectors, from paper to electronic reporting throughout the lifecycle of the permit. EPA also launched the modernized version of the EPA's Enforcement and Compliance History Online (ECHO) website, the Agency's primary website for providing public access to regulatory compliance and enforcement data. EPA enhanced search capabilities for data related to compliance, violations, enforcement cases, specific facilities and/or pollutants for several environmental statutes. EPA also evaluated the use of new data analytics technology and completed the enhanced analytic pilot for integrating Occupational Health and Safety Administration and EPA data as another tool for targeting compliance monitoring.

FINANCIAL ANALYSIS AND STEWARDSHIP INFORMATION

Sound Financial Management: Good for the Environment, Good for the Nation

EPA carries out its mission to protect human health and the environment while adhering to the rigorous financial management standards. Highlighted below are some of EPA's most significant financial achievements in FY 2014:

- **Clean audit opinion.** For the 15th consecutive year, EPA's OIG issued a "clean" audit opinion, unqualified and unmodified, on the Agency's financial statements. This means that EPA's financial statements are presented fairly in all material aspects, and they conform to generally accepted accounting principles used by the federal government. In simple terms, a clean opinion means the Agency's numbers are reliable and accurate.
- **New electronic travel system.** Implementation of a new electronic travel service provider, Concur Government Edition, will streamline many facets of the employee travel process including planning and authorizing travel, reservations, tickets, and reimbursements.
- **Improvements in financial processes.** In FY 2014, the Agency assessed the efficiency and effectiveness of major financial processes. In FY 2015, workgroups will continue the implementation of these improvements:
 - o **Reimbursable Agreement payments**. Improved and standardized financial controls will reduce total process time and save the Agency as much as \$648K annually.
 - Budget Execution. Streamlining and standardizing the unliquidated obligation/deobligation
 process for contracts and related processes will reduce workload, accelerate the processing of
 funds, and reduce the number of expired funds that are lost each year.
 - **Superfund Cost Recovery.** Standardizing finance elements of the cost recovery process across EPA's regions will lead to improved process efficiencies and cost savings.
- **Internal Control Assessments.** EPA evaluated the Agency's control over sensitive employee payment areas such as travel, payroll, parking and transit subsidies. This internal control assessment fostered managerial integrity and accountability by enabling early identification and resolution of potential areas of weakness.
- **Tightened conference spending and oversight.** EPA implemented a robust set of controls related to conference spending. EPA provided detailed reporting to the public and the OIG on conferences, enabling greater transparency to the public on conference spending. EPA also initiated a tracking and coding system which ensures greater data quality. The EPA continues meet its reporting targets for the OIG to data on conferences within 15 days of the conclusion of the conference.

Financial Condition and Results

Financial statements are formal financial records that document the EPA's activities at the transaction level, where a "financial event" occurs. A financial event is any occurrence having financial consequences to the federal government related to the receipt of appropriations or other financial resources; acquisition of goods or services; payments or collections; recognition of guarantees, benefits to be provided, and other potential liabilities; or other reportable financial activities.

The EPA prepares four consolidated statements, including: 1) Balance Sheet, 2) Statement of Net Cost, 3) Statement of Changes in Net Position, and 4) Statement of Custodial Activity, and one combined statement, the Statement of Budgetary Resources. Together, these statements with their accompanying notes provide the

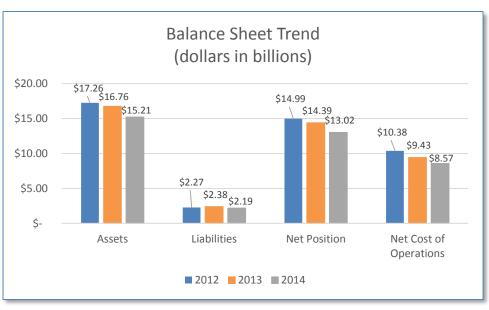


Key Terms

- Assets: What the EPA owns and manages.
- Liabilities: Amounts the EPA owes because of past transactions or events.
- Net Position: The difference between the EPA's assets and liabilities.
- Net Cost of Operations:
 The difference between the costs incurred by the EPA's programs and the EPA's revenues.

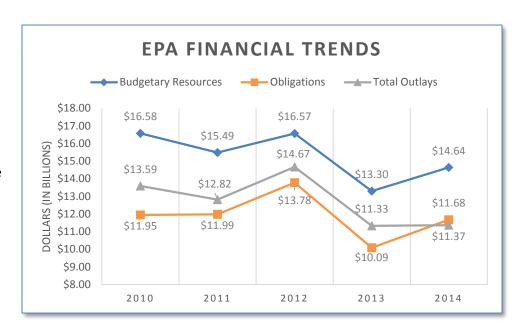
complete picture of the EPA's financial situation. The complete statements with accompanying notes, as well as the auditor's opinion, are available in Section II of this report.

The **Balance Sheet** displays assets, liabilities and net position as of September 30, 2014, and September 30, 2013. The **Statement of Net Cost** shows the EPA's gross cost to operate, minus exchange revenue earned from its activities. Together, these two statements provide information about key components of the EPA's financial condition—assets. liabilities, net position and net cost of operations. The chart that follows depicts the Agency's financial activity levels since FY 2012.

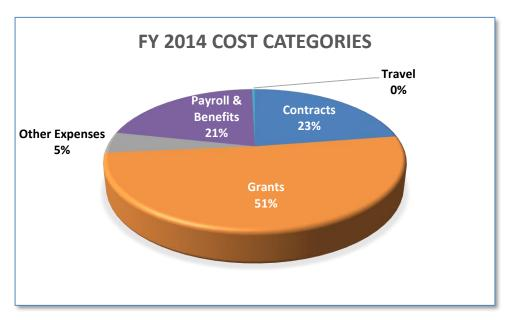


EPA Resources and Spending

The figure to the right depicts EPA's aggregate budgetary resources (congressional appropriations and some Agency collections), obligations (authorized commitment of funds), and total outlays (cash payments) for each of the last five fiscal years. The Statement of Budgetary Resources in Section III provides more information on the makeup of the Agency's resources.

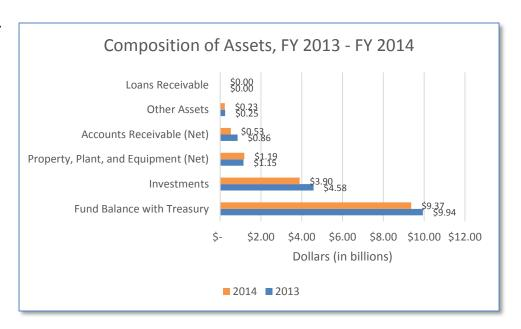


The figure to the right presents EPA's FY 2014 costs (expenses for services rendered or activities performed) by category.



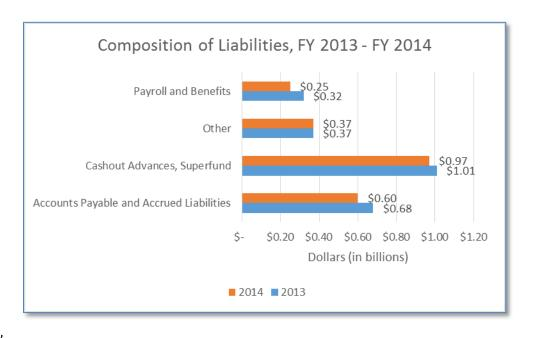
Assets—What the EPA Owns and Manages

The EPA's assets totaled \$15.2 billion at the end of FY 2014, a decrease of \$1.6 billion from the FY 2013 level. In FY 2014, almost 87 percent of EPA's assets fall into two categories: Fund Balance with Treasury and Investments. All of the EPA's investments are backed by U.S. government securities. The graphs that follow compare the Agency's FY 2014 and FY 2013 assets by major categories.



Liabilities—What the EPA Owes

The EPA's liabilities were \$2.19 billion at the end of FY 2014, a decrease of \$180 million from the FY 2013 level. In FY 2014, the EPA's largest liability (44 percent) was Superfund cashout advances that include funds paid by the EPA for cleanup of contaminated sites under the Superfund program. The second largest category (24 percent) was combined accounts payable and accrued liabilities. Other categories include payroll and benefits payable, including salaries, pensions and other actuarial liabilities,



EPA's debt due to Treasury, custodial liabilities that are necessary to maintain assets for which the EPA serves as custodian, environmental cleanup costs and other miscellaneous liabilities. The graphs that follow compare FY 2014 and FY 2013 liabilities by major categories.

Net Cost of Operations—How the EPA Used Its Funds

The graphs that follow show how the EPA's funds are expended among its five program goal areas in FY 2014 and FY 2013:



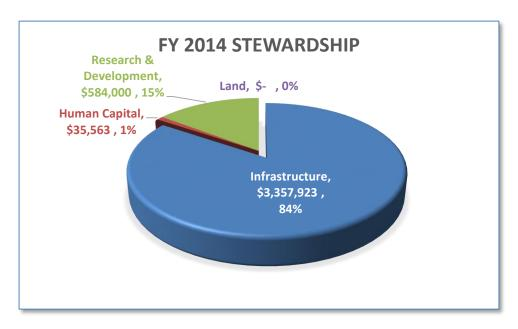
Stewardship Funds

EPA serves as a steward on behalf of the American people. The chart below presents four categories of stewardship: Stewardship Land and Research and Development, Infrastructure, and Human Capital. In FY 2014, the EPA devoted a total of \$3.9 billion to its stewardship activities.

Per Federal Accounting Standards Advisory Board, stewardship investments consist of expenditures made by the Agency for the long-term benefit of the nation that do not result in the federal government acquiring tangible assets.

- The largest infrastructure programs are the Clean Water State Revolving Fund (CWSRF) and Drinking Water State Revolving Fund (SRF) programs that provide grant funds to states for the construction of wastewater and drinking water treatment facilities. States lend the majority of these funds to localities or utilities to fund the construction and or upgrade of facilities (some may also be forgiven). The EPA devoted nearly \$2.3 billion in FY 2014 appropriated funds for states' use. In addition, states lent billions of dollars from funds they received as repayments from previous SRF loans. These funds provide crucial access to cleaner and safer drinking water for millions of people.
- Research and development activities enable the EPA to identify and assess important risks to human health and the environment. This critical research investment provides the basis for the EPA's regulatory work, including regulations to protect children's health and at-risk communities, drinking water, and the nation's ecosystems.
- Human capital includes the EPA's educational outreach and research fellowships, both of which are designed to enhance the nation's environmental capacity.

Land includes contaminated sites to which the EPA acquires title under the Superfund authority. This land needs remediation and cleanup because its quality is well below any usable and manageable standards. To gain access to contaminated sites. the EPA acquires easements that are in good and usable condition. These



easements also serve to isolate the site and restrict usage while the cleanup is taking place.

A detailed discussion of this information is available in the Required Supplementary Stewardship Information located in Section III of this report.

Financial Management for the Future

As challenges to the environment grow, sound stewardship of EPA's financial resources becomes increasingly critical to the Agency's ability to protect the environment and human health locally, nationally, and internationally. Reliable, accurate, and timely financial information is essential to ensure cost-effective decisions for addressing land, water, air and ecosystem issues.

To strengthen EPA's financial stewardship capabilities, EPA focuses on the fundamental elements of financial management: people and systems.

People: EPA leverages every available tool to recruit the best people with the necessary skills to meet tomorrow's financial challenges. Staff members are trained in financial analysis and forecasting to understand financial data and what the data means. EPA is integrating financial information into everyday decision-making so that the Agency maximizes the use of its resources.

Systems: In FY 2014, EPA utilized a component-based approach to managing its financial systems. It was designed to improve EPA's financial stewardship by strengthening accountability, data integrity, and internal controls. The system, called Compass, is based on a commercial-off-the-shelf software solution that addresses EPA's most critical business needs, including:

- General Ledger
- Accounts Payable
- Accounts Receivable
- Property

- Project Cost
- Intra-Governmental Transactions
- Budget Execution

Compass provides core budget execution and accounting functions and facilitates more efficient transaction processing. The system posts updates to ledgers and tables as transactions are processed and generates source data for the preparation of financial statements and budgetary reports. Compass is integrated with 15 Agency systems that support diverse functions, such as budget planning, execution, and tracking; recovery of Superfund site-specific cleanup costs; property inventory; Agency travel; payroll time and attendance (T&A); document and payment tracking; and research planning. Compass is a web-based, open architecture application managed at the CGI Federal Phoenix Data Center, a certified shared service provider in compliance with the Financial Management Line of Business.

EPA completed its migration of its human resources and payroll systems to an OMB-approved Human Resources Line of Business (HRLoB) shared service provider in FY 2014. EPA's financial systems modernization strategy builds upon Compass and the migration to the new shared service provider through the implementation of additional components, subject to future review by OMB:

- Account Code Structure
- Budget formulation
- Superfund imaging and cost accounting
- Payment systems; such as for travel, purchase card and grant payments

EPA is in the design phase of its new Budget Formulation System and is developing requirements for its Account Code Structure to meet stakeholder reporting needs.

Limitations of the Principal Financial Statements

EPA prepared the principal financial statements to report the financial position and results of operations of the Agency, pursuant to the requirements of 31 U.S.C. 3515 (b). While EPA has prepared the statements from the books and records of the entity in accordance with U.S. generally accepted accounting principles for federal entities and the formats prescribed by OMB, the statements are in addition to the financial reports used to monitor and control budgetary resources that are prepared from the same books and records. The statements should be read with the understanding that they are for a component of the U.S. government, a sovereign entity.

IMPROVING MANAGEMENT AND RESULTS

Office of Inspector General Audits, Evaluations, and Investigations

The EPA's OIG contributes to the Agency's mission to improve human health and environmental protection by assessing the efficiency and effectiveness of the EPA's program management and results. The OIG ensures that Agency resources are used as intended; developing recommendations for improvements and cost savings; and providing oversight and advisory assistance in helping the EPA carry out its objectives. In FY 2014, the OIG identified key management challenges and internal control weaknesses and provided 448 recommendations accounting for over \$380 million in potential savings and recoveries (\$7.35 return for every \$1 invested in the OIG) and 324 actions taken by the Agency for improvement from OIG recommendations and 224 criminal, civil or administrative enforcement actions altogether from OIG audits, evaluations and investigations.

The OIG also contributes to the oversight integrity of and public confidence in the Agency's programs and to the security of its resources by preventing and detecting possible fraud, waste, and abuse and pursuing judicial and administrative remedies. For example, in response to OIG recommendations the Agency:

- Agreed to work with the Pipeline and Hazardous Materials Safety Administration to address
 methane leaks. The Agency also agreed to develop a strategy to address the financial and policy
 barriers that hinder methane reductions from the distribution sector (OIG report 14-P-0324:
 http://www.epa.gov/oig/reports/2014/20140725-14-P-0324.pdf);
- Agreed to implement regular transaction reviews to determine if purchase cardholders and approving officials are complying with EPA purchase card guidance (OIG Report 14-P-0128: http://www.epa.gov/oig/reports/2014/20140304-14-P-0128.pdf); and
- Agreed to create formal policies and procedures for several processes that contribute to safeguarding Personally Identifiable Information (OIG Report 14-P-0122 http://www.epa.gov/oig/reports/2014/20140224-14-P-0122.pdf).

Additionally:

- We recommended procedures to better utilize over \$230 million dollars from reapplication of unliquidated obligations in state revolving funds (OIG Report 14-P-0318 http://www.epa.gov/oig/reports/2014/20140716-14-P-0318.pdf).
- We recommended that EPA recover \$9 million in unallowable costs from a grantee (OIG Report 14-R-0130 http://www.epa.gov/oig/reports/2014/20140306-14-R-0130.pdf).
- We recommended that EPA recover over \$1.5 million in improper costs from an environmental support contractor (OIG Report 14-P-0132 http://www.epa.gov/oig/reports/2014/20140311-14-P-0132.pdf).
- Investigations led to over 50 indictments, 19 convictions and 130 administrative actions.
- We gave 5 congressional testimonies and conducted or produced 90 briefings/podcasts.

Grants Management

EPA has two major grants management metrics, one for grant competition, the other for grants closeout. For FY 2014, the Agency exceeded the grant competition metric by 6%, and was just 1% shy of the 99% grant closeout target.

Grants Management Performance Measures for EPA				
Performance Measure	Target	Progress in FY 2014	Progress in FY 2013	
Percentage of eligible	90%	92% in 2013	93% in 2012	
grants closed out	99%	98% in 2012 and earlier	98.3% in 2011 and earlier	
Percentage of new grants subject to the competition policy that are competed	90%	96%	96%	

ACCOUNTABILITY: SYSTEMS, CONTROLS, AND LEGAL COMPLIANCE

Federal Managers' Financial Integrity Act (FMFIA)

FMFIA requires agencies to annually evaluate their program and financial internal controls and report the results to the President and Congress. In addition, agencies must report on the effectiveness of internal controls over financial reporting, which includes safeguarding of assets and compliance with applicable laws and regulations in accordance with the requirements of *OMB Circular A-123*, *Appendix A*.

Each year, EPA's national program and regional offices assess controls and submit assurance letters attesting to the soundness of the internal controls within their organizations. These assurance letters provide the basis for the Administrator's annual statement of assurance on the adequacy of EPA's internal controls over programmatic operations and financial systems. Over the years, the Agency has taken several actions that strengthened its compliance with FMFIA. For instance, EPA institutionalized the Management Accountability Reviews it piloted last year. These onsite visits, conducted each year in selected program and regional offices, focus attention on the Agency's responsibilities for audit management and implementation of the Federal Managers' Financial Integrity Act, helping to ensure that EPA programs and activities are managed to prevent waste, fraud, and abuse.

To evaluate its internal controls over financial reporting (as required by *OMB Circular A-123*, Appendix A), the Agency reviewed 10 key financial processes and 237 key controls. Based on this evaluation, no new material weaknesses were identified. Subsequent to the Agency's review, EPA's OIG identified 1 new material weakness and 13 new significant deficiencies during the FY 2014 financial statement audit. Based on the results of the Agency's and the OIG's FY 2014 evaluations, the Administrator can provide reasonable assurance on the adequacy and effectiveness of EPA's internal controls over programs and financial systems, and the Agency's internal controls over financial operations were found to be operating effectively and efficiently.

Fiscal Year 2014 Annual Assurance Statement

The U.S. Environmental Protection Agency conducted its FY 2014 assessment of the effectiveness of internal controls over programmatic operations and financial activities as well as conformance of financial systems to governmentwide standards. The assessment was conducted in compliance with the Federal Managers' Financial Integrity Act, Office of Management and Budget Circular A-123, Management's Responsibility for Internal Control and other applicable laws and regulations.

Based on the results of the EPA's assessment and no findings of material weaknesses, I am providing reasonable assurance that the agency's internal controls over programmatic operations were operating effectively and financial systems conform to governmentwide standards as of September 30, 2014.

In addition, the EPA conducted its assessment of the effectiveness of internal controls over financial activities. As of June 30, 2014, no material weaknesses were identified. Subsequently, the Office of the Inspector General identified a material weakness during the FY 2014 Financial Statement Audit related to the recording of transactions and capitalization of software costs. The agency agrees with the material weakness and expects to complete corrective actions by FY 2018.

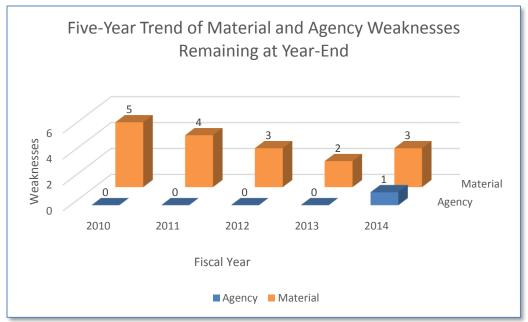
As a result, I can provide reasonable assurance that, except for the material weakness over the agency's recording of transactions and capitalization of software costs, the EPA's internal controls over financial activities were operating effectively as of September 30, 2014.

Gina McCarthy Administrator

Date

Management Assurances

For FY 2014, one material weakness was identified by the OIG. EPA is addressing an Agency-level weakness for which corrective actions are planned. Section III of this report provides details about corrective actions underway to rectify weaknesses and deficiencies. EPA will continue monitoring progress toward correcting these issues. The accompanying graph depicts EPA's progress toward correcting its material and Agency-level weaknesses since 2010. EPA continues to emphasize the importance of maintaining effective internal controls.



Federal Financial Management Improvement Act (FFMIA)

FFMIA requires that agencies implement and maintain financial management systems that comply with 1) federal financial management system requirements, 2) applicable federal accounting standards, and 3) the U.S. Standard General Ledger (USSGL). Annually, Agency heads are required to assess and report on whether these systems comply with FFMIA.

EPA's FY 2014 assessment included the following:

- A-123 review found no significant deficiencies.
- OIG's FY 2014 financial statement audit identified one new material weakness related to undercapitalized software in the financial statements.
- The Agency's annual Federal Information Security Management Act Report did not disclose any material weaknesses.
- The Agency conducted other systems-related activities, including:
 - Third-party control assessments
 - Network scanning for vulnerabilities
 - o Annual certification for access to the Agency's accounting system

Based on the assessment described above, the Agency is in compliance with the FFMIA for FY 2014.

Federal Information Security Management Act (FISMA)

FISMA directs federal agencies to annually evaluate the effectiveness of their information security programs and practices and submit a report—including an independent evaluation by the OIG—to the Department of Homeland Security (DHS), OMB, and Congress. Agencies also report quarterly and monthly to DHS and OMB on the status of particular aspects of the information security program.

EPA's Chief Information Officer's FY 2014 FISMA Report and the OIG's FY 2014 FISMA audit status meeting cites no material weaknesses in information security. The FY 2014 OIG report, however, noted where EPA needs to make significant improvements in configuration management. EPA has been making improvements in configuration management through FY 2014 and will continue to focus efforts through FY 2015. The Agency plans to focus on the other Administration Priorities (APs) for information security as well in FY 2015 to progress on meeting the AP standards.

Inspector General Act Amendments of 1988—Audit Management

EPA uses the results of OIG audits and evaluations to assess its progress toward its strategic goals and make corrections and adjustments to improve program effectiveness and efficiency. The Agency is continuing to strengthen its audit management, addressing audit follow-up issues and working to complete corrective actions expeditiously and effectively to improve environmental results. For example:

- EPA completed second year implementation of its revised audit management policy, "EPA Manual 2750, Audit Management Procedures." The revised policy clarifies roles and responsibilities, ensures consistent audit management and follow-up practices agency-wide, and promotes timely, efficient and effective resolution of OIG, as well as Government Accountability Office and Defense Contract Audit Agency audit findings and recommendations. Since issuance of the new policy, the Agency has noted increased attention to timely resolution of OIG audits: 69 percent of program/performance audits issued in FY 2014 were resolved prior to issuance of the final audit report.
- To broaden the agency's attention to its stewardship responsibilities for managing programs and resources effectively and efficiently, EPA institutionalized the comprehensive Management Accountability Reviews piloted last year. These onsite visits, conducted each year in selected program and regional offices, focus attention on the agency's responsibilities for audit management—including accountability for, and completion of, outstanding unimplemented OIG recommendations—as well as implementation of the Federal Managers' Financial Integrity Act. The reviews help ensure that EPA programs and activities are managed to prevent waste, fraud, and abuse.
- The Office of the Chief Financial Officer continued to prepare Audit Management Progress Reports highlighting the status of management decisions and corrective actions. Shared with program office and regional managers across the EPA, these reports promote timely audit follow-up and completion of corrective actions.

In FY 2014, EPA was responsible for addressing OIG recommendations and tracking follow-up activities for 339 OIG reports. The Agency achieved final action (completing all corrective actions associated with the audit) on 164 audits, including program evaluation/program performance, assistance agreement, and single audits. This total excludes Defense Contract Audit Agency audits issued after January 1, 2009; these audits are discussed separately below. EPA's FY 2014 management activities for audits with associated dollars are represented in the following table*.

Category	_	allowed Costs nancial Audits)			nt To Better Use mance Audits)
	Number	Value	Num	ber	Value
A. Audits with management decisions but without final action at the beginning of the period	50	\$ 8,233,227	99	\$	113,004,734
B. Audits for which management decisions were made during the period (i) Management decisions with disallowed costs (8) and with better use funds (6) (ii) Management decisions with no disallowed costs (106) and with no better use funds (33)	114	\$15,541,207	39	\$	291,000,927
C. Total audits pending final action during the period (A+B)	164	\$ 23,774,434	138	\$ 4	04,005,661
D. Final action taken during the period: (i) Recoveries a) Offsets b) Collection c) Value of Property d) Other (ii) Write-offs (iii) Reinstated through grantee appeal (iv) Value of recommendations completed (v) Value of recommendations management decided should/could not be completed	113	\$ 15,608,834 \$ 9,093,797 \$ 195,652 \$ 0 \$ 6,319,385 \$ 0 \$ 0	51	\$ \$ \$	36,821 177,748
E. Audits without final action at end of period (C-D)	51	\$ 8,165,600	87	\$ 4	103,791,092

^{*}Any differences in numbers of reports and amounts of disallowed costs or funds put to better use between this report and EPA's previous AFR result from corrections made to data in the Agency's audit tracking system.

EPA's FY 2014 management activities for audits without final corrective action are summarized as follows:

Final Corrective Action Not Taken. Of the 339 audits that EPA tracked, a total of 163 audits—which include program evaluation/program performance, assistance agreement, contract, and single audits—were without final action and not yet fully resolved at the end of FY 2014. (The 12 audits with management decisions under administrative appeal by the grantee are not included in the 163 total; see discussion below.)

Final Corrective Action Not Taken Beyond One Year. Of the 163 audits, EPA officials had not completed final action on 77 audits (five of which involve multiple offices) within one year after the management decision (the point at which the OIG and the action official reach agreement on the corrective action plan). Because the issues to be addressed may be complex, agency managers often require more than one year after management decisions are reached with the OIG to complete the agreed-on corrective actions. These audits are listed below by category—audits of program performance, single audits and assistance agreements—and identified by title and responsible office.

Audits of Program Performance. Final action for program performance audits occurs when all corrective actions have been implemented, which may require more than one year when corrections are complex and

lengthy. Some audits include recommendations requiring action by more than one office. EPA is tracking 58 audits in the program performance category (5 of which involve multiple offices).

Office of Administration and Resources Management

10-P00002	Review of Hotline Complaint on Employee Granted Full-Time Work-at-Home Privilege
11-100015	Audit of EPA's Fiscal 2010 and 2009 Consolidated Financial Statements
11-P00136	EPA Needs Better Agency-Wide Controls Over Staff Resources
11-P00616	EPA Has Not Fully Implemented a National Emergency Response Equipment Tracking System
12-P00836	EPA Should Improve Management Practices and Security Controls for Its Network Directory Service
	System
13-P00028+	Improvements Needed in Estimating and Leveraging Cost Savings Across EPA
13-P00162	EPA Facility Space Management to Optimize Occupancy and Cost
13-P00200	Improvements Needed in EPA's Smartcard Program to Ensure Consistent Physical Access Procedures
	and Cost Reasonableness
13-P00208+	EPA Should Increase Fixed Price Contracting for Remedial Actions

Office of Air and Radiation

9-P00087+	EPA Plans for Managing Counter Terrorism/Emergency Response Equipment and Protecting Critical Assets
9-P00151	EPA Does Not Provide Oversight of Radon Testing Accuracy and Reliability
10-P00154	Key Activities in EPA's Integrated Urban Air Toxics Strategy Remain Unimplemented
11-P00701	EPA Should Update Its Fee Rule to Recover More Motor Vehicle and Engine Compliance Program
	Costs
12-P00417	Weaknesses in EPA's Management of the Radiation Network System Demand Attention
13-100434	Effectiveness of Strategies to Reduce Ozone Precursors
13-P00161+	EPA Needs to Improve Air Emissions Data for the Oil and Natural Gas Production Sector
13-P00373	The EPA Should Improve Monitoring of Controls in the Renewable Fuel Standard
	Program

Office of Chemical Safety and Pollution Prevention

10-P00066	EPA Needs a Coordinated Plan to Oversee Its Toxic Substances Control Act Responsibilities
12-P00600	Review of Hotline 2011-0027 (Lead- Renovation Painting and Repair Program) - Review of Hotline
	Complaint Concerning Cost and Benefit Estimates for EPA's Lead-Based Paint Rule
13-P00163	EPA Is Not Recovering All Its Costs of the Lead-Based Paint Fees Program

Office of the Chief Financial Officer

2006-P00013	SF Mandate: Program Efficiencies
9-P00087+	EPA Plans for Managing Counter Terrorism/Emergency Response Equipment and Protecting Critical
	Assets
10-100029	Audit of 2009 and 2008 (Restated) Consolidated Financial Statements
11-P00031	EPA Needs to Strengthen Internal Controls for Determining Workforce Levels
11-P00223	Review of Travel Controls
11-P00630	EPA Needs Workload Data to Better Justify Future Workforce Levels
13-100054	Audit of EPA's Fiscal 2012 and 2011 Consolidated Financial Statements
13-P00028+	Improvements Needed in Estimating and Leveraging Cost Savings Across EPA
13-P00366	The EPA Needs to Improve Timeliness and Documentation of Workforce and Workload Management
	Corrective Actions

Office of Enforcement & Compliance Assurance

2001-P00013	State Enforcement Effectiveness- National Audit
2005-P00024	Priority Enforcement and Compliance Assurance Universe
10-P00007	EPA Oversight and Policy for High Priority Violations of Clean Air Act Need Improvement
10-P00224+	EPA Should Revise Outdated or Inconsistent EPA-State Clean Water Act Memoranda of Agreement
10-P00230	Data Quality Audit of ECHO System Phase II

11-P00315	Agency-Wide Application of Region 7 NPDES Program Process Improvements Could Increase EPA Efficiency
13-P00431 13-P00435	EPA Needs to Update Its Pesticide and Chemical Enforcement Penalty Policies and Practices The EPA Should Assess the Utility of the Watch List as a Management Tool

Office of Environmental Information 13-P00257 Improvements Needed in EPA's Information Security Program

13-P00433

Office of Research and Development		
11-P00333	Office of Research and Development Needs to Improve Its Method of Measuring Administrative	
	Savings	
13-P00161+	EPA Needs to Improve Air Emissions Data for the Oil and Natural Gas Production Sector	
13-P00252	Improvements Needed to Secure IT Assets at EPA Owned Research Facilities	

Congressionally Requested Inquiry Into the EPA's Use of Private and Alias Email Accounts

13-P00363 The EPA Should Improve Chemical Fume Hood Testing Oversight to Reduce Health and Safety Risk

Office of Solid Waste and Emergency Response

2007-P00002	Asbestos Cleanup in Libby Montana
10-P00042	Lack of Final Guidance on Vapor Intrusion Impedes Efforts to Address Indoor Air Risks
11-P00171	EPA Needs an Agency-Wide Plan to Provide Tribal Solid Waste Management Capacity Assistance
11-P00173	EPA Promoted the Use of Coal Ash Products with Incomplete Risk Information
11-P00534	Revisions Needed to National Contingency Plan Based on Deepwater Horizon Oil Spill
12-P00253	EPA Needs to Further Improve How It Manages Its Oil Pollution Prevention
12-P00289	Controls Over State Underground Storage Tank Inspection Programs in EPA Regions Generally
	Effective
12-P00508	EPA Inaction in Identifying Hazardous Waste Pharmaceuticals May Result in Unsafe Disposal
13-P00152	EPA Could Improve Contingency Planning for Oil and Hazardous Substance Response
13-P00176	Results and Benefits Information Is Needed to Support Impacts of EPA's Superfund Removal Program
13-P00178	Improvements Needed in EPA Training and Oversight for Risk Management Program Inspections
13-P00208+	EPA Should Increase Fixed Price Contracting for Remedial Actions
13-P00298	Improved Information Could Better Enable EPA to Manage Electronic Waste and Enforce Regulations

Office of Water

10-P00224+	EPA Should Revise Outdated or Inconsistent EPA-State Clean Water Act Memoranda of Agreement
13-P00271	Improved Internal Controls Needed in the Gulf of Mexico Program Office

Region 8:

11-P00430	An Overall Strategy Can Improve Communication Efforts at Asbestos Superfund Site in Libby,
	Montana

Region 9:

2008-P00196	Making Better Use of Stringfellow SF Special Accounts
11-P00725	Region 9 Technical and Computer Room Security Vulnerabilities Increase Risk to EPA's Network

Region 10:

12-P00220	Region 10 Technical and Computer Room Security Vulnerabilities Increase Risk to EPA's Network
13-R00206	Audit of American Recovery and Reinvestment Act Cooperative Agreement No. 2S-96099601
	Awarded to the Idaho Department of Environmental Quality

⁺ Indicates audits involving more than one office

Single audits. Final action for single audits occurs when non-monetary and/or monetary compliance actions are completed. Achieving final action may require more than a year if the findings are complex or the grantee does not have the resources to take corrective action. Single audits are conducted of nonprofit

organizations, universities, and state and local governments. The EPA is tracking completion of corrective action on the following 14 single audits for the period beginning October 1, 2014.

Region 2

2007-300139	State of New York, FY 2006
11-300022	United States Virgin Islands Government FY 2007
11-300038	United States Virgin Islands Government FY 2008
12-300444	New Jersey State FY 2011
13-300119	United States Virgin Islands FY 2010
Dagion O.	
Region 9:	
10-300208	City of Nogales FY 2008
12-300285	Commonwealth Utilities Corporation MP FY 2010
12-300860	Commonwealth Utilities Corporation MP FY 2011
13-300133	Hopi Tribe Arizona FY 2009
13-300164	City of Nogales Arizona FY 2011
13-300346	City of Nogales Arizona FY 2012
Region 10	
2003-300047	Stevens Village Council
2003-300117	Stevens Village Council
2003-300145	Circle Village Council^

[^]Indicates collection of funds has been turned over to the U.S. Department of the Treasury

Audits of Assistance Agreements. Reaching final action for assistance agreement audits may require more than one year, as the grantee may appeal, refuse to repay or be placed on a repayment plan that spans several years. EPA is tracking the following 5 audits in this category.

Office of Grants and Debarment

2001-100073 Napoleon City Schools-ASHAA (Hotline)

10-400067 Incurred Cost Audit of Three EPA Cooperative Agreements Awarded to National Tribal Environment

Region 3

2001-100101 Center for Chesapeake Communities (CCC) Assist. Agreements^

2008-400156 Canaan Valley Institute

Region 5

2008-200039 Village of Laurelville, Ohio^

Audits Awaiting Decision on Appeal. EPA regulations allow grantees to appeal management decisions on financial assistance audits that seek monetary reimbursement from the recipient. In the case of an appeal, EPA must not take action to collect the account receivable until the agency issues a decision on the appeal. At the end of FY 2014, 12 audits were in administrative appeal. When these audits are out of appeal and all issues have been resolved, they will be captured in audit follow-up data reported in the EPA's AFR.

[^]Indicates collection of funds has been turned over to the U.S. Department of the Treasury

Defense Contract Audit Agency Audits

Prior to January 1, 2009, DCAA audits of EPA contracts requested by EPA's OIG were included in OIG's Semiannual Report to Congress. EPA will continue to track and report on these DCAA audits along with other OIG audits until they are resolved and final actions are taken; these audits are included in the preceding summary. Beginning January 1, 2009, however, EPA's Office of Acquisition Management assumed responsibility for requesting DCAA audits. Accordingly, these audits are now reported separately from OIG audits. The following provides an overview of DCAA audit activity for the period October 1, 2013 through September 30, 2014.

Summary of Audit Activities for the Period Ending September 30, 2014

Category	Number	Questio	oned Costs
A. Audits for which no management decision was made by 10/1/2013	35	\$	1,774,479
B. Audits which were issued during the period	32	\$	368,810
C. Subtotal (A+B)	67	\$	2,143,289
D. Audits for which a management decision was made during the reporting period	39	\$	2,143,289
E Audits for which no management decision was made by 9/30/14	28	\$	0
F. Reports for which no management decision was made within six months of issuance	16	\$	0

During this reporting period, EPA management was accountable for monitoring 70 DCAA audits, one performed by the Defense Contract Management Agency (DCMA) and one performed by a CPA firm. The agency achieved final action on 40 audits. EPA's FY 2014 management activities for DCAA audits with associated dollars are represented in the following table:

Category		wed Costs ial Audits)	Funds Put to Better Use (Performance Audits)			
	Number	Value	Number	Value		
A. Audits with management decisions but without final action at the beginning of the period	5	\$ 339,785	0	\$ 0		
B. Audits for which management decisions were made during the period (i) Management decisions with disallowed costs (14) (ii) Management decisions with no disallowed costs (25)	39	2,143,289	0	\$ 0		
C. Total audits pending final action during the period (A+B)	44	\$2,483,074	0	\$ 0		
D. Final action taken during the period: (i) Recoveries a) Offsets b) Collection c) Value of property d) Other (ii) Write-offs (iii)Reinstated through appeal (iv) Value of recommendations completed (v) Value of recommendations management decided should/could not be completed	40	\$2,204,132 \$ 0 \$ 0 \$ 0 \$2,204,132 \$ 0 \$ 0	0	\$ 0 \$ 0 \$ 0		
E. Audits without final action at end of period (C-D)	4	\$ 278,942	0	\$ 0		

Final Corrective Action Not Taken on DCAA Audit Reports: Of the 72 DCAA, DCMA and CPA firm audits EPA tracked, 32 were without final action and not yet fully resolved at the end of FY 2014.

DCAA Audits Awaiting Decision on Appeal: As of September 30, 2014, there were no management decisions in administrative appeal status.

DCAA Audits Without Management Decision in 180 Days: As of September 30, 2014, EPA is tracking no DCAA reports, for which EPA is the cognizant agency, that have not reached management decision in over 180 days from the date of the report.

Final Corrective Action Not Taken Beyond One Year: Final action for contract audits performed by DCAA or other organizations occurs when non-monetary and/or monetary compliance actions are completed. Achieving final action may require more than a year if the findings are complex or the contractor does not have the resources to take corrective action. EPA is tracking completion of corrective action on the following contract audits for the period beginning October 1, 2014.

2012-114475 Avanti Corporation FY 2006, 2007 and 2008 Incurred Costs 2012-114800 Alpha Gamma FY 2005 Incurred Costs 2012-114841 TechLaw Inc. FY 2006, 2007, 2008 Incurred Costs 2013-115413 Weston Solutions, CAS 420 Noncompliance Follow-Up Review

SECTION II FINANCIAL SECTION

MESSAGE FROM THE CHIEF FINANCIAL OFFICER



I am honored to join the Administrator in presenting the EPA's FY 2014 Agency Financial Report. This report is the principal means by which we share with the President, Congress and the public our accomplishments and challenges in protecting human health and the environment, effectively managing the financial resources entrusted to us, and progress toward addressing key management challenges.

As required by Office of Management and Budget Circular A-123 and the Federal Managers' Financial Integrity Act, EPA conducted an annual assessment of the effectiveness of internal controls over financial reporting and programmatic operations. Based on the results of the agency's FY 2014 evaluation and reviews, the Administrator can provide reasonable assurance on the adequacy and effectiveness of

the agency's internal controls over programs, financial activities, and financial systems.

Ensuring sound and professional financial management with attention to using our limited resources in the most effective manner continues to be a focus within the agency. To develop cost-effective strategies, the agency assessed the efficiency and effectiveness of major financial processes, including reimbursable agreement payments, budget execution and Superfund cost recovery. Implementation of the proposed changes over the next fiscal year will result in cost savings and more timely payments to the grantees, contractors, and vendors who help us do our business.

In addition, we developed an internal control assessment process for systematically assessing compliance and efficiency with our financial policies. Over the course of the fiscal year, we evaluated our internal controls for travel, payroll, and parking and transit subsidy payments to employees. The evaluation identified corrective actions for several areas, and we developed tools for improving agency operations through future internal control assessments.

Further, we are committed to supporting the President's Management Agenda, which focuses on improving the efficiency of the government by increasing the quality and value of core operations and enhancing productivity to achieve cost savings. We have been particularly focused on mission-support functions including acquisition, financial management, human capital, information technology management, and real property. In FY 2014, the agency implemented a new human resources and payroll management system, the Department of the Interior's Interior Business Center. This system standardizes, automates and integrates our human resources and payroll systems to improve business performance. The agency also changed its electronic travel system to Concur, which will allow better oversight and verification of employee travel-related expenditures.

In the spirit of government transparency, we are working with the Department of the Treasury and OMB to ensure effective implementation of the Digital Accountability and Transparency Act. This landmark federal financial law requires that federal spending data is published online in an open and accessible format.

As we streamline our operations, closely monitor how we use our resources, and adjust to a smaller and nimbler workforce, we are maintaining a robust planning process for the future. In FY 2014, we released the agency's *FY 2014-2018 Strategic Plan*. The Plan is focused on delivering creative, flexible, cost-effective, and sustainable programs that improve human health and environmental protection in communities across the country. We are also focusing on how we deliver our programs; in our Plan, we identify cross-agency strategies that challenge us to change how we work, internally and externally, to achieve our mission outcomes. The strategic goals in our Plan, combined with our cross-agency strategies, will drive our effort to make tangible, measurable progress in environmental and human health protection in the coming years.

As we start the new fiscal year, we will uphold our commitment to financial excellence and strive to ensure that we use taxpayer dollars effectively in fulfilling our mission. I look forward to the agency's continued success through collaboration with our partners and stakeholders to help deliver the best results to the American people.

David A. Bloom

Acting Chief Financial Officer

November 17, 2014

EPA'S FISCAL 2014 AND 2013 CONSOLIDATED FINANCIAL STATEMENTS (WITH RESTATEMENTS)

Principal Financial Statements

Financial Statements

- 1. Consolidated Balance Sheet
- 2. Consolidated Statement of Net Cost
- 3. Consolidated Statement of Net Cost by Goal
- 4. Consolidating Statement of Changes in Net Position
- 5. Combined Statement of Budgetary Resources
- 6. Statement of Custodial Activity

Notes to Financial Statements

Note 1.	Summary of Significant Accounting Policies
Note 2.	Fund Balance with Treasury (FBWT)
Note 3.	Cash and Other Monetary Assets
Note 4.	Investments
Note 5.	Accounts Receivable, Net
Note 6.	Other Assets
Note 7.	Loans Receivable, Net
Note 8.	Accounts Payable and Accrued Liabilities
Note 9.	General Property, Plant and Equipment, Net
Note 10.	Debt Due to Treasury
Note 11.	Stewardship Land
Note 12.	Custodial Liability
Note 13.	Other Liabilities
Note 14.	Leases
Note 15.	FECA Actuarial Liabilities
Note 16.	Cashout Advances, Superfund
Note 17.	Unexpended Appropriations – Other Funds
Note 18.	Commitments and Contingencies
Note 19.	Funds from Dedicated Collections
Note 20.	Intragovernmental Costs and Exchange Revenue
Note 21.	Cost of Stewardship Land
Note 22	Environmental Cleanup Costs
Note 23.	State Credits
Note 24.	Preauthorized Mixed Funding Agreements
Note 25.	Custodial Revenues and Accounts Receivable
Note 26.	Reconciliation of President's Budget to Statement of Budgetary Resources
Note 27.	Recoveries and Resources Not Available, Statement of Budgetary Resources
Note 28.	Unobligated Balances Available
Note 29.	Undelivered Orders at the End of the Period
Note 30.	Offsetting Receipts
Note 31.	Transfers-In and Out, Statement of Changes in Net Position
Note 32.	Imputed Financing
Note 33.	Payroll and Benefits Payable
Note 34.	Other Adjustments, Statement of Changes in Net Position
Note 35.	Non-exchange Revenue, Statement of Changes in Net Position
Note 36.	Reconciliation of Net Cost of Operations to Budget
Note 37.	Amounts Held By Treasury (Unaudited)
Note 38.	Restatements

Required Supplementary Information (Unaudited)

- 1. Deferred Maintenance
- 2. Stewardship Land
- 3. Supplemental Combined Statement of Budgetary Resources

Required Supplementary Stewardship Information (Unaudited)

Environmental Protection Agency Consolidated Balance Sheet For the Periods Ending September 30, 2014 and 2013 (Restated) (Dollars in Thousands)

(Donars in Thousan	usj	FY 2014		Restated FY 2013
ASSETS	_	112014	_	112013
Intragovernmental:				
Fund Balance With Treasury (Note 2)	\$	9,370,002	\$	9,944,179
Investments (Note 4)		3,900,385		4,577,071
Accounts Receivable, Net (Note 5)		10,573		14,327
Other (Note 6)		229,018		243,654
Total Intragovernmental	\$	13,509,978	\$	14,779,231
Cash and Other Monetary Assets (Note 3)		10		10
Accounts Receivable, Net (Note 5)		526,859		849,173
Loans Receivable, Net - Non-Federal (Note 7)		398		57
Property, Plant & Equipment, Net (Notes 9 and 38)		1,185,888		1,152,950
Other (Note 6)		3,288		5,756
Total Assets (Note 38)	\$	15,226,421	\$	16,787,177
Stewardship PP&E (Note 11)				
LIABILITIES				
Intragovernmental:				
Accounts Payable and Accrued Liabilities (Note 8)	\$	68,609	\$	55,961
Debt Due to Treasury (Note 10)		62		28
Custodial Liability (Note 12)		96,495		94,441
Other (Note 13)		92,435		102,693
Total Intragovernmental	\$	257,601	\$	253,123
Accounts Payable & Accrued Liabilities (Note 8)	\$	535,250	\$	619,734
Pensions & Other Actuarial Liabilities (Note 15)		49,060		51,818
Environmental Cleanup Costs (Note 22)		21,610		21,549
Cashout Advances, Superfund (Note 16)		971,666		1,011,585
Commitments & Contingencies (Note 18)		901		25,200
Payroll & Benefits Payable (Note 33)		198,265		267,955
Other (Note 13)		114,183		125,908
Total Liabilities	\$	2,148,536	\$	2,376,872
NET POSITION				
Unexpended Appropriations - Funds from Dedicated Collections (Note 17)		(2,497)		-
Unexpended Appropriations - Other Funds (Note 17)		8,508,269		8,980,012
Cumulative Results of Operations - Funds from Dedicated Collections (Note	19)	3,642,573		4,576,942
Cumulative Results of Operations - Other Funds (Note 38)		929,540		853,351
Total Net Position (Note 38)		13,077,885		14,410,305
Total Liabilities and Net Position (Note 38)	\$	15,226,421	\$	16,787,177

Environmental Protection Agency Consolidated Statement of Net Cost For the Periods Ending September 30, 2014 and 2013 (Restated) (Dollars in Thousands)

	 FY 2014		Restated FY 2013
COSTS			
Gross Costs (Notes 20 and 38) Less:	\$ 9,054,107	\$	9,904,065
Earned Revenue (Notes 20 and 38)	 548,690	-	600,897
NET COST OF OPERATIONS (Notes 20 and 38)	\$ 8,505,417	\$_	9,303,168

Environmental Protection Agency Statement of Net Cost by Goal For the Period Ending September 30, 2014 (Dollars in Thousands)

	Clean Air		Clean & Safe Water						0.1		Land Preservation Ecosystems Healthy Communities & Ecosystems				ipliance & ronmental wardship
Costs:															
Intragovernmental	\$	162,818	\$	412,244	\$	338,293	\$	149,398	\$	248,160					
With the Public		836,368		4,160,915		1,774,828		518,293		452,790					
Total Costs		999,186		4,573,159		2,113,121		667,691		700,950					
Less:															
Earned Revenue, Federal		16,972		5,570		41,185		12,361		5,701					
Earned Revenue, non Federal		865		24,837		350,118		44,643		46,438					
Total Earned Revenue (Note 20)		17,837		30,407		391,303		57,004		52,139					
NET COST OF OPERATIONS	\$	981,349	\$	4,542,752	\$	1,721,818	\$	610,687	\$	648,811					

	Consolidate Totals		
Costs:			
Intragovernmental	\$	1,310,913	
With the Public	\$	7,743,194	
Total Costs		9,054,107	
Less:			
Earned Revenue, Federal	\$	81,789	
Earned Revenue, non Federal	\$	466,901	
Total Earned Revenue (Note 20)		548,690	
NET COST OF OPERATIONS	\$	8,505,417	

Environmental Protection Agency Statement of Net Cost by Goal For the Period Ending September 30, 2013 (Restated) (Dollars in Thousands)

	C	lean Air	Clo	ean & Safe Water	 Land servation & estoration	Com	Healthy munities & cosystems	Con Envi	estated apliance & ronmental wardship
Costs:									
Intragovernmental (Note 38)	\$	166,921	\$	405,439	\$ 341,138	\$	163,742	\$	72,243
With the Public		903,413		4,723,286	 1,902,661		538,325		686,897
Total Costs (Notes 20 and 38)		1,070,334		5,128,725	2,243,799		702,067		759,140
Less:									
Earned Revenue, Federal		21,275		7,733	67,803		12,732		3,489
Earned Revenue, non Federal		1,444		29,976	237,781		31,837		186,827
Total Earned Revenue (Note 20)		22,719		37,709	305,584		44,569		190,316
NET COST OF									
OPERATIONS (Notes 20 and 38)	\$	1,047,615	\$	5,091,016	\$ 1,938,215	\$	657,498	\$	568,824

	Consolidated Totals		
Costs:			
Intragovernmental	\$	1,149,483	
With the Public	\$	8,754,582	
Total Costs (Notes 20 and 38)		9,904,065	
Less:			
Earned Revenue, Federal	\$	113,032	
Earned Revenue, non Federal	\$	487,865	
Total Earned Revenue (Note 20)		600,897	
NET COST OF			
OPERATIONS (Notes 20 and 38)	\$	9,303,168	

Environmental Protection Agency Consolidating Statement of Changes in Net Position For the Period Ending September 30, 2014 (Dollars in Thousands)

Cumulative Results of Operations:	FY 2014 Funds from Dedicated Collections	FY 2014 All Other Funds	FY 2014 Consolidated Total
Cumulauve Results of Operations.			
Net Position - Beginning of Period	4,576,942	731,208	5,308,150
Beginning Balances, as Adjusted	\$ 4,576,942 \$	731,208 \$	5,308,150
Budgetary Financing Sources:			
Other Adjustments	(2,122)	-	(2,122)
Appropriations Used	1,984	8,385,104	8,387,088
Nonexchange Revenue - Securities Investment (Note 35)	29,919	-	29,919
Nonexchange Revenue - Other (Note 35)	192,559	2	192,561
Transfers In/Out (Note 31)	(1,012,576)	28,825	(983,751)
Trust Fund Appropriations	940,508	(938,387)	2,121
Total Budgetary Financing Sources	\$ 150,272 \$	7,475,544 \$	7,625,816
Other Financing Sources (Non-Exchange)			
Transfers In/Out (Note 31)	(53)	(298)	(350)
Imputed Financing Sources (Note 32)	23,124	120,790	143,914
Total Other Financing Sources	\$ 23,071 \$	120,492 \$	143,564
Net Cost of Operations	(1,107,713)	(7,397,704)	(8,505,417)
Net Change	(934,370)	198,332	(736,037)
Cumulative Results of Operations (Note 38)	\$ 3,642,573 \$	929,540 \$	4,572,113
Unexpended Appropriations:	FY 2014 Funds from Dedicated Collections	FY 2014 All Other Funds	FY 2014 Consolidated Total
Chexpended Appropriations:			
Net Position - Beginning of Period		8,980,012	8,980,012
Beginning Balances, as Adjusted	-	8,980,012	8,980,012
Budgetary Financing Sources:			
Appropriations Received	3,674	7,933,169	7,936,843
Other Adjustments (Note 34)	(4,187)	(19,808)	(23,995)
Appropriations Used	(1,984)	(8,385,104)	(8,387,088)
Total Budgetary Financing Sources	(2,497)	(471,743)	(474,240)
Total Unexpended Appropriations	(2,497)	8,508,269	8,505,772
TOTAL NET POSITION (Note 38)	\$ 3,640,076 \$	9,437,809 \$	13,077,885

Environmental Protection Agency Consolidating Statement of Changes in Net Position For the Period Ending September 30, 2013 (Restated) (Dollars in Thousands)

	FY 2013 Funds from Dedicated Collections	(Restated) FY 2013 All Other Funds	(Restated) FY 2013 Consolidated Total
Cumulative Results of Operations:			
Net Position - Beginning of Period Adjustment:	4,504,199	677,051	5,181,250
(a) Changes in Accounting Principles	-	-	-
(b) Correction of Errors (Note 38)		100,530	100,530
Beginning Balances, as Adjusted	\$ 4,504,199 \$	777,581 \$	5,281,780
Budgetary Financing Sources:			
Appropriations Used	-	9,160,169	9,160,169
Nonexchange Revenue - Securities Investment (Note 35)	28,717	-	28,717
Nonexchange Revenue - Other (Note 35)	195,107	-	195,107
Transfers In/Out (Note 31)	(12,594)	29,885	17,291
Trust Fund Appropriations	1,087,088	(1,087,088)	
Total Budgetary Financing Sources	1,298,318	8,102,966	9,401,284
Other Financing Sources (Non-Exchange)			
Transfers In/Out (Note 31)	-	-	-
Imputed Financing Sources (Note 32)	25,151	125,776	150,927
Total Other Financing Sources	\$ 25,151 \$	125,776 \$	150,927
Net Cost of Operations (Note 38)	(1,250,726)	(8,052,442)	(9,303,168)
Net Change (Note 38)	72,743	176,300	249,043
Cumulative Results of Operations (Note 38)	\$ 4,576,942 \$	953,881 \$	5,530,823
	FY 2013 Funds from Dedicated Collections	(Restated) FY 2013 All Other Funds	(Restated) FY 2013 Consolidated Total
Unexpended Appropriations:			
Net Position - Beginning of Period	_	9,811,870	9,811,870
Beginning Balances, as Adjusted		9,811,870	9,811,870
Budgetary Financing Sources:			
Appropriations Received	_	8,782,272	8,782,272
Appropriations Transferred In/Out (Note 31)	_	-	-
Other Adjustments (Note 34)	_	(453,961)	(453,961)
Appropriations Used	_	(9,160,169)	(9,160,169)
Total Budgetary Financing Sources		(831,858)	(831,858)
Total Unexpended Appropriations	-	8,980,012	8,980,012
TOTAL NET POSITION (Note 38)	\$ 4,576,942 \$	9,933,893 \$	14,510,835

Environmental Protection Agency Combined Statement of Budgetary Resources For the Periods Ending September 30, 2014 and 2013 (Dollars in Thousands)

DUD CHELL DAY DAY OVER CITY				
BUDGETARY RESOURCES Unobligated balance, brought forward, October 1:	\$	3,242,602	•	2,786,404
Unobligated Balance Brought Forward, October 1, as adjusted	Ψ	3,242,602	Ψ	2,786,404
Recoveries of prior year unpaid obligations (Note 27)		397,697		286,170
Other changes in unobligated balance		(62,229)		(25,506)
Unobligated balance from prior year budget authority, net		3,578,070		3,047,068
Appropriations (discretionary and mandatory)		10,172,972		9,585,239
		887,854		664,260
Spending Authority from offsetting collection (discretionary and mandatory)	•	14,638,896	\$	
Total Budgetary Resources	» <u>—</u>	14,038,890	» <u>—</u>	13,296,567
STATUS OF BUDGETARY RESOURCES				
	\$	11,676,560	\$	10,090,120
Obligations Incurred	Э	11,070,300	Э	10,090,120
Unobligated Balance, end of year:		2 7 42 77 4		2 000 622
Apportioned		2,742,774		3,008,632
Unapportioned		219,562	_	197,815
Total Unobligated balance, end of period (Note 28)		2,962,336	Φ	3,206,447
Total Status of Budgetary Resources	\$	14,638,896	\$	13,296,567
CHANGE IN OBLIGATED BALANCE				
Unpaid Obligations:				
Unpaid obligations, brought forward, October 1 (gross)	\$	9,784,031	\$	11,311,842
Obligations incurred, net		11,676,560		10,090,120
Outlays (gross)		(11,370,070)		(11,331,761)
Recoveries of prior year unpaid obligations		(397,697)		(286,170)
Unpaid obligations, end of year (gross)	\$	9,692,826	\$	9,784,031
Uncollected Payments				
Uncollected customer payments from Federal Sources, brought forward, October 1)	\$	(296,176)	\$	(305,514)
Change in uncollected customer payments from federal sources	Ψ	36,534	Ψ	9,338
Uncollected customer payments from Federal Sources, end of year	\$	(259,642)	\$	(296,176)
onconceted customer payments nonreddent boutces, end or year	Ψ	(237,012)	Ψ	(270,170)
Memorandum entries: Obligated balance, start of year		9,487,855		11,006,328
Obligated balance, start of year Obligated balance, end of year (net)		9,433,183		9,487,856
obligated bullines, end of year (net)		7,433,103		7,407,030
BUDGET AUTHORITY AND OUTLAYS, NET:				
Budget authority, gross (discretionary and mandatory)	\$	11,060,827	\$	10,249,499
Actual offsetting collections (discretionary and mandatory)		(924,388)		(673,598)
Change in uncollected customer payments from Federal sources (discretionary and mandatory)	\$	36,534	\$	9,338
Budget Authority, net (discretionary and mandatory)		10,172,973		9,585,239
Outlays, gross (discretionary and mandatory)		11,370,070		11,331,761
Actual offsetting collections (discretionary and mandatory)		(924,388)		(673,598)
Outlays, net (discretionary and mandatory)		10,445,682		10,658,163
Distributed offsetting receipts (Note 30)		(1,045,029)	_	(1,173,784)
Agency outlays, net (discretionary and mandatory	\$	9,400,653	\$	9,484,379
	_			

Environmental Protection Agency Statement of Custodial Activity For the Periods Ending September 30, 2014 and 2013 (Dollars in Thousands)

	FY 2014			FY 2013	
Revenue Activity:					
Sources of Cash Collections:					
Fines and Penalties	\$	119,295	\$	150,444	
Other		(2,040)		17,346	
Total Cash Collections	\$	117,255	\$	167,790	
Accrual Adjustment		2,218		(20,167)	
Total Custodial Revenue (Note 25)	\$	119,473	\$	147,623	
Disposition of Collections:					
Transferred to Others (General Fund)	\$	117,255	\$	167,790	
Increases/Decreases in Amounts to be Transferred		2,218		(20,167)	
Total Disposition of Collections	\$	119,473	\$	147,623	
Net Custodial Revenue Activity	\$		\$_	<u>-</u> _	

Environmental Protection Agency Notes to the Financial Statements Fiscal Year Ended September 30, 2014 and September 30, 2013 (Dollars in Thousands)

Note 1. Summary of Significant Accounting Policies

A. Reporting Entities

The EPA was created in 1970 by executive reorganization from various components of other federal agencies to better marshal and coordinate federal pollution control efforts. The agency is generally organized around the media and substances it regulates - air, water, hazardous waste, pesticides, and toxic substances.

The FY 2014 financial statements are presented on a consolidated basis for the Balance Sheet, Statements of Net Cost, Changes in Net Position and Custodial Activity and a combined basis for the Statement of Budgetary Resources. These financial statements include the accounts of all funds described in this note by their respective Treasury fund group.

B. Basis of Presentation

These accompanying financial statements have been prepared to report the financial position and results of operations of the U. S. Environmental Protection Agency (EPA or agency) as required by the Chief Financial Officers Act of 1990 and the Government Management Reform Act of 1994. The reports have been prepared from the financial system and records of the Agency in accordance with Office of Management and Budget (OMB) Circular No. A-136, *Financial Reporting Requirements*, and the EPA accounting policies, which are summarized in this note. The Statement of Net Cost has been prepared with cost segregated by the agency's strategic goals.

C. Budgets and Budgetary Accounting

1. General Funds

Congress adopts an annual appropriation for State and Tribal Assistance Grants (STAG), Buildings and Facilities (B&F), and for Payments to the Hazardous Substance Superfund to be available until expended, as well as annual appropriations for Science and Technology (S&T), Environmental Programs and Management (EPM) and for the Office of Inspector General (OIG) to be available for two fiscal years. When the appropriations for the General Funds are enacted, Treasury issues a warrant to the respective appropriations. As the agency disburses obligated amounts, the balance of funds available to the appropriation is reduced at Treasury.

The EPA's Fiscal Year 2014 Appropriation Act established a new three year appropriation account to provide funds to carry out section 3024 of the Solid Waste Disposal Act, including the development, operation, maintenance, and upgrading of the hazardous waste electronic manifest system. The Agency is authorized to establish and collect user fees for this account that will be used for the electronic manifest system.

The Asbestos Loan Program is a commercial activity financed from a combination of two sources, one for the long term costs of the loans and another for the remaining non-subsidized portion of the loans. Congress adopted a one year appropriation, available for obligation in the fiscal year for which it was appropriated, to cover the estimated long term cost of the asbestos loans. The long term costs are defined as the net present value of the estimated cash flows associated with the loans. The portion of each loan disbursement that did not represent long term cost is financed under permanent indefinite borrowing authority established with the Treasury. A permanent indefinite appropriation is available to finance the costs of subsidy reestimates that occur in subsequent years after the loans were disbursed.

Funds transferred from other federal agencies are processed as non-expenditure transfers. As the Agency disburses the obligated amounts, the balance of funding available to the appropriation is reduced at Treasury.

Clearing accounts and receipt accounts receive no appropriated funds. Amounts are recorded to the clearing accounts pending further disposition. Amounts recorded to the receipt accounts capture amounts collected for or payable to the Treasury General Fund.

2. Revolving Funds

Funding of the Reregistration and Expedited Processing Fund (FIFRA) and Pesticide Registration Funds (PRIA) is provided by fees collected from industry to offset costs incurred by the agency in carrying out these programs. Each year the agency submits an apportionment request to OMB based on the anticipated collections of industry fees.

Funding of the Working Capital Fund (WCF) is provided by fees collected from other Agency appropriations and other federal agencies to offset costs incurred for providing the agency administrative support for computer and telecommunication services, financial system services, employee relocation services, background investigations, conference planning and postage.

3. Special Funds

The Environmental Services Receipt Account obtains fees associated with environmental programs.

Exxon Valdez uses funding collected from reimbursement from the Exxon Valdez settlement.

The National Resource Damages Trust Fund was established for funds received for critical damage assessments and restoration of natural resources injured as a result of the Deepwater Horizon oil spill.

4. Deposit Funds

Deposit accounts receive no appropriated funds. Amounts are recorded to the deposit accounts pending further disposition. Until determination is made, these are not EPA's funds. The amounts are reported to the US Treasury through the Governmentwide Treasury Account Symbol Adjusted Trial Balance System (GTAS).

5. Trust Funds

Congress adopts an annual appropriation amount for the Superfund, Leaking Underground Storage Tank (LUST) and the Oil Spill Response Accounts to remain available until expended. A transfer account for the Superfund and LUST Trust Fund has been established for purposes of carrying out the program activities. As the agency disburses obligated amounts from the transfer account, the agency draws down monies from the Superfund and LUST Trust Fund at Treasury to cover the amounts being disbursed. The agency draws down all the appropriated monies from the Principal Fund of the Oil Spill Liability Trust Fund when Congress adopts the Inland Oil Spill Programs appropriation amount to the EPA's Oil Spill Response Account.

D. Basis of Accounting

Generally Accepted Accounting Principles (GAAP) for Federal entities is the standard prescribed by the Federal Accounting Standards Advisory Board (FASAB), which is the official standard-setting body for the Federal government and the American Institute of Certified Public Accountants (AICPA). The financial statements are prepared in accordance with GAAP for Federal entities.

Transactions are recorded on an accrual accounting basis and on a budgetary basis (where budgets are issued). Under the accrual method, revenues are recognized when earned and expenses are recognized when a liability is incurred, without regard to receipt or payment of cash. Budgetary accounting facilitates compliance with legal constraints and controls over the use of federal funds posted in accordance with Office of Management and Budget (OMB) directives and the US Treasury regulations.

EPA uses a modified matching principle since Federal entities recognize unfunded (without budgetary resources) liabilities in accordance with FASAB Statement of Federal Financial Accounting Standards (SFFAS) No. 5 "Accounting for Liabilities of the Federal Government."

E. Revenues and Other Financing Sources

The following EPA policies and procedures to account for inflow of revenue and other financing sources are in accordance with SFFAS No. 7, "Accounting for Revenues and Other Financing Sources."

The Superfund program receives most of its funding through appropriations that may be used within specific statutory limits for operating and capital expenditures (primarily equipment). Additional financing for the Superfund program is obtained through: reimbursements from other federal agencies, state cost share payments under Superfund State Contracts (SSCs), and settlement proceeds from Potentially Responsible Parties (PRPs) under Comprehensive Environmental Response, Compensation, and Liability Act (CERCLA) Section 122(b)(3) placed in special accounts. Cost recovery settlements that are not placed in special accounts continue to be deposited in the Trust Fund.

Most of the other funds, including those under the Credit Reform Act of 1990, receive program guidance and funding needed to support loan programs through appropriations which may be used within statutory limits for operating and capital expenditures. The Asbestos Direct Loan Financing fund 4322 receives additional funding to support the outstanding loans through collections from the Program fund 0118 for the subsidized portion of the loan.

The FIFRA and PRIA funds receive funding through fees collected for services provided and interest on invested funds. The WCF receives revenue through fees collected for services provided to the agency program offices. Such revenue is eliminated with related Agency program expenses upon consolidation of the agency's financial statements. The Exxon Valdez Settlement Fund receives funding through reimbursements.

Appropriated funds are recognized as Other Financing Sources expended when goods and services have been rendered without regard to payment of cash. Other revenues are recognized when earned (i.e., when services have been rendered).

F. Funds with the Treasury

The agency does not maintain cash in commercial bank accounts. Cash receipts and disbursements are handled by Treasury. The major funds maintained with Treasury are Appropriated Funds, Revolving Funds, Trust Funds, Special Funds, Deposit Funds, and Clearing Accounts. These funds have balances available to pay current liabilities and finance authorized obligations, as applicable.

G. Investments in US Government Securities

Investments in US Government securities are maintained by Treasury and are reported at amortized cost net of unamortized discounts. Discounts are amortized over the term of the investments and reported as interest income. No provision is made for unrealized gains or losses on these securities because, in the majority of cases, they are held to maturity (see Note 4).

H. Notes Receivable

The Agency records notes receivable at their face value and any accrued interest as of the date of receipt.

I. Marketable Securities

The agency records marketable securities at cost as of the date of receipt. Marketable securities are held by Treasury and reported at their cost value in the financial statements until sold (see Note 4).

J. Accounts Receivable and Interest Receivable

The majority of receivables for non-Superfund funds represent penalties and interest receivable for general fund receipt accounts, unbilled intragovernmental reimbursements receivable, allocations receivable from Superfund (eliminated in consolidated totals), and refunds receivable for the STAG appropriation.

Superfund accounts receivable represent recovery of costs from PRPs as provided under CERCLA as amended by Superfund Amendments and Reauthorization Act of 1986 (SARA). Since there is no assurance that these funds will be recovered, cost recovery expenditures are expensed when incurred (see Note 5).

The agency records accounts receivable from PRPs for Superfund site response costs when a consent decree, judgment, administrative order, or settlement is entered. These agreements are generally negotiated after at least some, but not necessarily all, of the site response costs have been incurred. It is the agency's position that until a consent decree or other form of settlement is obtained, the amount recoverable should not be recorded.

The agency also records accounts receivable from states for a percentage of Superfund site remedial action costs incurred by the agency within those states. As agreed to under SSCs, cost sharing arrangements may vary according to whether a site was privately or publicly operated at the time of hazardous substance disposal and whether the Agency response action was removal or remedial. SSC agreements are usually for 10 percent or 50 percent of site remedial action costs, depending on who has the primary responsibility for the site (i.e., publicly or privately owned). States may pay the full amount of their share in advance or incrementally throughout the remedial action process.

K. Advances and Prepayments

Advances and prepayments represent funds paid to other entities both internal and external to the agency for which a budgetary expenditure has not yet occurred.

L. Loans Receivable

Loans are accounted for as receivables after funds have been disbursed. Loans receivable resulting from obligations on or before September 30, 1991, are reduced by the allowance for uncollectible loans. Loans receivable resulting from loans obligated on or after October 1, 1991, are reduced by an allowance equal to the present value of the subsidy costs associated with these loans. The subsidy cost is calculated based on the interest rate differential between the loans and Treasury borrowing, the estimated delinquencies and defaults net of recoveries offset by fees collected and other estimated cash flows associated with these loans.

M. Appropriated Amounts Held by Treasury

Cash available to the agency, that is not needed immediately for current disbursements of the Superfund and LUST Trust Funds and amounts appropriated from the Superfund Trust Fund to the OIG, remains in the respective Trust Funds managed by Treasury.

N. Property, Plant, and Equipment

EPA accounts for its personal and real property accounting records in accordance with SFFAS No. 6, "Accounting for Property, Plant and Equipment" as amended. For EPA-held property, the Fixed Assets

Subsystem (FAS) maintains the official records and automatically generates depreciation entries monthly based on in-service dates.

A purchase of EPA-held or contract personal property is capitalized if it is valued at \$25 thousand or more and has an estimated useful life of at least two years. For contractor held property, depreciation is taken on a modified straight-line basis over a period of six years depreciating 10 percent the first and sixth year, and 20 percent in years two through five. Detailed records are maintained and accounted for in contractor systems, not in FAS for contractor held property. Acquisitions of EPA-held personal property are depreciated using the straight-line method over the specific asset's useful life, ranging from two to 15 years.

Personal property also consists of capital leases. To be defined as a capital lease, it must, at its inception, have a lease term of two or more years and the lower of the fair value or present value of the projected minimum lease payments must be \$75 thousand or more. Capital leases may also contain real property (therefore considered in the real property category as well), but these need to meet an \$85 thousand capitalization threshold. In addition, the lease must meet one of the following criteria: transfers ownership at the end of the lease to the EPA; contains a bargain purchase option; the lease term is equal to 75 percent or more of the estimated economic service life; or the present value of the projected cashflows of the lease and other minimum lease payments is equal to or exceeds 90 percent of the fair value.

Superfund contract property used as part of the remedy for site-specific response actions is capitalized in accordance with the agency's capitalization threshold. This property is part of the remedy at the site and eventually becomes part of the site itself. Once the response action has been completed and the remedy implemented, the EPA retains control of the property (i.e., pump and treat facility) for 10 years or less, and transfers its interest in the facility to the respective state for mandatory operation and maintenance – usually 20 years or more. Consistent with the EPA's 10 year retention period, depreciation for this property is based on a 10 year life. However, if any property is transferred to a state in a year or less, this property is charged to expense. If any property is sold prior to EPA relinquishing interest, the proceeds from the sale of that property shall be applied against contract payments or refunded as required by the Federal Acquisition Regulations.

An exception to the accounting of contract property includes equipment purchased by the WCF. This property is retained in FAS, depreciated utilizing the straight-line method based upon the asset's inservice date and useful life and is reflected on the WCF statements.

Real property consists of land, buildings, capital and leasehold improvements and capital leases. Real property, other than land, is capitalized when the value is \$85 thousand or more. Land is capitalized regardless of cost. Buildings are valued at an estimated original cost basis, and land is valued at fair market value if purchased prior to FY 1997. Real property purchased after FY 1996 is valued at actual cost. Depreciation for real property is calculated using the straight-line method over the specific asset's useful life, ranging from 10 to 102 years. Leasehold improvements are amortized over the lesser of their useful life or the unexpired lease term. Additions to property and improvements not meeting the capitalization criteria, expenditures for minor alterations, and repairs and maintenance are expensed when incurred.

Software for the WCF, a revenue generating activity, is capitalized if the purchase price is \$100 thousand or more with an estimated useful life of two years or more. All other funds capitalize software if those investments are considered Capital Planning and Investment Control (CPIC) or CPIC Lite systems with the provisions of SFFAS No. 10, "Accounting for Internal Use Software." Once software

enters the production life cycle phase, it is depreciated using the straight-line method over the specific asset's useful life ranging from two to 10 years.

O. Liabilities

Liabilities represent the amount of monies or other resources that are more likely than not to be paid by the agency as the result of an agency transaction or event that has already occurred and can be reasonably estimated. However, no liability can be paid by the agency without an appropriation or other collections authorized for retention. Liabilities for which an appropriation has not been enacted are classified as unfunded liabilities and there is no certainty that the appropriations will be enacted. Liabilities of the agency arising from other than contracts can be abrogated by the Government acting in its sovereign capacity.

P. Borrowing Payable to the Treasury

Borrowing payable to Treasury results from loans from Treasury to fund the Asbestos direct loans. Periodic principal payments are made to Treasury based on the collections of loans receivable.

Q. Interest Payable to Treasury

The Asbestos Loan Program makes periodic interest payments to Treasury based on its debt.

R. Accrued Unfunded Annual Leave

Annual, sick and other leave is expensed as taken during the fiscal year. Sick leave earned but not taken is not accrued as a liability. Annual leave earned but not taken as of the end of the fiscal year is accrued as an unfunded liability. Accrued unfunded annual leave is included in Note 33 as a component of "Payroll and Benefits Payable."

S. Retirement Plan

There are two primary retirement systems for federal employees. Employees hired prior to January 1, 1987, may participate in the Civil Service Retirement System (CSRS). On January 1, 1984, the Federal Employees Retirement System (FERS) went into effect pursuant to Public Law 99-335. Most employees hired after December 31, 1983, are automatically covered by FERS and Social Security. Employees hired prior to January 1, 1984, elected to either join FERS and Social Security or remain in CSRS. A primary feature of FERS is that it offers a savings plan to which the Agency automatically contributes one percent of pay and matches any employee contributions up to an additional four percent of pay. The Agency also contributes the employer's matching share for Social Security.

With the issuance of SFFAS No. 5, "Accounting for Liabilities of the Federal Government," accounting and reporting standards were established for liabilities relating to the federal employee benefit programs (Retirement, Health Benefits, and Life Insurance). SFFAS No. 5 requires that the employing agencies recognize the cost of pensions and other retirement benefits during their employees' active years of service. SFFAS No. 5 requires that the Office of Personnel Management (OPM), as administrator of the CSRS and FERS, the Federal Employees Health Benefits Program, and the Federal Employees Group Life Insurance Program, provide federal agencies with the actuarial cost factors to compute the liability for each program.

T. Prior Period Adjustments and Restatements

Prior period adjustments, if any, are made in accordance with SFFAS No. 21, "Reporting Corrections of Errors and Changes in Accounting Principles." Specifically, prior period adjustments will only be made for material prior period errors to: (1) the current period financial statements, and (2) the prior period financial statements presented for comparison. Adjustments related to changes in accounting principles will only be made to the current period financial statements, but not to prior period financial statements presented for comparison.

For detailed information on the restatements made to the FY 2013 Consolidated Financial Statements, refer to Footnote 38, Restatements.

U. Recovery Act Funds

On February 17, 2009, President Obama signed the American Recovery and Reinvestment Act of 2009 (Recovery Act). The Act was enacted to create jobs in the United States, encourage technical advances, assist in modernizing the nation's infrastructure, and enhance energy independence. The EPA was charged with the task of distributing funds to invest in various projects aimed at creating advances in science, health, and environmental protection that will provide long-term economic benefits.

The EPA manages almost \$7.22 billion in Recovery Act funded projects and programs that will help achieve these goals, offer resources to help other "green" agencies, and administer environmental laws that will govern Recovery activities. As of September 30, 2014, EPA has paid out \$7.1 billion.

The EPA, in collaboration with states, tribes, local governments, territories and other partners, is administering the funds it received under the Recovery Act through four appropriations. The funds include:

- State and Tribal Assistance Grants (STAG) that in turn include:
 - \$4 billion for assistance to help communities with water quality and wastewater infrastructure needs and \$2 billion for drinking water infrastructure needs (Clean Water and Drinking Water State Revolving Fund programs and Water Quality Planning program);
 - \$100 million for competitive grants to evaluate and clean up former industrial and commercial sites (Brownfields program);
 - \$300 million for grants and loans to help regional, state and local governments, tribal agencies, and non-profit organizations with projects that reduce diesel emissions (Clean Diesel programs);
- \$600 million for the cleanup of hazardous sites (Superfund program);
- \$200 million for cleanup of petroleum leaks from underground storage tanks (Leaking Underground Storage Tank program); and
- \$20 million for audits and investigations conducted by the Inspector General (IG).

The vast majority of the contracts awarded under the Recovery Act have used competitive contracts. The EPA is committed fully to ensuring transparency and accountability throughout the agency in spending Recovery Act funds in accordance with OMB guidance.

EPA set up a Stimulus Steering Committee that meets to review and report on the status of the distribution of the Recovery Act Funds to ensure transparency and accuracy. EPA also developed a Stewardship Plan which is an Agency-level risk mitigation plan that sets out the Agency's Recovery Act risk assessment, internal controls and monitoring activities. The Stewardship Plan is divided into seven functional areas: grants, interagency agreements, contracts, human capital/payroll, budget execution, performance reporting and financial reporting. The Stewardship Plan was developed around Government Accountability Office (GAO) standards for internal control. Under each functional area, risks are assessed and related control, communication and monitoring activities are identified for each impacted program. The Plan is a dynamic document and will be updated as revised OMB guidance is issued or additional risks are uncovered.

EPA has the three-year EPM treasury account symbol 6809/110108 that was established to track the appropriate operation and maintenance of the funds. EPA's other Recovery Act programs are the following: Office of Inspector General (IG), treasury symbol 6809/120113; State and Tribal Assistance Grants, treasury symbol 6809/100102; Payment to the Superfund, treasury symbol 6809/100249; Superfund, treasury account symbol 6809/108195; and Leaking Underground Storage Tank, treasury account symbol 6809/108196.

V. Deepwater Horizon Oil Spill

On April 20, 2010, the Deepwater Horizon drilling rig exploded, releasing large volumes of oil into the Gulf of Mexico. As a responsible party, BP is required by the 1990 Oil Pollution Act to fund the cost of the response and cleanup operations. In FY 2011, the EPA worked on the cleanup effort in conjunction with the US Coast Guard who was named the lead Federal On-Scene Coordinator and continues to assist the Department of Justice on the pending civil litigation.

On September 10, 2012, the President designated EPA and USDA as additional trustees for the National Resource Damage and Assessment Council for restoration solely in conjunction with injury to, destruction of, loss of, or loss of the use of natural resources, including their supporting ecosystems, resulting from the Deepwater Horizon Oil Spill. In FY 2013, EPA received an advance of \$1.053 million from BP, to participate in addressing injured natural resources and service resulting from the Deepwater Horizon Oil Spill.

W. Hurricane Sandy

On January 29, 2013, President Obama signed into law the Disaster Relief Appropriations Act (Disaster Relief Act) which provides aid for Hurricane Sandy disaster victims and their communities. Because relief funding of this magnitude often carries additional risk, agencies must ensure that the funds appropriated under the Act are used for their intended purposes. The Disaster Relief Act required Federal agencies supporting Sandy recovery and other disaster-related activities to implement internal controls to prevent waste, fraud and abuse of these funds. EPA implemented an internal control plan. The EPA Hurricane Sandy Internal Control Plan was submitted to OMB, GAO and the IG during March 2013.

EPA received a post sequestration appropriation of \$577 million in Hurricane Sandy funds. As of the end of FY 2014, \$433,005 in Hurricane Sandy funds have been expended. These funds are for the following programs (all amounts are post sequestration):

- The Clean Water State Revolving Fund received \$475 million for work on clean water infrastructure projects in New York and New Jersey.
- The Drinking Water State Revolving Fund received \$95 million for work on drinking water infrastructure projects in New York and New Jersey.
- The Leaking Underground Storage Tanks program received \$4.75 million for work on projects impacted by Hurricane Sandy.
- The Superfund program received \$1.9 million for work on Superfund sites impacted by Hurricane Sandy.
- EPA also received \$689,000 to make repairs to EPA facilities impacted by Hurricane Sandy and conduct additional water quality monitoring.

X. Use of Estimates

The preparation of financial statements requires management to make certain estimates and assumptions that affect the reported amounts of assets and liabilities and the reported amounts of revenue and expenses during the reporting period. Actual results could differ from those estimates.

Note 2. Fund Balance with Treasury (FBWT)

Fund Balance with Treasury as of September 30, 2014 and September 30, 2013, consists of the following:

	TF: 4*4	FY 2014			F-414	FY 2013	
	Entity	Non-Entity	Tatal		Entity	Non-Entity	Total
	 Assets	Assets	 Total	_	Assets	Assets	 Total
Trust Funds:							
Superfund	\$ 18,817 \$	-	\$ 18,817	\$	40,254	-	\$ 40,254
LUST	32,390	-	32,390		38,368	-	38,368
Oil Spill	4,020	-	4,020		5,082	-	5,082
Revolving Funds:							
FIFRA/Tolerance	16,480	-	16,480		11,820	-	11,820
Working Capital	83,214	-	83,214		66,663	-	66,663
Cr. Reform Finan.	398	-	398		370	-	370
NRDA	549	-	549		1,037	-	1,037
Appropriated	8,821,029	-	8,821,029		9,402,247	-	9,402,247
Other Fund Types	 389,306	3,799	 393,105	_	377,460	878	 378,338
Total	\$ 9,366,203 \$	3,799	\$ 9,370,002	\$	9,943,301	\$ 878	\$ 9,944,179

Entity fund balances, except for special fund receipt accounts, are available to pay current liabilities and to finance authorized purchase commitments (see Status of Fund Balances below). Entity Assets for Other Fund Types consist of special purpose funds and special fund receipt accounts, such as the Pesticide Registration funds and the Environmental Services receipt account. The Non-Entity Assets for Other Fund Types consist of clearing accounts and deposit funds, which are either awaiting documentation for the determination of proper disposition or being held by EPA for other entities.

Status of Fund Balances:	<u>FY 2014</u>	FY 2013
Unobligated Amounts in Fund Balance:		
Available for Obligation	\$ 894,141 \$	3,008,631
Unavailable for Obligation	2,068,195	199,569
Net Receivables from Invested Balances	(3,416,491)	(3,114,699)
Balances in Treasury Trust Fund (Note 37)	12,140	2,492
Obligated Balance not yet Disbursed	9,433,183	9,487,855
Non-Budgetary FBWT	 378,834	360,331
Totals	\$ 9,370,002 \$	9,944,179

The funds available for obligation may be apportioned by OMB for new obligations at the beginning of the following fiscal year. Funds unavailable for obligation are mostly balances in expired funds, which are available only for adjustments of existing obligations. For FY 2014 and FY 2013 no differences existed between Treasury's accounts and EPA's statements for fund balances with Treasury.

Note 3. Cash and Other Monetary Assets

As of September 30, 2014 and September 30, 2013, the balance in the imprest fund was \$10 thousand.

Note 4. Investments

As of September 30, 2014 and September 30, 2013 investments related to Superfund and LUST consist of the following:

		_	Cost	 Amortized (Premium) Discount	Interest Receivable	 Investments, Net	 Market Value
Intragovernmental S	ecurities:						
Non-Marketable	FY 2014	\$	3,886,652	\$ (8,836) \$	4,897	\$ 3,900,385	\$ 3,900,385
Non-Marketable	FY 2013	\$	4,510,044	\$ (60,737) \$	6,290	\$ 4,577,071	\$ 4,577,071

CERCLA, as amended by SARA, authorizes EPA to recover monies to clean up Superfund sites from responsible parties (RPs). Some RPs file for bankruptcy under Title 11 of the U.S. Code. In bankruptcy settlements, EPA is an unsecured creditor and is entitled to receive a percentage of the assets remaining after secured creditors have been satisfied. Some RPs satisfy their debts by issuing securities of the reorganized company. The Agency does not intend to exercise ownership rights to these securities, and instead will convert them to cash as soon as practicable. All investments in Treasury securities are funds from dedicated collections (see Note 19).

The Federal Government does not set aside assets to pay future benefits or other expenditures associated with funds from dedicated collections. The cash receipts collected from the public for dedicated collection funds are deposited in the U.S. Treasury, which uses the cash for general Government purposes. Treasury securities are issued to EPA as evidence of its receipts. Treasury securities are an asset to EPA and a liability to the U.S. Treasury. Because EPA and the U.S. Treasury are both parts of the Government, these assets and liabilities offset each other from the standpoint of the Government as a whole. For this reason, they do not represent an asset or liability in the U.S. Government-wide financial statements.

Treasury securities provide EPA with authority to draw upon the U.S. Treasury to make future benefit payments or other expenditures. When EPA requires redemption of these securities to make expenditures, the Government finances those expenditures out of accumulated cash balances, by raising taxes or other receipts, by borrowing from the public or repaying less debt, or by curtailing other expenditures. This is the same way that the Government finances all other expenditures.

Note 5. Accounts Receivable, Net

The Accounts Receivable as of September 30, 2014 and September 30, 2013 consist of the following:

	FY 2014	FY 2013
Intragovernmental:		
Accounts & Interest Receivable	\$ 11,266	\$ 15,163
Less: Allowance for Uncollectibles	 (693)	 (836)
Total	\$ 10,573	\$ 14,327
Non-Federal:		
Unbilled Accounts Receivable	\$ 126,170	\$ 142,251
Accounts & Interest Receivable	2,303,339	2,484,674
Less: Allowance for Uncollectibles	 (1,902,650)	 (1,777,752)
Total	\$ 526,859	\$ 849,173

The Allowance for Uncollectible Accounts is determined both on a specific identification basis, as a result of a case-by-case review of receivables, and on a percentage basis for receivables not specifically identified.

Note 6. Other Assets

Other Assets as of September 30, 2014 and September 30, 2013 consist of the following:

Intragovernmental:		FY 2014		FY 2013
Advances to Federal Agencies	\$	228,982	\$	243,586
Advances for Postage Total	\$	36 229,018	\$	68 243,654
N ELL				
Non-Federal: Travel Advances	\$	1	\$	318
Other Advances	Ψ	2,914	Ψ	5,052
Operating Materials and Supplies		-		85
Inventory for Sale		370		301
Total	\$	3,288	\$	5,756

Note 7. Loans Receivable, Net

Loans Receivable consists of Asbestos Loan Program loans disbursed from obligations made prior to FY 1992 and are presented net of allowances for estimated uncollectible loans, if an allowance was considered necessary. Loans disbursed from obligations made after FY 1991 are governed by the Federal Credit Reform Act, which mandates that the present value of the subsidy costs (i.e., interest rate differentials, interest subsidies, anticipated delinquencies, and defaults) associated with direct loans be recognized as an expense in the year the loan is made. The net loan present value is the gross loan receivable less the subsidy present value. The amounts as of September 30, 2014 and September 30, 2013 are as follows:

	<u>FY 2014</u>								<u>FY 2013</u>					
	_	Loans Receivable, Gross		Allowance*		Value of Assets Related to Direct Loans		Loans Receivable, Gross	_	Allowance*	Value of Assets Related to Direct Loans			
Direct Loans Obligated After FY 1991	_	32	_	366		398		30	_	27	57			
Total	\$_	32	\$	366	\$	398	\$	30_\$. _	27_\$	57			

^{*} Allowance for Pre-Credit Reform loans (prior to FY 1992) is the Allowance for Estimated Uncollectible Loans, and the Allowance for Post Credit Reform Loans (after FY 1991) is the Allowance for Subsidy Cost (present value).

Subsidy Expenses for Credit Reform Loans (reported on a cash basis):

		Interest Rate Re-estimate		Technical Re-estimate		Total
Upward Subsidy Reestimate – FY 2014	\$	302	\$	96	\$	398
Downward Subsidy Reestimate - FY 2014	_		-		-	
FY 2014 Totals	\$	302	\$	96	\$	398
Upward Subsidy Reestimate – FY 2013	\$		\$		\$	-
Downward Subsidy Reestimate - FY 2013	_	247	_	85	-	332
FY 2013 Totals	\$	247	\$	85	\$	332

Schedule for Reconciling Subsidy Cost Allowance Balances (Post-1991 Direct Loans)

	<u>FY 2014</u>			<u>FY 2013</u>		
Beginning balance of the subsidy cost allowance	\$	27	\$	(360)		
Add: subsidy expense for direct loans disbursed during the						
reporting years by component:						
Interest rate differential costs						
Default costs (net of recoveries)						
Fees and other collections						
Other subsidy costs	\$	96				
Total of the above subsidy expense components	\$	123	\$	(360)		
Adjustments:						
Loan Modification						
Fees received						
Foreclosed property acquired						
Loans written off						
Subsidy allowance amortization	\$	304	\$	(11)		
Other						
End balance of the subsidy cost allowance before reestimates	\$	304	\$	(11)		
Add or subtract subsidy reestimates by component:						
(a) Interest rate reestimate		(47)		302		
(b) Technical/default reestimate		(14)		96		
Total of the above reestimate components	\$	(61)		398		
Ending Balance of the subsidy cost allowance	\$	366	\$	27		

EPA has not disbursed Direct Loans since 1993.

Note 8. Accounts Payable and Accrued Liabilities

The Accounts Payable and Accrued Liabilities are current liabilities and consist of the following amounts as of September 30, 2014 and September 30, 2013:

	FY 2014	FY 2013
Intragovernmental:		
Accounts Payable	\$ 533	\$ 642
Accrued Liabilities	 68,076	 55,319
Total	\$ 68,609	\$ 55,961
Non-Federal:	FY 2014	FY 2013
Accounts Payable	\$ 75,387	\$ 78,614
Advances Payable	11	3
Interest Payable	7	7
Grant Liabilities	308,521	378,230
Other Accrued Liabilities	 151,324	 162,880
Total	\$ 535,250	\$ 619,734

Other Accrued Liabilities primarily relate to contractor accruals.

Note 9. General Property, Plant, and Equipment, Net

General property, plant, and equipment (PP&E) consist of software, real property, EPA and contractor-held personal property, and capital leases.

As of September 30, 2014 and September 30, 2013 (restated), General PP&E consist of the following:

						Restated					
			FY 2014		<u>FY 2013</u>						
		Acquisition	Accumulated	Net Book Value	Acquisition	Accumulated	Net Book				
		Value	Depreciation		Value	Depreciation	Value				
EPA-Held Equipment	\$	291,021 \$	(182,473) \$	108,548 \$	273,725 \$	(169,592) \$	104,133				
Software In Production (Note 38)		639,600	(420,968)	218,632	597,594	(405,003)	192,591				
Software In Development (Note 38	3)	353,693		353,693	347,732		347,732				
Contractor Held Equip.		36,085	(18,345)	17,740	48,158	(18,631)	29,527				
Land and Buildings		702,658	(223,647)	479,011	680,344	(210,467)	469,877				
Capital Leases		35,285	(27,021)	8,264	35,440	(26,350)	9,090				
Total	\$	2,058,342 \$	(872,454) \$	1,185,888 \$	1,982,993 \$	(830,043) \$	1,152,950				

Note 10. Debt Due to Treasury

The debt due to Treasury consists of borrowings to finance the Asbestos Loan Program. The debt to Treasury as of September 30, 2014 and September 30, 2013 is as follows:

All Other Funds			FY 2014	<u>FY 2013</u>					
		Beginning Balance	Net Borrowing	Ending Balance	Beginning Balance	Net Borrowing	Ending Balance		
	-	Datatice	Doi towing	Datance	Datance	Dorrowing	Dataice		
Intragovernmental:									
Debt to Treasury	\$_	28 \$	34	\$ 62	\$ 1,063	\$ (1,035) \$	28		

Note 11. Stewardship Land

The Agency acquires title to certain property and property rights under the authorities provided in Section 104(j) CERCLA related to remedial clean-up sites. The property rights are in the form of fee interests (ownership) and easements to allow access to clean-up sites or to restrict usage of remediated sites. The Agency takes title to the land during remediation and transfers it to state or local governments upon the completion of clean-up. A site with "land acquired" may have more than one acquisition property. Sites are not counted as a withdrawal until all acquired properties have been transferred under the terms of 104(j).

As of September 30, 2014 and 2013, the Agency possesses the following land and land rights:

	FY 2014	FY 2013
Superfund Sites with		
Easements		
Beginning Balance	36	36
Additions	0	0
Withdrawals	1	0
Ending Balance	35	36
Superfund Sites with		
Land Acquired		
Beginning Balance	33	34
Additions	1	0
Withdrawals	0	1
Ending Balance	34	33

Note 12. Custodial Liability

Custodial Liability represents the amount of net accounts receivable that, when collected, will be deposited to the Treasury General Fund. Included in the custodial liability are amounts for fines and penalties, interest assessments, repayments of loans, and miscellaneous other accounts receivable. As of September 30, 2014 and September 30, 2013, custodial liability is approximately \$96 million and \$94 million, respectively.

Note 13. Other Liabilities

Other Liabilities consist of the following as of September 30, 2014:

		Covered by		Not Covered by		
Other Liabilities – Intragovernmental		Budgetary		Budgetary		Total
		Resources		Resources		
Current						
Employer Contributions & Payroll Taxes	\$	11,200	\$	-	\$	11,200
WCF Advances		1,208		-		1,208
Other Advances		6,568		-		6,568
Advances, HRSTF Cashout		30,693		-		30,693
Deferred HRSTF Cashout		-		-		-
Liability for Deposit Funds		-		-		-
Non-Current						
Unfunded FECA Liability		-		20,566		20,566
Unfunded Unemployment Liability				200		200
Payable to Treasury Judgment Fund		-	_	22,000		22,000
Total Intragovernmental	\$ _	49,669	\$_	42,766	\$_	92,435
Other Liabilities - Non-Federal						
Current						
Unearned Advances, Non-Federal	\$	89,682	\$	-	\$	89,682
Liability for Deposit Funds, Non-Federal		4,123		-		4,123
Non-Current						
Capital Lease Liability		-	_	20,378		20,378
Total Non-Federal	\$	93,805	\$_	20,378	\$	114,183

Other Liabilities consist of the following as of September 30, 2013:

		Covered by		Not Covered by		
Other Liabilities – Intragovernmental		Budgetary		Budgetary		Total
	_	Resources		Resources		
Current						
Employer Contributions & Payroll Taxes	\$	26,599	\$	-	\$	26,599
WCF Advances		1,526		-		1,526
Other Advances		8,814		-		8,814
Advances, HRSTF Cashout		32,736		-		32,736
Deferred HRSTF Cashout		274		-		274
Liability for Deposit Funds		5		-		5
Resources Payable to Treasury				-		-
Non-Current						
Unfunded FECA Liability		-		10,581		10,581
Unfunded Unemployment Liability				158		158
Payable to Treasury Judgment Fund	_		_	22,000	_	22,000
Total Intragovernmental	\$ _	69,954	\$_	32,739	\$_	102,693
Other Liabilities - Non-Federal						
Current						
Unearned Advances	\$	103,813	\$	-	\$	103,813
Liability for Deposit Funds		1,052		-		1,052
Non-Current						
Capital Lease Liability	_	-	_	21,043	_	21,043
Total Non-Federal	\$	104,865	\$	21,043	\$_	125,908

Note 14. Leases

Capital Leases:

The value of assets held under Capital Leases as of September 30, 2014 and 2013 are as follows:

Summary of Assets Under Capital Lease:	FY 2014	FY 2013
Real Property	\$ 35,285	\$ 35,440
Personal Property	 _	
Total	\$ 35,285	\$ 35,440
Accumulated Amortization	\$ 27,021	\$ 26,350

EPA had two capital leases for land and buildings housing scientific laboratories and computer facilities. Both leases include a base rental charge and escalation clauses based upon either rising operating costs and/or real estate taxes. The base operating costs are adjusted annually according to escalators in the Consumer Price Indices published by the Bureau of Labor Statistics, U.S. Department of Labor. EPA's leases terminate in FY 2025.

The total future minimum capital lease payments are listed below.

<u>Future Payments Due:</u>		
Fiscal Year		Capital Leases
2015		4,215
2016		4,215
2017		4,215
2018		4,215
After 5 years	_	26,695
Total Future Minimum Lease Payments		43,555
Less: Imputed Interest	\$	(23,177)
Net Capital Lease Liability	_	20,378
Liabilities not Covered by Budgetary Resources	\$	20,378

Operating Leases:

The GSA provides leased real property (land and buildings) as office space for EPA employees. GSA charges a Standard Level User Charge that approximates the commercial rental rates for similar properties.

EPA had two direct operating leases for land and buildings housing scientific laboratories and computer facilities. The leases include a base rental charge and escalation clauses based upon either rising operating costs and/or real estate taxes. The base operating costs are adjusted annually according to escalators in the Consumer Price Indices published by the Bureau of Labor Statistics. The two leases expire in FY 2017 and FY 2020. These charges are expended from the EPM appropriation.

The total minimum future operating lease costs are listed below:

	Operating Leases, Land and Buildings
Fiscal Year	
2015	\$ 89
2016	89
2017	89
2018	83
Beyond 2018	114
Total Future Minimum Lease Payments	\$ 464

Note 15. FECA Actuarial Liabilities

The Federal Employees' Compensation Act (FECA) provides income and medical cost protection to covered Federal civilian employees injured on the job, employees who have incurred a work-related occupational disease, and beneficiaries of employees whose death is attributable to a job-related injury or occupational disease. Annually, EPA is allocated the portion of the long term FECA actuarial liability attributable to the entity. The liability is calculated to estimate the expected liability for death, disability, medical and miscellaneous costs for approved compensation cases. The liability amounts and the calculation methodologies are provided by the Department of Labor.

The FECA Actuarial Liability as of September 30, 2014 and 2013 was \$49.06 million and \$51.81 million, respectively. The estimated future costs are recorded as an unfunded liability. The FY 2014 present value of these estimated outflows is calculated using a discount rate of 3.455 percent in the first year, and 3.455 percent in the years thereafter. The estimated future costs are recorded as an unfunded liability.

Note 16. Cashout Advances, Superfund

Cashout advances are funds received by EPA, a state, or another PRP under the terms of a settlement agreement (e.g., consent decree) to finance response action costs at a specified Superfund site. Under CERCLA Section 122(b)(3), cashout funds received by EPA are placed in site-specific, interest bearing accounts known as special accounts and are used for potential future work at such sites in accordance with the terms of the settlement agreement. Funds placed in special accounts may be disbursed to PRPs, to states that take responsibility for the site, or to other Federal agencies to conduct or finance response actions in lieu of EPA without further appropriation by Congress. As of September 30, 2014 and September 30, 2013, cashouts are approximately \$972 million and \$1.012 billion respectively.

Note 17. Unexpended Appropriations - Other Funds

As of September 30, 2014 and 2013, the Unexpended Appropriations consist of the following:

Unexpended Appropriations:	FY 2014		FY 2013
Unobligated			
Available	\$ 527,068	\$	1,061,402
Unavailable	88,317		95,043
Undelivered Orders	 7,890,387		7,823,567
Total	\$ 8,505,772	\$ _	8,980,012

Note 18. Commitments and Contingencies

EPA may be a party in various administrative proceedings, actions and claims brought by or against it. These include:

- Various personnel actions, suits, or claims brought against the Agency by employees and others.
- Various contract and assistance program claims brought against the Agency by vendors, grantees and others.
- The legal recovery of Superfund costs incurred for pollution cleanup of specific sites, to include the collection of fines and penalties from responsible parties.
- Claims against recipients for improperly spent assistance funds which may be settled by a reduction of future EPA funding to the grantee or the provision of additional grantee matching funds.

As of September 30, 2014 and 2013 total accrued liabilities for commitments and potential loss contingencies is \$901 thousand and \$25.2 million, respectively. The largest portion of last year's value was settled. The recorded amount is comprised of two cases and discussed below.

Superfund

Under CERCLA Section 106(a), EPA issues administrative orders that require parties to clean up contaminated sites. CERCLA Section 106(b) allows a party that has complied with such an order to petition EPA for reimbursement from the fund of its reasonable costs of responding to the order, plus interest. To be eligible for reimbursement, the party must demonstrate either that it was not a liable party under CERCLA Section 107(a) for the response action ordered, or that the Agency's selection of the response action was arbitrary and capricious or otherwise not in accordance with law.

As of September 30, 2014, there are two cases pending against EPA that are reported under Environmental Liabilities below: Bob's Home Service Landfill (\$900 thousand) and the Seaboard Chemical/Riverdale Landfill Site matter (\$1 thousand) are reported as a probable liability. The \$901 thousand will be recorded as an accrual.

There is also one new matter concerning section 107 of CERCLA involving the Appvion Lower Fox River and Green Bay Site. The amount is estimated at \$174 million but is only possible and the final outcome is not probable

Judgment Fund

In cases that are paid by the U.S. Treasury Judgment Fund, EPA must recognize the full cost of a claim regardless of which entity is actually paying the claim. Until these claims are settled or a court judgment is assessed and the Judgment Fund is determined to be the appropriate source for the payment, claims that are probable and estimable must be recognized as an expense and liability of the Agency. For these cases, at the time of settlement or judgment, the liability will be reduced and an imputed financing source recognized. See Interpretation of Federal Financial Accounting Standards No. 2, "Accounting for Treasury Judgment Fund Transactions." EPA has a \$22 million liability to the Treasury Judgment Fund for a payment made by the Fund to settle a contract dispute claim.

As of September 30, 2014, there was one case pending <u>Trinity Marine Products, Inc. v. United States</u>, The case has been denied twice, but Trinity appealed to US Court of Appeals for the Fifth Circuit. The possibility of loss is only reasonably possible so no liability has been accrued. An estimate of possible damages is \$1 million to \$4.4 million.

Other Commitments

Since 1991, the United States has had a non-cancellable agreement, subject to the availability of funds, with the United Nations Environment Programme (UNEP) to provide funds to the Multilateral Fund for the Implementation of the Montreal Protocol. In keeping with this agreement, the U.S. Department of State continues to negotiate successive three-year agreements for the level of funds that the United States will provide to the Multilateral Fund for this purpose. Since 1991, the Department of State which has primary responsibility for international commitments of the U.S., has provided the bulk of funds to the Multilateral Fund, with EPA providing a lesser amount. Since commitments to the Multilateral Fund are ongoing, future EPA payments totaling \$27 million have been deemed reasonably possible and are anticipated to be paid in years 2015-2017.

Note 19. Funds from Dedicated Collections (Unaudited)

Balance sheet as of September 30, 2014 Assets	Envi Serv	ronmental vices	LUST		Su	perfund		ner Funds from dicated Collections		Total Funds from Dedicated Collections
Fund Balance with Treasury	\$	370,053	\$	32,760	\$	27,393	\$	42,168	\$	472,374
Investments	Ψ	370,033	Ψ	446,455	Ψ	3,453,929	Ψ	42,100	Ψ	3,900,384
Accounts Receivable, Net		_		85,924		319,640		5,407		410,971
Other Assets		_		686		119,991		3,145		123,822
Total Assets		370,053	_	565,825	_	3,920,953	_	50,720		4,907,551
Other Liabilities	\$	8	\$	93,619	\$	1,127,129	s	46,719	\$	1,267,475
Total Liabilities	\$ 	8		93,619		1,127,129		46,719	\$	1,267,475
Total Latinities			<u> </u>	,5,01,	· ~ —	1,127,127	_	10,715	Ψ	1,207,170
Unexpended Appropriations	\$	_	\$	(4,187)		_	\$	1.690	\$	(2,497)
Cumulative Results of Operations	\$	370.045		476,393		2,793,824		2,311		3,642,573
				,		,,.		,-		-,- ,
Total Liabilities and Net Position	\$	370,053	\$	565,825	\$	3,920,953	\$	50,720	\$	4,907,551
Statement of Changes in Net Cost for the										
Period Ended September 30, 2014										
Gross Program Costs	\$	-	\$	103,665	\$	1,395,175	\$	83,808	\$	1,582,648
Less: Earned Revenues		-		2,829		405,391		66,715		474,935
Net Cost of Operations	\$	-	\$	100,836	\$	989,784	\$	17,093	\$	1,107,713
Statement of Changes in Net Position for the Period ended September 30, 2014										
Net Position, Beginning of Period	\$	358,632	¢	1,390,286	¢	2,827,897	•	127	•	4,576,942
Nonexchange Revenue- Securities Investments	Ψ	336,032	Ψ	4,350	Ψ	25,565	Ψ	3	Ψ	29,918
Nonexchange Revenue		11.413		182,340		732		(1,926)		192,559
Other Budgetary Finance Sources				(1,004,187)		909,562		22,045		(72,580)
Other Financing Sources		_		253		19,852		845		20,950
Net Cost of Operations		-		(100,836)		(990,741)		(17,093)		(1,108,670)
Change in Net Position	\$	11,413	\$	(918,080)	\$	(35,030)	\$	3,874	\$	(937,823)
Net Position	\$	370,045	\$	472,206	\$	2,792,867	\$	4,001	\$	3,639,119

Balance sheet as of September 30, 2013 Assets	Envi Serv	ronmental vices	LUST	•	St	perfund		Other Earmarked Funds		Total Earmarked Funds
Fund Balance with Treasury	\$	358,632	\$	38,368	\$	40.254	\$	36,767	\$	474.021
Investments	Ψ	220,032	Ψ	1,360,530	Ψ	3,216,541	Ψ	50,707	Ψ	4,577,071
Accounts Receivable, Net		_		-		739,813		3,193		743,006
Other Assets		_		361		108,930		3.086		112,377
Total Assets		358,632		1,399,259	_	4,105,538	-	43,046		5,906,475
Other Liabilities	\$	_	\$	8,973	\$	1,277,641	\$	42,919	\$	1,329,533
Total Liabilities	\$	-	\$	8,973		1,277,641	_		\$	1,329,533
Cumulative Results of Operations	\$	358,632	\$	1,390,286	\$	2,827,897	\$	127	\$	4,576,942
Total Liabilities and Net Position	\$	358,632	\$	1,399,259	\$	4,105,538	\$	43,046	\$	5,906,475
Statement of Changes in Net Cost for the										
Period Ended September 30, 2013										
Gross Program Costs	\$	-	\$	114,051	\$	1,558,007	\$	74,237	\$	1,746,295
Less: Earned Revenues		(470)		-	-	441,908	-	54,131		495,569
Net Cost of Operations	\$	470	\$	114,051	\$	1,116,099	\$ _	20,106	\$	1,250,726
Statement of Changes in Net Position for the Period ended September 30, 2013										
Net Position, Beginning of Period	\$	325,719	\$	1,336,906	\$	2,834,688	\$	6,886	\$	4,504,199
Nonexchange Revenue- Securities Investments		-		4,904		23,810		3		28,717
Nonexchange Revenue		33,383		162,167		(430)		(12)		195,108
Other Budgetary Finance Sources		-		-		1,062,303		12,190		1,074,493
Other Financing Sources		-		360		23,625		1,166		25,151
Net Cost of Operations		(470)		(114,051)		(1,116,099)		(20,106)		(1,250,726)
Change in Net Position	\$	32,913	\$	53,380	\$	(6,791)	\$	(6,759)	\$	72,743
Net Position	\$	358,632	\$	1,390,286	\$	2,827,897	\$	127	\$	4,576,942

Funds from Dedicated Collections are as follows:

Environmental Services Receipt Account: The Environmental Services Receipt Account authorized by a 1990 act, "To amend the Clean Air Act (P.L. 101-549)," was established for the deposit of fee receipts associated with environmental programs, including radon measurement proficiency ratings and training, motor vehicle engine certifications, and water pollution permits. Receipts in this special fund can only be appropriated to the S&T and EPM appropriations to meet the expenses of the programs that generate the receipts if authorized by Congress in the Agency's appropriations bill.

Leaking Underground Storage Tank (LUST) Trust Fund: The LUST Trust Fund, was authorized by the SARA as amended by the Omnibus Budget Reconciliation Act of 1990. The LUST appropriation provides funding to respond to releases from leaking underground petroleum tanks. The Agency oversees cleanup and enforcement programs which are implemented by the states. Funds are allocated to the states through cooperative agreements to clean up those sites posing the greatest threat to human health and the environment. Funds are used for grants to non-state entities including Indian tribes under Section 8001 of the Resource Conservation and Recovery Act.

Superfund Trust Fund: In 1980, the Superfund Trust Fund, was established by CERCLA to provide resources to respond to and clean up hazardous substance emergencies and abandoned, uncontrolled hazardous waste sites. The Superfund Trust Fund financing is shared by federal and state governments as well as industry. The EPA allocates funds from its appropriation to other Federal agencies to carry out CERCLA. Risks to public health and the environment at uncontrolled hazardous waste sites qualifying for the Agency's National Priorities List (NPL) are reduced and addressed through a process involving site assessment and analysis and the design and implementation of cleanup remedies. NPL cleanups and removals are conducted and financed by the EPA, private parties, or other Federal agencies. The Superfund Trust Fund includes Treasury's collections, special account receipts from settlement agreements, and investment activity.

Other Funds from Dedicated Collections:

Oil Spill Liability Trust Fund: The Oil Spill Liability Trust Fund, was authorized by the Oil Pollution Act of 1990 (OPA). Monies are appropriated from the Oil Spill Liability Trust Fund to EPA's Oil Spill Response Account each year. The Agency is responsible for directing, monitoring and providing technical assistance for major inland oil spill response activities. This involves setting oil prevention and response standards, initiating enforcement actions for compliance with OPA and Spill Prevention Control and Countermeasure requirements, and directing response actions when appropriate. The Agency carries out research to improve response actions to oil spills including research on the use of remediation techniques such as dispersants and bioremediation. Funding for specific oil spill cleanup actions is provided through the U.S. Coast Guard from the Oil Spill Liability Trust Fund through reimbursable Pollution Removal Funding Agreements (PRFAs) and other inter-agency agreements.

Pesticide Registration Fund: The Pesticide Registration Fund authorized by a 2004 Act, "Consolidated Appropriations Act (P.L. 108-199)," and reauthorized until September 30, 2019, for the expedited processing of certain registration petitions and associated establishment of tolerances for pesticides to be used in or on food and animal feed. Fees covering these activities, as authorized under the FIFRA Amendments of 1988, are to be paid by industry and deposited into this fund group.

Reregistration and Expedited Processing Fund: The Revolving Fund, was authorized by the FIFRA of 1972, as amended by the FIFRA Amendments of 1988 and as amended by the Food Quality Protection Act of 1996. Pesticide maintenance fees are paid by industry to offset the costs of pesticide re-registration and reassessment of tolerances for pesticides used in or on food and animal feed, as required by law.

Tolerance Revolving Fund: The Tolerance Revolving Fund, was authorized in 1963 for the deposit of tolerance fees. Fees are paid by industry for Federal services to set pesticide chemical residue limits in or on food and animal feed. The fees collected prior to January 2, 1997, were accounted for under this fund. Presently collection of these fees is prohibited by statute, enacted in the Consolidated Appropriations Act, 2004 (P.L. 108-199).

Exxon Valdez Settlement Fund: The Exxon Valdez Settlement Fund authorized by P.L. 102-389, "Making appropriations for the Department of Veterans Affairs and Housing and Urban Development, and for sundry independent agencies, boards, commissions, corporations, and offices for the fiscal year ending September 30, 1993," has funds available to carry out authorized environmental restoration activities. Funding is derived from the collection of reimbursements under the Exxon Valdez settlement as a result of an oil spill.

Note 20. Intragovernmental Costs and Exchange Revenue (Restated)

Exchange, or earned revenues on the Statement of Net Cost include income from services provided to Federal agencies and the public, interest revenue (with the exception of interest earned on trust fund investments), and miscellaneous earned revenue.

			FY 2014				Restated FY 2013		
		Intragovernm ental	With the Public		Total	Intragovernm ental	With the Public		Total
Clean Air									
Program Costs	\$	162,818	\$ 836,368	\$	999,186	\$ 166,921	\$ 903,413	\$	1,070,334
Earned Revenue	_	16,972	865	_	17,837	21,275	1,444		22,719
NET COST	\$	145,846	\$ 835,503	\$	981,349	\$ 145,646	\$ 901,969	\$	1,047,615
Clean and Safe Water									
Program Costs	\$	412,244	\$ 4,160,915	\$	4,573,159	\$ 405,439	\$ 4,723,286	\$	5,128,725
Earned Revenue	_	5,570	24,837	_	30,407	7,733	29,976	_	37,709
NET COSTS	\$	406,674	\$ 4,136,078	\$	4,542,752	\$ 397,706	\$ 4,693,310	\$	5,091,016
Land Preservation &									
Restoration									
Program Costs	\$	338,293	\$ 1,774,828	\$	2,113,121	\$ 341,138	\$ 1,902,661	\$	2,243,799
Earned Revenue		41,185	350,118		391,303	67,803	237,781		305,584
NET COSTS	\$	297,108	\$ 1,424,710	\$	1,721,818	\$ 273,335	\$ 1,664,880	\$	1,938,215
Healthy Communities &									
Ecosystems									
Program Costs	\$	149,398	\$ 518,293	\$	667,691	\$ 163,742	\$ 538,325	\$	702,067
Earned Revenue	_	12,361	44,643		57,004	12,732	31,837		44,569
NET COSTS	\$	137,037	\$ 473,650	\$	610,687	\$ 151,010	\$ 506,488	\$	657,498
Compliance &									
Environmental									
Stewardship									
Program Costs (Note 38)	\$	248,160	\$ 452,790	\$	700,950	\$,	\$ 686,897	\$	759,140
Earned Revenue	_	5,701	46,438		52,139	3,489	186,827		190,316
NET COSTS	\$	242,459	\$ 406,352	\$	648,811	\$ 68,754	\$ 500,070	\$	568,824
Total									
Program Costs	\$	1,310,913	\$ 7,743,194	\$	9,054,107	\$ 1,149,483	\$ 8,754,582	\$	9,904,065
Earned Revenue	_	81,789	466,901	_	548,690	113,032	487,865	_	600,897
NET COSTS	\$	1,229,124	\$ 7,276,293	\$	8,505,417	\$ 1,036,451	\$ 8,266,717	\$	9,303,168

Intragovernmental costs relate to the source of goods or services not the classification of the related revenue.

Note 21. Cost of Stewardship Land

EPA had one acquisition of stewardship land at a cost of \$45,600 for the year ending September 30, 2014. There were no costs related to the acquisition of stewardship land for the year ending September 30, 2013. These costs are included in the Statement of Net Cost.

Note 22. Environmental Cleanup Costs

As of September 30, 2014, EPA has 2 sites that require clean up stemming from its activities. Two claimants' chances of success are characterized as probable with costs amounting to \$901 thousand that may be paid out of the Treasury Judgment Fund. For sites that had previously been listed, it was determined by EPA's Office of General Counsel to discontinue reporting the potential environmental liabilities for the following reasons: (1) although EPA has been put on notice that it is subject to a contribution claim under CERCLA, no direct demand for compensation has been made to EPA; (2) any demand against EPA will be resolved only after the Superfund cleanup work is completed, which may be years in the future; and (3) there was no legal activity on these matters in FY 2013 or in FY 2012.

Accrued Cleanup Cost:

EPA has 15 sites that will require permanent closure, and EPA is responsible to fund the environmental cleanup of those sites. As of September 30, 2014 and 2013, the estimated costs for site cleanup were \$21.6 million and \$21.6 million, respectively. Since the cleanup costs associated with permanent closure were not primarily recovered through user fees, EPA has elected to recognize the estimated total cleanup cost as a liability and record changes to the estimate in subsequent years.

Note 23. State Credits

Authorizing statutory language for Superfund and related Federal regulations requires states to enter into Superfund State Contracts (SSC) when EPA assumes the lead for a remedial action in their state. The SSC defines the state's role in the remedial action and obtains the state's assurance that it will share in the cost of the remedial action. Under Superfund's authorizing statutory language, states will provide EPA with a 10 percent cost share for remedial action costs incurred at privately owned or operated sites, and at least 50 percent of all response activities (i.e., removal, remedial planning, remedial action, and enforcement) at publicly operated sites. In some cases, states may use EPA-approved credits to reduce all or part of their cost share requirement that would otherwise be borne by the states. The credit is limited to state site-specific expenses EPA has determined to be reasonable, documented, direct out-of-pocket expenditures of non-Federal funds for remedial action.

Once EPA has reviewed and approved a state's claim for credit, the state must first apply the credit at the site where it was earned. The state may apply any excess/remaining credit to another site when approved by EPA. As of September 30, 2014 and September 30, 2013, the total remaining state credits have been estimated at \$24.5 million and \$25.1 million, respectively.

Note 24. Preauthorized Mixed Funding Agreements

Under Superfund preauthorized mixed funding agreements, PRPs agree to perform response actions at their sites with the understanding that EPA will reimburse them a certain percentage of their total response action costs. EPA's authority to enter into mixed funding agreements is provided under CERCLA Section 111(a)(2). Under CERCLA Section 122(b)(1), as amended by SARA, PRPs may assert a claim against the Superfund Trust Fund for a portion of the costs they incurred while conducting a preauthorized response action agreed to under a mixed funding agreement. As of September 30, 2014, EPA had 3 outstanding preauthorized mixed funding agreements with obligations totaling \$4.7 million. As of September 30, 2013, EPA had 3 outstanding preauthorized mixed funding agreements with obligations totaling \$4.7 million. A liability is not recognized for these amounts until all work has been performed by the PRP and has been approved by EPA for payment. Further, EPA will not disburse any funds under these agreements until the PRP's application, claim and claims adjustment processes have been reviewed and approved by EPA.

Note 25. Custodial Revenues and Accounts Receivable

	FY 2014		FY 2013
Fines, Penalties and Other Miscellaneous Receipts	\$ 119,474	\$	147,623
Accounts Receivable for Fines, Penalties and Other		_	
Miscellaneous Receipts:			
Accounts Receivable	\$ 229,581	\$	190,630
Less: Allowance for Uncollectible Accounts	 (132,606)	_	(95,873)
Total	\$ 96,975	\$	94,757

EPA uses the accrual basis of accounting for the collection of fines, penalties and miscellaneous receipts. Collectability by EPA of the fines and penalties is based on the PRPs' willingness and ability to pay.

Note 26. Reconciliation of President's Budget to the Statement of Budgetary Resources

Budgetary resources, obligations incurred and outlays, as presented in the audited FY 2014 Statement of Budgetary Resources will be reconciled to the amounts included in the FY 2015 Budget of the United States Government when they become available. The Budget of the United States Government with actual numbers for FY 2014 has not yet been published. We expect it will be published by early 2015, and it will be available on the OMB website at http://www.whitehouse.gov/.

The actual amounts published for the year ended September 30, 2013 are listed immediately below:

FY 2013		Budgetary		Offsetting				
F1 2013	_	Resources	Obligations	Receipts	Net Outlays			
Statement of Budgetary Resources	\$	13,296,567 \$	10,090,120 \$	1,173,784 \$	9,484,379			
Reported in Budget of the U.S. Government	\$	13,296,567 \$	10,090,120 \$	1,173,784 \$	9,484,379			

Note 27. Recoveries and Resources Not Available, Statement of Budgetary Resources

Recoveries of Prior Year Obligations, Temporarily Not Available, and Permanently Not Available on the Statement of Budgetary Resources consist of the following amounts for September 30, 2014 and September 30, 2013:

		FY 2014	FY 2013
Recoveries of Prior Year Obligations - Downward			
adjustments of prior years' obligations	\$	397,697 \$	286,170
Temporarily Not Available - Rescinded Authority		(2,002)	(84,183)
Permanently Not Available:			
Payments to Treasury		-	(1,035)
Rescinded authority		-	(437,313)
Canceled authority	_	(60,107)	(16,649)
Total Permanently Not Available	\$	(60,107) \$	(454,997)

Note 28. Unobligated Balances Available

Unobligated balances are a combination of two lines on the Statement of Budgetary Resources: Apportioned, Unobligated Balances and Unobligated Balances Not Available. Unexpired unobligated balances are available to be apportioned by the OMB for new obligations at the beginning of the following fiscal year. The expired unobligated balances are only available for upward adjustments of existing obligations.

The unobligated balances available consist of the following as of September 30, 2014 and September 30, 2013:

Total	\$ 2,962,336	3,206,447	
Expired Unobligated Balance	 109,460	184,325	
Unexpired Unobligated Balance	\$ 2,852,876	3,022,122	
	FY 2014	<u>FY 2013</u>	

Note 29. Undelivered Orders at the End of the Period

Budgetary resources obligated for undelivered orders at September 30, 2014 and September 30, 2013 were \$9.25 billion and \$9.23 billion, respectively.

Note 30. Offsetting Receipts

Distributed offsetting receipts credited to the general fund, special fund, or trust fund receipt accounts offset gross outlays. For September 30, 2014 and September 30, 2013, the following receipts were generated from these activities:

	FY 2014	FY 2013
Trust Fund Recoveries	\$ 79,755 \$	34,987
Special Fund Environmental Service	11,421	32,917
Trust Fund Appropriation	938,387	1,087,088
Miscellaneous Receipt and Clearing Accounts	15,466	18,792
Total	\$ 1,045,029 \$	1,173,784

Note 31. Transfers-In and Out, Statement of Changes in Net Position

Appropriation Transfers, In/Out:

For September 30, 2014 and September 30, 2013, the Appropriation Transfers under Budgetary Financing Sources on the Statement of Changes in Net Position are comprised of non-expenditure transfers that affect Unexpended Appropriations for non-invested appropriations. These amounts are included in the Budget Authority, Net Transfers and Prior Year Unobligated Balance, and Net Transfers lines on the Statement of Budgetary Resources. Details of the Appropriation Transfers on the Statement of Changes in Net Position and reconciliation with the Statement of Budgetary Resources follow for September 30, 2014 and September 30, 2013:

Fund/Type of Account		FY 2014	FY 2013
Army Corps of Engineers	\$	- \$	-
Total Appropriation Transfers	\$	- \$	-
(Other Funds)			
	_		
Net Transfers from Invested Funds	\$	2,172,898 \$	1,176,496
Transfers to Another Agency		-	(5,100)
Allocations Rescinded		-	81,518
Total of Net Transfers on Statement	_		
of Budgetary Resources	\$	2,172,898 \$	1,252,914

Transfers In/Out Without Reimbursement, Budgetary:

For September 30, 2014 and September 30, 2013, Transfers In/Out under Budgetary Financing Sources on the Statement of Changes in Net Position consist of transfers between EPA funds. These transfers affect Cumulative Results of Operations. Details of the transfers-in and transfers-out, expenditure and nonexpenditure, follow for September 30, 2014 and September 30, 2013:

Type of Transfer/Funds		FY 201	4	FY 2013					
		Fund from Dedicated Collections	Other Funds	Fund from Dedicated Collections	Other Funds				
Transfers-in (out) nonexpenditure,									
Earmark to S&T and OIG funds	\$	(28,987) \$	28,987 \$	(29,885)	29,885				
Capital Transfer									
Transfers-in nonexpenditure, Oil Spill		(18,209)		12,190					
Transfers-in (out) nonexpenditure,									
Superfund		30,947		5,100					
Transfer-out LUST	_	1,000,000							
Total Transfer in (out) without									
Reimbursement, Budgetary	\$_	983,751 \$	28,987 \$	(12,595)	29,885				

Note 32. Imputed Financing

In accordance with SFFAS No. 5, "Accounting for Liabilities of the Federal Government," Federal agencies must recognize the portion of employees' pensions and other retirement benefits to be paid by the OPM trust funds. These amounts are recorded as imputed costs and imputed financing for each agency. Each year the OPM provides Federal agencies with cost factors to calculate these imputed costs and financing that apply to the current year. These cost factors are multiplied by the current year's salaries or number of employees, as applicable, to provide an estimate of the imputed financing that the OPM trust funds will provide for each agency. The estimates for FY 2014 were \$143.9 million. For FY 2013, the estimates were \$150.9 million.

SFFAS No. 4, "Managerial Cost Accounting Standards and Concepts" and SFFAS No. 30, "Inter-Entity Cost Implementation," requires Federal agencies to recognize the costs of goods and services received from other Federal entities that are not fully reimbursed, if material. EPA estimates imputed costs for interentity transactions that are not at full cost and records imputed costs and financing for these unreimbursed costs subject to materiality. EPA applies its Headquarters General and Administrative indirect cost rate to expenses incurred for inter-entity transactions for which other Federal agencies did not include indirect costs to estimate the amount of unreimbursed (i.e., imputed) costs. For FY 2014 total imputed costs were \$9.1 million.

In addition to the pension and retirement benefits described above, EPA also records imputed costs and financing for Treasury Judgment Fund payments made on behalf of the Agency. Entries are made in accordance with the Interpretation of Federal Financial Accounting Standards No. 2, "Accounting for Treasury Judgment Fund Transactions." For FY 2014 entries for Judgment Fund payments totaled \$16.6 million. For FY 2013, entries for Judgment Fund payments totaled \$1.4 million.

Note 33. Payroll and Benefits Payable

Payroll and benefits payable to EPA employees for the years ending September 30, 2014 and September 30, 2013 consist of the following:

FY 2014 Payroll & Benefits Payable	_	Covered by Budgetary Resources	Not Covered by Budgetary Resources		Total	
Accrued Funded Payroll & Benefits	\$	15,674 \$	- :	\$	15,674	
Withholdings Payable		30,412	-		30,412	
Employer Contributions Payable-TSP		1,403	-		1,403	
Accrued Unfunded Annual Leave		-	150,776		150,776	
Total - Current	\$	47,489 \$	150,776	\$	198,265	
FY 2013 Payroll & Benefits Payable						
Accrued Funded Payroll and Benefits	\$	71,807 \$	- :	\$	71,807	
Withholdings Payable		31,475	-		31,475	
Employer Contributions Payable-TSP		6,944	-		6,944	
Accrued Unfunded Annual Leave		-	157,729		157,729	
Total - Current	\$	110,226 \$	157,729	\$ _	267,955	

EPA experienced a large decrease in accrued payroll in FY 2014 due to a shortened accrual period and smaller agency payroll costs.

Note 34. Other Adjustments, Statement of Changes in Net Position

The Other Adjustments under Budgetary Financing Sources on the Statement of Changes in Net Position consist of rescissions to appropriated funds and cancellation of funds that expired 7 years earlier. These amounts affect Unexpended Appropriations.

	Other Funds FY 2014	Other Funds FY 2013
Rescissions to General		
Appropriations	\$ \$	437,280
Canceled General Authority	23,995	16,681
Total Other Adjustments	\$ 23,995 \$	453,961

Note 35. Non-exchange Revenue, Statement of Changes in Net Position

Non-exchange Revenue, Budgetary Financing Sources, on the Statement of Changes in Net Position as of September 30, 2014 and September 30, 2013 consists of the following Funds from Dedicated Collections items:

	Funds from Dedicated Collections FY 2014	Funds from Dedicated Collections FY 2013
Interest on Trust Fund	\$ 29,919 \$	28,717
Tax Revenue, Net of Refunds	718	162,212
Fines and Penalties Revenue	182,355	(475)
Special Receipt Fund Revenue	9,488	33,371
Total Nonexchange Revenue	\$ 222,480 \$	223,825

Note 36. Reconciliation of Net Cost of Operations to Budget (Restated)

		FY 2014	Restated FY 2013
RESOURCES USED TO FINANCE ACTIVITIES			
Budgetary Resources Obligated Obligations Incurred	\$	11,676,561 \$	10,090,120
Less: Spending Authority from Offsetting Collections and Recoveries	Ψ	(1,285,551)	(950,430)
Obligations, Net of Offsetting Collections	\$	10,391,010 \$	9,139,690
Less: Offsetting Receipts	_	(2,029,100)	(1,155,006)
Net Obligations	\$	8,361,910 \$	7,984,684
Other Resources			
Donations of Property	\$	- \$	-
Transfers In/Out without Reimbursement, Property Imputed Financing Sources	\$	(351) 143,914	150,927
Other Resources to Finance Activities	Φ	143,914	130,927
Net Other Resources Used to Finance Activities	\$	143,563 \$	150,927
Total Resources Used to Finance Activities	\$	8,505,473 \$	8,135,611
RESOURCES USED TO FINANCE ITEMS			
NOT PART OF THE NET COST OF OPERATIONS:			
Change in Budgetary Resources Obligated	\$	185,191 \$	1,276,867
Resources that Fund Prior Periods Expenses		-	-
Budgetary Offsetting Collections and Receipts that Do Not Affect Net Cost of Operations:			
Credit Program Collections Increasing Loan Liabilities for			
Guarantees or Subsidy Allowances:		9	819
Offsetting Receipts Not Affecting Net Cost		90,713	67,917
Resources that Finance Asset Acquisition		(353,695)	(106,802)
Other Resources Not Affecting Net Cost			-
Total Resources Used to Finance Items Not Part of the Net Cost of Operations	\$	(77,782) \$	1,238,801
Total Resources Used to Finance the Net Cost of Operations	\$	8,427,691 \$	9,374,412
COMPONENTS OF THE NET COST OF OPERATIONS THAT WILL		FY 2014	Restated FY 2013
NOT REQUIRE OR GENERATE RESOURCES IN THE CURRENT PERIOD:	_	112011	
Components Requiring or Generating Resources in Future Periods:			
Increase in Annual Leave Liability	\$	(7,048) \$	(525)
Increase in Environmental and Disposal Liability		60	(10)
Increase in Unfunded Contingencies		(24,299)	20
Upward/ Downward Reestimates of Credit Subsidy Expense		61	(730)
Increase in Public Exchange Revenue Receivables Increase in Workers Compensation Costs		(141,954) 10,027	(237,175) 5,180
Other		(42,238)	(24,667)
Total Components of Net Cost of Operations that Require or	_	(12,250)	(21,007)
Generate Resources in Future Periods	\$	(205,391) \$	(257,907)
Components Not Requiring/ Generating Resources:			
Depreciation and Amortization	\$	191,543 \$	81,041
Expenses Not Requiring Budgetary Resources	_	91,574	105,622
Total Components of Net Cost that Will Not Require or Generate Resources	\$	283,117 \$	186,663
Total Components of Net Cost of Operations That Will Not Require or Generate Resources in the Current Period	\$_	77,726 \$	(71,244)
Net Cost of Operations	\$	8,505,417 \$	9,303,168

Note 37. Amounts Held by Treasury (Unaudited)

Amounts held by Treasury for future appropriations consist of amounts held in trusteeship by Treasury in the Superfund and LUST Trust Funds.

Superfund

Superfund is supported by general revenues, cost recoveries of funds spent to clean up hazardous waste sites, interest income, and fines and penalties.

The following reflects the Superfund Trust Fund maintained by Treasury as of September 30, 2014 and September 30, 2013. The amounts contained in these notes have been provided by Treasury. As indicated, a portion of the outlays represents amounts received by EPA's Superfund Trust Fund; such funds are eliminated on consolidation with the Superfund Trust Fund maintained by Treasury.

SUPERFUND FY 2014		EPA		Treasury		Combined
Undistributed Balances						
Uninvested Fund Balance	\$	-	\$	122	\$	122
Total Undisbursed Balance		-		122		122
Interest Receivable		-		3,242		3,242
Investments, Net		3,331,307		119,381		3,450,688
Total Assets	\$	3,331,307	\$	122,745	\$	3,454,052
Liabilities & Equity						
Equity	\$	3,331,307	\$_	122,745	\$	3,454,052
Total Liabilities and Equity	\$	3,331,307	\$	122,745	\$	3,454,052
Receipts						
Corporate Environmental		-		15		15
Cost Recoveries		-		79,754		79,754
Fines & Penalties		-		1,035		1,035
Total Revenue		-		80,804		80,804
Appropriations Received		-		940,509		940,509
Interest Income		-		25,565		25,565
Total Receipts	\$	-	\$	1,046,878	\$_	1,046,878
Outlays						
Transfers to/from EPA, Net	\$ _	1,109,279	\$_	(1,109,279)	\$_	
Total Outlays		1,109,279		(1,109,279)		
Net Income	\$	1,109,279	\$	(62,401)	\$	1,046,878

In FY 2014, the EPA received an appropriation of \$1,089 million for Superfund. Treasury's Bureau of Public Debt (BPD), the manager of the Superfund Trust Fund assets, records a liability to EPA for the amount of the appropriation. BPD does this to indicate those trust fund assets that have been assigned for use and, therefore, are not available for appropriation. As of September 30, 2014 and September 30, 2013, the Treasury Trust Fund has a liability to EPA for previously appropriated funds and special accounts of \$3.41 billion and \$3.01 billion, respectively.

SUPERFUND FY 2013	EPA	Treasury	Combined
Undistributed Balances			
Uninvested Fund Balance	\$ -	\$ (433)	\$ (433)
Total Undisbursed Balance	 -	(433)	(433)
Interest Receivable	-	3,851	3,851
Investments, Net	 3,028,841	 197,366	3,226,207
Total Assets	\$ 3,028,841	\$ 200,784	\$ 3,229,625
Liabilities & Equity			
Receipts and Outlays	-		-
Equity	\$ 3,028,841	\$ 200,784	\$ 3,229,625
Total Liabilities and Equity	\$ 3,028,841	\$ 200,784	\$ 3,229,625
Receipts			
Corporate Environmental	-	46	46
Cost Recoveries	-	34,986	34,986
Fines & Penalties	 -	 3,478	3,478
Total Revenue	 -	 38,510	 38,510
Appropriations Received	-	1,087,088	1,087,088
Interest Income	 -	 23,810	23,810
Total Receipts	\$ -	\$ 1,149,408	\$ 1,149,408
Outlays			
Transfers to/from EPA, Net	\$ 1,097,586	\$ (1,097,586)	\$ -
Total Outlays	1,097,586	(1,097,586)	-
Net Income	\$ 1,097,586	\$ 51,822	\$ 1,149,408

LUST

LUST is supported primarily by a sales tax on motor fuels to clean up LUST waste sites. In FY 2014 and 2013, there were no fund receipts from cost recoveries. The amounts contained in these notes are provided by Treasury. Outlays represent appropriations received by EPA's LUST Trust Fund; such funds are eliminated on consolidation with the LUST Trust Fund maintained by Treasury.

LUST FY 2014		EPA		Treasury		Combined
Undistributed Balances						
Uninvested Fund Balance	\$	-	\$	2,596	\$	2,596
Total Undisbursed Balance Interest Receivable		-		2,596		2,596
Investments, Net		85,924		1,655 358,877		1,655 444,801
Total Assets	ф.		Φ		Φ	
	\$	85,924	<u>э</u> =	363,128	a =	449,052
Liabilities & Equity						
Equity	\$	85,924	\$	363,128	\$	449,052
Receipts						
Highway TF Tax	\$	-	\$	172,913	\$	172,913
Airport TF Tax		-		72		72
Inland TF Tax		-		9,354		9,354
Total Revenue		-		182,339		182,339
Interest Income	_	-	<u> </u>	4,350		4,350
Total Receipts	\$	-	\$	186,689	\$	186,689
Outlays						
Transfers to/from EPA, Net	\$	1,094,566	\$	(1,094,566)	\$	-
Total Outlays		1,094,566		(1,094,566)		-
Net Income	\$	1,094,566	\$	(907,877)	\$	186,689
LUST FY 2013		EPA		Treasury		Combined
Undistributed Balances						
Uninvested Fund Balance	\$	-	\$	2,925	\$	2,925
Total Undisbursed Balance		-		2,925		2,925
Interest Receivable		-		2,439		2,439
Investments, Net		85,858		1,272,232		1,358,090
Total Assets	\$	85,858	\$	1,277,596	\$	1,363,454
Liabilities & Equity						
Equity	\$	85,858	\$	1,277,596	\$	1,363,454
Receipts						
Highway TF Tax	\$	-	\$	103,695	\$	103,695
Airport TF Tax		-		10,601		10,601
Inland TF Tax		-		62		62
Total Revenue		-		114,358		114,358
Interest Income Total Receipts	•	<u> </u>	<u> </u>	(4,904) 109,454		(4,904) 109,454
Outlays	\$ 		Ψ =	105,434	Ψ ==	102,434
Transfers to/from EPA, Net	\$	103,695	\$	(103,695)	\$	_
Total Outlays	¥ <u> </u>	103,695	Ť —	(103,695)	. ~	
Net Income	\$	103,695	\$		\$	109,454
			_		_	

Note 38. Restatements

In accordance with OMB Circular A-123, the EPA performed a review of its capital software in FY 2014. The review identified the following issues:

- 1. Entries under \$25,000 were not capitalized.
- 2. Some entries had incorrect accounting strings.
- 3. Credit/debit lines were combined to correct transaction amounts.

To address these findings, the EPA revised its capitalized software procedures, resulting in the agency correcting values and accounting for all software projects. The EPA performed corrections to fix the value of the software assets that were determined to be understated.

As a result of the agency corrections, the agency restated FY 2013 financial statements and are presented in the FY 2014 and FY 2013 comparative financial statements. The changes impacted the FY 2013 Balance Sheet, Statement of Net Cost and Statement of Changes to Net Position.

Restated Software Calculations

Software	FY 2013 Beginning Balance	FY 2013 Adjustment	Restated FY 2013 Beginning Balance	FY2013 Activity	Restated FY 2013 Ending Balance
In-Development	235,168	102,247	337,415	10,317	347,732
In-Production	379,921	165,802	545,723	51,871	597,594
Accumulated Depreciation	(231,598)	(132,831)	(364,429)	(40,574)	(405,003)
In-Production Net Book Value	148,323	32,971	181,294	11,297	192,591
Total:	383,491	135,218	518,709	21,614	540,323

	FY 2013,		
	as Previously		FY 2013,
	Reported	Adjustment	as Restated
Consolidated Balance Sheet			
Property, Plant & Equipment, Net (Note 38)	1,030,807	122,143	1,152,950
Total Assets	16,665,034	122,143	16,787,177
Cumulative Results of Operations - Other Funds (Note 38)	731,208	122,143	853,351
Total Net Position	14,288,162	122,143	14,410,305
Total Liabilities and Net Position	16,665,034	122,143	16,787,177
Consolidated Statement of Net Cost			
Gross Costs (Note 20)	10,026,208	(122,143)	9,904,065
Net Cost of Operations	9,425,311	(122,143)	9,303,168
Statement of Net Cost by Goal			
Compliance & Environmental Stewardship:			
Intragovernmental			
Costs	194,386	(122,143)	72,243
Total Costs	881,283	(122,143)	759,140
Net Cost of Operations	690,967	(122,143)	568,824
Consolidated Intragovernmental	1,271,626	(122,143)	1,149,483
Total Costs	10,026,208	(122,143)	9,904,065
Net Cost of Operations	9,425,311	(122,143)	9,303,168
Consolidating Statement of Changes in Net Position			
Net Position Beginning of Period	677,051	100,530	777,581
Net Cost of Operations - All Other Funds	(8,174,585)	122,143	(8,052,442)
Total - Net Cost of Operations	(9,425,311)	122,143	(9,303,168)
Net Change - All Other Funds	54,157	122,143	176,300
Net Change - Consolidated Total	126,900	122,143	249,043
Cumulative Results of Operations - All Other Funds	731,208	222,673	953,881
Total - Cumulative Results of Operations	5,308,150	222,673	5,530,823
Net Position - All Other Funds	9,711,220	222,673	9,933,893
Total Net Position	14,288,162	222,673	14,510,835

Required Supplementary Information (Unaudited)

Environmental Protection Agency As of September 30, 2014 (Dollars in Thousands)

1. Deferred Maintenance

Deferred maintenance is maintenance that was not performed when it should have been, that was scheduled and not performed, or that was delayed for a future period. Maintenance is the act of keeping property, plant, and equipment (PP&E) in acceptable operating condition and includes preventive maintenance, normal repairs, replacement of parts and structural components, and other activities needed to preserve the asset so that it can deliver acceptable performance and achieve its expected life. Maintenance excludes activities aimed at expanding the capacity of an asset or otherwise upgrading it to serve needs different from or significantly greater than those originally intended.

The EPA classifies tangible property, plant, and equipment as follows: (1) EPA-Held Equipment, (2) Contractor-Held Equipment, (3) Land and Buildings, and, (4) Capital Leases. The condition assessment survey method of measuring deferred maintenance is utilized. The Agency adopts requirements or standards for acceptable operating condition in conformance with industry practices. The deferred maintenance as of September 2014 is:

		2014
Assets Category:	-	
Buildings	\$	42,833
EPA Held Equipment		675
Total Defrerred Maintenance	\$	43,508

2. Stewardship Land

Stewardship land is acquired as contaminated sites in need of remediation and clean-up; thus the quality of the land is far-below the standard for usable and manageable land. Easements on stewardship lands are in good and usable condition but acquired in order to gain access to contaminated sites.

Required Supplementary Information (Unaudited) Environmental Protection Agency

Environmental Protection Agency As of September 30, 2014 (Dollars in Thousands)

3. Supplemental Combined Statement of Budgetary Resources For the Period Ending September 30, 2014

	_	EPM		FIFRA	_	LUST	S&T		STAG		OTHER	TOTAL
BUDGETARY RESOURCES												
Unobligated Balance, Brought Forward, October 1:	\$_	325,813	\$_	13,280	\$_	19,340 \$	- ' /	\$_	1,443,654	\$_	2,488,300 \$	4,454,609
Unobligated balance brought forward, October 1, as adjusted		325,813		13,280		19,340	164,222		1,443,654		2,488,300	4,454,609
Recoveries of Prior Year Unpaid Obligations		48,784		-		2,380	16,312		151,490		178,730	397,696
Other changes in unobligated balance	-	(32,755)	-	12 200	-	(4,188) 17,532	(20,005) 160,529	-	1 505 144	_	(5,282)	(62,230) 4,790,075
Unobligated balance from prior year budget authority, net Appropriations (discretionary and mandatory)		2,624,149		13,280 (2,001)		1,180,424	759,156		1,595,144 3,535,161		2,661,748 5,189,041	13,285,930
Spending authority from offsetting collections (discretionary and mandatory)		162,626		45,332		1,160,424	52,288		536		1,791,071	2,051,856
Total Budgetary Resources	\$	3,128,617	\$		\$	1,197,959 \$	971,973	\$	5,130,841	\$	9,641,860 \$	20,127,861
STATUS OF BUDGETARY RESOURCES												
Obligations incurred	\$	3,929,902	\$	26,881	\$	1,210,881 \$	1,178,210	\$	11,078,157	\$	4,311,488 \$	21,735,519
Unobligated balance, end of year:												
Apportioned		287,348		4,042		1,533	124,750		156,252		2,168,849	2,742,774
Unapportioned		53,439	_	7,496	_	1,271	22,305		60,377	_	74,674	219,562
Total unobligated balance, end of period	_	340,787		11,538	_	2,804	147,055		216,629	_	2,243,523	2,962,336
Total Status of Budgetary Resources	\$	4,270,689	\$_	38,419	\$_	1,213,685 \$	1,325,265	\$	11,294,786	\$_	6,555,011 \$	24,697,855
CHANGE IN OBLIGATED BALANCE											-	-
Unpaid Obligations												
Unpaid Obligations, Brought Forward, October 1 (gross)	\$	1,151,357	\$	2,940	\$	102,038 \$	366,469	\$	5,988,581	\$	1,478,928 \$	9,090,313
Obligations incurred		3,929,902		26,881		1,210,881	1,178,210		11,078,157		4,311,488	21,735,519
Outlays (gross)		(2,751,509)		(29,495)		(1,105,209)	(806,008)		(4,287,414)		(2,670,917)	(11,650,552)
Recoveries of prior year unpaid obligations	_	(48,784)			_	(2,380)	(16,312)		(151,490)	_	(178,730)	(397,696)
Unpaid obligations, end of year (gross)	\$	2,280,966	\$	326	\$	205,330 \$	722,359	\$	12,627,834	\$	2,940,769 \$	18,777,584
Uncollected Payments												
Uncollected customer payments from Federal Sources, brought forward, October 1	\$	(61,884)	\$	(2,940)	\$	- \$	(19,911)	\$	-	\$	(177,847) \$	(262,582)
Change in uncollected customer payments from Federal sources	_	(61,884)	_				(19,911)		=	_	(177,847)	(259,642)
Uncollected customer payments from Federal sources, end of year	\$	(123,768)	\$	(2,940)	\$	- \$	(39,822)	\$	-	\$	(355,694) \$	(522,224)
Memorandum Entries												
Obligated balance, start of year	\$	1,089,473	\$	-	\$	102,038 \$	346,558	\$	5,988,581	\$	1,301,081 \$	8,827,731
Obligated balance, end of year (net)	\$	2,157,198	\$	(2,614)	\$	205,330 \$	682,537	\$	12,627,834	\$	2,585,075 \$	18,255,360
BUDGET AUTHORITY AND OUTLAYS, NET:												
Budget authority, gross (discretionary and mandatory)	\$	2,786,775	\$	43,331	\$	1,180,427 \$	811,444	\$	3,535,697	\$	6,980,112 \$	15,337,786
Actual offsetting collections (discretionary and mandatory)		(100,743)		(41)		(3)	32,377		(536)		(1,613,223)	(1,682,169)
Change in uncollected customer payments from Federal sources		(61,884)	_	-	_	-	(19,911)		=	_	(177,847)	(259,642)
Budget authority, net (discretionary and mandatory)	\$	2,624,148	\$	43,290	\$	1,180,424 \$	823,910	\$	3,535,161	\$	5,189,042 \$	13,395,975
Outlays, gross (discretionary and mandatory)	\$	2,751,509	\$	29,495	\$	1,105,209 \$	806,008	\$	4,287,414	\$	2,670,917 \$	11,650,552
Actual offsetting collections (discretionary and mandatory)		(100,743)		(41)		(3)	32,377		(536)		(1,613,223)	(1,682,169)
Outlays, net (discretionary and mandatory)		2,650,766		29,454		1,105,206	838,385		4,286,878		1,057,694	9,968,383
Distributed offsetting receipts	_	-		-	_	<u> </u>	-		-	_	(1,173,784)	(1,173,784)
Agency outlays, net (discretionary and mandatory)	\$	2,650,766	\$	29,454	\$	1,105,206 \$	838,385	\$	4,286,878	\$	(116,090) \$	8,794,599

Environmental Protection Agency Required Supplemental Stewardship Information For the Year Ended September 30, 2014 (Dollars in Thousands)

INVESTMENT IN THE NATION'S RESEARCH AND DEVELOPMENT:

EPA's Office of Research and Development provides the crucial underpinnings for EPA decision-making. Through conducting cutting-edge science and technical analysis, ORD develops sustainable solutions to our environmental problems and employ more innovative and effective approaches to reducing environmental risks. Public and private sector institutions have long been significant contributors to our nation's environment and human health research agenda. EPA, however, is unique among scientific institutions in this country in combining research, analysis, and the integration of scientific information across the full spectrum of health and ecological issues and across the risk assessment and risk management paradigm. Research enables us to identify the most important sources of risk to human health and the environment, and by so doing, informs our priority-setting, ensures credibility for our policies, and guides our deployment of resources. It gives us the understanding, the framework, and technologies we need to detect, abate, and avoid environmental problems.

Among the Agency's highest priorities are research programs that address: the development of alternative techniques for prioritizing chemicals for further testing through computational toxicology; the environmental effects on children's health; the potential risks and effects of manufactured nanomaterials on human health and the environment; the impacts of global change and providing information to policy makers to help them adapt to a changing climate; the potential risks of unregulated contaminants in drinking water; the health effects of air pollutants such as particulate matter; the protection of the nation's ecosystems; and the provision of near-term, appropriate, affordable, reliable, tested, and effective technologies and guidance for potential threats to homeland security. EPA also supports regulatory decision-making with chemical risk assessments.

For FY 2014, the full cost of the Agency's Research and Development activities totaled over \$584M. Below is a breakout of the expenses (dollars in thousands):

	<u>FY2010</u>	FY2011	FY2012	FY2013	FY2014
Programmatic Expenses	590,790	597,558	580,278	531,901	510,911
Allocated Expenses ¹	71,958	80,730	133,637	78,189	73,622

See Section II of the PAR for more detailed information on the results of the Agency's investment in research and development.

88

¹ Allocated Expenses are calculated specifically for the Required Supplemental Stewardship Information report and do not represent the overall agency indirect cost rates.

INVESTMENT IN THE NATION'S INFRASTRUCTURE:

The Agency makes significant investments in the nation's drinking water and clean water infrastructure. The investments are the result of three programs: the Construction Grants Program which is being phased out and two State Revolving Fund (SRF) programs.

<u>Construction Grants Program</u>: During the 1970s and 1980s, the Construction Grants Program was a source of Federal funds, providing more than \$60 billion of direct grants for the construction of public wastewater treatment projects. These projects, which constituted a significant contribution to the nation's water infrastructure, included sewage treatment plants, pumping stations, and collection and intercept sewers, rehabilitation of sewer systems, and the control of combined sewer overflows. The construction grants led to the improvement of water quality in thousands of municipalities nationwide.

Congress set 1990 as the last year that funds would be appropriated for Construction Grants. Projects funded in 1990 and prior will continue until completion. After 1990, EPA shifted the focus of municipal financial assistance from grants to loans that are provided by State Revolving Funds, however, EPA continues to provide direct grant funding for the District of Columbia and territories.

<u>State Revolving Funds</u>: EPA provides capital, in the form of capitalization grants, to state revolving funds which state governments use to make loans to individuals, businesses, and governmental entities for the construction of wastewater and drinking water treatment infrastructure. When the loans are repaid to the state revolving fund, the collections are used to finance new loans for new construction projects. The capital is reused by the states and is not returned to the Federal Government.

The Agency also is appropriated funds to finance the construction of infrastructure outside the Revolving Funds programs. These are reported below as Other Infrastructure Grants.

The Agency's investments in the nation's Water Infrastructure are outlined below (dollars in thousands):

	<u>FY2010</u>	<u>FY2011</u>	<u>FY2012</u>	<u>FY2013</u>	<u>FY2014</u>
Construction Grants	18,186	35,339	14,306	6,944	1,447
Clean Water SRF	2,966,479	2,299,721	1,925,057	1,976,537	1,534,453
Drinking Water SRF	1,938,296	1,454,274	1,240,042	1,027,613	1,187,212
Other Infrastructure Grants	264,227	269,699	196,085	166,050	118,706
Allocated Expenses	631,799	548,375	777,375	524,326	516,102

See the Goal 2 – Clean and Safe Water portion in Section II of the PAR for more detailed information on the results of the Agency's investment in infrastructure.

HUMAN CAPITAL

Agencies are required to report expenses incurred to train the public with the intent of increasing or maintaining the nation's economic productive capacity. Training, public awareness, and research fellowships are components of many of the Agency's programs and are effective in achieving the Agency's mission of protecting public health and the environment, but the focus is on enhancing the nation's environmental, not economic, capacity.

The Agency's expenses related to investments in the Human Capital are outlined below (dollars in thousands):

	FY2010	<u>FY2011</u>	<u>FY2012</u>	FY2013	FY2014
Training and Awareness Grants	25,714	23,386	21,233	20,769	23,255
Fellowships	6,905	9,538	10,514	11,157	8,082
Allocated Expenses	3,973	4,448	7,311	4,118	4,226

SECTION III OTHER ACCOMPANYING INFORMATION

SCHEDULE OF SPENDING

(unaudited)

The Schedule of Spending (SOS) presents an overview of how and where EPA is spending money. The SOS that follows reflects total budgetary resources available to the Agency, gross outlays, and fiscal year-to-date total obligations for the Agency.

What Money is Available to Spend represents the authority that EPA was given to spend by law and the status of that authority. In this section:

- Total Resources represents amounts approved for spending by law.
- Less Amount Not Agreed to be Spent represents amounts that EPA was allowed to spend but did not take actions to spend.
- Less Amount Not Available to be Spent represents the amount of total budgetary resources that were not approved for spending.
- Total Amounts Agreed to be Spent represents the amount of spending actions taken by EPA for the fiscal year. This represents contracts, orders and other legally binding obligations of the federal government to pay for goods and services when received.

How was the Money Spent identifies the major categories for which EPA made payments during the year. In this section:

- Total Spending represents the sum of all payments EPA made during each year against Amounts
 Agreed to be Spent. Balances include payments made to liquidate Amounts Agreed To be Spent
 originating in both the current as well as from prior fiscal years.
- Amounts Remaining to be Spent represents the difference between Total Spending versus Amounts
 Agreed to be Spent. Since payments can relate to spending activity initiated in the current and prior
 years, it is not unusual for total payments in a fiscal year to exceed the amount of the new spending
 actions originated that year, that are reported under Amounts Agreed to be Spent. When this
 condition occurs, negative amounts will be displayed as the balance of Amounts Remaining to be
 Spent.

Environmental Protection Agency FY 2014 Schedule of Spending For the Periods Ending September 30, 2014 and 2013 (Restated) (Dollars in Thousands)

Total Resources \$ 14,638,896 \$ 13,296,562 Less: Amount Not Available to be Spent 894,141 3,008,628 Less: Amount Not Available to be Spent 2,068,195 19,7815 Total Amount Agreed to be Spent 5 11,676,560 5 10,000,120 How was the Money Spent 322,990 381,548 Contracts \$ 197,993 \$ 213,753 Grants 322,990 381,548 Payroll 448,930 491,748 Rent, Communications and Utilities 4,701 5,918 Structures and Equipment 13,002 10,604 Travel 3,340,21 \$ 372,225 Grants 3,340,21 4,252,790 Payroll 2,313,43 4,425,279 Payroll 2,314,33 4,425,279 Grants 3,340,21 3,872,25 Grants 3,412 4,425,279 Payroll 2,314,33 4,425,279 Rent, Communications and Utilities 3,632 5,112,732 5,180,472 Financial Transfers 1,000,000 2,002		i iiousuiiu.	=		2012
Ess: Amount Not Ayailable to be Spent 2,088,195 197,815 Total Amount Agreed to be Spent 2,088,195 197,815 Total Amount Agreed to be Spent Total Amount Agreed Total Agreed Tota	What Money is Available to Spend?		2014		2013
Residence of the Sept (and the Sept		\$		\$	
Total Amount Agreed to be Spent Flow was the Money Spent? Flow was the Money Spent was t					
Contracts					
Clan Air Contracts \$ 197,993 \$ 213,758 Grants 322,990 381,548 Payroll 448,930 491,748 Rent, Communications and Utilities 4,701 5,918 Structures and Equipment 13,002 12,674 Travel 9 98,092 \$ 1,109,549 Contracts \$ 354,021 \$ 372,225 Grant 4,231,201 4,252,790 Payroll 523,143 544,225 Grants 4,231,201 4,252,790 Payroll 3,412 4,252,790 Payroll 3,412 4,122 Structures and Equipment 3,422 4,122 Travel 3,987 5,186,474 Insurance 100 5,117,732 \$ 5,180,474 Entracts 5,117,732 \$ 5,180,474 Financial Transfers 1,000,000 - Grants 5,04,321 582,122 Payroll 74,351 733,652 Rent, Communications and Utilities 2,53 5,049 <		\$	11,676,560	\$	10,090,120
Contracts \$ 197,993 \$ 131,759 Grants 322,900 381,548 Payroll 448,930 491,748 Rent, Communications and Utilities 4,701 5,988 Structures and Equipment 13,000 12,678 Travel \$ 98,090 \$ 1,000 Contracts \$ 354,021 \$ 372,225 Grants 4,231,201 4,252,209 Payroll 5,23,43 5,422 Rent, Communications and Utilities 1,864 1,892 Structures and Equipment 3,412 4,912 Travel 3,987 5,035 Insurance 104 1,912 Ender Setstration 2,009,856 \$ 1,242,423 Ender Setstration 5,009,856 \$ 2,142,423 Financial Transfers 1,000,000 - Financial Transfers 2,009,856 \$ 2,142,423 Financial Transfers 1,000,000 - Financial Transfers 1,000,000 - Financial Transfers 1,000,000 - <					
Grants 322,990 381,548 Payorl 448,930 491,748 Rent, Communications and Utilities 4,701 5,918 Structures and Equipment 13,002 3,902 Travel 2,989,092 \$ 1,105,43 Commonities 3,902 \$ 1,105,43 Commonities 3,840,21 \$ 372,225 Grants 4,231,201 4,252,790 Payorll 3,812 4,825,790 Rent, Communications and Utilities 1,864 1,889 Structures and Equipment 3,412 4,192 Travel 3,987 5,035 Insurance 1,04 1,115 Contracts \$ 2,009,856 \$ 2,142,423 Financial Transfers 1,000 - 1 Grants 3,452 5,2142,423 Fayorll 724,551 73,662 Rent, Communications and Utilities 2,657 2,767 Structures and Equipment 9,356 9,492 1,893 Grants 6,0255 6,893 1,893					
Payroll 448,930 4,91,78 Rent, Communications and Utilities 4,701 5,98 Structures and Equipment 13,02 12,674 Travel 1,476 3,90 \$ 890,92 \$ 1,005,43 1,005,43 Contracts \$ 354,021 \$ 372,225 Grants 4,233,201 4,222,70 Payroll 523,143 544,225 Rent, Communications and Utilities 1,864 1,892 Structures and Equipment 3,987 5,035 Insurance 104 115 Travel 3,987 5,180,474 Insurance 1,000,000 - Grants 3,63,231 73,552 Grants 2,009,856 2,142,423 Financial Transfers 1,000,000 - Grants 3,63,231 733,652 Grants 2,517,732 7,8767 Structures and Equipment 9,456 9,632 Travel 8,000,000 - 1,766 Travel		Ş		Ş	
Rent, Communications and Utilities 4,701 5,981 Structures and Equipment 13,002 3,002 Travel 2,989,092 \$ 1,105,543 Company 8,989,092 \$ 1,105,543 Commany 3,902 \$ 3,102,525 Grants \$ 3,54,021 \$ 2,227,200 Grants \$ 2,31,201 \$ 2,227,200 Rent, Communications and Utilities 1,864 1,892 Structures and Equipment 3,412 4,212 Travel 3,517,732 5,035 Insurance 1,004 1,012 Travel 3,602 5,117,422 Insurance \$ 2,009,856 \$ 2,124,232 Grants \$ 2,609,856 \$ 2,124,232 Financial Transfers 1,000 - Grants \$ 2,657 2,767 Structures and Equipment 9,463 9,142,243 Travel 8,504 8,153,60 Insurance \$ 1,404 9,149 Grants \$ 6,255 9,882 Payroll					
Structures and Equipment 13,000 12,676 3,900 Travel 6,989,000 \$ 1,105,648 3,900 Contracts \$ 354,012 \$ 372,225 \$ 354,021 \$ 372,225 \$ 354,021 \$ 2,227,200 \$ 32,225	•				
Travel 1.476 3.902 3.902 Clean & Safe Water Contracts \$ 354,021 \$ 372,225 Gants 4.231,201 4,252,790 Payroll 5.34,321 4,282,790 Rent, Communications and Utilities 1,864 1,892 Structures and Equipment 3,412 4,192 Travel 3,432 5,002 Insurance 10 10 Insurance 10 10 Contracts \$ 2,009,856 \$ 2,142,423 Financial Transfers 1,000,000 - Grants 5,6321 582,112 Grants 5,6321 582,122 Rent, Communications and Utilities 2,517 7,767 Structures and Equipment 9,456 9,497 Travel 8,968 11,636 Insurance 12,324 15,611 Grants 5,025 5,882 Grants 5,025 5,882 Payroll 5,025 5,882 Fayroll 5,025<					
Clean & Safe Water \$ 354,021 \$ 372,225 Contracts \$ 354,021 \$ 372,225 Grants 4,231,201 4,252,790 Payoil 523,143 544,225 Rent, Communications and Utilities 1,864 1,892 Structures and Equipment 3,987 5,035 Insurance 3,987 5,035 Insurance 5,117,732 5,180,474 Exercise Memorian Restoration Contracts 2,009,855 \$ 2,142,423 Financial Transfers 1,000,000 - Grants 1,000,000 - Grants 2,657 2,767 Structures and Equipment 9,456 9,694 Travel 9,456 9,694 Insurance 11,341 15,611 Grants 60,255 6,882 Grants 60,255 6,882 Grants 60,255 6,882 Grants 60,255 6,882 Grants 1,254 2,517 <t< td=""><td></td><td></td><td></td><td></td><td></td></t<>					
Clean & Safe Water Contracts \$ 354,021 \$ 372,225 Grants 4,231,201 4,252,790 Payroll 523,143 564,225 Rent, Communications and Utilities 1,864 1,892 Structures and Equipment 3,987 5,035 Insurance 104 115 Insurance 104 115 Contracts \$ 2,009,856 \$ 2,142,423 Financial Transfers 1,000,000 - Grants 546,321 582,121 Payroll 724,351 733,652 Rent, Communications and Utilities 2,2657 2,767 Structures and Equipment 9,456 9,694 Travel 8,968 11,636 Insurance 12,341 15,611 Insurance 6,255 5,882 Grants 60,255 5,882 Grants 60,255 5,882 Payroll 506,393 508,493 Rent, Communications and Utilities 1,786 1,99 Structures a	Travel				
Contracts \$ 354,021 \$ 372,225 Grants 4,231,201 4,252,790 Payoll 523,143 544,225 Rent, Communications and Utilities 1,864 1,892 Structures and Equipment 3,412 4,192 Travel 3,987 5,035 Insurance 104 115 Contracts \$ 2,009,856 \$ 2,142,423 Financial Transfers 1,000,000 - Financial Transfers 1,000,000 - Grants 5,64,521 582,121 Payorll 724,351 733,652 Rent, Communications and Utilities 2,657 2,767 Structures and Equipment 9,456 9,456 9,694 Travel 8,968 11,631 15,611 Travel 9,456 9,456 9,904 Healthy Communities & Ecosystem 4,231,204 1,900 Contracts \$ 14,564 \$ 149,325 Grants \$ 60,255 5,882 Grants \$ 7,767 1,767		\$	989,092	\$	1,109,543
Grants 4,231,201 4,252,798 Payoll 523,143 504,225 Rent, Communications and Utilities 1,864 1,892 Structures and Equipment 3,412 4,192 Travel 3,987 5,035 Insurance 104 1,115 Contracts \$ 2,009,856 \$ 2,142,423 Financial Transfers 1,000,000 - Grants 2,652 2,767 Grants 2,657 2,767 Structures and Equipment 9,456 9,694 Financial Transfers 2,657 2,767 Structures and Equipment 9,456 9,694 Travel 8,968 11,631 Insurance 12,341 15,611 Grants 60,255 65,822 Grants 5 14,564 9,495 Grants 60,255 65,822 Grants 5 14,564 1,900 Structures and Equipment 1,254 2,517 Travel 3,124	Clean & Safe Water				
Payroll 523,143 544,225 Rent, Communications and Utilities 1,864 1,892 Structures and Equipment 3,412 4,192 Travel 3,987 5,035 Insurance 5,117,732 5,180,474 End Preservation & Restoration 5,117,323 5,180,474 Contracts 5,009,856 5,2142,428 Financial Transfers 1,000,000 - Grants 46,321 582,121 Payroll 744,351 73,652 Rent, Communications and Utilities 2,657 2,767 Structures and Equipment 9,456 9,694 Insurance 12,341 15,611 Insurance 12,341 15,611 Contracts 60,255 65,882 Payroll 506,930 508,932 Payroll 506,930 508,932 Rent, Communications and Utilities 1,254 3,749 Structures and Equipment 1,254 3,749 Travel 5,74,98 3,235 <t< td=""><td>Contracts</td><td>\$</td><td>354,021</td><td>\$</td><td>372,225</td></t<>	Contracts	\$	354,021	\$	372,225
Rent, Communications and Utilities 1,864 1,892 Structures and Equipment 3,412 4,192 Travel 3,987 5,035 Insurance 104 115 Embedding 5,117,732 \$ 5,180,474 Embedding \$ 2,009,856 \$ 2,142,423 Financial Transfers 1,000,000 - 6 Grants \$ 2,657 2,767 Structures and Equipment 9,456 9,694 Travel 8,968 11,631 Insurance 12,341 15,611 Insurance 1,434 15,611 Fealthy Communities & Ecosystems \$ 144,564 \$ 149,325 Corrants \$ 60,255 65,882 Payroll \$ 50,693 508,493 Rent, Communications and Utilities 1,786 1,900 Structures and Equipment 1,254 2,517 Travel 3,124 3,749 Insurance 2 2 Compliance & Environmental Stewardship 3,499 32,356 Grant	Grants		4,231,201		4,252,790
Structures and Equipment 3,412 4,192 Travel 3,987 5,035 Insurance 104 115 contracts 5,117,732 \$ 5,80,474 Contracts \$ 2,009,856 \$ 2,142,423 Financial Transfers 1,000,000 - Grants \$ 66,321 \$ 82,121 Payorll 72,4351 73,652 Rent, Communications and Utilities 2,657 2,767 Structures and Equipment 9,456 9,694 Tavel 8,968 11,631 Insurance 12,341 15,611 Insurance 4,931,950 \$ 3,479,904 Healthy Communities & Ecosystems Contracts \$ 144,564 \$ 149,325 Grants 60,255 65,882 Grants 60,255 65,882 Payoril 5,176 1,900 Structures and Equipment 1,254 2,517 Travel 3,124 3,749 Insurance 2 9 <	Pa yro I I		523,143		544,225
Travel 3,987 5,035 Insurance 104 115 1,000 115 115 Land Preservation & Restoration \$ 2,009,856 \$ 2,142,423 Contracts 1,000,000 - Grants 546,321 582,121 Payroll 724,351 733,652 Rent, Communications and Utilities 2,657 2,767 Structures and Equipment 9,456 9,694 Travel 8,968 11,631 Insurance 12,341 15,611 Insurance 60,255 65,882 Grants 60,255 65,882 Payroll 506,930 508,493 Rent, Communications and Utilities 1,786 1,900 Structures and Equipment 1,254 2,517 Travel 3,124 3,749 Insurance 2,312 3,749 Compliance & Environmental Stewardship 3,124 3,749 Contracts \$ 94,292 \$ 100,268 Grants 30,499	Rent, Communications and Utilities		1,864		1,892
Table	Structures and Equipment		3,412		4,192
S 5,117,732 \$ 5,180,474 Land Preservation & Restoration Contracts \$ 2,009,856 \$ 2,142,423 Financial Transfers 1,000,000 - Grants 546,321 582,121 Payroll 724,351 733,652 Rent, Communications and Utilities 2,657 2,767 Structures and Equipment 9,456 9,694 Travel 8,968 11,636 Insurance 12,341 15,611 Exercise Secondary \$ 144,564 \$ 149,325 Grants 60,255 65,882 Payroll 506,930 508,493 Rent, Communications and Utilities 1,786 1,900 Structures and Equipment 1,254 2,517 Travel 3,124 3,749 Insurance \$ 94,292 \$ 731,894 Contracts \$ 94,292 \$ 100,268 Grants 30,499 32,356 Payroll 615,615 663,765 Rent, Communications and Utilities 1,789	Travel		3,987		5,035
Contracts \$ 2,009,856 \$ 2,142,423 Financial Transfers 1,000,000	Insurance		104		
Contracts \$ 2,009,856 \$ 2,142,423 Financial Transfers 1,000,000 - Grants 546,321 582,121 Payroll 724,351 733,652 Rent, Communications and Utilities 2,657 2,767 Structures and Equipment 9,456 9,694 Travel 8,968 11,636 Insurance 12,341 15,611 Contracts \$ 144,564 \$ 149,325 Grants 60,255 65,882 Payroll 506,930 508,493 Rent, Communications and Utilities 1,786 1,900 Structures and Equipment 1,254 2,517 Tavel 3,124 3,749 Insurance 20 28 § 717,933 \$ 731,894 Compliance & Environmental Stewardship 30,499 32,356 Grants 94,292 \$ 100,268 Grants 30,499 32,356 Payroll 615,615 663,765 Payroll 615,615 663,765		\$	5,117,732	\$	5,180,474
Financial Transfers 1,000,000 - Grants 546,321 582,121 Payroll 724,351 733,652 Rent, Communications and Utilities 2,657 2,767 Structures and Equipment 9,456 9,694 Travel 8,968 11,636 Insurance 12,341 15,611 Contracts \$ 144,564 \$ 149,325 Grants 60,255 65,882 Payroll 506,930 508,493 Rent, Communications and Utilities 1,786 1,900 Structures and Equipment 1,254 2,517 Travel 3,124 3,749 Insurance 2,0 28 § 717,933 \$ 731,894 Compliance & Environmental Stewardship \$ 94,292 \$ 100,268 Grants 30,499 32,356 Payroll 615,615 663,765 Payroll 615,615 663,765 Rent, Communications and Utilities 1,789 1,898 Structures and Equipment 1,	Land Preservation & Restoration				
Financial Transfers 1,000,000 - Grants 546,321 582,121 Payroll 724,351 733,652 Rent, Communications and Utilities 2,657 2,767 Structures and Equipment 9,456 9,694 Travel 8,968 11,636 Insurance 12,341 15,611 Contracts \$ 144,564 \$ 149,325 Grants 60,255 65,882 Payroll 506,930 508,493 Rent, Communications and Utilities 1,786 1,900 Structures and Equipment 1,254 2,517 Travel 3,124 3,749 Insurance 2,0 28 § 717,933 \$ 731,894 Compliance & Environmental Stewardship \$ 94,292 \$ 100,268 Grants 30,499 32,356 Payroll 615,615 663,765 Payroll 615,615 663,765 Rent, Communications and Utilities 1,789 1,898 Structures and Equipment 1,	Contracts	\$	2,009,856	\$	2,142,423
Grants 546,321 582,121 Payroll 724,351 733,652 Rent, Communications and Utilities 2,657 2,767 Structures and Equipment 9,456 9,694 Travel 8,968 11,636 Insurance 12,341 15,611 Evaluation \$ 4,313,950 \$ 3,497,904 Healthy Communities & Ecosystems \$ 144,564 \$ 149,325 Grants 60,255 65,882 Payroll 506,930 508,493 Rent, Communications and Utilities 1,786 1,900 Structures and Equipment 1,254 2,517 Travel 3,124 3,749 Insurance 20 28 Compliance & Environmental Stewardship \$ 94,292 \$ 100,268 Grants 30,499 32,356 Payroll 615,615 663,765 Payroll 615,615 663,765 Rent, Communications and Utilities 1,789 1,888 Structures and Equipment 1,755 1,782 <t< td=""><td>Financial Transfers</td><td></td><td></td><td></td><td>-</td></t<>	Financial Transfers				-
Payroll 724,351 733,652 Rent, Communications and Utilities 2,657 2,767 Structures and Equipment 9,456 9,694 Travel 8,968 11,636 Insurance 12,341 15,611 Contracts \$ 144,564 \$ 149,325 Grants 60,255 65,882 Payroll 506,930 508,493 Rent, Communications and Utilities 1,786 1,900 Structures and Equipment 1,254 2,517 Travel 3,124 3,749 Insurance 20 28 Compliance & Environmental Stewardship \$ 94,292 \$ 100,268 Grants 30,499 32,356 Payroll 615,615 663,765 Rent, Communications and Utilities 1,789 1,898 Structures and Equipment 1,755 1,782 Travel 3,424 5,069 Rent, Communications and Utilities 1,789 1,898 Structures and Equipment 1,755 1,782	Grants		546,321		582,121
Rent, Communications and Utilities 2,657 2,767 Structures and Equipment 9,456 9,694 Travel 8,968 11,636 Insurance 12,341 15,611 \$ 4,313,950 \$ 3,497,904 Healthy Communities & Ecosystems Contracts \$ 144,564 \$ 149,325 Grants 60,255 65,882 Payroll 506,930 508,493 Rent, Communications and Utilities 1,786 1,900 Structures and Equipment 1,254 2,517 Travel 3,124 3,749 Insurance 7 20 28 Grants 30,499 32,356 Grants 30,499 32,356 Payroll 615,615 663,765 Rent, Communications and Utilities 1,789 1,898 Structures and Equipment 1,789 1,898 Travel 3,424 5,069 Insurance 3,424 5,069 Farable 3,424 5,069	Payroll				733,652
Structures and Equipment 9,456 9,694 Travel 8,968 11,636 Insurance 12,341 15,611 Pack 4,313,950 \$ 3,497,904 Healthy Communities & Ecosystems Contracts \$ 144,564 \$ 149,325 Grants 60,255 65,882 Payroll 506,930 508,493 Rent, Communications and Utilities 1,786 1,900 Structures and Equipment 1,254 2,517 Travel 3,124 3,748 Insurance 20 28 § 717,933 \$ 731,894 Contracts 94,292 \$ 100,268 Grants 30,499 32,356 Payroll 615,615 663,765 Rent, Communications and Utilities 1,789 1,898 Structures and Equipment 1,755 1,782 Travel 3,424 5,069 Insurance 677 800 Insurance 748,051 805,938 Total	Rent, Communications and Utilities				
1,341 15,611 1,341 1,5611 1,341 1,5611 1,341 1,341 1,5611 1,341			9,456		9,694
Sactification Sactificatio	Travel		8,968		11,636
Part	Insurance		12,341		15,611
Part		\$	4,313,950	\$	3,497,904
Contracts \$ 144,564 \$ 149,325 Grants 60,255 65,882 Payroll 506,930 508,493 Rent, Communications and Utilities 1,786 1,900 Structures and Equipment 1,254 2,517 Travel 3,124 3,749 Insurance 20 28 \$ 717,933 \$ 731,894 Contracts \$ 94,292 \$ 100,268 Grants 30,499 32,356 Payroll 615,615 663,765 Rent, Communications and Utilities 1,789 1,898 Structures and Equipment 1,755 1,782 Travel 3,424 5,069 Insurance 677 800 Insurance 748,051 \$ 805,938 Total Spending \$ 11,886,758 \$ 11,325,753 Amounts Remianing to be Spent (210,198) (1,235,633)	Healthy Communities & Ecosystems				
Grants 60,255 65,882 Payroll 506,930 508,493 Rent, Communications and Utilities 1,786 1,900 Structures and Equipment 1,254 2,517 Travel 3,124 3,749 Insurance 20 28 \$ 717,933 \$ 731,894 Compliance & Environmental Stewardship \$ 94,292 \$ 100,268 Grants 30,499 32,356 Payroll 615,615 663,765 Rent, Communications and Utilities 1,789 1,898 Structures and Equipment 1,755 1,782 Travel 3,424 5,069 Insurance 677 800 \$ 748,051 \$ 805,938 Amounts Remianing to be Spent (210,198) (1,235,633)		Ś	144.564	Ś	149.325
Payroll 506,930 508,493 Rent, Communications and Utilities 1,786 1,900 Structures and Equipment 1,254 2,517 Travel 3,124 3,749 Insurance 20 28 \$ 717,933 \$ 731,894 Compliance & Environmental Stewardship 8 94,292 \$ 100,268 Grants 30,499 32,356 Payroll 615,615 663,765 Rent, Communications and Utilities 1,789 1,898 Structures and Equipment 1,755 1,782 Travel 3,424 5,069 Insurance 6777 800 \$ 748,051 \$ 805,938 Total Spending \$ 11,886,758 \$ 11,325,753 Amounts Remianing to be Spent (210,198) (1,235,633)		•		•	
Rent, Communications and Utilities 1,786 1,900 Structures and Equipment 1,254 2,517 Travel 3,124 3,749 Insurance 20 28 \$ 717,933 \$ 731,894 Compliance & Environmental Stewardship Contracts \$ 94,292 \$ 100,268 Grants 30,499 32,356 Payroll 615,615 663,765 Rent, Communications and Utilities 1,789 1,898 Structures and Equipment 1,755 1,782 Travel 3,424 5,069 Insurance 677 800 \$ 748,051 \$ 805,938 Total Spending \$ 11,886,758 \$ 11,325,753 Amounts Remianing to be Spent (210,198) (1,235,633)	Payroll				
Structures and Equipment 1,254 2,517 Travel 3,124 3,749 Insurance 20 28 \$ 717,933 \$ 731,894 Compliance & Environmental Stewardship Contracts \$ 94,292 \$ 100,268 Grants 30,499 32,356 Payroll 615,615 663,765 Rent, Communications and Utilities 1,789 1,898 Structures and Equipment 1,755 1,782 Travel 3,424 5,069 Insurance 677 800 Insurance 677 800 Total Spending \$ 11,886,758 \$ 11,325,753 Amounts Remianing to be Spent (210,198) (1,235,633)	•				
Travel 3,124 3,749 Insurance 20 28 \$ 717,933 \$ 731,894 Compliance & Environmental Stewardship Contracts \$ 94,292 \$ 100,268 Grants 30,499 32,356 Payroll 615,615 663,765 Rent, Communications and Utilities 1,789 1,898 Structures and Equipment 1,755 1,782 Travel 3,424 5,069 Insurance 677 800 \$ 748,051 \$ 805,938 Total Spending \$ 11,886,758 \$ 11,325,753 Amounts Remianing to be Spent (210,198) (1,235,633)					
State					
Compliance & Environmental Stewardship Contracts \$ 94,292 \$ 100,268 Grants 30,499 32,356 Payroll 615,615 663,765 Rent, Communications and Utilities 1,789 1,898 Structures and Equipment 1,755 1,782 Travel 3,424 5,069 Insurance 677 800 \$ 748,051 \$ 805,938 Total Spending \$ 11,886,758 \$ 11,325,753 Amounts Remianing to be Spent (210,198) (1,235,633)	Insurance				
Compliance & Environmental Stewardship Contracts \$ 94,292 \$ 100,268 Grants 30,499 32,356 Payroll 615,615 663,765 Rent, Communications and Utilities 1,789 1,898 Structures and Equipment 1,755 1,782 Travel 3,424 5,069 Insurance 677 800 \$ 748,051 \$ 805,938 Total Spending \$ 11,886,758 \$ 11,325,753 Amounts Remianing to be Spent (210,198) (1,235,633)		\$	717,933	\$	731,894
Contracts \$ 94,292 \$ 100,268 Grants 30,499 32,356 Payroll 615,615 663,765 Rent, Communications and Utilities 1,789 1,898 Structures and Equipment 1,755 1,782 Travel 3,424 5,069 Insurance 677 800 \$ 748,051 \$ 805,938 Total Spending \$ 11,886,758 \$ 11,325,753 Amounts Remianing to be Spent (210,198) (1,235,633)	Compliance & Environmental Stewardship		· · · · · · · · · · · · · · · · · · ·		
Grants 30,499 32,356 Payroll 615,615 663,765 Rent, Communications and Utilities 1,789 1,898 Structures and Equipment 1,755 1,782 Travel 3,424 5,069 Insurance 677 800 \$ 748,051 \$ 805,938 Total Spending \$ 11,886,758 \$ 11,325,753 Amounts Remianing to be Spent (210,198) (1,235,633)		Ś	94.292	Ś	100.268
Payroll 615,615 663,765 Rent, Communications and Utilities 1,789 1,898 Structures and Equipment 1,755 1,782 Travel 3,424 5,069 Insurance 677 800 \$ 748,051 \$ 805,938 Total Spending \$ 11,886,758 \$ 11,325,753 Amounts Remianing to be Spent (210,198) (1,235,633)		*		*	
Rent, Communications and Utilities 1,789 1,898 Structures and Equipment 1,755 1,782 Travel 3,424 5,069 Insurance 677 800 \$ 748,051 \$ 805,938 Total Spending \$ 11,886,758 \$ 11,325,753 Amounts Remianing to be Spent (210,198) (1,235,633)					
Structures and Equipment 1,755 1,782 Travel 3,424 5,069 Insurance 677 800 \$ 748,051 \$ 805,938 Total Spending \$ 11,886,758 \$ 11,325,753 Amounts Remianing to be Spent (210,198) (1,235,633)					
Travel 3,424 5,069 Insurance 677 800 \$ 748,051 \$ 805,938 Total Spending \$ 11,886,758 \$ 11,325,753 Amounts Remianing to be Spent (210,198) (1,235,633)					
Insurance 677 800 \$ 748,051 \$ 805,938 Total Spending \$ 11,886,758 \$ 11,325,753 Amounts Remianing to be Spent (210,198) (1,235,633)					
\$ 748,051 \$ 805,938 Total Spending \$ 11,886,758 \$ 11,325,753 Amounts Remianing to be Spent (210,198) (1,235,633)					
Total Spending \$ 11,886,758 \$ 11,325,753 Amounts Remianing to be Spent (210,198) (1,235,633)		\$		\$	
Amounts Remianing to be Spent (210,198) (1,235,633)			-,	-	
<u></u>	-	\$	11,886,758	\$	11,325,753
Total Amounts Agreed to be Spent \$ 11,676,560 \$ 10,090,120					
	Total Amounts Agreed to be Spent	\$	11,676,560	\$	10,090,120

MANAGEMENT INTEGRITY AND CHALLENGES

Overview of the EPA's Efforts

Management challenges and integrity weaknesses represent vulnerabilities in program operations that may impair EPA's ability to achieve its mission and threaten the agency's safeguards against fraud, waste, abuse and mismanagement. These areas are identified through internal agency reviews and independent reviews by EPA's external evaluators, such as OMB, the U.S. Government Accountability Office (GAO), and the EPA's OIG. This section of the AFR discusses in detail two components related to challenges and weaknesses: 1) key management challenges identified by the EPA's OIG, followed by the Agency's response and 2) a brief discussion of the EPA's progress in addressing its FY 2014 management integrity weaknesses.

Under the FMFIA, all federal agencies must provide reasonable assurance that policies, procedures and guidance are adequate to support the achievement of their intended mission, goals and objectives. (See Section I, "Management Discussion and Analysis," for the Administrator's assurance statement.) Agencies also must report any material weaknesses identified through internal and/or external reviews and their strategies to remedy the problems. Material weaknesses are vulnerabilities that could significantly impair or threaten fulfillment of the Agency's programs or mission. In FY 2014, one new material weakness was identified by the OIG. (See following subsection for a discussion of new, existing and corrected weaknesses and significant deficiencies.)

The Agency's senior managers remain committed to maintaining effective and efficient internal controls to ensure that program activities are carried out in accordance with applicable laws and sound management policy. Agency leaders meet periodically to review and discuss EPA's progress in addressing issues raised by the OIG and other external evaluators, as well as progress in addressing current weaknesses and emerging issues. The Agency will continue to address its remaining weaknesses and report on its progress.

2014 KEY MANAGEMENT CHALLENGES

Office of Inspector General-Identified Key Management Challenges

The Reports Consolidation Act of 2000 requires the OIG to report on the Agency's most serious management and performance challenges, known as the key management challenges. Management challenges represent vulnerabilities in program operations and their susceptibility to fraud, waste, abuse or mismanagement. For FY 2014, the OIG identified six challenges. The table below includes issues the OIG identified as key management challenges facing the EPA, the years in which the OIG identified the challenge, and the relationship of the challenge to the agency's goals in its strategic plan (http://epa.gov/planandbudget/strategicplan.html).

OIG-identified key management challenges for the EPA	FY 2012	FY 2013	FY 2014	EPA strategic goal
Oversight of Delegations to States: Due to differences between state and federal policies, interpretation, strategies and priorities, the EPA needs to more consistently and effectively oversee its delegation of programs to the states, assuring that delegated programs are achieving their intended goals.	•	•	•	Cross- Goal
Safe Reuse of Contaminated Sites: The EPA's duty is to ensure that reused contaminated sites are safe for humans and the environment. The EPA must strengthen oversight of the long-term safety of sites, particularly within a regulatory structure in which non-EPA parties have key responsibilities, site risks change over time, and all sources of contamination may not be removed.	•	•	•	Goal 3
Enhancing Information Technology Security to Combat Cyber Threats (formerly Limited Capability to Respond to Cyber Security Attacks): The EPA has a limited capacity to effectively respond to external network threats. Although the agency has deployed new tools to improve its architecture, these tools raise new security challenges. The EPA has reported that over 5,000 servers and user workstations may have been compromised from recent cyber security attacks.	•	•	•	Cross- Goal
EPA's Framework for Assessing and Managing Chemical Risks: The EPA's effectiveness in assessing and managing chemical risks is limited by its authority to regulate chemicals under the Toxic Substances Control Act. Chemicals manufactured before 1976 were not required to develop and produce data on toxicity and exposure, which are needed to properly and fully assess potential risks.	•	•	•	Goal 4 Goal 5
Workforce Planning / Workload Analysis: The EPA's human capital is of concern in part due to requirements released under the President's Management Agenda. The OIG identified significant concerns with the EPA's management of human capital. The EPA has not developed analytical methods or collected data needed to measure its workload and the corresponding workforce levels necessary to carry out that workload.		•	•	Cross- Goal
Abuse in Time and Attendance, Computer Usage, and Real Property Management: Recent events and activities indicate a possible "culture of complacency" among some supervisors at the EPA regarding time and attendance controls, employee computer usage, and real property management. As stewards of taxpayer dollars, EPA managers must emphasize and reemphasize the importance of compliance and ethical conduct throughout the agency and ensure it is embraced at every level of the organization			•	Cross- goal

AUDIT OF EPA'S FISCAL YEARS 2014 AND 2013 (RESTATED) CONSOLIDATED FINANANCIAL STATEMENTS





OFFICE OF INSPECTOR GENERAL

Financial Management

Audit of EPA's Fiscal Years 2014 and 2013 (Restated) Consolidated Financial Statements

Report No. 15-1-0021

November 17, 2014



Abbreviations

AWBERC Andrew W. Breidenbach Environmental Research Center

B&F Building and Facilities CCTV Closed Circuit Television

CERCLA Comprehensive Environmental Response, Compensation and Liability Act

CFC Cincinnati Finance Center DOJ Department of Justice

EPA U.S. Environmental Protection Agency

FFMIA Federal Financial Management Improvement Act of 1996

FMFIA Federal Managers' Financial Integrity Act of 1982 IRMD Information Resources Management Division

IT Information Technology LVFC Las Vegas Finance Center

NIST National Institute of Standards and Technology

OARM Office of Administration and Resources Management

OCFO Office of the Chief Financial Officer

OIG Office of Inspector General

OMB Office of Management and Budget PP&E Property, Plant and Equipment RAS Reporting and Analysis Staff

RSSI Required Supplementary Stewardship Information

RTP Research Triangle Park S&T Science and Technology

SFFAS Statement of Federal Financial Accounting Standards

SP Special Publication

WFC Washington Finance Center

Are you aware of fraud, waste or abuse in an EPA program?

EPA Inspector General Hotline

1200 Pennsylvania Avenue, NW (2431T) Washington, DC 20460 (888) 546-8740

(202) 566-2599 (fax) OIG_Hotline@epa.gov

More information at www.epa.gov/oig/hotline.html.

EPA Office of Inspector General

1200 Pennsylvania Avenue, NW (2410T) Washington, DC 20460

(202) 566-2391 www.epa.gov/oig

Subscribe to our <u>Email Updates</u>
Follow us on Twitter <u>@EPAoig</u>
Send us your Project Suggestions

U.S. Environmental Protection Agency Office of Inspector General

At a Glance

Why We Did This Review

We performed this audit in accordance with the Government Management Reform Act, which requires the U.S. Environmental Protection Agency (EPA) to prepare, and the Office of Inspector General to audit, the agency's financial statements each year. Our primary objectives were to determine whether:

- EPA's consolidated financial statements were fairly stated in all material respects.
- EPA's internal controls over financial reporting were in place.
- EPA management complied with applicable laws and regulations.

The requirement for audited financial statements was enacted to help bring about improvements in agencies' financial management practices, systems and controls so that timely, reliable information is available for managing federal programs.

This report addresses the following EPA goal or cross-agency strategy:

 Embracing EPA as a highperforming organization.

Send all inquiries to our public affairs office at (202) 566-2391 or visit www.epa.gov/oig.

The full report is at: www.epa.gov/oig/reports/2014/ 20141117-15-1-0021.pdf

Audit of EPA's Fiscal Years 2014 and 2013 (Restated) Consolidated Financial Statements

Financial Statements Receive an Unmodified Opinion

We rendered an unmodified opinion on the EPA's consolidated financial statements for fiscal 2014 and 2013 (restated), meaning that they were fairly presented and free of material misstatement.

We found the EPA's financial statements to be fairly presented and free of material misstatement.

Internal Control Material Weakness and Significant Deficiencies Noted

We noted the following material weakness:

 Software costs were not capitalized, leading to the fiscal 2013 financial statements needing to be restated.

We noted the following significant deficiencies:

- Lab renovation costs were not capitalized.
- Controls over accountable personnel inventory process need improving.
- The property management and accounting systems do not reconcile.
- The Cincinnati Finance Center should clear suspense transactions timely.
- A fiscal 2013 collection was recorded to an incorrect fund.
- Originating offices did not timely forward accounts receivable documents.
- Accounts receivable were not properly reconciled.
- Unliquidated funds were not deobligated timely.
- Restricted entry access to server rooms was not consistently enforced.
- Information technology assets need to be better monitored and secured.
- Information technology assets need to be better protected from threats.
- Server room cameras need to be reconfigured to fully monitor assets.
 Documentation is needed for approval of posting module changes.

Noncompliances With Laws and Regulations Noted

We noted the following instances of noncompliance with laws and regulations:

- · Standards for recording interest were not sufficiently followed.
- EPA's 2014 Federal Managers' Financial Integrity Act Annual Assurance Statement is inaccurate.

Recommendations and Planned Agency Corrective Actions

The agency generally agreed with our findings and recommendations. The agency disagreed that the timely forwarding of receivables was an internal control significant deficiency, and with certain details of its Federal Managers' Financial Integrity Act Annual Assurance Statement material weakness.



UNITED STATES ENVIRONMENTAL PROTECTION AGENCY WASHINGTON, D.C. 20460

OFFICE OF INSPECTOR GENERAL

November 17, 2014

MEMORANDUM

SUBJECT: Audit of EPA's Fiscal Years 2014 and 2013 (Restated) Consolidated Financial Statements

Sal C. Cut

Report No. 15-1-0021

FROM: Paul C. Curtis, Director

Financial Statement Audits

TO: David Bloom, Acting Chief Financial Officer

Office of the Chief Financial Officer

Nanci Gelb, Assistant Administrator

Office of Administration and Resources Management

Cynthia Giles, Assistant Administrator

Office of Enforcement and Compliance Assurance

Attached is our report on the U.S. Environmental Protection Agency's (EPA's) fiscal 2014 and 2013 (restated) consolidated financial statements. We are reporting an internal control material weakness, as well as 13 significant deficiencies. Attachment 1 contains details on the material weakness and significant deficiencies. We also noted two instances of noncompliance, which are discussed in Attachment 2.

This audit report represents the opinion of the Office of Inspector General (OIG), and the findings in this report do not necessarily represent the final EPA position. EPA managers, in accordance with established EPA audit resolution procedures, will make final determinations on the findings in this audit report. Accordingly, the findings described in this audit report are not binding upon the EPA in any enforcement proceeding brought by the EPA or the Department of Justice.

Action Required

In accordance with EPA Manual 2750, you are required to provide a written response to this report within 60 calendar days of the final report date. The response should address all issues and recommendations contained in Attachments 1 and 2. For corrective actions planned but not completed by the response date, reference to specific milestone dates will assist us in deciding whether to close this report in our audit tracking system. Your response will be posted on the OIG's public website, along with our memorandum commenting on your response. Your response should be provided as an Adobe PDF file that complies with the accessibility requirements of Section 508 of the Rehabilitation Act of

1973, as amended. The final response should not contain data that you do not want to be released to the public; if your response contains such data, you should identify the data for redaction or removal along with corresponding justification.

This report will be available at http://www.epa.gov/oig.

Attachments

cc: See Appendix III, Distribution

Table of Contents

Inspector General's Report on EPA's Fiscal 2014 and 2013 (Restated) Consolidated Financial Statements	1
Report on the Financial Statements	1
Required Supplementary Stewardship Information, Required Supplementary Information, Supplemental Information, and Management's Discussion and Analysis	2
Evaluation of Internal Controls	3
Tests of Compliance With Laws and Regulations	8
Prior Audit Coverage	10
Agency Comments and OIG Evaluation	1′
Attachments	12
Internal Control Material Weakness and Significant Deficiencies	12
Material Weakness	
EPA Failed to Capitalize Software Costs, Leading to Restated Fiscal 2013 Financial Statements	13
Significant Deficiencies	
<u>PROPERTY</u>	
EPA Did Not Capitalize Lab Renovation Costs	1
EPA's Internal Controls Over Accountable Personnel Inventory Process Need Improvement	18
EPA's Property Management System Does Not Reconcile to Its Accounting System (Compass)	20
SUSPENSE ACCOUNT	
Cincinnati Finance Center Should Clear Suspense Transactions Timely	22
RECEIVABLES AND COLLECTIONS	
EPA Recorded a Fiscal 2013 Collection to an Incorrect Fund	24
Originating Offices Did Not Timely Forward Accounts Receivable Source Documents to the Finance Center	20
EPA Did Not Properly Reconcile Accounts Receivable	29

II.

III.

Distribution

Agency Response to Draft Report

	LINI IOLIIDATED ODI ICATIONE	
	UNLIQUIDATED OBLIGATIONS	
	Unneeded Funds Not Deobligated Timely	32
	INFORMATION TECHNOLOGY	
	EPA Needs to Consistently Enforce Restricted Entry Access to Server Rooms	35
	EPA Needs to Ensure That Its Information Technology Assets Are Properly Monitored and Secured	37
	EPA Needs to Establish Procedures for Protecting Information Technology Assets From Environmental Threats	39
	EPA Needs to Configure Server Room Cameras to Fully Monitor Information Technology Assets	41
	EPA Needs to Document Management's Approval for Authorizing Changes to the Accounting Posting Module	43
2.	Compliance With Laws and Regulations	44
	EPA Did Not Comply With Federal Accounting Standards for Recording Interest	45
	EPA's 2014 FMFIA Annual Assurance Statement Is Inaccurate	48
3.	Status of Prior Audit Report Recommendations	50
4.	Status of Current Recommendations and Potential Monetary Benefits	52
Арр	endices	
I.	EPA's Fiscal 2014 and 2013 (Restated) Consolidated Financial Statements	

Inspector General's Report on EPA's Fiscal 2014 and 2013 (Restated) Consolidated Financial Statements

The Administrator U.S. Environmental Protection Agency

Report on the Financial Statements

We have audited the accompanying financial statements of the U.S. Environmental Protection Agency (EPA), which comprise the consolidated balance sheet, as of September 30, 2014, and September 30, 2013 (restated), and the related consolidated statements of net cost, net cost by goal, changes in net position, and custodial activity; the combined statement of budgetary resources for the years then ended; and the related notes to the financial statements.

Management's Responsibility for the Financial Statements

Management is responsible for the preparation and fair presentation of these financial statements in accordance with accounting principles generally accepted in the United States of America; this includes the design, implementation and maintenance of internal controls relevant to the preparation and fair presentation of financial statements that are free from material misstatement, whether due to fraud or error.

Auditor's Responsibility

Our responsibility is to express an opinion on these financial statements based upon our audit. We conducted our audit in accordance with generally accepted government auditing standards; the standards applicable to financial statements contained in *Government Auditing Standards*, issued by the Comptroller General of the United States; and Office of Management and Budget (OMB) Bulletin 14-02, *Audit Requirements for Federal Financial Statements*. These standards require that we plan and perform the audit to obtain reasonable assurance about whether the financial statements are free of material misstatements.

An audit involves performing procedures to obtain audit evidence about the amounts and disclosures in the financial statements. The procedures selected depend on the auditor's judgment, including the assessment of the risks of material misstatement of the financial statements, whether due to fraud or error. In making those risk assessments, the auditor considers internal control relevant to the entity's preparation and fair presentation of the financial statements in order to design audit procedures that are appropriate in the circumstances. An audit also includes evaluating the appropriateness of accounting policies used and the reasonableness of significant accounting estimates made by management, as well as evaluating the overall presentation of the financial statements.

We believe that the audit evidence we have obtained is sufficient and appropriate to provide a basis for our audit opinion.

The financial statements include expenses of grantees, contractors and other federal agencies. Our audit work pertaining to these expenses included testing only within the EPA. The U.S. Treasury collects and accounts for excise taxes that are deposited into the Leaking Underground Storage Tank Trust Fund. The U.S. Treasury is also responsible for investing amounts not needed for current disbursements and transferring funds to the EPA as authorized in legislation. Since the U.S. Treasury, and not the EPA, is responsible for these activities, our audit work did not cover these activities.

The Office of Inspector General (OIG) is not independent with respect to amounts pertaining to OIG operations that are presented in the financial statements. The amounts included for the OIG are not material to the EPA's financial statements. The OIG is organizationally independent with respect to all other aspects of the agency's activities.

Opinion

In our opinion, the consolidated financial statements, including the accompanying notes, present fairly, in all material respects, the consolidated assets, liabilities, net position, net cost, net cost by goal, changes in net position, custodial activity, and combined budgetary resources of the EPA as of and for the years ended September 30, 2014 and 2013 (restated), in conformity with accounting principles generally accepted in the United States of America.

Emphasis of Matters

Restated Financial Statements. As discussed in Note 38 in the consolidated financial statements, the agency has restated the financial statements for fiscal 2013 due to material errors found in expensing software costs that otherwise should have been capitalized. The agency's internal control review found it had previously expensed approximately \$193 million in software costs that should have been capitalized. Due to the material errors found in expensing software costs that should have been capitalized, our report on the EPA's Consolidated Financial Statements, dated December 16, 2013, is not to be relied upon. That report is replaced by this report on the restated fiscal 2013 EPA consolidated financial statements. We report the internal control deficiency that resulted in the material errors as a material weakness in the Internal Control section of this report.

Required Supplementary Stewardship Information, Required Supplementary Information, Supplemental Information, and Management's Discussion and Analysis

Our audit was conducted for the purpose of forming an opinion on the financial statements as a whole. The Required Supplementary Stewardship Information (RSSI), Required Supplementary Information, Supplemental Information, and Management's Discussion and Analysis are presented for purposes of additional analysis and are not a required part of the basic financial statements. Such information is the responsibility of management. We obtained information from the EPA management about its methods for preparing the RSSI, Required Supplementary

Information, Supplemental Information, and Management's Discussion and Analysis, and reviewed this information for consistency with the financial statements.

We did not identify any material inconsistencies between the information presented in the EPA's consolidated financial statements and the information presented in the EPA's RSSI, Required Supplementary Information, Supplemental Information, and Management's Discussion and Analysis.

Our audit was not designed to express an opinion and, accordingly, we do not express an opinion on the EPA's RSSI, Required Supplementary Information, Supplemental Information, and Management's Discussion and Analysis.

Evaluation of Internal Controls

As defined by OMB, internal control, as it relates to the financial statements, is a process, affected by the agency's management and other personnel, that is designed to provide reasonable assurance that the following objectives are met:

- **Reliability of financial reporting**—Transactions are properly recorded, processed and summarized to permit the preparation of the financial statements in accordance with generally accepted accounting principles, and assets are safeguarded against loss from unauthorized acquisition, use or disposition.
- Compliance with applicable laws, regulations and governmentwide policies—
 Transactions are executed in accordance with laws governing the use of budget authority, governmentwide policies, laws identified by OMB, and other laws and regulations that could have a direct and material effect on the financial statements.

Opinion on Internal Controls. In planning and performing our audit, we considered the EPA's internal controls over financial reporting by obtaining an understanding of the agency's internal controls, determining whether internal controls had been placed in operation, assessing control risk, and performing tests of controls. We did this as a basis for designing our auditing procedures for the purpose of expressing an opinion on the financial statements and to comply with OMB audit guidance, not to express an opinion on internal control. Accordingly, we do not express an opinion on internal control over financial reporting nor on management's assertion on internal controls included in Management's Discussion and Analysis. We limited our internal control testing to those controls necessary to achieve the objectives described in OMB Bulletin No. 14-02, *Audit Requirements for Federal Financial Statements*. We did not test all internal controls relevant to operating objectives as broadly defined by the Federal Managers' Financial Integrity Act of 1982 (FMFIA), such as those controls relevant to ensuring efficient operations.

Material Weakness and Significant Deficiencies. Our consideration of the internal controls over financial reporting would not necessarily disclose all matters in the internal control over financial reporting that might be significant deficiencies. Under standards issued by the American Institute of Certified Public Accountants, a significant deficiency is a deficiency, or combination of deficiencies, that is less severe than a material weakness, yet important enough to

merit attention by those charged with governance. A material weakness is a deficiency, or combination of deficiencies, such that there is a reasonable possibility that a material misstatement of the entity's financial statements will not be prevented, or detected and corrected in a timely manner. Because of inherent limitations in internal controls, misstatements, losses or noncompliance may nevertheless occur and not be detected. We noted certain matters discussed below involving the internal control and its operation that we consider to be significant deficiencies. Because of the material and significant errors found in software, other property, and inventory, we consider the property management and accounting system to be a material weakness. These issues are summarized below and detailed in Attachment 1.

Material Weakness

EPA Failed to Capitalize Software Costs, Leading to Restated Fiscal 2013 Financial Statements

The agency's accounting for software is a material weakness. In fiscal 2014, the agency found it had undercapitalized software by expensing approximately \$255 million in software costs over a 7-year period. The undercapitalized software and related equity accounts indicate the agency has a material weakness in internal controls over identifying and capitalizing software because such controls failed to detect and correct the errors, resulting in a misstatement of the fiscal 2013 financial statements. The material misstatement of the fiscal 2013 financial statements contributed to our determination that the agency's accounting for software is a material weakness.

Significant Deficiencies

PROPERTY

EPA Did Not Capitalize Lab Renovation Costs

The EPA did not capitalize approximately \$8 million of Research Triangle Park lab renovations. The Statement of Federal Financial Accounting Standards (SFFAS) No. 6, Accounting for Property, Plant, and Equipment, states "the cost of acquiring property, plant and equipment (PP&E) may include: ...fixed equipment and related installation costs required for activities in a building or facility...." The agency did not believe it should capitalize the lab renovation because it was a bulk purchase of equipment where each unit price was less than \$25,000. As a result, the EPA did not properly classify the lab renovation as a capital improvement.

EPA's Internal Controls Over Accountable Personal Inventory Process Need Improvement

The EPA reported a \$2.6 million difference between the amount of accountable personal property recorded in the property management system (Maximo) and the amount of physical inventory for fiscal 2014. The EPA also identified 573 property items not recorded in Maximo. The EPA requires property management personnel to annually

inventory accountable personal property and add it to Maximo when acquired. The EPA did not record the property items in Maximo due to various reasons. The primary cause was property management personnel did not update Maximo timely and accurately. Recording untimely and inaccurate accountable personal property information could compromise the EPA's property management system, prevent the proper capitalization of property, misstate the agency's financial statements, and result in asset loss and misappropriation.

EPA's Property Management System Does Not Reconcile to Its Accounting System (Compass)

The EPA did not reconcile \$100 million of capital equipment within its property management subsystem (Maximo) to relevant financial data within its accounting system (Compass). Resource Management Directive, Technical Interpretation, 2540-11-T2, *Reconciliation Requirements for Capital Property*, requires reconciliations between the property module and general ledger be performed monthly by the responsible security organization. Various factors contributed to the EPA's failure to reconcile the property module and the general ledger, such as: (1) incomplete capitalized property records, which resulted in inappropriately expensed capital equipment; and (2) an integration error between Maximo and Compass. The inability to reconcile the property subsystem with Compass can compromise the effectiveness and reliability of financial reporting. We previously reported on this issue in our 2012 financial statement audit report.

SUSPENSE ACCOUNT

Cincinnati Finance Center Should Clear Suspense Transactions Timely

The Cincinnati Finance Center (CFC) is not clearing collection and disbursement transactions from the federal budget clearing (suspense) account within 60 days after posting. As of February 28, 2014, we identified 179 federal disbursement and collection transactions totaling \$18,369,054 remaining in suspense beyond 60 days. EPA guidance requires each servicing finance office to classify and transfer transactions in the agency's federal budget clearing accounts to appropriate general ledger accounts within 60 days. Untimely clearing of suspense transactions influences the agency's ability to reflect financial activity in the correct fund.

RECEIVABLES AND COLLECTIONS

EPA Recorded a Fiscal 2013 Collection to an Incorrect Fund

In fiscal 2013, the EPA recorded an \$11.3 million Clean Air Act engine nonconformance penalty collection to an incorrect fund. The EPA recorded the collection to the Environmental Services Special Fund (for vehicle emission test fees) instead of the fines and penalties fund. Agency guidance directs servicing finance offices to analyze each collection to determine the reason for the remittance. According to the U.S. Treasury Financial Manual, engine nonconformance penalties belong in the fines and penalties

fund 1099. Neither CFC nor the Washington Finance Center followed procedures for analyzing the collection. CFC, which should have recorded the collection, incorrectly sent the collection to the Washington Finance Center, which then recorded the collection as a vehicle emission test fee in the Environmental Services Special Fund. By recording the nonconformance penalty as a motor vehicle test fee, the EPA overstated the Environmental Services Special Fund and understated its custodial liability to the Treasury.

Originating Offices Did Not Timely Forward Accounts Receivable Source Documents to the Finance Center

The EPA and the Department of Justice did not timely forward 40 accounts receivable source documents totaling \$61.7 million to finance centers for recording in the agency's financial system. The EPA's policies state that the originating offices and action officials must forward action documents that establish a receivable to the finance center within 5 business days of receipt. We identified various reasons for the delays in forwarding source documents to the finance centers. Delaying the recording of accounts receivable could result in a material misstatement of the financial statements.

EPA Did Not Properly Reconcile Accounts Receivable

The EPA did not properly reconcile the March 31, 2014, accounts receivable subsidiary ledger to the general ledger. The EPA improperly treated a general ledger error as an addition to the detail receivables. The EPA combined federal and non-federal receivables in the reconciliation, although federal accounting guidance requires separate reporting. EPA guidance directs the agency to perform quarterly accounts receivable reconciliations, investigate discrepancies and correct any differences. When the agency cannot accurately reconcile the accounts receivable subsidiary ledger to the general ledger and correct differences, the agency cannot ensure financial statements are properly stated.

UNLIQUIDATED OBLIGATIONS

Unneeded Funds Not Deobligated Timely

The EPA did not deobligate unneeded funds totaling \$4.4 million identified during the fiscal 2014 annual review of unliquidated obligations. Federal and agency guidance require unliquidated obligations to be reviewed annually, and EPA requires responsible offices to review inactive unliquidated obligations and take appropriate action to deobligate unneeded funds. However, the EPA did not take timely actions to notify the appropriate offices to deobligate the unneeded funds. As a result, the EPA has no assurance that unliquidated obligations are accurate and represent valid and viable obligations, and that obligated funds are being used efficiently.

INFORMATION TECHNOLOGY

EPA Needs to Consistently Enforce Restricted Entry Access to Server Rooms

The EPA did not consistently enforce restricted access at the Las Vegas Finance Center and the Andrew W. Breidenbach Environmental Research Center server rooms. We found that personnel were granted access to server rooms without proper approval and that unauthorized personnel had access to a server room door. Specifically, a contractor was granted access to the Las Vegas server room without the office director's approval. Additionally, we noticed that the approved access list for the Breidenbach Center's rear server room door did not match the computer access list in the Facility Commander software, which allowed unauthorized staff to use the server room door.

EPA Needs to Ensure That Its Information Technology Assets Are Properly Monitored and Secured

The EPA did not ensure that information technology (IT) assets at the Las Vegas Finance Center server room, Andrew W. Breidenbach Environmental Research Center server room, and Research Triangle Park National Computer Center computer room were properly monitored and secured. We found that a card reader located at the Las Vegas server room did not consistently log or document alerts of attempts by unauthorized users to gain access, while server racks within the Breidenbach Center telecommunication room and the National Computer Center computer room were unlocked.

EPA Needs to Establish Procedures for Protecting Information Technology Assets From Environmental Threats

The EPA lacks processes to enable personnel to monitor environmental factors that are used to protect IT assets. Specifically, finance center server rooms lack processes to protect IT assets from temperature and humidity damage. Additionally, one finance center had incorrectly installed water sensors, making the servers vulnerable to flooding before personnel could be alerted to the problem.

EPA Needs to Configure Server Room Cameras to Fully Monitor Information Technology Assets

Closed circuit television system cameras at the EPA finance centers do not provide enough visibility to monitor production servers and valuable IT assets for unauthorized changes. We found that cameras within one server room did not monitor the racks containing EPA production servers and other IT assets. Additionally, the storage time for those cameras' feed did not provide the required 30-day playback time. We also observed an EPA server room for which visibility was controlled by a non-automated light switch that was not coordinated with the closed circuit television system. Lastly, one server room lacked consistent lighting to ensure server room activity could be recorded.

EPA Needs to Document Management's Approval for Authorizing Changes to the Accounting Posting Module

The EPA lacks management's written approval for authorizing changes to the Compass accounting posting model to prevent unauthorized changes. The Office of the Chief Financial Officer does not officially document management's approval when making updates to the recording of general ledger account activity within the Compass accounting posting module. The Government Accountability Office's *Standards for Internal Control in the Federal Government* (November 1999) states that all transactions and significant events need to be clearly documented. Revisions to OMB Circular A-123, *Management's Responsibility for Internal Control* (December 2004), state that management's control activities such as proper authorization and appropriate documentation are internal controls that help safeguard against unauthorized use of assets.

Attachment 3 contains the status of issues reported in prior years' reports. The issues included in Attachment 3 should be considered among the EPA's significant deficiencies for fiscal 2014. We reported to the agency on less significant internal control matters during the course of the audit. We will not issue a separate management letter.

Comparison of EPA's FMFIA Report With Our Evaluation of Internal Controls

OMB Bulletin No. 14-02, *Audit Requirements for Federal Financial Statements*, requires the OIG to compare material weaknesses disclosed during the audit with those material weaknesses reported in the agency's FMFIA report that relate to the financial statements, and identify material weaknesses disclosed by the audit that were not reported in the agency's FMFIA report. For financial statement audit and financial reporting purposes, OMB defines material weaknesses in internal control as a deficiency or combination of deficiencies in internal control such that there is a reasonable possibility that a material misstatement of the entity's financial statements will not be prevented, or detected and corrected, on a timely basis.

The agency reported that no material weaknesses had been found in the design or operation of internal controls over financial reporting as of June 30, 2014. During our audit, the agency informed us that it intends to report the under capitalization of software and personal property as agency-level weaknesses. We consider the under capitalization of software to be a material weakness. As explained in Note 38, the under capitalization caused a material understatement of capitalized software over a number of years. The agency's internal control system did not detect or prevent this material understatement. Details concerning our findings on the material weakness and significant deficiencies can be found in Attachment 1. Subsequently, the agency agreed to declare weaknesses over its accounting for software as a material weakness.

Tests of Compliance With Laws and Regulations

EPA management is responsible for complying with laws and regulations applicable to the agency. As part of obtaining reasonable assurance about whether the agency's financial statements are free of material misstatement, we performed tests of its compliance with certain provisions of laws and regulations, noncompliance with which could have a direct and material effect on the determination of financial statement amounts, and certain other laws and

regulations specified in OMB Bulletin No. 14-02, *Audit Requirements for Federal Financial Statements*. The OMB guidance requires that we evaluate compliance with federal financial management system requirements, including the requirements referred to in the Federal Financial Management Improvement Act of 1996 (FFMIA). We limited our tests of compliance to these provisions and did not test compliance with all laws and regulations applicable to the EPA.

Opinion on Compliance With Laws and Regulations

Providing an opinion on compliance with certain provisions of laws and regulations was not an objective of our audit and, accordingly, we do not express such an opinion. A number of ongoing investigations involving the EPA's grantees and contractors could disclose violations of laws and regulations, but a determination about these cases has not been made.

Federal Financial Management Improvement Act Noncompliance

Under FFMIA, we are required to report whether the agency's financial management systems substantially comply with the federal financial management systems requirements, applicable federal accounting standards, and the United States Government Standard General Ledger at the transaction level. To meet the FFMIA requirement, we performed tests of compliance with FFMIA Section 803(a) requirements and used the OMB guidance, *Memorandum M-09-06-23*, *Implementation Guidance for the Federal Financial Management Improvement Act*, dated January 9, 2009, for determining substantial noncompliance with FFMIA.

We identified an instance of substantial noncompliance with FFMIA requirements. The agency was not in substantial compliance with SFFAS No. 10, *Accounting for Internal Use Software*, for under capitalizing software costs. See Attachment 1 for the detailed description of this issue. Our results of our tests did not disclose any other instances of substantial noncompliance with FFMIA requirements.

We identified two significant matters involving compliance with laws and regulations that came to our attention during the course of the audit. We found that the EPA did not comply with federal standards for recording interest, and the EPA's 2014 FMFIA Annual Assurance Statement did not report software as a material weakness. Attachment 2 provides additional details, as well as our recommendations on actions that should be taken on these matters. We will not issue a separate management letter.

EPA Did Not Comply With Federal Accounting Standards for Recording Interest

The EPA did not record all applicable interest for some Superfund, installment and grant accounts receivable in the accounting system as required by applicable laws, federal accounting standards and EPA policy. The EPA did not record the proper interest due to Compass accounting system problems and nonconformance to the terms in the receivable legal source documents. By not recording all applicable interest, the EPA did not collect all the funds to which it was entitled and did not comply with applicable laws, federal accounting standards and EPA policy.

EPA's 2014 FMFIA Annual Assurance Statement Is Inaccurate

In May 2014, the EPA identified a \$193 million error in its capitalized software accounts, which resulted in the restatement of its fiscal 2013 financial statements. In spite of this material error, the EPA did not report capitalized software as a material weakness in its draft fiscal 2014 FMFIA Annual Assurance Statement. OMB Circular A-123 defines material weaknesses in internal control as a "Reportable condition, or combination of reportable conditions, that results in more than a remote likelihood that a material misstatement of the financial statements, or other significant financial reports, will not be prevented or detected." OMB Circular A-123 also states that "management is precluded from concluding that the agency's internal control is effective (unqualified statement of assurance) if there are one or more material weaknesses." While EPA management is restating the fiscal 2013 financial statements, the agency does not consider this software capitalization error to be a material weakness. Because the EPA did not report capitalized software as a material weakness in its initial fiscal 2014 draft FMFIA Annual Assurance Statement, the agency is not in compliance with FMFIA reporting requirements. Subsequently, the agency has agreed to declare weaknesses over its accounting for software as a material weakness.

Audit Work Required Under the Hazardous Substance Superfund Trust Fund

Our audit work was also performed to meet the requirements in 42 U.S. Code §9611(k) with respect to the Hazardous Substance Superfund Trust Fund, to conduct an annual audit of payments, obligations, reimbursements or other uses of the fund. The significant deficiencies reported above also relate to Superfund.

Prior Audit Coverage

During previous financial or financial-related audits, we reported the following weaknesses that impacted our audit objectives:

- Posting models materially misstated general ledger activities and balances.
- Compass reporting limitations impair accounting operations and internal controls.
- EPA should improve compliance with internal controls for accounts receivable.
- Property internal controls need improvement.
- Compass and Maximo cannot be reconciled.
- EPA should improve controls over expense accrual reversals.
- Financial management system user account management needs improvement.

Attachment 3 summarizes the current status of corrective actions taken on prior audit report recommendations related to these issues.

Agency Comments and OIG Evaluation

In a memorandum dated November 13, 2014, the acting Chief Financial Officer responded to our draft report.

The rationale for our conclusions and a summary of the agency comments are included in the appropriate sections of this report, and the agency's complete response is included as Appendix II to this report.

This report is intended solely for the information and use of the management of the EPA, OMB and Congress, and is not intended to be and should not be used by anyone other than those specified parties.

Paul C. Curtis

Certified Public Accountant

Faul C. Counts

Director, Financial Statement Audits Office of Inspector General

U.S. Environmental Protection Agency November 17, 2014

Internal Control Material Weakness and Significant Deficiencies

Table of Contents

1	EPA Failed to Capitalize Software Costs, Leading to Restated Fiscal 2013 Financial Statements	13
Signif	icant Deficiencies	
PR	<u>OPERTY</u>	
2	EPA Did Not Capitalize Lab Renovation Costs	15
3	EPA's Internal Controls Over Accountable Personnel Inventory Process Need Improvement	18
4	EPA's Property Management System Does Not Reconcile to Its Accounting System (Compass)	20
SU	SPENSE ACCOUNT	
5	Cincinnati Finance Center Should Clear Suspense Transactions Timely	22
RE	CEIVABLES AND COLLECTIONS	
6	EPA Recorded a Fiscal 2013 Collection to an Incorrect Fund	24
7	Originating Offices Did Not Timely Forward Accounts Receivable Source Documents to the Finance Center	26
8	EPA Did Not Properly Reconcile Accounts Receivable	29
<u>UN</u>	LIQUIDATED OBLIGATIONS	
9	Unneeded Funds Not Deobligated Timely	32
<u>INF</u>	ORMATION TECHNOLOGY	
10	EPA Needs to Consistently Enforce Restricted Entry Access to Server Rooms	35
11	EPA Needs to Ensure That Its Information Technology Assets Are Properly Monitored and Secured	37
12	EPA Needs to Establish Procedures for Protecting Information Technology Assets From Environmental Threats	39
13	EPA Needs to Configure Server Room Cameras to Fully Monitor Information Technology Assets	41
14	EPA Needs to Document Management's Approval for Authorizing Changes to the Accounting Posting Module	43

1 – EPA Failed to Capitalize Software Costs, Leading to Restated Fiscal 2013 Financial Statements

The agency's accounting for software is a material weakness. In fiscal 2014, the agency found it had undercapitalized software by expensing approximately \$255 million in software costs over a 7-year period. The undercapitalized software and related equity accounts indicate the agency has a material weakness in internal controls over identifying and capitalizing software because such controls failed to detect and correct the errors, resulting in a misstatement of the fiscal 2013 financial statements. The material misstatement of the fiscal 2013 financial statements contributed to our determination that the agency's accounting for software is a material weakness.

The agency identified approximately \$255 million in software costs that should have been capitalized, based on its OMB Circular A-123 review of all software projects in development and put into production over the last 7 years. The agency's policy is to capitalize software costs exceeding its annual capitalization threshold of \$250,000. SFFAS No. 10, *Accounting for Internal Use Software*, requires entities to capitalize the cost of software which meets the criteria for general property, plant, and equipment. The agency did not capitalize all appropriate software costs because it did not enter transactions under \$25,000 into the general ledger as capital property, incorrectly combined credit transactions with debit transactions, and entered incorrect accounting data due to data entry errors. Understating the capitalized software and related equity accounts materially misstated the fiscal 2013 financial statements. The agency corrected the capitalized software values for fiscal 2014 and restated the fiscal 2013 financial statements.

In fiscal 2014, the agency conducted an OMB Circular A-123 review of its capital software process and identified internal control deficiencies related to capitalizing software. The agency therefore reviewed all software projects in development and put into production over the last 7 years to determine the correct value and accounting information for software projects. The agency identified approximately \$255 million in software costs that should have been capitalized. EPA could not determine the uncapitalized software for each individual year, but the cumulative effect of uncapitalized software over 7 years was material to the financial statements.

The agency's policy is to capitalize software costs exceeding its annual capitalization threshold of \$250,000 and depreciate the costs over 7 years. However, the agency did not capitalize all appropriate software costs because:

- It did not enter transactions under \$25,000 into the general ledger as capital property.
- When the agency found credit transactions, it combined them with other debit transactions to make the transaction amount correct.
- Data entry errors for some transactions caused incorrect accounting strings.

The agency corrected the capitalized software values for fiscal 2014 and restated the fiscal 2013 financial statements. The agency's approach to correcting software projects was to compare expenditures identified by an IT project code to costs recorded in the fixed asset subsystem. Any differences identified were considered a capital expense for the software project. The agency processed a correcting entry in Compass for expenditures that it had not previously capitalized. 15-1-

The agency did not examine the supporting documentation for the payments to verify they should be capitalized. Without reviewing individual invoices to support the software costs capitalized, the agency has no assurance that such costs represent actual costs that should be capitalized or other operating expenses. Our review of the agency's capitalized costs indicated it capitalized some costs that should not have been capitalized, such as annual licensing fees and data conversion fees. The capitalization of such costs was due to the process the agency used to capitalize costs. Had the agency examined the invoices instead of relying on the system, errors could have been caught and corrected.

Understating the capitalized software materially misstated the fiscal 2013 financial statements and the beginning balance in equity for fiscal 2014, which indicated a material internal control weakness. The undercapitalized software resulted in a material misstatement of the financial statements that was not prevented or detected and led to the restatement of the fiscal 2013 financial statements.

Recommendations

We recommend that the Assistant Administrator for Administration and Resources Management:

1. Require project officers to track and accumulate software costs by project from inception through date placed in service.

We recommend that the Chief Financial Officer:

- 2. Require the Reporting and Analysis Staff to coordinate with Office of Administration and Resources Management project officers to receive software project cost support once placed into service.
- 3. Document and support project costs for all software costs placed into service over the past 7 years.

Agency Comments and OIG Evaluation

The agency agreed with our findings and recommendations.

2 - EPA Did Not Capitalize Lab Renovation Costs

The EPA did not capitalize approximately \$8 million of Research Triangle Park (RTP) lab renovations. SFFAS No. 6, *Accounting for Property, Plant, and Equipment*, states "the cost of acquiring property, plant and equipment (PP&E) may include: ...fixed equipment and related installation costs required for activities in a building or facility...." The agency did not believe it should capitalize the lab renovation because it was a bulk purchase of equipment where each unit price was less than \$25,000. As a result, the EPA did not properly classify the lab renovation as a capital improvement.

To fund the cost of the renovations, the EPA used Science and Technology (S&T) funds that allows for the procurement of laboratory equipment and supplies. The agency funded the renovation costs based on an internal legal decision that gave a general definition of construction costs. The 1999 legal opinion states:

"Guided by the dictionary references to "construction" that contemplate a permanent, usable and functioning facility, you must consider the purpose the equipment will serve in the Facility, i.e., whether the equipment is necessary for the basic operation or structural integrity of the Facility. If the equipment is necessary for the basic operation or structural integrity of the Facility ..., then such equipment must be considered to be part of the Facility construction. Further, you should establish how the equipment has historically been funded. If the equipment has historically been funded as a construction cost in other agency building projects, then it must be considered a construction cost with regard to the Facility. If the equipment's purpose is for programmatic functions and is not necessary for the basic operation or structural integrity of the Facility, and if similar equipment has historically been funded as a program item, then it must be funded from the relevant program appropriation account...."

The EPA November 2011 memorandum, *Justification for Utilizing Program Appropriations for Laboratory Refurbishing*, further explains the agency's use of S&T funds for the RTP lab renovation. The memorandum stated, "renovations are expected to cost approximately \$8 million. Nearly half of this amount will be associated with the cost of the equipment itself, with most of the balance going to installation cost." The agency believed the primary purpose of the contract was the acquisition and installation of equipment. Attachment A, Statement of Work for Indefinite-Delivery/Indefinite-Quantity Contract for the U.S. EPA RTP/RTF Laboratory Renovation Project at Research Triangle Park, North Carolina Statement of Work, states: "The renovation work will range from light laboratory modifications to the complete retrofit of office space into laboratory space."

The Building and Facilities (B&F) appropriation states the appropriation is: "For construction, repair, improvement, extension, alteration, and purchase of fixed equipment or facilities of or for use by the Environmental Protection Agency."

SFFAS No. 6 states that "Cost shall include all costs incurred to bring the PP&E to a form and location suitable for its intended use. For example, the cost of acquiring PP&E may include:

...fixed equipment and related installation costs required for the activities in a building or facility...."

The EPA used S&T funds to renovate labs at the RTP main campus, which included fume hoods and laboratory casework (removal/reconfiguration of existing laboratory bench tops and cabinets) to accommodate research activities. While some cost of the renovation may be associated with moving fume hood equipment, the EPA could not provide a breakdown in a timely manner to determine cost associated with the equipment installation and the renovation. The agency used the wrong funding object class code, which caused the renovation costs to be expensed and not capitalized. The agency said the lab renovation was a bulk purchase of equipment, where each unit price was less than \$25,000. Therefore, the agency did not believe it should capitalize the lab renovation. However, the agency also acknowledged that its policy on bulk purchases applies to all PP&E and not just personal property.

The agency renovated an entire space to create laboratories, which should not be broken down into individual units to determine capitalization. In accordance with SFFAS No. 6 and our analysis of the costs incurred and nature of the expenditures, the entire cost of the RTP lab renovation should be capitalized. The agency agreed and said it would book and capitalize the RTP renovation costs.

During our analysis of the RTP lab renovation, we noted several concerns about the legal opinion that the agency relied upon:

- The opinion is possibly dated—it was written in 1999, and the legal definition of "construction" may well have changed since that time.
- The opinion relies entirely on dictionary definitions of construction—it is likely that there are legal sources that should be considered when defining "construction."
- The opinion does not specifically address the funding of EPA lab renovations, which could include equipment costs and construction projects.
- The opinion in its entirety is a little over two pages—it did not provide a developed legal analysis and developed examples.

Given the potential problems identified above, the OIG anticipates that the agency's Office of General Counsel will review the opinion to determine whether it is legally acceptable and, if "yes," so state in a written position for use by the agency. If the opinion is deemed not to be legally acceptable, the Office of General Counsel should execute a new opinion based on established legal positions.

When the EPA determined to expense the renovation cost in the general ledger and use S&T funding for renovation, it potentially compromised the accuracy of the EPA's capital property accounts, depreciation and operating expenses, as well as the accuracy of the agency's financial statements.

Recommendations

We recommend that the Chief Financial Officer:

- 4. Capitalize and book the RTP lab renovation costs and calculate depreciation.
- 5. Improve and maintain support for how EPA lab renovation projects are funded.
- 6. Review funding sources of all current and future lab renovations to ensure correct funding is utilized.
- 7. Develop policies and procedures for capital improvements/betterments to real property, specifically, to address EPA lab renovations which could include bulk purchases of equipment and funding from agency program appropriations other than the B&F appropriation.
- 8. Request the Office of General Counsel to determine whether the legal opinion referenced herein represents a legally acceptable position regarding the definition of "construction," and provides adequate examples to guide determinations of when renovation work should be funded out of agency program appropriations (e.g., S&T) or B&F funds.

Agency Comments and OIG Evaluation

The agency agreed with our findings and recommendations.

3 – EPA's Internal Controls Over Accountable Personnel Inventory Process Need Improvement

The EPA reported a \$2.6 million difference between the amount of accountable personal property recorded in the property management system (Maximo) and the amount of physical inventory for fiscal 2014. The EPA also identified 573 property items not recorded in Maximo. The EPA requires property management personnel to annually inventory accountable personal property and add it to Maximo when acquired. The EPA did not record the property items in Maximo due to various reasons. The primary cause was property management personnel did not update Maximo timely and accurately. Recording untimely and inaccurate accountable personal property information could compromise the EPA's property management system, prevent the proper capitalization of property, misstate the agency's financial statements, and result in asset loss and misappropriation.

The EPA's Facilities Management and Services Division administers the EPA personal property management program. The EPA's *Personal Property and Procedures Manual*, Section 3.2.1, defines accountable personal property as "Personal property with an acquisition cost of \$5,000 or more, all leased personal property, and sensitive items." Section 3.1.1 states that each accountable area's personal property records must be maintained in Compass, which includes a fixed asset subsystem updated by Maximo. Thus, Compass will provide all needed data for effective personal property management (i.e., location, procurement, utilization and disposal). Section 3.7.3 states that control and accountability of personal property shall be established in Compass upon receipt of such property and must be maintained until disposal of the property. All actions affecting the control and accountability of accountable property must be supported by appropriate authorized transaction documents.

The EPA's Property Bulletin No. 14-004 states, "It is imperative that the agency be a good steward of a property under its control. When accountable property comes into a Property Management Officer's custodial area, the property record must appear in the property tracking system within 5 days of installation or on-site receipt."

The EPA's Personal Property Management Policy states that a Board of Survey shall serve as a fact-finding body to determine negligence surrounding the loss, damage or destruction of property. It is the Board of Survey's responsibility to conduct an investigation, submit a signed report of survey to the proper approval authority, and authorize the removal of items from property records.

The EPA reported a \$2.6 million difference between the amount of accountable personal property recorded in Maximo and the amount of physical inventory for year 2014. The difference included \$696,977 of capitalized property in the system but not in inventory. The EPA also identified 573 property items not recorded in Maximo. We identified other examples of improper management of accountable personal property:

• The EPA inaccurately recorded in Maximo the location of 22 pieces of equipment valued at \$227,000. One piece of capitalized property was physically located in RTP, North Carolina, as of December 2013, but the inventoried record documented the equipment

- location as Seattle, Washington, in May 2014. The agency could not determine how the inventory record was improperly updated.
- In August 2014, we found a \$29,616 capitalized piece of equipment delivered directly to a program office and not decaled or entered into the property management system when placed into service September 30, 2013. The EPA did not include the property in inventory for over a year.

The primary reason that the EPA did not record the property items in Maximo was that property management personnel were not updating Maximo timely and accurately. Other reasons included:

- A program office did not notify the property management officer when it received a piece of capitalized equipment.
- Property management personnel did not always decal property entered into the property management system.
- A lack of Board of Survey investigations hindered the removal of items from property records.

Proper management of the EPA's accountable personal property depends on property management personnel maintaining an accurate inventory in the property management system. The EPA's problems in maintaining accurate property records indicates a need for improved internal controls. Recording untimely and inaccurate accountable personal property information could compromise the EPA's property management system, prevent the proper capitalization of property, misstate the agency's financial statements, and result in asset loss and misappropriation.

Recommendations

We recommend that the Assistant Administrator for Administration and Resources Management require the Director, Facilities Management and Services Division, to:

- 9. Update inventory records according to EPA's Property Bulletin No. 14-004.
- 10. Identify the personal property records missing from the agency's property management system and record them in the system.
- 11. Conduct Board of Survey investigations more frequently to adequately address missing and uninventoried property. Document the results of Board of Survey investigations and update the property management records accordingly.

Agency Comments and OIG Evaluation

The agency agreed with our findings and recommendations.

4 – EPA's Property Management System Does Not Reconcile to Its Accounting System (Compass)

The EPA did not reconcile \$100 million of capital equipment within its property management subsystem (Maximo) to relevant financial data within its accounting system (Compass). Resource Management Directive, Technical Interpretation, 2540-11-T2, *Reconciliation Requirements for Capital Property*, requires reconciliations between the property module and general ledger be performed monthly by the responsible security organization. Various factors contributed to the EPA's failure to reconcile the property module and the general ledger, such as: (1) incomplete capitalized property records, which resulted in inappropriately expensed capital equipment; and (2) an integration error between Maximo and Compass. The inability to reconcile the property subsystem with Compass can compromise the effectiveness and reliability of financial reporting. We previously reported on this issue in our 2012 financial statement audit report.

Resource Management Directive, 2540-11-T2, states, "Reconciliations between the property module and general ledger within Compass shall be performed monthly by the responsible security organization. The results of the reconciliation shall be verified quarterly by the cognizant regional finance management officer, Research Triangle Park Finance Center, Cincinnati Finance Center and Las Vegas Finance Center." Property Bulletin 14-004, *Property Timelines and Deadlines* states "a property manager has [5 days] to update the property management system after a piece of property arrives at, is moved to, or leaves one location for another."

Maximo interfaces with Compass when capitalized equipment is added to the property system. However, if a property record is not created in Maximo, the equipment will not be recorded as a capital asset within the agency's financial system.

We found capitalized equipment that was not entered into Maximo timely, an integration error between Maximo and Compass, and examples of capital equipment shipped directly to a program office without notifying the property management officer. All of these examples contributed to the reconciliation issues. Specific examples include:

- A \$29,600 piece of capitalized equipment with an in-service date of September 2013 was received by a program office and not decaled until found by RTP's property accountant while working on the Maximo/Compass reconciliation. The RTP property management officer decaled the equipment and entered the capital property record into Maximo in August 2014, or 11 months after the equipment was received.
- An \$80,500 piece of capital equipment was received and immediately placed into service in March 2012. A property accountable officer found the equipment in May 2014. The property accountable officer decaled and entered the capital equipment into Maximo 2 years and 2 months after the equipment was placed into service. Until the decal was entered into Maximo, the piece of equipment was not recognized as capital equipment and depreciated.
- As part of our sampling, we identified a capital asset that was recorded in Maximo with an in-service date of December 13, 2013, but not processed as a capitalized asset in Compass. An integration error between Maximo and Compass prevented a \$797,385

capital asset to push over to Compass. A software contractor fixed the integration error and it was correctly processed as a capital asset in September 2014.

Inaccurate personal property records compromise the EPA's property control system and can lead to the loss or misappropriation of agency assets. The failure to reconcile the property subsystem with Compass can compromise the effectiveness and reliability of financial reporting, including possible misstatements within the financial statements.

Recommendations

We recommend that the Chief Financial Officer:

12. Research and resolve differences between Compass and the property management system timely.

We recommend that the Assistant Administrator for Administration and Resources Management:

13. Require the Office of Administration, Facilities Management and Services Division, to verify the correctness and update all capitalized property records in the official property system as required.

Agency Comments and OIG Evaluation

The agency agreed with our findings and recommendations.

5 - Cincinnati Finance Center Should Clear Suspense Transactions Timely

The Cincinnati Finance Center (CFC) is not clearing collection and disbursement transactions from the federal budget clearing (suspense) account within 60 days after posting. As of February 28, 2014, we identified 179 federal disbursement and collection transactions totaling \$18,369,054 remaining in suspense beyond 60 days. EPA guidance requires each servicing finance office to classify and transfer transactions in the agency's federal budget clearing accounts to appropriate general ledger accounts within 60 days. CFC did not clear suspense accounts timely primarily because EPA project officers did not provide timely disbursement approvals needed to clear the suspense accounts. Untimely clearing of suspense transactions was also due to:

- Waiting for final documentation/breakdown details.
- Disputing with another agency a receivable charge.
- Researching transactions and following up with regions.

Untimely clearing of suspense transactions influences the agency's ability to reflect financial activity in the correct fund.

CFC records federal disbursements and collections in suspense account 68F3885. The accounting system notifies the project officers by email of a transaction waiting for their approval. The system sends follow-up emails at 20 days, 30 days, and then weekly if the project officer does not act on the approval request. Disbursement transactions remain in suspense until an EPA project officer approves or disapproves them. When the EPA approves a disbursement, the system removes the transaction from the suspense account and charges it to the appropriate receipt or expenditure accounts. Collection transactions remain in suspense until the CFC applies them to the corresponding receivable.

The EPA's *Statement of Transactions SF 224 Desktop Reporting Procedures* requires each servicing finance office to classify and transfer transactions in the agency's federal budget clearing accounts to appropriate general ledger accounts within 60 days.

Treasury Financial Manual, Volume 1, Bulletin No. 2011-06, dated June 30, 2012, directs federal agencies to certify annually that suspense account F3885 for the preceding yearend does not include any items or transactions more than 60 days old. If there are transactions more than 60 days old, the federal agency must clearly explain the reason.

CFC is not clearing federal collection and disbursement transactions from suspense within 60 days after posting. We identified five collection transactions totaling \$167,989 and 174 disbursement transactions totaling \$18,201,064 in suspense accounts longer than 60 days.

CFC did not clear suspense accounts timely primarily because EPA project officers did not provide timely disbursement approvals needed to clear the suspense accounts. CFC staff stated that they were not required to follow up with the project officers to obtain their approval. CFC relied on the system-generated reminder emails to the project officers and did not make many follow-up attempts to get the project officers' approval. Untimely clearing of suspense transactions influences the agency's ability to reflect financial activity in the correct fund.

Recommendations

We recommend that the Assistant Administrator for Administration and Resources Management:

14. Require project officers to approve federal disbursements timely.

We recommend that the Chief Financial Officer:

15. Require CFC staff to follow up with project officers and regions to obtain the necessary disbursement approvals and information needed to clear transactions timely from the federal budget clearing (suspense) account.

Agency Comments and OIG Evaluation

The agency agreed with our findings and recommendations.

6 - EPA Recorded a Fiscal 2013 Collection to an Incorrect Fund

In fiscal 2013, the EPA recorded an \$11.3 million Clean Air Act engine nonconformance penalty collection to an incorrect fund. The EPA recorded the collection to the Environmental Services Special Fund (for vehicle emission test fees) instead of the fines and penalties fund. Agency guidance directs servicing finance offices to analyze each collection to determine the reason for the remittance. According to the U.S. Treasury Financial Manual, engine nonconformance penalties belong in the fines and penalties fund 1099. Neither CFC nor the Washington Finance Center (WFC) followed procedures for analyzing the collection. CFC, which should have recorded the collection, incorrectly sent the collection to WFC, which then recorded the collection as a vehicle emission test fee in the Environmental Services Special Fund. By recording the nonconformance penalty as a motor vehicle test fee, the EPA overstated the Environmental Services Special Fund and understated its custodial liability to the Treasury.

The Clean Air Act (42 U.S. Code Section 7525) authorized the EPA to establish a mechanism for manufacturers of heavy-duty highway engines to pay a penalty instead of meeting current emission standards. Nonconformance penalties are monetary penalties assessed on a per-engine basis that allow an engine manufacturer to sell engines that do not meet the emission standards.

The EPA's Resources Management Directives System 2540-03, *Cash Management Collections and Deposits*, provides the agency's policies and procedures for collecting receipts and depositing funds. The policy directs servicing finance offices to analyze each collection it receives to determine the reason for the remittance and collection type, which helps the EPA to classify the collection to the proper fund.

SFFAS No. 7, *Accounting for Revenue and Other Financing Sources*, provides standards for classifying, recognizing and measuring revenue resources inflows. Nonexchange revenue arises primarily from the federal government's power to demand payment from the public and includes fines and penalties. Nonexchange revenue should be measured by the collecting entities but recognized by the entities legally entitled to the revenue. The EPA nonconformance penalty represents nonexchange revenue collected by the EPA for the Treasury general fund.

The U.S. Department of the Treasury's *Treasury Financial Manual* contains the receipt, appropriation, and other fund account symbols and titles assigned by the Treasury consistent with the Comptroller General of the United States. According to the Treasury, fund 1099 represents Fines, Penalties, and Forfeitures, Not Otherwise Classified.

In fiscal 2013, the EPA recorded an \$11.3 million Clean Air Act engine nonconformance penalty collection received in November 2012 to the Environmental Services Special Fund instead of the fines and penalties fund. The EPA uses the Environmental Services Special Fund for vehicle emission test fees. Any fees collected to this special fund remain available for appropriation to carry out the agency's vehicle emission tests. Engine nonconformance penalties are violations of emission standards and should be recorded in the fines and penalties fund.

For the \$11.3 million penalty collection, neither CFC nor WFC recognized the proper collection type, or followed their control procedures for recording fines and penalties and vehicle emission test fee collections, respectively. While CFC received the collection on November 1, 2012, the

collection staff did not recognize the collection as a nonconformance penalty or notify accounts receivable staff about the collection to determine whether an account receivable was established. Instead, CFC sent the collection to WFC in error. WFC did not recognize the nonconformance penalty collection and improperly recorded the collection as a motor vehicle emission test fee in the Environmental Services Special Fund.

When we brought the error to the CFC's attention in August 2014, CFC recorded the \$11.3 million nonconformance penalty receivable and requested that WFC return the collection to CFC. As of September 4, 2014, the collection remained in the Environmental Services Special Fund and not applied to the receivable. Until the EPA reclassifies the collection to the fines and penalties fund, the EPA's custodial liability will be understated and the Environmental Services Special Fund will be overstated by \$11.3 million.

Recommendation

We recommend that the Chief Financial Officer:

16. Reclassify the \$11.3 million collection from the Environmental Services Special Fund to the fines and penalties fund using appropriate entries to ensure that current year general ledger accounts and financial statements are properly stated.

Agency Comments and OIG Evaluation

The agency agreed with our finding and recommendation.

7 – Originating Offices Did Not Timely Forward Accounts Receivable Source Documents to the Finance Center

The EPA and the Department of Justice (DOJ) did not timely forward 40 accounts receivable source documents totaling \$61.7 million to finance centers for recording in the agency's financial system. The EPA's policies state that the originating offices and action officials must forward action documents that establish a receivable to the finance center within 5 business days of receipt. We identified various reasons for the delays in forwarding source documents to the finance centers. Delaying the recording of accounts receivable could result in a material misstatement of the financial statements.

The EPA's Resources Management Directive Systems 2540-9-P1, *Billing and Collecting*, require the originating offices and action officials to forward all action documents that establish an account receivable to the finance center within 5 business days.

Resources Management Directive Systems 2550D-14-T1, *Superfund Accounts Receivable and Billings*, states the Regional Legal Enforcement Office is responsible for forwarding copies to the finance center of signed administrative settlement agreements and other administrative source documentation establishing amounts due to the EPA within 5 workdays of receipt of document. In addition, the Office of Regional Counsel Legal Enforcement Office shall work with the appropriate finance center on an ongoing basis to keep the finance center abreast of anticipated executed settlement agreements, including those executed jointly by the EPA and the DOJ, to prevent the untimely recording of accounts receivable by the finance center.

Resources Management Directive Systems 2540-9-P3, *Administrative and Judicial Civil Penalties*, states the DOJ's Environmental and Natural Resource Division emails CFC supporting documentation for all penalty payments owed pursuant to a judicial order. The DOJ notifies the EPA of a final order/judgment and provides a copy to the CFC at the time the DOJ requests its Financial Litigation Unit to issue payment instructions to the defendant.

According to the Government Accountability Office's *Standards for Internal Control in the Federal Government*, transactions should be promptly recorded to maintain their relevance and value to management in controlling operations and making decisions.

The responsible offices did not provide source documents timely to the finance centers. We found that:

- The EPA's originating offices did not timely provide administrative legal documents to the appropriate finance center for 25 receivables totaling \$28.3 million.
- The DOJ's Environmental and Natural Resource Division did not timely forward judicial documents to CFC for 15 receivables totaling \$33.4 million.

The following information provides additional detail and perspective for the 40 receivables not provided timely. We found eight documents received late totaling \$56,880,970 out of 45 statistical samples totaling \$100,003,739 that we reviewed. We found another 32 documents received late totaling \$4,830,162 out of 197 documents reviewed totaling \$62,473,742. The details of the 32 documents and the areas we reviewed are:

- From our review of the agency's reconciliation of the DOJ Environmental and Natural Resource Division debts assessed report, we found 28 documents received late totaling \$4,239,256 out of 112 receivables reviewed totaling \$50,253,837.
- From our review of the agency's Integrated Compliance Information System database reconciliation, we found three documents received late totaling \$502,006 out of 84 receivables reviewed totaling \$12,131,005.
- From our analysis of the agency's collection effort, we found one document received late for one receivable totaling \$88,900.

Although we could not determine the cause for all the delays in recording the receivables or providing source documents to the finance centers, we identified the following causes:

- For some accounts receivable, the regional office personnel did not timely provide CFC with the Superfund Accounts Receivable Standard Control Form, which has information that CFC uses to record the receivable.
- For one grant disallowed costs accounts receivable, the originating office did not deem necessary to forward source documents to the finance center within 5 business days because the grantee expressed a need to negotiate a payment plan.
- Regional and state-prepared stipulated penalty letters did not include CFC on the mailing list.

Some regional enforcement office personnel did not timely forward bankruptcy legal documents or administrative settlement agreements to the finance center; however, we did not identify the cause.

When the responsible offices do not timely provide source documents to the finance centers, the EPA cannot record accounts receivable in a timely manner. Delaying the recording of accounts receivable could result in a material misstatement of the financial statements.

Recommendations

We recommend that the Assistant Administrator for Enforcement and Compliance Assurance:

- 17. Require enforcement officers to include CFC on the stipulated penalty letters mailing list.
- 18. Remind personnel to timely forward legal documents or administrative settlement agreements to the finance center.
- 19. Work with the DOJ to forward DOJ legal documents timely to CFC.

We recommend that the Chief Financial Officer:

20. Work with the Office of Enforcement and Compliance Assurance to update EPA Superfund guidance to require originating offices to timely forward the Superfund Accounts Receivable Control Forms to the finance center.

We recommend the Assistant Administrator for Administration and Resources Management:

- 21. Require the Office of Grants and Debarment to instruct personnel to forward source documents for grant disallowed costs timely to the finance center even if the bill is under dispute or in negotiation for a payment plan.
- 22. Require the Office of Grants and Debarment to follow up to ensure that the EPA forwards the documents timely.

Agency Comments and OIG Evaluation

The agency agreed with the recommendations, but disagreed that the finding was a significant deficiency under FMFIA. The OIG identified the issue as an internal control significant deficiency because of the high frequency of delays in processing receivables and the dollar value of those receivables.

8 – EPA Did Not Properly Reconcile Accounts Receivable

The EPA did not properly reconcile the March 31, 2014, accounts receivable subsidiary ledger to the general ledger. The EPA improperly treated a general ledger error as an addition to the detail receivables. The EPA combined federal and non-federal receivables in the reconciliation, although federal accounting guidance requires separate reporting. EPA guidance directs the agency to perform quarterly accounts receivable reconciliations, investigate discrepancies and correct any differences. Several factors caused the improper reconciliation:

- The EPA considers journal vouchers as accounts receivable bill detail in the reconciliation.
- Compass consolidates receivable data at the agency level but not at the finance center level.
- The reconciliation did not distinguish between federal and non-federal receivables.
- Accounts receivable detail reports used for the reconciliation were not accurate.

When the agency cannot accurately reconcile the accounts receivable subsidiary ledger to the general ledger and correct differences, the agency cannot ensure financial statements are properly stated.

The EPA Resources Management Directive Systems 2540-9-T2, *Receivables and Billings*, directs EPA's Reporting and Analysis Staff (RAS) to perform quarterly accounts receivable reconciliations and Office of Financial Services to research discrepancies, and correct any differences.

SFFAS No. 1, Accounting for Selected Assets and Liabilities, requires federal agencies report receivables from federal entities separately from receivables from non-federal entities.

The Government Accountability Office's *Standards for Internal Control in the Federal Government* defines the five standards for the minimum level of quality acceptable for internal control in government. The standard for control activities requires accurate and timely recording of transactions and events.

OMB Circular A-123, Appendix D, requires financial management systems to provide complete, reliable, consistent and timely financial management information on federal government operations.

The EPA's March 31, 2014 accounts receivable reconciliation did not properly reconcile the accounts receivable subsidiary ledger to the general ledger. The accounts receivable subsidiary ledger maintains the activity and current balances for each account receivable. The general ledger is a control account with the total of all accounts receivable. The agency reconciliation:

• Included journal vouchers as accounts receivable subsidiary ledger bill detail. RAS included a \$51.4 million journal voucher that the agency incorrectly prepared using a billed account receivable general ledger account instead of the proper unbilled general ledger account, as accounts receivable bill detail. As a result, RAS included unbilled receivables as billed receivables in the reconciliation.

- Commingled bill charge lines of interest, handling, penalty and memo receivable amounts with the accounts receivable bill principal amounts. The agency maintains separate general ledger control accounts for receivable principal, interest, handling, penalties charges and memo accounts receivable.
- Contained variances from prior years which should have been previously resolved.
- Combined federal and non-federal general ledger accounts and billings. SFFAS No. 1 requires federal agencies to report federal receivables separately from non-federal receivables.

The agency's current accounts receivable reconciliation process does not identify and resolve differences between the accounts receivable general ledger control accounts and their corresponding accounts receivable detail accounts to ensure that both the control and detail accounts are properly stated. The following factors contributed to the deficiency:

- The EPA considers journal vouchers as accounts receivable bill detail in the reconciliation. RAS reported that it includes journal vouchers as receivable bill detail because it records journal vouchers in the general ledger, but not at the accounts receivable bill level. Because the EPA did not consider journal vouchers as variances to be corrected, the agency did not thoroughly analyze the journal voucher transactions and identify the error or its effect.
- The EPA did not configure Compass to consolidate data at the finance center level. Finance center level activity occurring during the year closes to the agency level. When the agency closes the yearly finance center activity to general ledger accounts at the overall agency level the finance centers have no beginning balances the next year. This consolidated closing impedes the agency's ability to identify and reconcile differences at the finance center level.
- The agency's accounts receivable reconciliation does not distinguish between federal and non-federal receivables because its approach is to reconcile all open receivables as a whole. The agency's approach reduces the assurance that federal and non-federal receivables are properly classified.
- Two Compass Business Object reports developed specifically for the accounts receivable
 reconciliation are not accurate. The accounts receivable principal detail report includes
 non-principal bill charges of interest, handling, penalty and memo receivables. The bill
 charges report does not include all interest, handling and penalty charges. Therefore, the
 report totals do not readily compare to the general ledger control account balances.

The purpose of a reconciliation is to identify and resolve differences between the accounts receivable subsidiary ledger bill detail and the accounts receivable general ledger control accounts to ensure accuracy and completeness in the financial statements. When the agency cannot accurately reconcile the accounts receivable subsidiary ledger to the general ledger control accounts, the agency cannot ensure:

- Accounts receivable general ledger control account balances are accurate.
- Accounts receivable subsidiary ledger bill detail is accurate.
- Federal and non-federal receivables are properly classified in the financial statements.
- Financial statements are properly stated.

Recommendations

We recommend that the Chief Financial Officer:

- 23. Investigate variances between the general ledger control accounts and the accounts receivable subsidiary ledger bill detail and correct errors by recording entries to the control accounts and/or the accounts receivable bill detail, as needed.
- 24. Reconcile federal and non-federal accounts receivable separately.
- 25. Develop accurate reports for accounts receivable principal charges and non-principal charges.

Agency Comments and OIG Evaluation

The agency agreed with our findings and recommendations.

9 - Unneeded Funds Not Deobligated Timely

The EPA did not deobligate unneeded funds totaling \$4.4 million identified during the fiscal 2014 annual review of unliquidated obligations. Federal and agency guidance require unliquidated obligations to be reviewed annually, and EPA requires responsible offices to review inactive unliquidated obligations and take appropriate action to deobligate unneeded funds. However, the EPA did not take timely actions to notify the appropriate offices to deobligate the unneeded funds. As a result, the EPA has no assurance that unliquidated obligations are accurate and represent valid and viable obligations, and that obligated funds are being used efficiently.

The Government Accountability Office's *Policy and Procedures Manual for Guidance of Federal Agencies*, Title 7, Chapter 3, requires each agency to review its unliquidated obligations at least once a year to reasonably assure itself that all transactions meeting the criteria of legally valid obligations have been included. In addition, EPA's Resource Management Directive 2520-03-P1 requires all responsible parties to conduct complete periodically—but at least annually—a review of all current and prior year unliquidated obligations to ensure that all recorded obligations are still valid and properly documented. According to the directive:

- An inactive obligation is one in which there has been no activity for 6 months or more (180 days).
- A valid obligation is one for which appropriated funds are still available for the purpose and time period specified, and for which an actual need still exists within the life of the appropriation.

EPA's Resource Management Directive 2520-03-P1 requires that all unneeded funds must be identified and deobligated no later than September 30 (annually). The directive also states that all responsible officials must certify that their office/region completed their inactive obligations review and took the necessary actions to deobligate the funds. Two certifications are required: (a) the FMFIA Assurance Letter, which was due August 15, 2014, according to the agency's fiscal 2014 assurance letter guidance; and (b) the Review of Unliquidated Obligations Year-end Certification, which was due October 10, 2014, based on the agency's fiscal 2014 Year-End Closing Instructions. According to the assurance letter guidance, the Assurance Letter must include certification that the review of assigned unliquidated obligations has been completed and the necessary action has been taken to deobligate unneeded funds. The form also states that the year-end certification certifies that each office has deobligated unneeded funds.

We found that during the fiscal 2014 annual unliquidated obligations review, the agency identified unneeded funds totaling \$4.4 million which remained open as of September 30, 2014, and also as of October 8, 2014—the completion date of our analysis. Specifically:

• During our analysis of the agency's unliquidated obligations certifications, we found that several regions and headquarters' program offices identified inactive unliquidated obligations for deobligation totaling \$4.4 million. However, timely action was not taken to deobligate the funds before or on September 30, 2014, and before the October 10, 2014, certification due date.

Table 1: Funds for deobligation

Program offices/regions	Amount
Office of the Administrator	\$72,916.54
Office of Air and Radiation	98,902.82
Office of Administration and Resources Management	172,759.01
Office of Enforcement and Compliance Assurance	\$6,159.11
Office of Environmental Information	3,638,706.39
Office of Chemical Safety and Pollution Prevention	3,829.94
Office of General Counsel	4,405.77
Office of International and Tribal Affairs	4,117.00
Office of Research and Development	24,374.70
Office of Solid Waste and Emergency Response	211,523.58
Office of Water	22,435.27
Region 4	4,080.04
Region 5	239.94
Region 6	12,148.09
Region 7	78,615.35
Region 10	8,689.83
Total	\$4,363,903.38

Source: OIG analysis.

- The Enterprise Desktop Solutions Division in the Office of Technology Operations and Planning of the Office of Environmental Information identified \$2.3 million in unneeded working capital unliquidated obligation funds for deobligation. The division had not completed processing the unliquidated obligations within the required deadline date. Similarly, the National Computer Center in in the Office of Technology Operations and Planning identified \$1.3 million in unneeded unliquidated obligations funds for deobligation. The National Computer Center had not processed deobligations for the unliquidated obligations by the National Computer Center's deadline date.
- Region 7 identified \$78,615 in simplified acquisitions, contracts and/or training unliquidated obligations, but did not deobligate them by their due date. The region noted on its unliquidated obligations certification that the funds were not deobligated due to the loss of resources under Voluntary Early Retirement Authority/Voluntary Separation Incentive Payment.
- Other program offices and regions noted in their certification letters that processing of their identified unliquidated obligations were incomplete as of their certification dates.

By not taking timely and appropriate action to deobligate unneeded funds, EPA has no assurance that the unliquidated obligations are accurate and represent valid and viable obligations affecting the financial statements. Furthermore, inadequate unliquidated obligation reviews could affect the financial statements by not identifying unneeded funds that should be deobligated. The deobligation of these funds would allow for more effective utilization of resources for other environmental purposes.

Recommendation

We recommend that the Chief Financial Officer

26. Require headquarters program offices and regional offices to deobligate unneeded funds identified during the annual unliquidated obligation reviews.

Agency Comments and OIG Evaluation

The agency agreed with our findings and recommendations.

10 – EPA Needs to Consistently Enforce Restricted Entry Access to Server Rooms

The EPA did not consistently enforce restricted access at the Las Vegas Finance Center (LVFC) and the Andrew W. Breidenbach Environmental Research Center (AWBERC) server rooms. We found that personnel were granted access to server rooms without proper approval and that unauthorized personnel had access to a server room door. Specifically, a contractor was granted access to the LVFC server room without the office director's approval. Additionally, we noticed that the approved access list for AWBERC's rear server room door did not match the computer access list in the Facility Commander software, which allowed unauthorized staff to use the server room door.

National Institute of Standards and Technology (NIST) Special Publication (SP) 800-53, Revision 4, April 2013, Security and Privacy Controls for Federal Information Systems and Organizations, PE-2, Physical Access Authorizations, states that the organization develops, approves and maintains a list of individuals with authorized access to the facility where the information system resides; reviews the access list detailing authorized facility access by individuals; and removes individuals from the facility access list when access is no longer required. EPA Chief Information Officer Transmittal No. 12-003, Information Security - Interim Physical and Environmental Protection Procedures, V1.9, August 6, 2012, states that, "Physical access authorizations for all physical access points (including designated entry/exit points) to the facility where the information system resided must be enforced." In addition, the EPA's Operating Procedures for Management and Monitoring of the La Plaza Door Access Systems requires that, access to the LVFC server room must be authorized by the office director of LVFC or her designee. Finally, the Office of Administration and Resources Management (OARM)/Information Resources Management Division (IRMD), Server Room Access Procedure, dated January 30, 2013, states, "Server room access shall be limited to a list of personnel approved by the Authorizing Officials."

EPA management did not ensure personnel followed access control procedures outlined in standard operating procedures for the LVFC and AWBERC server rooms for granting, monitoring and removing access to its facilities. In Las Vegas, a contractor for the National Center for Radiation Field Operations was granted access to the LVFC server room without the LVFC director's signature on the authorization form. The authorization form was signed by the director of the National Center for Radiation Field Operations as required, but because the server room is under the control of the finance center, a signature from the office director of the finance center was required. As such, inappropriate access was granted to the server room without the required prior approval from the LVFC office director and access remained despite monthly door access reviews conducted by LVFC personnel.

In Cincinnati, the OARM/IRMD list of authorized personnel allowed to access AWBERC rear server room door did not match the computer access list in the Facility Commander system software, which is under the control of the OARM/Safety and Security Office. The OARM/IRMD access list contained three names, while the computer access list contained 10 names. This occurred because OARM/Safety and Security Office did not make the required changes once OARM/IRMD updated its access list. In both instances, according to the agency,

corrective actions were made to resolve the access control issues during our audit, but will not be verified by the audit team until the next audit cycle.

The Office of the Chief Financial Officer (OCFO) indicated it took corrective actions at LVFC and AWBERC to obtain approvals for personnel authorized to enter the server room and update personnel listing in the facility access system. EPA personnel at AWBERC corrected the noted weakness during our site visit. Due to the time constrains of our audit, we were unable to re-visit LVFC to validate the actions taken. However, a breakdown in OFCO's processes to ensure compliance with established policies and procedures ultimately contributed to the weaknesses we found. As such, it is incumbent upon management to routinely test its established control environment identify where it could be strengthened.

If agency personnel do not follow access control procedures, there is uncertainty as to whether all access privileges are authorized. This leaves agency IT assets vulnerable to unauthorized access and damage.

Recommendation

We recommend that the Chief Financial Officer:

- 27. Require the Information Security Officer to conduct an access control review with all offices that warehouse IT assets. This would include ensuring:
 - a. Appropriate approving officials approve access for all personnel entering the respective server rooms.
 - b. The offices update access rosters and post them according to local procedures.
 - c. The offices create plans of action and milestones within the EPA information security weakness tracking systems to track when the office would complete the access control review if the respective office is unable or lacks the capability to complete the review within the next 30 days.

Agency Comments and OIG Evaluation

The EPA concurred with our recommendation and indicated that LVFC completed a 100-percent certification of its door access in July 2014. However, management did not specify when it would remediate the weaknesses noted at the AWBERC server room. Management also did not indicate when the OCFO Information Security Officer would conduct or coordinate an access control review at all locations that operate IT assets on behalf of the OCFO. We consider Recommendation 27 to be unresolved pending the agency's response to the final report.

11 – EPA Needs to Ensure that Its Information Technology Assets Are Properly Monitored and Secured

The EPA did not ensure that IT assets at the LVFC server room, AWBERC server room, and RTP National Computer Center computer room were properly monitored and secured. We found that a card reader located at the LVFC server room did not consistently log or document alerts of attempts by unauthorized users to gain access, while server racks within the CFC's AWBERC telecommunication room and the National Computer Center computer room were unlocked.

NIST SP 800-53, Revision 4, April 2013, Security and Privacy Controls for Federal Information Systems and Organizations, PE-3, Physical Access Control, states that the organization employs guards and/or alarms to monitor every physical access point to the facility where information systems reside, and uses lockable physical casings to protect information system components from unauthorized physical access. EPA Chief Information Officer Transmittal No. 12-003, Information Security – Interim Physical and Environmental Protection Procedures, V1.9, May 4, 2012, states that: (1) physical access devices must be functioning properly; and (2) all equipment that stores, processes, or transmits EPA information must be located in an appropriate locked rack, room or enclosure.

EPA management did not periodically test the card reader to the LVFC server room to ensure it was consistently logging access to the server room. This meant that attempts by unauthorized personnel were not always logged and documented in the physical access control tracking software. In Cincinnati, the server room racks in the AWBERC telecommunication room were unlocked, as well as the server racks in the National Computer Center computer room. Unlocked server racks leave information technology assets vulnerable to tampering and damage. Officials at the RTP and Cincinnati locations stated that they believed the information technology assets were secure because they were in a controlled area and only authorized personnel have access to the areas where the server racks are located. Although, personnel have authorized access to the server room and computer room, not all personnel have authorized access to the same information technology assets. As a result, information technology assets are exposed to unauthorized personnel.

Subsequent to our site visits, OCFO indicated that it took corrective action to replace and test the faulty card reader within the LVFC. However, due to the time constraints of our audit, we were unable to re-visit the LVFC to verify that the actions taken remediated the problem. Ultimately, the lack of a regular process to test the LVFC card reader system is what lead to management not discovering the faulty card reader before our visit. It is incumbent upon management to regularly review its control environment to determine where it could be strengthened. If agency personnel do not follow security control procedures in monitoring and securing information technology assets, this leaves agency information technology assets vulnerable to unauthorized access and damage.

Recommendations

We recommend that the Chief Financial Officer:

- 28. Require LVFC to implement a process to regularly test the card reader system within the finance center.
- 29. Require the Information Security Officer to conduct an access control review with all offices that warehouse IT assets. This would include ensuring all offices:
 - a. Lock all server racks to prevent unauthorized access.
 - b. Create plans of action and milestones within the EPA information security weakness tracking systems to track the security of server racks if the respective office is unable to immediately or lacks the capability to lock the server racks within the next 30 days.

Agency Comments and OIG Evaluation

EPA concurred with our recommendations. Management indicated that LVFC would implement a quarterly process to test card readers within the finance center. We consider Recommendation 28 to be resolved. Management also indicated that AWBERC took steps to remediate the identified weakness. However, management did not indicate when the National Computer Center would remediate the identified weakness or when the OCFO Information Security Officer would conduct or coordinate a review of card readers and security of server racks at all locations that operate IT assets on behalf of the OCFO. We consider Recommendation 29 to be unresolved pending the agency's response to the final report.

12 – EPA Needs to Establish Procedures for Protecting Information Technology Assets From Environmental Threats

The EPA lacks processes to enable personnel to monitor environmental factors that are used to protect IT assets. Specifically, finance center server rooms lack processes to protect IT assets from temperature and humidity damage. Additionally, one finance center had incorrectly installed water sensors, making the servers vulnerable to flooding before personnel could be alerted to the problem.

NIST SP 800-53A, Revision 1, *Guide for Assessing the Security Controls in Federal Information Systems and Organizations*, June 2010, PE-14, *Temperature and Humidity Controls*, specifies ensuring that temperature and humidity levels within the facility where information systems reside be defined, maintained and monitored by the organization. Additionally, NIST SP 800-53, Revision 4, *Security and Privacy Controls for Federal Information Systems and Organizations*, April 2013, PE-18, *Location of Information System Components*, specifies that information system components be positioned to minimize potential damage from environmental hazards such as flooding.

EPA finance center IT personnel rely on preventative maintenance measures performed on environmental monitoring equipment located in the server rooms to ensure thresholds and alert triggers are established and implemented. However, these humidity and temperature thresholds—the lowest and highest levels the server room temperature can reach before alerting relevant personnel—were undocumented and, in one case, humidity monitoring was not implemented at all. While periodic servicing of environmental monitoring equipment and checks by IT personnel are performed, these checks did not always provide assurance that the equipment was operating as management intended because management had not approved the specific measures the equipment checker and equipment were to meet. Additionally, we found personnel placed water sensors above the lowest shelf on one server rack. The placement of this sensor prevented personnel from being notified of possible water issues before damage could have happened to the IT equipment located on the lower shelf of the server rack.

Lack of environmental monitoring and established thresholds for temperature and humidity increase the likelihood that damage to EPA servers from environmental factors goes undetected before serious harm is caused. Additionally, the inability to detect and alert IT personnel about server room flooding increases the likelihood of damage to the server room and IT equipment, and could result in a disruption of business operations. In both cases, the potential damage posed to the EPA production servers housed in the finance center server rooms puts the availability of the EPA's financial data at risk.

Recommendations

We recommend that the Chief Financial Officer:

- 30. Require the Information Security Officer to coordinate with the responsible offices that warehouse or manage information technology assets for CFC to:
 - a. Implement a process for monitoring humidity levels in the Norwood server room.
 - b. Reposition the water sensors in the Norwood server room at the appropriate height to prevent water damage to servers.
- 31. Require the Information Security Officer to coordinate with the responsible offices that warehouse or manage information technology assets for the LVFC, CFC and RTP Finance Center to:
 - a. Establish and document threshold levels for temperature and humidity monitoring in the server rooms.
 - b. Create plans of action and milestones within the EPA information security weakness tracking systems to track the remediation of the noted environmental control weaknesses if the respective office is unable to immediately correct, or lacks the capability to correct, the weakness within the next 30 days.
- 32. Require the Information Security Officer to develop a process to monitor the completion of all plans of action and milestones that were entered into the EPA information security weakness tracking system.

Agency Comments and OIG Evaluation

The EPA concurred with our recommendations. The EPA indicated it implemented humidity monitoring and adjusted the flood sensors at the Norwood server room. We consider Recommendation 30 to be resolved. Management also indicated it resolved noted weaknesses at the AWBERC server rooms. Management also indicated that the LVFC and RTP Information Security Officers would coordinate with responsible individuals to resolve weaknesses at their respective locations. However, management did not provide a date when the Information Security Officers would complete this action and management did not provide a date when the office Information Security Officers would ensure all open security weaknesses are entered into the agency security weakness tracking system. As such, we consider Recommendations 31 and 32 to be unresolved pending the agency's response to the final report.

13 – EPA Needs to Configure Server Room Cameras to Fully Monitor Information Technology Assets

Closed circuit television (CCTV) system cameras at the EPA finance centers do not provide enough visibility to monitor production servers and valuable IT assets for unauthorized changes. We found that CCTV cameras within one server room did not monitor the racks containing EPA production servers and other IT assets. Additionally, the storage time for those CCTV cameras' feeds did not provide the required 30-day playback time. We also observed an EPA server room whose visibility was controlled by a non-automated light switch that was not coordinated with the CCTV system. Lastly, one server room lacked consistent lighting to ensure server room activity could be recorded.

NIST SP 800-53, Revision 4, *Guide for Assessing the Security and Privacy Controls for Federal Information Systems and Organizations*, April 2013, PE-6, *Monitoring Physical Access*, specifies that physical access to information systems be monitored in order to detect and respond to security incidents. Additionally, the Statement of Work pertaining to the EPA Cincinnati Security Management Program Contract for CCTV monitoring states that video for server rooms be stored for up to 30 days. Finance center personnel stated that the server room video is required to be searchable for up to 30 days to investigate unauthorized changes made to IT assets not initially detected.

EPA management did not ensure that full visibility of IT assets were captured by server room CCTV camera feeds. Management relied upon established access control procedures (e.g., card readers, visitor logs and access rosters) to prevent unauthorized individuals from entering the server room. However, these controls would not help detect when someone had unauthorized access to equipment in the server room or made unauthorized changes to equipment because we found that the posted access roster did not match the individuals who had access to the server room and the server room cabinets were not always locked. Furthermore, the digital video recording storage space is not large enough to record 30 days' worth of video due to the amount and quality of camera feeds shared on a single server room camera server. The EPA server room with impaired video recording quality had its lighting controlled by a non-automated light switch that was not coordinated with the CCTV system. Therefore, someone could enter the room and not be seen on camera or turn off the lift to mask their actions.

While the EPA monitors the entrances of server rooms, visibility of the entire room, including the server racks, is needed. Without this visibility, security personnel will not have the evidence to discover the source of incidents affecting IT assets housed in the server room. Sufficient storage of server room CCTV video is also needed for review and to respond to security incidents not detected at the time of occurrence. Without ample storage and playback time, facilities management will not have enough video to evaluate evolving security incidents. These vulnerabilities could expose EPA assets to unauthorized changes, thus jeopardizing the confidentiality, integrity and availability of the EPA's financial data.

Recommendation

We recommend that the Chief Financial Officer:

- 33. Require the Information Security Officer to coordinate with the responsible offices within the Office of Administration and Resources Management to develop and implement a strategy to improve CCTV coverage for the OCFO's IT assets. The improved CCTV coverage and strategy should include:
 - a. Improving camera-monitoring systems at the AWBERC server room to increase visibility of the server racks and within the telecomm room and to coordinate monitoring of the Norwood server room with automated lighting.
 - b. Increasing CCTV monitoring storage time to meet EPA-approved storage requirements detailed in the EPA's Cincinnati Security Management Program Contract.
 - c. Requiring offices to create plans of action and milestones within the EPA's information security weakness tracking system to track the completion of any CCTV improvement tasks that cannot be completed within the next 30 days.
 - d. Developing a process to monitor the completion of all plans of action and milestones that were entered into the EPA information security weakness tracking system.

Agency Comments and OIG Evaluation

EPA concurred with our recommendation. EPA indicated that it increased the video retention period for the AWBERC server room and made several additional upgrades to the video cameras. We consider Recommendation 33 to be resolved.

14 – EPA Needs to Document Management's Approval for Authorizing Changes to the Accounting Posting Module

The EPA lacks management's written approval for authorizing changes to the Compass accounting posting model to prevent unauthorized changes. OCFO does not officially document management's approval when making updates to the recording of general ledger account activity within the Compass accounting posting module. The Government Accountability Office's *Standards for Internal Control in the Federal Government* (November 1999) states that all transactions and significant events need to be clearly documented. OMB Circular A-123, Revisions to OMB Circular A-123, Management's Responsibility for Internal Control (December 2004), states that management's control activities such as proper authorization and appropriate documentation are internal controls that help safeguard against unauthorized use of assets.

OCFO's RAS maintains a tracking document that identifies unusual postings to general ledger accounts based on RAS internal analytical reviews and inquiries submitted by agency personnel through the OCFO Help Desk. RAS management indicated that after RAS accountants conduct thorough research on each activity, RAS meets bi-weekly to discuss any potential updates to the accounting posting model. RAS management indicated that, during these meetings, management will verbally agree to any changes that need to be made to the accounting posting model. However, there was no documentation, such as meeting minutes or management's written approval or signage on the tracking sheet which demonstrates managerial approval has been granted to update the accounting posting module to properly record and post transactions to the appropriate general ledger accounts. Management has limited assurance that any changes made to the posting model were made based on their approvals. Written approvals will add a layer of accountability for such significant events since updating the accounting posting module affects the recording of general ledgers accounts and, ultimately, the fair presentation of the EPA's financial statements.

Recommendation

We recommend that the Chief Financial Officer:

34. Maintain written documentation that demonstrates management has approved changes to the Compass accounting posting module.

Agency Comments and OIG Evaluation

EPA concurred with our recommendation and indicated it implemented a procedure to document approved changes to the posting models. We consider Recommendation 34 to be resolved.

Attachment 2

Compliance With Laws and Regulations

Table of Contents

15	EPA Did Not Comply With Federal Accounting Standards	
	for Recording Interest	45
16	EPA's 2014 FMFIA Annual Assurance Statement Is Inaccurate	48

15 – EPA Did Not Comply With Federal Accounting Standards for Recording Interest

The EPA did not record all applicable interest for some Superfund, installment and grant accounts receivable in the accounting system as required by applicable laws, federal accounting standards and EPA policy. The EPA did not record the proper interest due to Compass accounting system problems and nonconformance to the terms in the receivable legal source documents. By not recording all applicable interest, the EPA did not collect all the funds to which it was entitled and did not comply with applicable laws, federal accounting standards and EPA policy. The Comprehensive Environmental Response, Compensation, and Liability Act (CERCLA) Section 107 states that the amounts recoverable in an action under this section shall include interest on the amounts recoverable. Such interest shall accrue from the later of the date payment of a specified amount is demanded in writing or the date of the expenditure concerned.

The Debt Collection Act of 1982 [Public Law 97-365, Section 11(e)(1)] addresses the collection of amounts owed to the federal government and provides for a minimum annual rate of interest to be charged on overdue debts owed.

SFFAS No. 1, *Assets and Liabilities*, paragraph 53, states that interest receivable should be recognized for the amount of interest income earned but not received for an accounting period.

The EPA Resources Management Directive Systems 2550D, Chapter 14, *Superfund Accounts Receivable and Billings*, page 14, states that pursuant to Section 107 of CERCLA, the EPA will assess interest on all overdue amounts.

The EPA Resources Management Directive Systems 2540-9-P2, *Non-Federal Delinquent Debt*, pages 6-7, directs the agency to assess and record overdue interest, handling and penalty charges in 30-day increments for late payments as appropriate. The finance centers calculate interest, handling and penalty charges manually, or rely on the agency financial management system to automatically calculate and post all charges. The EPA Resources Management Directive Systems 2540-9-P1, *Billing and Collecting*, pages 6-7, directs the EPA to assess interest, handling and penalty charges on audit disallowances not paid by the debtor within 30 days from the date of the letter.

The EPA did not record all applicable interest for seven Superfund receivables, six installment receivables and one grant receivable in the accounting system. Table 2 lists the receivables without all applicable interest recorded that we identified during our fiscal 2014 review through June 30, 2014.

Table 2: Receivables without all applicable interest recorded

Bill number	Bill type	Reason for unrecorded interest					
Superfund Receivables							
SN 2791426T0035	Superfund oversight	Compass did not accrue interest					
SN 2721326S0027	Superfund oversight	Did not follow legal document terms					
SN 2721226S0021	Superfund oversight	Did not follow legal document terms					
SN 2700733S041	Superfund oversight	Compass did not accrue interest					
SN 042602T048X	Superfund oversight	Compass deleted interest					
SN 042602T049X	Superfund oversight	Compass deleted interest					
SF 2731429T0067	Superfund cost recovery	Waive interest flag not unchecked					
Installment Receivables							
SN 2711429S0008	Superfund cost recovery	Compass functionality					
SN 2721329S0039	Superfund cost recovery	Compass functionality					
NN EPAE-5:09-CV-00272	Fine and penalty	Compass functionality					
NN EPAK-6:13-CV-02188	Fine and penalty	Compass functionality					
NN FIFRA-01-2012-0043	Fine and penalty	Compass functionality					
NN CWA-08-2014-0018	Fine and penalty	Compass functionality					
Grant Receivable	Grant Receivable						
LG 3314AR107	Grant ineligible costs	Did not follow legal document terms					

Source: OIG analysis of EPA data.

Compass system problems and finance center nonconformance to the terms in the accounts receivable legal source documents contributed to the noncompliance. Specifically:

- Compass was unable to calculate and record interest on installment receivables. Finance
 center staff manually entered installment interest either from calculations in billing
 documents, or on a cash basis upon payment receipt.
- Compass has periodically either deleted or stopped recording Superfund interest.
 Compass deleted some Superfund interest for at least two receivables in June 2014.
 Compass stopped recording Superfund interest from December 2013 to January 2014. In the prior fiscal year, the EPA reported that a Compass defect removed the interest from CFC Superfund bills from December 2012 until February 2013, when the EPA fixed the defect.
- Due to Compass configurations for Superfund receivables where interest is compounded, CFC must manually mark Superfund receivables in order for interest to accrue when receivables reach the due date. CFC marks past due receivables by unchecking the waive interest flag in Compass. For some Superfund receivables, Compass did not record interest after CFC unchecked the flag when receivables became past due.
- Finance center staff did not always follow the language in the legal source documents that contained the terms and instructions for recording principal and interest receivable.
 - ✓ Finance center staff relied on instructions from the EPA attorneys for assessing interest. If the EPA attorneys did not notify staff of interest assessments, the staff did not record the interest.

✓ Finance center staff did not record the correct document date for grant receivable audit disallowance documents not received timely and used the Compass entry date as the account receivable document date.

When the EPA did not record the interest, the agency did not collect all the funds to which it was entitled and did not comply with applicable laws, federal accounting standards and EPA policy.

Recommendations

We recommend that the Chief Financial Officer:

- 35. Instruct CFC to perform an analysis of delinquent receivables to determine whether interest is being properly recorded in Compass in accordance with the applicable laws, federal accounting standards and EPA policy, and record any unrecorded interest.
- 36. Instruct CFC to follow the terms in the legal source documents when recording interest receivables.
- 37. Instruct LVFC to follow EPA policy and the terms of the legal source document and record the document effective date in Compass as the account receivable document date for grant receivables.
- 38. Determine and correct the cause of Compass system problems related to Superfund and installment interest.

Agency Comments and OIG Evaluation

The agency agreed with our findings and recommendations.

16 - EPA's 2014 FMFIA Annual Assurance Statement Is Inaccurate

In May 2014, the EPA identified a \$193 million error in its capitalized software accounts, which resulted in the restatement of its fiscal 2013 financial statements. In spite of this material error, the EPA did not report capitalized software as a material weakness in its draft fiscal 2014 FMFIA Annual Assurance Statement. OMB Circular A-123 defines material weaknesses in internal control as a "Reportable condition, or combination of reportable conditions, that results in more than a remote likelihood that a material misstatement of the financial statements, or other significant financial reports, will not be prevented or detected." OMB Circular A-123 also states that "management is precluded from concluding that the agency's internal control is effective (unqualified statement of assurance) if there are one or more material weaknesses." While EPA management is restating the fiscal 2013 financial statements, the agency does not consider this software capitalization error to be a material weakness. Because the EPA did not report capitalized software as a material weakness in its initial fiscal 2014 draft FMFIA Annual Assurance Statement, the agency is not in compliance with FMFIA reporting requirements. Subsequently, the agency agreed to declare weaknesses over software as a material weakness.

As part of the agency's OMB Circular A-123 review the EPA evaluated accounting for capital software. The A-123 review found several significant internal control deficiencies in accounting for capital software:

- "Transactions were not entered into the system [EPA's accounting system].
- "Incorrect accounting entries were entered in the system.
- "Transaction entries plugged in system."

The EPA's accounting for capital software resulted in significant adjusting entries, material misstatement of the financial statements, and a restatement of the fiscal 2013 financial statements. OMB Circular A-123 defines material weaknesses in internal control as a "reportable condition, or combination of reportable conditions, that results in more than a remote likelihood that a material misstatement of the financial statements, or other significant financial reports, will not be prevented or detected." The EPA's capitalized software error clearly meets the OMB Circular A-123 definition of a material weakness because this error necessitated a restatement of the fiscal 2013 financial statements.

The agency determined that accounting for personal property and software is an agency-level weakness in its revised draft FY 2014 Integrity Act report. We have advised the agency that the capitalized software error is a material weakness. OMB Circular A-123 also states that "management is precluded from concluding that the agency's internal control is effective (unqualified statement of assurance) if there are one or more material weaknesses." Since the capitalized software error is a material weakness, the EPA's FMFIA Assurance Statement cannot state that there is a reasonable assurance that the EPA's internal controls were operating effectively.

Recommendation

We recommend that the Chief Financial Officer:

- 39. Comply with the material weakness reporting requirements as prescribed by OMB Circular A-123, which are:
 - a. Material weaknesses and a summary of corrective actions shall be reported to OMB and Congress through the Performance and Accountability Report.
 - b. Progress against corrective action plans should be periodically assessed and reported to agency management.

Agency Comments and OIG Evaluation

The agency agreed with our recommendations. However, the agency disagreed with the facts of our finding, stating it believed that the draft Annual Financial Report language was misinterpreted by the OIG. The agency indicated the noncompliance was an agency-level weakness. The OIG still believes the issue is a material weakness. EPA Order 1000.24 CH2, *Management's Responsibility for Internal Control*, defines an agency weakness as a control deficiency that does not reach the level of materiality of a material weakness. Therefore, reporting the material weakness as an agency-level weakness is inaccurate and does not comply with the FMFIA reporting requirement. Subsequently, the agency agreed to declare weaknesses of its accounting for software a material weakness.

Status of Prior Audit Report Recommendations

The EPA is continuing to strengthen its audit management to address audit follow-up issues and complete corrective actions expeditiously and effectively to improve environmental results. The Chief Financial Officer is the agency follow-up official and is responsible for ensuring that corrective actions are implemented. EPA Manual 2750, Audit Management Procedures, is a comprehensive audit management guide that addresses OIG, Government Accountability Office, and Defense Contract Audit Agency audits. OCFO continued to issue a quarterly report that highlights the status of management decisions and corrective actions. This report is shared with program office and regional managers throughout the agency to keep them informed of the status of progress on their audits. Additionally, OCFO continued to conduct reviews of national and program offices, which it initiated in fiscal 2009. The reviews focus on offices' audit follow-up procedures and their use of the Management Audit Tracking System. The reviews are designed to promote sound audit management; increase agency awareness of, and accountability for, completing unimplemented corrective actions; and ensure that audit follow-up data are accurate and complete. OCFO completed four of these on-site reviews in fiscal 2014, including two regional offices and two national program offices. These reviews will be performed on an ongoing, rotating basis.

The agency has continued to make progress in completing corrective actions from prior years. The status of issues from prior financial statement audits and other audits with findings and recommendations that could have a material effect on the financial statements, and have corrective actions that are not completed or have not been demonstrated to be fully effective, are listed in the following table.

Table 3: Significant deficiencies—Issues not fully resolved

- Posting Models in Compass Materially Misstated General Ledger Activities and Balances In fiscal 2012, the EPA materially misstated general ledger activity and balances due to incorrect posting models. The EPA corrected posting model errors that were identified during fiscal 2012. However, during fiscal 2014, we continued to find posting model errors. While the agency has corrected the errors identified in fiscal 2014, such errors will continue to occur until the EPA conducts a diligent review of the posting models. The EPA has implemented corrective actions to correct activity in accounts incorrectly impacted by improper posting models, develop internal control procedures to confirm the proper accounts are impacted for transactions, and perform analytical reviews of account activity on a quarterly basis to verify account activity is reasonable. The EPA's remaining corrective action is to complete a thorough review of all posting models.
- Compass Reporting Limitations Impair Accounting Operations and Internal Controls
 The EPA did not agree that the reporting limitations we identified in fiscal 2012 in several accounting
 areas significantly impair the effectiveness of the agency's accounting operations and internal
 controls. However, the EPA stated that it will continue to analyze the agency's reports, identify any
 concerns and develop new reports for users as needed. In fiscal 2014, the EPA had not developed
 reports at the security organization level needed to reconcile accounts receivable, update allowance
 for doubtful account estimates, and reconcile property financial data in Compass to the property
 management data in Maximo. The EPA needs to complete corrective action in these areas to develop
 reports to provide users with accurate data on a timely basis.

• EPA Should Improve Compliance With Internal Controls for Accounts Receivable
During fiscal 2012, we found that CFC did not timely receive accounts receivable judicial legal
documents from DOJ and the EPA. In fiscal 2013, the EPA revised agency accounts receivable
guidance to remove the requirement for Regional Legal Enforcement Offices to forward copies of
executed judicial orders to CFC within 5 workdays. In fiscal 2014, the EPA's Office of Enforcement
and Compliance Assurance, in conjunction with OCFO, met with DOJ and conducted quarterly
reviews of the timeliness in providing civil judicial documents to CFC. The Office of Enforcement and
Compliance Assurance reported its corrective action as completed. However, in fiscal 2014, we again
reported untimely receipt of accounts receivable legal documents as a significant
deficiency; therefore, EPA's corrective actions were not yet effective.

• Property Internal Controls Need Improvement

In our fiscal 2013 audit, we found that Compass did not sufficiently reject personal property information entries that were not accurate. As a result, the agency could possibly lose accountability and control over property. We identified personal property items for which the location was not properly identified, and items were physically located in accountable areas other than the locations identified in the property system. During fiscal 2014, we found that some capital property items valued at approximately \$1.1 million in RTP were not in the exact location as recorded in the Fixed Assets System. The EPA transferred the pieces of equipment to a new location, but did not update the system.

Compass and Maximo Cannot Be Reconciled

During fiscal 2013, we found that the EPA could not reconcile capital equipment property management data within its property management subsystem—Maximo—to relevant financial data within Compass. The inability to reconcile the property subsystem with Compass could compromise the effectiveness and reliability of financial reporting. The EPA could not reconcile Maximo and Compass because historical property data did not migrate properly from the Integrated Financial Management System to Compass. We recommended that the EPA develop procedures to reconcile capitalized property in the agency's system with Maximo. According to agency officials, they identified the need to develop additional procedures to reconcile capital property. The EPA is currently reviewing the policy and the target completion date is December 31, 2014.

In fiscal 2012, the EPA did not reverse approximately \$108 million of fiscal 2011 year-end expense accruals. The agency did not reverse the accrual transactions because the Compass posting configuration for the applicable fund category was inaccurate. By not reversing the accruals timely, the EPA materially overstated the accrued liability and expense amounts in the quarterly financial statements. EPA's Policy Announcement No. 95-11, *Policies and Procedures for Recognizing Year-End Accounts Payable and Related Accruals*, require the agency to "recognize and report all accounts payable and related accruals in its year-end financial reports." In our final audit report issued November 16, 2012, we recommended that the agency update the EPA's Policy

EPA Should Improve Controls Over Expense Accrual Reversals

Announcement 95-11 to require recommended that the agency update the EPA's Policy Announcement 95-11 to require reconciliations of accruals and accrual reversals. Agency officials concurred with our finding and recommendations and took corrective action by implementing an independent review of the fiscal 2012 accruals and reversals. The EPA also performed accrual reviews prior to the issuance of the fiscal 2013 quarterly financial statements. In the fiscal 2013 audit, the EPA extended the target due date to update Policy Announcement No. 95-11 until June 2014. However, during the fiscal 2014 audit, the EPA further extended the target due date to not update the policy until December 31, 2015, due to the additional workload and resource constraints.

• Financial Management System User Account Management Needs Improvement
EPA had previously considered these recommendations closed; however, OCFO agreed in fiscal
2014 to develop alternative corrective action for Recommendation 27. OCFO is in the process of
developing our proposal. Regarding Recommendation 32, OCFO has been receiving automated
human resources data/reports and is working with OARM on the implementation of the Human
Resources Line of Business which will further respond to this recommendation.

Source: OIG analysis.

Status of Current Recommendations and Potential Monetary Benefits

RECOMMENDATIONS

POTENTIAL MONETARY BENEFITS (in \$000s)

Rec. No.	Page No.	Subject	Status ¹	Action Official	Planned Completion Date	Claimed Amount	Agreed To Amount
1	14	Require project officers to track and accumulate software costs by project from inception through date placed in service.	0	Assistant Administrator for Administration and Resources Management	3/31/15		
2	14	Require the Reporting and Analysis Staff to coordinate with Office of Administration and Resources Management project officers to receive software project cost support once placed into service.	0	Chief Financial Officer	10/31/18		
3	14	Document and support project costs for all software costs placed into service over the past 7 years.	0	Chief Financial Officer	10//31/18		
4	17	Capitalize and book the RTP lab renovation costs and calculate depreciation.	0	Chief Financial Officer	11/30/14		
5	17	Improve and maintain support for how EPA lab renovation projects are funded.	0	Chief Financial Officer	3/31/16		
6	17	Review funding sources of all current and future lab renovations to ensure correct funding is utilized.	0	Chief Financial Officer	3/31/16		
7	17	Develop policies and procedures for capital improvements/betterments to real property, specifically, to address EPA lab renovations which could include bulk purchases of equipment and funding from agency program appropriations other than the B&F appropriation.	0	Chief Financial Officer	3/31/16		
8	17	Request the Office of General Counsel to determine whether the legal opinion referenced herein represents a legally acceptable position regarding the definition of "construction," and provides adequate examples to guide determinations of when renovation work should be funded out of agency program appropriations (e.g., S&T) or B&F funds.	0	Chief Financial Officer	3/31/15		
9	19	Require the Director, Facilities Management and Services Division, to update inventory records according to EPA's Property Bulletin No. 14-004.	0	Assistant Administrator for Administration and Resources Management	12/1/14		
10	19	Require the Director, Facilities Management and Services Division, to identify the personal property records missing from the agency's property management system and record them in the system.	0	Assistant Administrator for Administration and Resources Management	12/1/14		

Rec. No.	Page No.	Subject	Status ¹	Action Official	Planned Completion Date	Claimed Amount	Agreed To Amount
11	19	Require the Director, Facilities Management and Services Division, to conduct Board of Survey investigations more frequently to adequately address missing and uninventoried property. Document the results of Board of Survey investigations and update the property management records accordingly.	0	Assistant Administrator for Administration and Resources Management	12/1/14		
12	21	Research and resolve differences between Compass and the property management system timely.	0	Chief Financial Officer	9/30/15		
13	21	Require the Office of Administration, Facilities Management and Services Division, to verify the correctness and update all capitalized property records in the official property system as required.	0	Assistant Administrator for Administration and Resources Management	5/30/15		
14	23	Require project officers to approve federal disbursements timely.	0	Assistant Administrator for Administration and Resources Management	3/31/15		
15	23	Require CFC staff to follow up with project officers and regions to obtain the necessary disbursement approvals and information needed to clear transactions timely from the federal budget clearing (suspense) account.	0	Chief Financial Officer	3/31/15		
16	25	Reclassify the \$11.3 million collection from the Environmental Services Special Fund to the fines and penalties fund using appropriate entries to ensure that current year general ledger accounts and financial statements are properly stated.	С	Chief Financial Officer	9/10/14		
17	27	Require enforcement officers to include CFC on the stipulated penalty letters mailing list.	0	Assistant Administrator for Enforcement and Compliance Assurance	5/31/15		
18	27	Remind personnel to timely forward legal documents or administrative settlement agreements to the finance center.	0	Assistant Administrator for Enforcement and Compliance Assurance	5/31/15		
19	27	Work with the DOJ to forward DOJ legal documents timely to CFC.	С	Assistant Administrator for Enforcement and Compliance Assurance	3/28/14		
20	27	Work with the Office of Enforcement and Compliance Assurance to update EPA Superfund guidance to require originating offices to timely forward the Superfund Accounts Receivable Control Forms to the finance center.	0	Chief Financial Officer	9/30/15		
21	28	Require the Office of Grants and Debarment to instruct personnel to forward source documents for grant disallowed costs timely to the finance center even if the bill is under dispute or in negotiation for a payment plan.	С	Assistant Administrator for Administration and Resources Management	11/16/12		
22	28	Require the Office of Grants and Debarment to follow up to ensure that the EPA forwards the documents timely.	0	Assistant Administrator for Administration and Resources Management	1/31/15		

POTENTIAL MONETARY BENEFITS (in \$000s)

Rec. No.	Page No.	Subject	Status ¹	Action Official	Planned Completion Date	Claimed Amount	Agreed To Amount
23	31	Investigate variances between the general ledger control accounts and the accounts receivable subsidiary ledger bill detail and correct errors by recording entries to the control accounts and/or the accounts receivable bill detail, as needed.	0	Chief Financial Officer	12/31/14		
24	31	Reconcile federal and non-federal accounts receivable separately.	0	Chief Financial Officer	7/31/15		
25	31	Develop accurate reports for accounts receivable principal charges and non-principal charges.	С	Chief Financial Officer	7/30/14		
26	34	Require headquarters program offices and regional offices to deobligate unneeded funds identified during the annual unliquidated obligation reviews.	0	Chief Financial Officer	9/30/15	\$4,364	\$4,364
27	36	Require the Information Security Officer to conduct an access control review with all offices that warehouse IT assets. This would include ensuring: a. Appropriate approving officials approve access for all personnel entering the respective server rooms. b. The offices update access rosters and post them according to local procedures. c. The offices create plans of action and milestones within the EPA information security weakness tracking systems to track when the office would complete the access control review if the respective office is unable or lacks the capability to complete the review within the next 30 days.	U	Chief Financial Officer			
28	38	Require LVFC to implement a process to regularly test the card reader system within the finance center.	0	Chief Financial Officer	12/31/14		
29	38	Require the Information Security Officer to conduct an access control review with all offices that warehouse IT assets. This would include ensuring all offices: a. Lock all server racks to prevent unauthorized access. b. Create plans of action and milestones within the EPA information security weakness tracking systems to track the security of server racks if the respective office is unable to immediately or lacks the capability to lock the server racks within the next 30 days.	U	Chief Financial Officer			

POTENTIAL MONETARY BENEFITS (in \$000s)

Rec. No.	Page No.	Subject	Status¹	Action Official	Planned Completion Date	Claimed Amount	Agreed To Amount
30	40	Require the Information Security Officer to coordinate with the responsible offices that warehouse or manage information technology assets for CFC to:	С	Chief Financial Officer	10/31/14		
		 a. Implement a process for monitoring humidity levels in the Norwood server room. b. Reposition the water sensors in the Norwood server room at the appropriate height to prevent water damage to servers. 					
31	40	Require the Information Security Officer to coordinate with the responsible offices that warehouse or manage information technology assets for the LVFC, CFC and RTP Finance Center to:	U	Chief Financial Officer			
		 a. Establish and document threshold levels for temperature and humidity monitoring in the server rooms. b. Create plans of action and milestones within the EPA information security weakness tracking systems to track the remediation of the noted environmental control weaknesses if the respective office is unable to immediately correct, or lacks the capability to correct, the weakness within the next 30 days. 					
32	40	Require the Information Security Officer to develop a process to monitor the completion of all plans of action and milestones that were entered into the EPA information security weakness tracking system.	U	Chief Financial Officer			

Rec. No.	Page No.	Subject	Status ¹	Action Official	Planned Completion Date	Claimed Amount	Agreed To Amount
33	42	Require the Information Security Officer to coordinate with the responsible offices within the Office of Administration and Resources Management to develop and implement a strategy to improve CCTV coverage for the OCFO's IT assets. The improved CCTV coverage and strategy should include:	С	Chief Financial Officer	9/30/14		
		 a. Improving camera-monitoring systems at the AWBERC server room to increase visibility of the server racks and within the telecomm room and to coordinate monitoring of the Norwood server room with automated lighting. b. Increasing CCTV monitoring storage time to meet EPA-approved storage requirements detailed in the EPA's Cincinnati Security Management Program Contract. c. Requiring offices to create plans of action and milestones within the EPA's information security weakness tracking system to track the completion of any CCTV improvement tasks that cannot be completed within the next 30 days. d. Developing a process to monitor the completion of all plans of action and milestones that were entered into the EPA information security weakness tracking system. 					
34	43	Maintain written documentation that demonstrates management has approved changes to the Compass accounting posting module.	С	Chief Financial Officer	11/1/14		
35	47	Instruct CFC to perform an analysis of delinquent receivables to determine whether interest is being properly recorded in Compass in accordance with the applicable laws, federal accounting standards and EPA policy, and record any unrecorded interest.	С	Chief Financial Officer	11/1/14		
36	47	Instruct CFC to follow the terms in the legal source documents when recording interest receivables.	0	Chief Financial Officer	7/31/15		
37	47	Instruct LVFC to follow EPA policy and the terms of the legal source document and record the document effective date in Compass as the account receivable document date for grant receivables.	0	Chief Financial Officer	1/31/15		
38	47	Determine and correct the cause of Compass system problems related to Superfund and installment interest.	0	Chief Financial Officer	11/30/14		

POTENTIAL MONETARY BENEFITS (in \$000s)

Rec. No.	Page No.	Subject	Status ¹	Action Official	Planned Completion Date	Claimed Amount	Agreed To Amount
39	49	Comply with the material weakness reporting requirements as prescribed by OMB Circular A-123, which are:	0	Chief Financial Officer	3/31/15		
		 a. Material weaknesses and a summary of corrective actions shall be reported to OMB and Congress through the Performance and Accountability Report. b. Progress against corrective action plans should be periodically assessed and reported to agency management. 					

O = Recommendation is open with agreed-to corrective actions pending.
 C = Recommendation is closed with all agreed-to actions completed.
 U = Recommendation is unresolved with resolution efforts in progress.

Agency Response to Draft Report

November 13, 2014

MEMORANDUM

SUBJECT: Response to Office of Inspector General Draft Audit Report No. OA-FY14-0281, "Audit

of EPA's Fiscal 2014 and 2013 (Restated) Consolidated Financial Statements," dated

November 10, 2014

FROM: David A. Bloom

Acting Chief Financial Officer

TO: Paul C. Curtis, Director

Financial Statement Audits

Thank you for the opportunity to respond to the issues and recommendations in the subject draft audit report. Following is a summary of the agency's overall position, along with its position on each of the report recommendations. We have provided high-level intended corrective actions and estimated completion dates to the extent we can.

AGENCY'S OVERALL POSITION

The agency concurs with all 39 recommendations. We have attached a technical comments document which explains the agency's position on several report findings.

AGENCY'S RESPONSE TO DRAFT AUDIT RECOMMENDATIONS

Agreements

No.	Recommendation	High-Level Intended Corrective Action(s)	Estimated Completion by Quarter and FY
1	Require project officers to track and accumulate software costs by project from inception through date placed in service.	Concur. OCFO will share a corrective action plan for personal property and software with the OIG in 2 nd quarter FY 2015.	March 31, 2015.
2	Require the Reporting and Analysis Staff to coordinate with Office of Administration and Resources Management project officers to receive	Concur. OCFO will share a corrective action plan for personal property and software with the OIG in 2 nd quarter FY 2015.	October 31, 2018.

	software project cost support once placed into service.		
3	Document and support project costs for all software costs placed into service over the past 7 years.	Concur. OCFO will share a corrective action plan for personal property and software with the OIG in 2 nd quarter FY 2015.	October 31, 2018.
4	Capitalize and book the RTP lab renovation costs and calculate depreciation.	Concur. OCFO has booked the lab renovation costs and calculated the requisite depreciation.	Completed November 2014.
5	Improve and maintain support for how EPA lab renovation projects are funded.	Concur. OCFO will review and revise policies and procedures to clarify how EPA lab renovation projects are funded.	March 31, 2016.
6	Review funding sources of all current and future lab renovations to ensure correct funding is utilized.	Concur. OCFO will review and revise policies and procedures to clarify how reviews of funding sources shall be conducted for future lab renovations to ensure correct funding is utilized.	March 31, 2016.
7	Develop policies and procedures for capital improvements/betterments to real property, specifically, to address EPA lab renovations which could include bulk purchases of equipment and funding from agency program appropriations other than the B&F appropriation.	Concur. OCFO will review and revise policies and procedures to clarify for capital improvements/ betterments to real property, specifically, EPA lab renovations which could include bulk purchases of equipment and funding from Agency program appropriations other than the B&F appropriation.	March 31, 2016.
8	Request the Office of General Counsel determine whether the legal opinion referenced herein represents a legally acceptable position regarding the definition of "construction," and provides adequate examples to guide determinations of when renovation work should be funded out of agency	Concur. OCFO will request an updated legal opinion more specific to EPA lab renovation projects, which include equipment costs and funding sources other than B&F as part of the process to revise and clarify policies and procedures on lab renovations.	March 31, 2015.

	program appropriations (e.g. S&T) or B&F funds.		
9	Update inventory records according to EPA's Property Bulletin No. 14-004.	Concur. FMSD currently communicates with the agency's property managers, monthly, to discuss operational requirements and business processes. All assets identified and acknowledged as unaccounted for after the close of FY14 will be entered into the system and verified electronically by close of business on December 1, 2014. In addition, OARM will require all agency Senior Resource Officials (SRO) to certify semi-annually that assets are updated in accordance with EPA's Property Bulletin No. 14-004, and reassess certification frequency in one year.	December 1, 2014.
10	Identify the personal property records missing from the agency's property management system and record them in the system.	Concur. OARM has made contact with the Programs and Regions to identify missing assets. Assets will be entered into Maximo and verified through Compass.	December 1, 2014.
11	Conduct Board of Survey investigations more frequently to adequately address missing and uninventoried property. Document the results of Board of Surveys and update the property management records accordingly.	Concur. OARM will notify the agency's property managers to perform and review investigations during the annual inventory and as soon as assets are noted as unaccounted.	December 1, 2014.
12	Research and resolve differences between Compass and the property management system timely.	Concur. OCFO has begun to resolve the differences between Compass and Maximo as required by the Resource Management Directive System on property.	September 30, 2015.

1.2	D : 41 OCC: C	C OADM 11 1 1:1	M 20 2015
13	Require the Office of Administration, Facilities Management and Service Division, to verify the correctness and update all capitalized property records in the official property system as required.	Concur. OARM will work with the Office of the Chief Financial Officer to develop recommendations and an implementation plan for an improved business process to verify that capital assets are updated in the agency's property	May 30, 2015.
14	Require project officers to approve federal disbursements timely.	management system. Concur. OCFO and OARM will work together with agency project officers to approve federal disbursement timely. OCFO's new Interagency Agreement Policy will require POs to review and approve disbursements timely.	March 31, 2015.
15	Require CFC staff to follow up with project officers and regions to obtain the necessary disbursement approvals and information needed to clear transactions timely from the federal budget clearing (suspense) account.	Concur. OCFO will follow up with project officers and regions to obtain disbursement approvals and information to clear suspense transactions.	March 31, 2015.
16	Reclassify the \$11.3 million collection from the Environmental Services Special Fund to the fines and penalties fund using appropriate entries to ensure that current year general ledger accounts and financial statements are properly stated.	Concur. OCFO completed on September 10, 2014. The collection has been reclassified from the Environmental Services Special Fund to the Fines and Penalties fund using appropriate entries to ensure that current year general ledger accounts and financial statements are properly stated. Steps have been taken to follow agency guidance which directs servicing finance offices to analyze each collection to determine the reason for the remittance and collection type.	Completed September 10, 2014.
17	Require enforcement officers to include CFC on stipulated penalty letters mailing list.	Concur. OECA will issue a memorandum to senior enforcement managers in the Regions and Headquarters	May 31, 2015. See attached technical document comments.

		1	
		reminding enforcement	
		personnel of the importance of	
		providing timely documentation	
		to the Cincinnati Finance Center	
		of all EPA-issued stipulated	
		penalty demands. This	
		memorandum will further	
		request all enforcement	
		personnel to copy the CFC on	
		any penalty demand issued by a	
		Region or Headquarters,	
		regardless of whether the	
		stipulated penalty arose from	
		violations of a civil judicial	
		consent decree or judgment or	
		violations of an administrative	
18	Domind narrounal to time!	settlement or judgment. Concur. OECA will issue a	Mov 21 2015 Car
18	Remind personnel to timely		May 31, 2015. See
	forward legal documents or	memorandum to senior	attached technical
	administrative settlement	enforcement managers in the	document comments.
	agreements to the finance	Regions and Headquarters	
	center.	reminding enforcement	
		personnel of the importance of	
		providing timely documentation	
		to the CFC of all accounts	
		receivable that arise from	
		administrative enforcement	
		actions and EPA-issued	
		stipulated penalty demands.	
		These include civil penalties	
		imposed under settlement	
		agreements under any	
		environmental statute and cost	
		recovery and cash-out	
		administrative settlements under	
		CERCLA. This memorandum	
		will further request all	
		enforcement personnel to copy	
		the CFC on any penalty demand	
		issued by a Region or	
		Headquarters, regardless of	
		whether the stipulated penalty	
		arose from violations of a civil	
		judicial consent decree or	
		judgment or violations of an	
		Juagment of Violations of all	

		administrative settlement or judgment.	
19	Work with the DOJ to forward DOJ legal documents timely to CFC.	Concur. OECA is already working with DOJ from an earlier recommendation in OIG Report No. 13-1-0054.	Completed March 28, 2014. <i>See</i> attached technical document comments.
20	Work with the Office of Enforcement and Compliance Assurance to update EPA Superfund guidance to require originating offices to timely forward the Superfund Accounts Receivable Control Forms to the finance center.	Concur. Procedures to forward control forms were discussed during SF Lean held in Kansas City in May 2014. OCFO will update guidance to require originating offices to timely forward the Superfund Accounts Receivable Control Forms to the finance center.	September 30, 2015.
21	Require the Office of Grants and Debarment to instruct personnel to forward source documents for grant disallowed costs timely to the finance center even if the bill is under dispute or in negotiation for a payment plan.	Concur. The agency has already provided instructions to the Grants Management Office (GMO) community.	Completed. See attached technical document comments.
22	Require the Office of Grants and Debarment to follow up to ensure that the EPA forwards the documents timely.	Concur. OARM, as part of its ongoing outreach to the GMO community, will ensure the GMOs are aware of the requirement.	January 31, 2015. See attached technical document comments.
23	Investigate variances between the general ledger control accounts and the accounts receivable subsidiary ledger bill detail and correct errors by recording entries to the control accounts and/or the accounts receivable bill detail, as needed.	Concur. OCFO corrected many of the variances from the prior year in the 3 rd and 4 th quarter of fiscal year 2014. The remaining variances will be corrected in the first quarter fiscal year 2015.	December 31, 2014.
24	Reconcile federal and non-federal accounts receivable separately.	Concur. OCFO will design a framework for providing timely and accurate reconciliations of federal and non-federal accounts receivable.	July 31, 2015.

25	Develop accurate reports for accounts receivable principal charges and non-principal charges.	Concur. The agency acknowledges that we made an error for not reporting principal, interest, handling charges and penalties correctly for March 2014. The agency has corrected the error in the subsequent reconciliation and will continue for all reconciliations going forward. The agency has accurate reports.	Completed July 30, 2014 (Ongoing quarterly activity).
26	Require headquarters program offices and regional offices to deobligate unneeded funds identified during the annual unliquidated obligation reviews.	Concur. As a part of our new ULO tool implementation, OCFO will reiterate and help verify timely deobligations of funds deemed unneeded by the program/region.	September 30, 2015.
27	Require the Information Security Officer to conduct an access control review with all offices that warehouse information technology assets. This would include ensuring: a. Appropriate approving officials approve access for all personnel entering the respective server rooms. b. The offices update access rosters and post them according to local procedures. c. The offices create plans of action and milestones within the EPA information security weakness tracking systems to track when the office would complete the access control review if the respective office is unable or lack the capability to complete the review within the next 30 days.	Concur. In July 2014, the Las Vegas Finance Center completed a 100% recertification of all the Las Vegas La Plaza IT related security controlled area doors, including the server room that required all site Office Directors/Managers to review and recertify door access for all individuals with existing access.	Completed July 2014.
28	Require LVFC to implement a process to	Concur. LVFC will implement a quarterly testing process for the	December 31, 2014.

	regularly test the card reader system within the finance	card readers within the center beginning in the first quarter of	
	center.	FY2015.	
29	Require the Information Security Officer to conduct an access control review with all offices that warehouse information technology assets. This would include ensuring all offices: a. Lock all server racks to prevent unauthorized access. b. Create plans of action and milestones within the EPA information security weakness tracking systems to track the security of server racks if the respective office is unable to immediately or lack the capability to lock the server racks within the next 30 days.	Concur. OARM Cincinnati has locked the cabinet in the AWBERC telecommunications room. Access to the AWBERC telecommunications room has been further restricted to personnel that need access to the installed equipment. A PIV Card reader has been added to the door to control and track access, and the lock has been changed to remove it from the building master keys.	Completed Summer 2014.
30	Require the Information Security Officer coordinate with the responsible offices that warehouse or manage information technology assets for CFC to: a. Implement a process for monitoring humidity levels in the Norwood server room. b. Reposition the water sensors in the Norwood server room at the appropriate height to prevent water damage to servers.	Concur. In October 2014, OARM Cincinnati added humidity sensors in the Norwood server room which includes humidity thresholds through the facility alarm system. The Norwood server room water sensors have been relocated to more appropriate locations and heights in the room.	Completed October 2014.
31	Require the Information Security Officer coordinate with the responsible offices that warehouse or manage information technology	Concur. a. The OARM-Cincinnati server room temperature and humidity are monitored 24/7 in the AWBERC Boiler Room, and	Completed October 2014.

	fault INEC CEC	4111-1	
	assets for the LVFC, CFC	thresholds are set, and	
	and RTP Finance Center to:	monitored. RTP and LV ISOs	
	a. Establish and document	will coordinate IT asset	
	threshold levels for	warehousing issues with the	
	temperature and humidity	responsible offices.	
	monitoring in the server	b. No POAMs are required.	
	rooms.		
	b. Create plans of action and		
	milestones within the EPA		
	information security		
	weakness tracking systems		
	to track the remediation of		
	the noted environmental		
	control weaknesses if the		
	respective office is unable		
	to immediately or lack the		
	capability correct the		
	weakness within the next 30		
	days.		
32	Require the Information	Concur. The agency has already	CompletedIn place prior
	Security Officer to develop	completed all the recommended	to audit.
	a process to monitor the	action.	
	completion of all plans of		
	action and milestones that		
	were entered into the EPA		
	information security		
22	weakness tracking system.	G OADMG:	
33	Require the Information	Concur. OARM Cincinnati was	Completed September
	Security Officer to	in the process of calibrating	2014.
	coordinate with the	DVR video retention times after	
	responsible offices within	upgrading the video surveillance	
	the Office of Administration	systems capacity during the	
	and Resources Management	Office of the Inspector General	
	to develop and implement a	review. Adequate historical data	
	strategy to improve CCTV	was not maintained during the	
	coverage for the OCFO's IT	upgrade. The video retention	
	assets. The improved CCTV	period for the AWBERC server	
	coverage and strategy	room has been increased to in	
	should include:	excess of 30 days. OARM	
	a. Improving camera-	Cincinnati has installed seven	
	monitoring systems at the	additional infrared surveillance	
	AWBERC server room to	cameras in the AWBERC server	
	increase visibility of the	room, and one in the AWBERC	
	server racks and within the	telecommunications room. The	
	telecomm room and to	Norwood camera has been	
	coordinate monitoring of the	replaced with an infrared	

	Tay 1 ···	701 · . 11 · . 0	
	Norwood server room with	camera. The installation of	
	automated lighting.	infrared cameras eliminates the	
	b. Increasing CCTV	need for automatic lighting in	
	monitoring storage time to	the server rooms.	
	meet EPA-approved storage		
	requirements detailed in the		
	EPA's Cincinnati Security		
	Management Program		
	Contract.		
	c. Requiring offices to		
	create plans of action and		
	milestones within the EPA's		
	information security		
	weakness tracking system to		
	track the completion of any		
	CCTV improvement tasks		
	that cannot be completed		
	within the next 30 days.		
	d. Developing a process to		
	monitor the completion of		
	all plans of action and		
	milestones that were entered		
	into the EPA information		
	security weakness tracking		
	system.		
34	Maintain written	Concur. OCFO management	Completed November 1,
	documentation that	implemented a procedure to	2014.
	demonstrates management	document via email the posting	
	has approved changes to the	model changes that are	
	Compass accounting	approved. Email approvals will	
	posting module.	be filed with the posting model	
		tracking spreadsheet in the	
		posting model binder.	
35	Instruct CFC to perform an	Concur. OCFO will continue to	Completed November 1,
	analysis of delinquent	review delinquent receivables to	2014. (Ongoing activity)
	receivables to determine	ensure interest is accruing	
	whether interest is being	properly and will continue to	
	properly recorded in	work closely on Compass issues	
	Compass in accordance with	to resolve them on a long-term	
	the applicable laws, federal	basis in cases where interest has	
	accounting standards and	not been calculated in Compass	
	EPA policy, and record any	(and it should be).	
	1 1 1		
	unrecorded interest.		
36	Instruct CFC to follow the	Concur. OCFO will explore	July 31, 2015.
36		Concur. OCFO will explore having Compass functionality enhanced to allow for interest to	July 31, 2015.

	documents when recording	be calculated from a date other	
	interest receivables.	than the receivable date.	
37	Instruct LVFC to follow EPA policy and the terms of	Concur. OCFO will also work with the Grants Management	January 31, 2015.
	the legal source document	Officers to ensure source	
	and record the document	documentation for grant	
	effective date in Compass as	receivables is submitted to the	
	the account receivable	LVFC in a timely manner.	
	document date for grant		
	receivables.		
38	Determine and correct the	Concur. OCFO will continue to	November 30, 2014.
	cause of Compass system	research and confirm system	
	problems related to	issues related to Superfund and	
	Superfund and installment	installment interest. OCFO	
	interest.	intends to implement a software	
		patch in November 2014 to	
		correct the known system issues	
		related to interest.	
39	Comply with the material	Concur. OCFO has followed the	a. Completed November 7,
	weakness reporting	appropriate A-123 steps to	2014. See attached
	requirements as prescribed	report an internal control	technical document
	by OMB Circular A-123,	weakness. OCFO will continue	comments.
	which are:	to apprise agency management	b. March 31, 2015.
	a. Material weaknesses and	of progress of addressing	
	a summary of corrective	corrective actions.	
	actions shall be reported to		
	OMB and Congress through		
	the Performance and		
	Accountability Report.		
	b. Progress against		
	corrective action plans		
	should be periodically		
	assessed and reported to		
	agency management.		

CONTACT INFORMATION

If you have any questions regarding this response, please contact Jeanne Conklin, Acting Director, Office of Financial Management on (202) 564-5342.

Attachment

cc: Mark Hague Charles Sheehan Nanci Gelb Cynthia Giles Kevin Christensen

Rich Eyermann

Jeanne Conklin

Meshell Jones-Peeler

Stefan Silzer

Susan Shinkman

Cyndy Mackey

John Showman

Vaughn Noga

Quentin Jones

Robert Hill

Paul Curtis

Christopher Osborne

Istanbul Yusuf

Richard Gray

Leo Gueriguian

Steven Blankenship

David Shelby

Lisa Ayala

John O'Connor

Aileen Atcherson

Sherri Anthony

Dale Miller

Jill Beresford

Pat Watson

Nicole Modafari

Margaret Hiatt

Wanda Arrington

Arthur Budelier

Cynthia Poteat

Robert Hairston

Sheila May

Gwendolyn Spriggs

Sandy Womack

Brandon McDowell

Debra Lang

Lorna Washington

Susan Lindenblad

Janice Kern

Bernie Davis-Ray

Technical Comments Related to OIG's Draft Audit Report No. OA-FY14-0281, "Audit of EPA's Fiscal 2014 and 2013 (Restated) Consolidated Financial Statements," dated November 10, 2014

• OIG Finding #16 - "EPA's 2014 FMFIA Annual Assurance Statement is Inaccurate"

Agency Response: *Concur.*

Agency Position on Finding: The agency disagrees with the facts as stated in this OIG Finding. The agency had every intention of fully disclosing internal controls over software through the FMFIA process. The facts are as follows:

- In May 2014, the agency's A-123 process identified internal control weaknesses in its accounting for software transactions. The extent of the value of the errors was not known during the A-123 review.
- On June 30, 2014, the EPA provided its A-123 work papers on software to the OIG.
- From May through August 2014, OCFO conducted further research to determine the magnitude of the software errors and possible accounting solutions.
- On August 7, 2014, OCFO stated in its FY 2014 FMFIA assurance letter "Additional research was being performed to provide process improvements on recommended corrective actions" from the A-123 findings.
- On August 28, 2014, OCFO disclosed in a white paper to the OIG that the software issue identified in the A-123 was an accounting error that could be remedied and provided the agency's corrective action plan.
- The agency began processing the software accounting corrections. The correction process continued through late October. The value of the corrections was not fully known until mid-October. After the agency determined the magnitude of the software errors, the agency restated its FY 2013 financial statements to have the correct beginning balance for the FY 2014 financial statements.
- On October 23, 2014, OCFO proposed at the annual EPA Senior Leadership Council Management Integrity Meeting that a new agency-level weakness be declared due to issues surrounding personal property including software. The SLC approved the proposal and declared a new agency-level weakness. OIG staff attended this meeting.
- The OIG misinterpreted the agency's draft AFR language as an intent not to report a material weakness. The agency fully intended to include language in the AFR.
- On November 7, 2014, OCFO provided draft assurance language to OMB disclosing the new material weakness with updated charts for the AFR.
- OCFO will work with the OIG during next year's FMFIA process and the drafting of the AFR to avoid unnecessary confusion over this process.

• OIG Finding #7- "Originating Offices Did Not Timely Forward Accounts Receivable Source Documents to the Finance Center"

Agency Response: Concur on Recommendations, Not "Significant Deficiency" Designation

Agency Position on Finding: The agency disagrees with OIG's finding that the identified delays in providing accounts receivable documentation to the Cincinnati Finance Center (CFC) constitute a significant deficiency under FMFIA. Such delays did *not* present a reasonable possibility that a material misstatement of EPA's financial statement would not be prevented, or detected and corrected in a timely manner. In support of the agency's position, we offer the following:

- Two of the 40 cases in which the OIG identified delays in providing accounts receivable documentation to CFC are not accounts receivable arising from an enforcement case brought by EPA or DOJ.
 - One of the civil judicial cases cited by OIG, involving a civil penalty of more than \$29.9 million, was a citizen suit brought under the Clean Water Act in which the United States was not a party. This \$29.9 million in civil penalties accounted for almost 50 percent of the \$61.7 million in accounts receivable for which documentation was identified by the OIG as untimely.
 - One of the accounts receivable on OIG's list of untimely administrative cases involved disallowed costs in the amount of \$135,346 under a grant involving the Pueblo of Acoma. Because this does not appear to relate to an enforcement action, OECA cannot address the cause of this delay.
- In 27 of the remaining 38 cases, documentation was provided to CFC within 30 days of the effective date of the order/consent decree giving rise to the accounts receivable. Since these receivables were not payable until at least 30 days after the effective date, CFC received documentation in sufficient time to ensure that there was not a material misstatement of EPA's financial statement. Furthermore, the total accounts receivable for the 11 cases for which documentation was not received by CFC within 30 days equaled only \$2.3 million of the \$61.7 million attributed to cases in which the documentation was not timely provided to CFC.
- DOJ, and not EPA, has responsibility for providing accounts receivable documentation to CFC. OECA continues to meet quarterly with DOJ in an effort to address untimely documentation.
 - 1. Require enforcement officers to include CFC on stipulated penalties mailing list.

EPA has significantly improved the timeliness of documentation relating to administrative penalties. In both FY 2013 and FY 2014, EPA has been timely in providing administrative penalty documentation to CFC at least 95 percent of the time. Although OECA recognizes that there is room for improvement in the timeliness of documentation related to EPA-issued stipulated penalty demands, the delays and the stipulated penalty amounts associated with delayed documentation were not sufficient to constitute a significant deficiency under FMFIA.

2. Remind personnel to timely forward legal documents or administrative settlement agreements to the finance center.

With regard to civil penalties assessed under administrative settlement agreements, EPA has been timely in providing penalty documentation to CFC at least 95 percent of the time for both FY 2013 and FY 2014. OECA recognizes that there is room for improvement in the timeliness of documentation related to non-penalty settlements (e.g., administrative cost recovery and cash-out settlements under the Comprehensive Environmental Response, Compensation, and Liability Act (CERCLA)). However, OECA does not agree that the delays and the accounts receivable amounts associated with delayed documentation were sufficient to constitute a significant deficiency under FMFIA.

3. Work with the DOJ to forward DOJ legal documents timely to CFC.

OECA completed this corrective action as of March 28, 2014, in response to a recommendation addressing the same issue made by the OIG in its *Audit of EPA's Fiscal 2012 and 2011 Consolidated Financial Statements* (No. 13-1-0054; November 15, 2012). In its 2012 Audit Report, the OIG found that some civil judicial documents that give rise to accounts receivable were not being timely provided to the CFC, resulting in late recording of receivables. In response, OECA agreed to meet with CFC and the Department of Justice (DOJ) on a quarterly basis, beginning the second quarter of FY 2013 through the second quarter of FY 2014, to assess the timely transmission of civil judicial orders that give rise to accounts receivable. OECA met with CFC and DOJ in June, September, and December 2013, and March 2014 to discuss the timely provision (*i.e.*, within five business days) of civil judicial documents by DOJ and other accounts receivable issues, including the process for tracking how timely such documents are provided using data provided by OCFO, and reconciling DOJ and EPA tracking systems. By memorandum dated March 28, 2014, OECA verified that it had completed this corrective action.

In any event, OECA and CFC intend to continue to review the timeliness data each quarter and to address with DOJ any issues that are identified, typically in a quarterly meeting on accounts receivable issues. Additionally, CFC and DOJ recently assisted OECA with its regional accounts receivable evaluations to determine how effectively the accounts receivable process is working within the Agency and to identify areas needing improvement. OECA is currently drafting a national report that will summarize the evaluation results and will identify areas needing improvement and provide best practices.

5. Instruct personnel to forward source documents for grant disallowed costs timely to the finance center even if the bill is under dispute or in negotiation for a payment plan.

The agency has already provided instructions to the Grants Management Office (GMO) community as follows:

OGD and OCFO have addressed this issue in EPA Manual 2750 Audit Management Procedures issued September 28, 2012 (see Part II, Section B.3. Assistance Agreements.)

On November 16, 2012, OGD issued a guidance memo to the GMOs on unallowed costs in advanced administrative reviews and single/OIG audit final decisions. The memo emphasized that LVFC must be notified of all actions regarding the disallowance of costs. It also instructed GMOs to include standard payment instructions in Management Decision Letters to recipients and to copy the Las Vegas Finance Center on Management Decision Letters to ensure compliance with the 5-day requirement in RMDS 2540-9-1.

OGD's IPERIA guidance, PN-2013-G03, issued October 1, 2013, provides that "[w]hen it is determined that unallowed costs are to be repaid, GMOs must also ensure that LVFC is copied on all management decision letters."

Further, OGD has revised Section 4.5.3.4 on <u>Cost Disallowance</u> in its Assistance Agreement Almanac to state that:

EPA's LVFC must be copied on all enforcement actions where costs are disallowed and repayment requested. According to Policy RMDS 2540-9, the Agency is required to establish an account receivable in its financial system within 5 days of the debt being established.

Similarly, Section 4.7.3 on <u>Audit Resolution and Follow-up</u> has been revised (for Management Decision Letters to Recipients) to state:

The letter advising the recipient of EPA's management decision must be signed by the Action Official or their designee and mailed to the recipient via certified mail, return receipt requested, within 5 calendar days of OIG concurrence (when applicable). The letter will become the agency's final decision unless disputed by the recipient. If the Action Official's decision includes an audit disallowance requiring repayment of funds, the letter also constitutes a written demand for payment under the EPA claims collection requirements (http://intranet.epa.gov/fmdvally/policies/direct/2540-09pro-2.pdf), Section III, "Non Federal Delinquent Debt" and a copy must be provided to the Las Vegas Finance Center (LVFC) in order to establish an account for the debt within 5 days that the management decision is issued.

Distribution

Office of the Administrator

Chief Financial Officer

Assistant Administrator for Administration and Resources Management

Assistant Administrator for Enforcement and Compliance Assurance

Assistant Administrator for Environmental Information and Chief Information Officer

Assistant Administrator for Solid Waste and Emergency Response

General Counsel

Associate Administrator for Congressional and Intergovernmental Relations

Associate Administrator for Public Affairs

Agency Audit Follow-Up Coordinator

Director, Office of Policy and Resource Management, Office of Administration and Resources Management

Director, Office of Grants and Debarment, Office of Administration and Resources Management

Director, Office of Administration, Office of Administration and Resources Management

Director, Office of Civil Enforcement, Office of Enforcement and Compliance Assurance

Director, Office of Site Remediation Enforcement, Office of Enforcement and Compliance Assurance

Director, Office of Technology Operations and Planning, Office of Environmental Information

Director, Office of Budget, Office of the Chief Financial Officer

Director, Office of Financial Management, Office of the Chief Financial Officer

Deputy Director of Operations, Office of Financial Services, Office of the Chief Financial Officer

Director, Financial Policy and Planning Staff, Office of the Chief Financial Officer

Director, Research Triangle Park Finance Center, Office of the Chief Financial Officer

Director, Cincinnati Finance Center, Office of the Chief Financial Officer

Director, Las Vegas Finance Center, Office of the Chief Financial Officer

Director, Office of Planning, Analysis and Accountability, Office of the Chief Financial Officer

Director, Reporting and Analysis Staff, Office of the Chief Financial Officer

Director, Office of Technology Solutions, Office of the Chief Financial Officer

Deputy Director of Strategic Planning and Oversight, Office of Financial Services Office of the Chief Financial Officer

Director, Payroll Management and Outreach Staff, Office of the Chief Financial Officer

Audit Follow-Up Coordinator, Office of the Chief Financial Officer

Audit Follow-Up Coordinator, Office of Administration and Resources Management

Audit Follow-Up Coordinator, Office of Enforcement and Compliance Assurance

Audit Follow-Up Coordinator, Office of Solid Waste and Emergency Response

Audit Follow-Up Coordinator, Office of Environmental Information

Audit Follow-Up Coordinator, Office of Grants and Debarment, Office of Administration and Resources Management

OIG Challenge #1 - Improved Oversight of States Authorized to Accomplish Environmental Goals

Agency Response: In its FY 2014 Action Plan (http://www2.epa.gov/planandbudget/fy-2014-cross-agency-strategies-action-plans) for its Cross-Agency Strategy on partnerships, the EPA commits to collaborate with states to identify opportunities to redefine the EPA-state oversight relationship and improve the effectiveness and efficiency of state-federal interactions in EPA's oversight of state delegated programs. By September 2014, the agency will complete an assessment of ongoing initiatives and near and long-term ideas for improving the oversight process for National Pollutant Discharge Elimination System (NPDES), Title V, and RCRA Subtitle C permitting programs.

Direct oversight of delegated and approved CAA programs is the responsibility of each regional office, a role for which the national air program office provides support and assistance when necessary and appropriate. The EPA's Office of Air and Radiation is co-chairing a cross-agency workgroup to identify common principles and best practices that may enhance the effectiveness and efficiency of oversight practices across several delegated programs, including the CAA Title V operating permit program. The national program is looking for ways to reduce the states' administrative burden by implementing such changes as cost-effective, streamlined administrative processes for the State Implementation Plan; rules written to minimize state burdens; electronic emissions reporting for sources; delayed deployment of the near-road monitoring network; and priorities established with states in EPA's annual National Program Guidance. As part of the cross-agency effort, OAR will work with regions to implement improvements in the Title V program. In addition, OAR incorporates state oversight responsibilities into the Annual Commitment System suite of regional performance measures. These measures track completion of Title V program evaluations and regions' reviews of draft permits that will be issued by states.

EPA's regional offices have primary responsibility for Permit Quality Reviews of authorized state NPDES programs. Some recent improvements to the review process by regional offices include: improved processes for setting water quality-based phosphorus effluent limits in three states (Region 2); prioritized corrective measures, and tracking of Tier 1 (high priority) actions for the U.S. Virgin Islands authorized NPDES program (Region 2); implementation of a process to prioritize review of state-issued NPDES permits utilizing a selection tool intended to identify permits that have a greater environmental and community impact (Region 6).

EPA's Office of Water is working cooperatively with states in other ways. Region 9 is working with the Hawaii Department of Health to improve financial management of the Hawaii DWSRF. Hawaii has had one of the highest percentages of unliquidated obligations of any state DWSRF, and Region 9 is actively overseeing the program to ensure available funds are spent quickly and financial processes are modified to improve future performance. The EPA's Region 2 office is providing technical assistance to states impacted by Hurricane Sandy by reviewing states' resource needs for rebuilding their wastewater infrastructure and for design of green infrastructure and resilient reconstruction.

OIG Challenge #2 - Limited Controls Hamper the Safe Reuse of Contaminated Sites

Agency Response: The EPA has advanced significant efforts to oversee and manage the long-term stewardship of contaminated sites within its control. Cleaning up contaminated sites and ensuring their safe reuse over the long term is an agency priority and central to the EPA's mission. The EPA's authority and control over contaminated sites varies depending on the statutory authority under which the site is being addressed. Sites undergoing cleanup through the Superfund Program provide the agency with the most direct control through its authority to order the cleanup, provide oversight, seek penalties for non-compliance, and negotiate the cleanup process. The agency can delegate all or parts of the Resource Conservation and Recovery Act (RCRA) Program to states to manage in lieu of EPA. For the RCRA Corrective Action Program, 44 states are authorized to implement the federal program and have the

primary decision-making responsibility to ensure safe long-term remedies. In unauthorized states, and where work-share arrangements have been made, EPA regional offices are the leads for ensuring protective long-term remedies. The agency retains enforcement authority at state delegated sites to ensure the proper cleanup and management of hazardous wastes. The Brownfields Program provides funding to eligible entities to clean up sites. Brownfield sites are cleaned up in accordance with state cleanup levels and oversight. Cleanups being conducted under the Underground Storage Tank Program are typically conducted and overseen through state programs; however, EPA typically conducts cleanups from leaking underground storage tanks on tribal lands. The EPA's ability to oversee and manage the long-term stewardship of contaminated sites must be based on these differences in its legal authority, and state and local governments' responsibilities.

The EPA and state and tribal response programs continue to make progress in cleaning sites to protect public health and the environment and support the safe use of cleaned and stabilized properties. The agency believes that it is communicating site risks and remedies and information needed to ensure protectiveness. However, the maintenance for long-term stewardship in many circumstances rests with a state, local, trust or other private entity.

The Superfund, Corrective Action, Brownfields and Underground Storage Tanks programs annually report the number of sites ready for anticipated use (RAU). This measure is met when programs receive information that a site has no pathway for human exposures to unacceptable levels of contamination based on current site conditions, all cleanup goals are achieved for media that may affect anticipated land use, and all institutional controls (ICs)identified as part of the response action are in place. Any determination made for the purposes of the RAU measure is based on the information at the time the determination is made and may change if the site's conditions change or if new or additional information is discovered regarding the contamination or conditions on the site. As such, parties (e.g. land owners or developers) interested in finding out what uses would be protective for a particular property should rely on site-specific cleanup documents and site-specific ICs.

RAU is an internal performance measure, and is not an external designation of any type. When requested, the Superfund Program can issue Ready for Reuse (RFR) Determinations which are status reports documenting that a property can support an intended use, as long as all required response conditions and use limitations identified in the site's response decision documents and land title documents continue to be met. However, RFR determinations are only reflections of the environmental status of a property at a point in time. They do make any claims about the activities taken by individuals who are legally responsible for ensuring the maintenance and integrity of ICs.

Whenever waste is left in place at sites on the National Priorities List, the Comprehensive Environmental Response, Compensation and Liability Act requires that the remedy at the site be reviewed at least once every five years to ensure its continued protectiveness. The EPA's national Superfund Program reviews Five-Year Reports at all sites and tracks any recommendations for needed further action to ensure implementation. Recently, EPA has developed several new guidance documents to ensure consistent decision-making and documentation for Five-Year Reviews.

The EPA and its state and tribal co-implementers may select ICs to control land and resource use where residual contamination remains in place. ICs help minimize the potential for exposure to contamination and/or protect the integrity of engineered components. The agency has developed cross-program guidance, *Institutional Controls: A Guide to Planning, Implementing, Maintaining and Enforcing Institutional Controls at Contaminated Waste Sites* (PIME guidance), which stresses the need for EPA site managers and attorneys to coordinate with tribes, state and local governments, communities and other stakeholders to ensure that ICs are properly implemented, maintained and enforced over their lifetime. In addition, the PIME guidance highlights a number of factors for those entities that are implementing ICs to consider,

including: 1) providing adequate documentation of use restrictions in the response decision documents; 2) formalizing agreements for state assurance on IC responsibilities early in the response process; 3) providing strategies to implement ICs on properties with non-liable landowners; and 4) criteria to select an appropriate grantee to hold the covenant or title to the real property interest (for proprietary controls).

The agency has also developed a guide, *Institutional Controls: A Guide to Preparing Institutional Controls Implementation and Assurance Plans at Contaminated Sites*, which will assist regions in systematically establishing and documenting the activities associated with implementing and ensuring the long-term stewardship of ICs. Among other things, these plans will provide information to stakeholders on the legal authorities for enforcing ICs, including relevant state IC laws, agency orders or agreements, or voluntary cleanup agreements. The installation of ICs is by state and local governments.

The agency will continue to encourage State and Tribal Response Program funding of tracking and management systems for land use and ICs. The Office of Brownfields and Land Revitalization prepares a report annually that highlights response programs and their brownfield and contaminated site inventory efforts and systems in place to track institutional and other land use controls. The latest report is posted on EPA OBLR website at: http://www.epa.gov/brownfields.

The agency has developed general education and outreach materials about ICs and their importance in supporting safe land reuse. The EPA continues to include training sessions on ICs as part of its national brownfields program. The EPA will also continue to develop and maintain information systems like "Cleanups in My Community" (http://www.epa.gov/cimc) to educate and inform the public regarding federally funded contaminated site assessment and cleanup activities.

Promoting reuse involves communities in clean-up and reuse discussions. The EPA will continue to explore tools to ensure appropriate reuse and enhance long-term protectiveness, including:

- Ready for Reuse Determinations (environmental status reports on site reuse);
- Comfort and Status Letters (which convey status of the site remediation and liability issues);
- EPA Funded Reuse Planning; and
- Site Reuse Fact Sheets (which highlight critical remedial components in place, long-term maintenance activities, and ICs).

The November 2002 Draft Vapor Intrusion (VI) guidance is still relevant for vapor intrusion investigations. In conjunction with the additional resources published by EPA that were used in preparing the Final VI guidance, information is currently available to all EPA regions for implementing VI evaluations that rely on multiple lines of evidence and reflect current practices. Use of these resources ensures consistency in the evaluation of VI across all EPA regions for sites currently being investigated, as well as protectiveness of selected remedies during the Five Year Review process. These findings inform RAU decisions. Two companion guidance documents were drafted in 2012 to address VI risks from both petroleum and non-petroleum-based subsurface contaminants. EPA held a public review of the draft guidances in 2013 and received over 1,500 comments from over 100 commenters. The EPA plans to submit the guidance to OMB for inter-agency review.

EPA guidance requires that the most current toxicity values be used when evaluating human risks. Selection of toxicity values to be used in evaluating these risks is recommended following a hierarchy of peer-reviewed toxicity value data. This hierarchy was issued in 2003 and expanded in 2013; further, EPA has updated the toxicity values for two common chlorinated volatile contaminants often identified at Superfund sites as VI chemicals of concern, namely tetrachloroethylene (also known as perchloroethylene or PCE) and TCE. These values are considered Tier 1 values in EPA's hierarchy as they are listed in EPA's

Integrated Risk Information System (IRIS); PCE was updated on February 10, 2012 while TCE was updated in September 28, 2011.

OIG Challenge #3 - Regulatory and Resource Limitations Constrain EPA's Assessment and Management of Chemical Risks

Agency Response: The EPA agrees that statutory changes are needed to enable the agency to successfully meet its goal of ensuring chemical safety now and into the future. The Administration has put forward a set of essential principles for reforming chemicals management legislation that will modernize and strengthen the tools available in TSCA to increase confidence that chemicals used in commerce are safe (http://www.epa.gov/oppt/existingchemicalspubslprinciples.html).

However, until legislative reform takes place, the EPA has adopted and is following an Existing Chemicals Strategy released in February 2012, which outlines a comprehensive approach for prioritizing chemicals for risk assessment and risk reduction, increasing the public's access to chemical data and advancing innovation safer products and green chemistry. Integral to this approach are the key steps of identifying chemicals for assessment, collecting and making effective use of chemical data, and pursuing action to reduce risks posed by existing chemicals found to pose unreasonable risks to human health and the environment.

The EPA has taken a number of specific steps to strengthen its chemical safety work within existing authorities. Among them are the following:

- EPA has identified 83 TSCA Work Plan Chemicals for assessment under TSCA to help focus and direct activities of the Existing Chemicals Program over the FY 2014-2018 Strategic Plan cycle. Significant progress has already been made on assessments for an initial group of seven Work Plan Chemicals, including a final risk assessment for Trichloroethylene released June 2014.
- EPA is filling information gaps on existing chemicals by taking a range of TSCA information gathering actions (including the Chemical Data Reporting Rule and test rules), by expanding electronic reporting of Pre-Manufacture Notices and other submissions under TSCA, by improving public access to non-confidential chemical information via the agency's new online ChemView database, and by reviewing, and where appropriate, challenging: 1) new submissions under TSCA where Confidential Business Information is claimed in health and safety studies, and 2) all CBI cases submitted prior to August 2010 (the work on the more than 22,000 prior CBI submissions is scheduled for completion a year ahead of schedule in FY 2014).

In 2009, GAO identified EPA's IRIS Program as a high risk area needing broad-based transformation to address issues of transparency, program management, and timeliness. The GAO included IRIS in its FY 2013 High Risk Report (GAO-13-283), and conducted a third review of the IRIS Program in FY 2014.

In 2014, EPA's regulatory programs (e.g. air, water, toxics, Superfund) and regional offices were asked to identify their programmatic needs for IRIS assessments from which the program will develop a comprehensive and coordinated 5-year workplan. The following enhancements and actions address many of GAO's concerns including issues related to transparency and development of timely and credible assessments:

- Identifying and prioritizing EPA regulatory and regional program needs for IRIS assessments;
- Public release of materials in the early stages of developing an assessment;

- Public meetings early in the assessment development process to identify available scientific information and any data gaps for the chemical being assessed;
- Increased use of the IRIS website to share information about assessment schedules and public meetings;
- "Stopping rules" to help ensure that IRIS assessments are not delayed by new research findings or ongoing debate of scientific issues after certain process points have passed;
- Expanded practices for peer review, including establishing a standing committee of EPA's Science Advisory Board, the Chemical Assessment Advisory Committee, to review IRIS assessments and evaluate conflicts of interest for the peer reviewers;
- Increased number of scientific workshops on critical issues in risk assessment;
- Report to Congress describing the agency's progress in implementing the improvements in the IRIS process; and
- Partnership with the National Academies' National Research Council (NRC) to sponsor an NRC review of the IRIS assessment development process and the changes being implemented or planned by the EPA.

OIG Challenge #4 - Improved Workload Analysis to Accomplish Mission Efficiently and Effectively

Agency Response: In FY 2014, EPA incorporated workload guidance into its draft Funds Control Manual and analyzed grants specialist and project officer workloads. This analysis was designed to inform business process re-engineering and supplement efforts to improve the transparency of EPA grants management. In a related workforce planning effort, all of EPA's regions and program offices developed in-depth plans for critical occupations and future skill needs.

Based on the results of its benchmarking survey of 23 other Federal Agencies' workload tools, EPA is focusing efforts on streamlining critical, detail-oriented and process-oriented functions. Analyses of these functions such as permit or grant writing are aimed at better understanding these tasks' workflows, work drivers and process interactions in order to design efforts to gain efficiencies during this fiscally challenging time.

Based on its survey of 1,000+ frontline managers, benchmarking of 23 other agencies' efforts, and reviews of grants and water and air permitting, the EPA does not believe that using existing federal government workload models would be a prudent investment of EPA resources, the agency believes that workload models are more suited for replicable processes. Furthermore, many of these models are designed to calculate optimal staffing levels which are often unrealistic in times of shrinking resources. Since most of EPA's workloads are highly variable and non-linear, EPA cannot rely on models to dictate staffing.

The EPA does not believe that existing federal government workload models are appropriate to plan for EPA's workload, which is highly variable and non-linear. The agency believes that workload models are more suited for highly replicable processes and, furthermore, that during a time of shrinking resources it may not be practical to calculate "optimal" staffing levels.

The EPA is focusing its efforts on streamlining critical, detail-oriented and process-oriented functions, such as permit or grant writing, to better understand workflows associated with those tasks and to gain efficiencies during this fiscally challenging time. The EPA will apply lessons learned from its survey of

1,000+ frontline managers, benchmarking of 23 other agencies' efforts, and reviews of water and air permitting.

In FY 2014, EPA incorporated workload guidance into its draft Funds Control Manual and will analyze grants specialist and project officer workloads, particularly to support business process re-engineering and LEAN efforts. All of EPA's regions and program offices developed in-depth plans for critical occupations and future skill needs.

OIG Challenge #5 - Enhance Information Technology Security to Combat Cyber Threats

Agency Response: The EPA acknowledges that advanced persistent cyber threats pose a significant challenge. The agency has undertaken a number of actions, including implementing specific automated tools to address cyber security challenges. The following highlights activities that EPA is conducting under the four challenge areas:

Strengthening user authentication

- The EPA continues to seek out strong user authentication and identification practices for its Network Directory Services System (DSS) to strengthen security. For example, the agency is reviewing users with container administrator access rights and reducing the number of users per program or regional office with this level of access to no more than three.
- The agency conducts continuous monitoring of privileged user access to the DSS, including roles, responsibilities, and procedures, to ensure that the activities of privileged users are appropriate

Correcting known weaknesses in incident response capability

- The EPA has deployed a Security Information and Event Management tool and continues to expand its field of coverage to encompass as many enterprise assets as possible.
- The agency's Computer Security Incident Response Capability sends security alerts with actionable instructions and milestones. Critical security issues are also reported in daily briefings to senior management.

Developing a vulnerability remediation program

- The EPA has implemented a process to communicate weaknesses identified during audits, assessments, vulnerability scans, and other oversight activities.
- Remediation activities from audits, continuous monitoring assessments, and server vulnerability scans are tracked via the Plan of Action & Milestone (POA&M) Monitoring and Validation Process. Remediation activities are reviewed and validated, and results reported monthly to Senior Information Officers, Information Management Officers, and Information Security Officers.
- The agency also conducts monthly vulnerability scans and transmits the results to Information Security Officers and system owners for remediation according to agency policy.

<u>Developing a strategy to analyze needed and current skill set for personnel with significant security responsibilities</u>

- The EPA is developing role-based training (RBT) and credentialing programs that encompass all agency roles with significant information security responsibilities. Roles have been documented using standard terminology and definitions of responsibilities.
- A database has been developed to map the information security training to EPA roles, resulting in the ability to define a training curriculum for each role. External sources of training are also incorporated into the RBT program.
- A new set of EPA-specific credentials for information security roles is in development.

OIG Challenge #6 - Improved Management Oversight to Combat Fraud and Abuse in Time and Attendance, Computer Usage, and Real Property Management

Agency Response: The agency has made several significant and permanent enhancements to internal controls over the past fiscal year to address this management challenge.

For T&A, the agency has enhanced its payroll system, PeoplePlus, with new controls. The system now:

- Generates automatic reminders for employees, managers and supervisors to submit and approve time cards on time;
- No longer supports an "approve all" feature for managers, forcing them to review every employee's T&A individually;
- Automatically monitors and requires documentation when an employee's time is entered and/or approved by alternates for three or more pay periods per quarter;
- Verifies that employees enter their time correctly, timekeepers sign off on and supervisors certify;
- No longer allows default pay, ensuring that only employees who are in a legitimate pay status receive their pay.

During the first quarter of 2015, additional controls will be in place to ensure timecards are coded properly.

For employee travel, the agency:

- Created a new framework for approval of executive travel and payroll;
- Created new controls for high-dollar high-risk travel and above-per-diem lodging;
- Strengthened travel-related policies in a new guidance on premium class travel areas, including the 14 hour rule, "mission critical" travel, and travel made with reasonable accommodations considerations:
- Developed a new checklist, located on EPA's intranet, to guide travel approvers; and
- Began implementing a new travel system, Concur. The agency is applying the new controls and policies alongside the new system and offering associated training.

Regarding Real Property management, triggered by the OIG's concern over the management and oversight of property in the EPA's headquarters' main warehouse in Landover Maryland, the agency has issued and amended various policy and guidance documents. Changes include:

- Revised and new standard operating procedures for warehouse operations and property management;
- New security plans that cover surveillance and CCTV footage retention;
- Discontinued document shredding services to reduce susceptibility to fraud and abuse;
- Expanded requirements for solicited warehouse inventory and management services; and
- Established regular site visits by senior management to ensure internal controls are effective and in compliance with operating policies and procedures.

PROGRESS IN ADDRESSING FY 2014 WEAKNESSES AND SIGNIFICANT DEFICIENCIES

In FY 2014, EPA continued to address its Agency-level internal control weaknesses and significant deficiencies. This section discusses the weaknesses and significant deficiencies EPA resolved in FY 2014, as well as those that are new or for which corrective actions are still underway.

FY 2014 Weaknesses and Significant Deficiencies

<u> Material Weakness</u>

1. EPA Failed to Capitalize Software Costs, Leading to Restated Fiscal 2013 Financial Statements**

Agency Weaknesses

- 1. Electronic Content Management at EPA: e-Discovery, Email Records and FOIA
- 2. Streamlining EPA's Process for Developing Chemical Assessments Under IRIS
- 3. Strengthening the Agency's Management and Accounting of Personal Property and Software**

Significant Deficiencies

- 1. EPA Double Counted Contractor-Held Property*
- 2. EPA Should Improve Compliance With Internal Controls for Accounts Receivable*
- 3. Compass and Maximo Cannot Be Reconciled*
- 4. Internal Controls Over EPA's Accountable Personal Property Inventory Process Needs Improvements*
- 5. EPA Needs to Improve Access Control Procedures for Key Financial Systems*
- 6. EPA Needs to Improve Processes for Following Up on Identified Network Vulnerabilities*
- 7. EPA's High Number of Accounting Corrections Indicates an Internal Weakness*
- 8. Software Improperly Recorded in Compass*
- 9. Improvements Needed in Controls for Headquarters Personal Property
- 10. EPA Should Improve Controls Over Expense Accrual Reversals
- 11. EPA Did Not Capitalize Lab Renovation Costs**
- 12. EPA's Internal Controls Over Accountable Personnel Inventory Process Needs Improvement**
- 13. EPA's Property Management System Does Not Reconcile to Its Accounting System (Compass) **
- 14. Cincinnati Finance Center Should Clear Suspense Transactions Timely**
- 15. EPA Recorded a Fiscal 2013 Collection to an Incorrect Fund**
- 16. Originating Offices Did Not Timely Forward Accounts Receivable Source Documents to the Finance Center**
- 17. EPA Did Not Properly Reconcile Accounts Receivable**
- 18. Unneeded Funds Not Deobligated Timely**
- 19. EPA Needs to Consistently Enforce Restricted Entry Access to Server Rooms**
- 20. EPA Needs to Ensure That Its Information Technology Assets Are Properly Monitored and Secured**
- 21. EPA Needs to Establish Procedures for Protecting Information Technology Assets From Environmental Threats**
- 22. EPA Needs to Configure Server Room Cameras to Fully Monitor Information Technology Assets**
- 23. EPA Needs to Document Management's Approval for Authorizing Changes to the Accounting Posting Module**
- * All corrective actions were completed in FY 2014
- ** Items identified as new in FY 2014

EPA Failed to Capitalize Software Costs, Leading to Restated Fiscal 2013 Financial Statements

In FY 2014, the agency found it had undercapitalized software which resulted in a material misstatement of financial statements and led to the restatement of the FY 2013 financial statements.

The steps the agency performed to uncover these costs are:

- May 2014, the agency's A-123 process identified internal control weaknesses in its accounting for software transactions. The extent of the value of the errors was not known during the A-123 review.
- June 2014, the EPA provided its A-123 work papers on software to the OIG.
- May through August 2014, the agency conducted further research to determine the magnitude of the software errors and possible accounting solutions.
- August 2014, the agency notified the OIG that the software issue identified in the A-123 was an accounting error that could be remedied and provided the agency's corrective action plan.
- The agency began processing the software accounting corrections. The correction process continued through late October. The value of the corrections was not fully known until mid-October. After the agency determined the magnitude of the software errors, the agency restated its FY 2013 financial statements to have the correct beginning balance for the FY 2014 financial statements.

The OIG declared the material misstatement of the financial statements contributed to the assessment that the agency's accounting for software is a material weakens. The Agency will share a corrective action plan for software with the OIG in the second quarter of 2015, with an anticipated completion date of FY 2018.

Agency Weaknesses

Electronic Content Management at EPA: e-Discovery, Email Records and FOIA

In FY 2009, the EPA declared Electronic Content Management at the EPA an agency-level weakness. Although the agency has a formal, structured, and vigorously managed records management program in place that has met past records management requirements, it is rooted in traditional paper-based records management, maintenance and access. The agency's inconsistencies in how electronic content is stored, maintained and assessed are impacting critical processes related to electronic records management.

To implement effective changes to content management practices within the agency, corrective actions must be addressed enterprise-wide. An enterprise approach will allow for integration with the agency's lines of business and replace current piecemeal or ad hoc approaches. To accomplish this, the agency is implementing a system for the effective management of its information assets that includes a governance structure for content management and the selection of enterprise tools, as well as the formulation of new policies for content management responsibilities and processes.

The agency has taken the following corrective actions to address this weakness:

- Established a new Quality Information Council Electronic Content Subcommittee.
- Developed a charter for the subcommittee.
- Established two enterprise-wide workgroups under the subcommittee.
- Developed interim procedures to address the storage and preservation of electronically stored information.

• Launched two pilot projects to evaluate tools for e-Discovery and the management of email records. The results of the pilot projects will be used to inform the subcommittee's decisions on future policy or tool implementation.

The agency has developed a corrective action plan that focuses on three subareas of electronic content management: FOIA, email records and E-Discovery. Additionally, the agency has developed a validation strategy that will assess the effectiveness of various activities undertaken to address the identified weakness. The validation strategy will consist of processes that allow the agency to review and determine whether policies and tools are being implemented and utilized.

The projected closure date for this agency-level weakness is FY 2015.

Streamlining EPA's Process for Developing Chemical Assessments Under IRIS

In FY 2009, the EPA declared *Streamlining EPA's Process for Developing Chemical Assessments Under IRIS* an agency-level weakness. The Government Accountability Office identified *Transforming EPA's Processes for Assessing and Controlling Toxic Chemicals* as a high-risk area in its January 2009 High-Risk Series. In its report, the GAO stated that the agency needs to take actions to increase the transparency of the Integrated Risk Information System and enhance its ability under the Toxic Substances Control Act to obtain health and safety information from the chemical industry.

In May 2009, the agency released a new IRIS process for completing health assessments. The goals of the process were to strengthen program management, increase transparency, and expedite the timeliness of health assessments. Since then, the agency's National Center for Environmental Assessment has completed 27 assessments, which include some of the agency's highest priorities, such as trichloroethylene, tetrachloroethylene and dioxin (noncancer). The agency has made significant progress on several other high profile assessments, such as formaldehyde, inorganic arsenic, chromium VI, methanol, benzo[a]pyrene, and Libby asbestos. In addition, the EPA's IRIS Program is developing assessments of health effects for chemicals found in environmental mixtures such as polycyclic aromatic hydrocarbons, phthalates and polychlorinated biphenyls. These cumulative assessments will increase the number of chemicals that are addressed by the IRIS Program and are based upon the agency's expressed needs.

In 2014, EPA's regulatory programs (e.g. air, water, toxics, Superfund) and regional offices were asked to identify their programmatic needs for IRIS assessments from which the program will develop a comprehensive and coordinated 5-year workplan. The following enhancements and actions address many of GAO's concerns, including issues related to transparency, and development of timely and credible assessments:

- Identifying and prioritizing EPA regulatory and regional program needs for IRIS assessments;
- Public release of materials in the early stages of developing an assessment;
- Public meetings early in the assessment development process to identify available scientific information and identify any data gaps for the chemical being assessed;
- Increased usage of IRIS website to share information about assessment schedules and public meetings;
- "Stopping rules" to help ensure that IRIS assessments are not delayed by new research findings or ongoing debate of scientific issues after certain process points have passed;
- Expanded practices for peer review, including establishing a standing committee of EPA's Science Advisory Board, the Chemical Assessment Advisory Committee, to review IRIS assessments, and evaluating conflicts of interest for the peer reviewers;
- Increased number of scientific workshops on critical issues in risk assessment;

- Report to Congress describing the agency's progress in implementing the improvements in the IRIS process; and
- Partnership with the National Academies' National Research Council to sponsor an NRC review of the IRIS assessment development process and the changes being implemented or planned by EPA.

The projected closure date for this agency-level weakness is FY 2015.

Strengthening the Agency's Management and Accounting of Personal Property and Software

In FY 2014, the EPA declared Strengthening the Agency's Property Managment System an agency-level weakness. Property management has been an audit issue for the past several years. Some of the challenges the Agency has faced are: procedures for capitalizing internal-use software do not produce required results in Compass; coordination of processes for managing inventory across offices needs improvements; and, guidance related to the assignment of accounting codes for property such as laboratory equipment is outdated and unclear. While the Agency has made several critical improvements to the management of property, there still exist an opportunity to clarify and improve how we manage and account for personal property and software. Planned actions are: the EPA will perform process improvements using LEAN techniques; update and clarify guidance including the Personal Property Policy and Procedures Manual; and strengthen procedures for the accounting, depreciation and valuation of software projects.

Significant Deficiencies

EPA Double Counted Contractor Held-Property

During the FY 2011 Financial Statement Audit, the OIG stated that the EPA double counted contractor-held property in its financial system because it did not remove from its financial system property that had been transferred to contractors.

To remedy this issue, the EPA reviewed current policies and procedures and revised them as needed to ensure the agency meets its responsibilities for removing from its financial system property that is transferred to contractors. The agency took the following actions to address this deficiency:

- Conducted ten desk audits on contracts with contractor-held property to ensure property items assigned to the contract did not appear in the agency's inventory. Property duplications identified were corrected.
- Published updates to the property manual, via property bulletin #1, *Government Furnished Property*, which will assist contracting officers and property managers in determining the disposition of agency property.
- Conducted two webinars for contracting officers and property managers to review parameters for contractor-held property management.

The agency has completed all corrective actions for this significant deficiency and will continue to perform desk audits to ensure contractor held property is not being double counted.

EPA Should Improve Compliance with Internal Controls for Accounts Receivable

During the FY 2012 Financial Statement Audit, the OIG found that some civil judicial documents that give rise to accounts receivable were not being timely provided to the Cincinnati Finance Center, resulting in late recording of receivables.

The EPA already has a process in place whereby the Department of Justice Environment and Natural Resources Division transmits judicial documents to the EPA's Cincinnati Finance Center. In the case of payments due to the United States under CERCLA cases referred to DOJ, the EPA and DOJ have an Interagency Agreement in place. Under the IA, once a case has been settled under the terms of an entered consent decree or other court judgment, DOJ is responsible for transmitting the supporting documentation to CFC so that it can promptly record the required accounts receivable for those cases. Specifically, the IA requires that within seven calendar days of receipt of notice of entry of a consent decree or other Federal court judgment that requires payment of a sum certain to the EPA, DOJ ENRD will send electronic notification of such entry and attach a copy of the consent decree and/or judgment, as entered, to accountsreceivable.cinwd@epa.gov.

The agency addressed the concerns raised by OIG and has completed all corrective actions for this deficiency. Specifically, the agency:

- Worked collaboratively to revise Resource Management Directives System 2550D-14 to ensure consistent and current practices on providing penalty documentation for civil judicial actions.
- Established quarterly meetings with EPA and DOJ to discuss accounts receivable issues.

The agency plans to conduct quarterly reviews of timeliness data and to engage with DOJ to address any issues identified.

Compass and Maximo Cannot be Reconciled

During the FY 2012 Financial Statement Audit, the OIG found that the EPA could not reconcile capital equipment property management data within its property management subsystem, Maximo.

The agency has completed all corrective actions for this significant deficiency. The EPA can reconcile capital equipment within its property management subsystem – Maximo – to relevant data within Compass. The agency's Finance Centers recently completed this reconciliation.

<u>Internal Controls Over EPA's Accountable Personal Property Inventory Process Needs</u> <u>Improvements</u>

During the FY 2013 Financial Statement Audit, the OIG found an \$11.5 million difference in accountable personal property, including \$7 million of capitalized property, between the agency's property management system (Maximo) and its FY 2013 property certification letters. In addition, OIG found the EPA did not perform a complete inventory of \$3.7 million of sensitive accountable personal property purchased in the last quarter of FY 2013. As a result, Maximo is missing detailed records for this property and such property is not included in the EPA's property certification letters.

The agency has established a comprehensive system of management controls and continues to refine those controls to ensure their effectiveness. To address the deficiency, the agency has completed the following corrective actions:

- Amended the EPA Personal Property Policy and Procedures Manual to require posting within five days of installation or on-site receipt.
- Identified and updated missing personal property records in the official property system.
- Revised the agency's property guidance to ensure all future reconciliations occur by September 1.
- Required updates of capital assets records, per the Personal Property Policy and Procedure Manual.

The agency will continue to monitor the effectiveness of the actions taken to correct the deficiency.

EPA Needs to Improve Access Control Procedures for Key Financial Systems

During the FY 2013 Financial Statement Audit, the OIG found that the EPA did not maintain up-to-date system access control lists for two key OCFO financial systems.

The agency has completed all corrective actions for this deficiency. The agency conducted reviews of the access control list for financial applications to ensure they are up-to-date and reflect current necessary system privileges of personnel. Additionally, the agency issued a memorandum to personnel responsible for controlling access to financial systems on the importance of adhering to access control procedures.

EPA Needs to Improve Processes for Following Up on Identified Network Vulnerabilities

During the FY 2013 Financial Statement Audit, the OIG stated that the process for resolving and tracking network vulnerabilities for the OCFO was not operating in accordance with agency policy. In particular, the OCFO failed to notify the OEI within the required 30-day resolution timeframe of high-risk vulnerabilities that OEI incorrectly identified as belonging to the OCFO network. OCFO lacked a documented process for its internal staff to follow when reviewing the monthly vulnerability management reports. As such, OCFO received monthly vulnerability reports but the reports were not distributed to personnel knowledgeable on how to take action or to provide status reports on vulnerability remediation activities.

The agency has completed the following corrective actions for this deficiency:

- Developed a detailed listing of information technology assets by IP address, system name, and server name and provided the list to staff responsible for receiving and analyzing monthly Vulnerability Management (VM) reports.
- Issued a memorandum to staff involved in the monthly VM process, reiterating the importance of following the roles and responsibilities outlined in the VM standard operating procedures.
- Conducted monthly meetings with information system security officers to reviews the VM reports and associated resolution.

The agency will continue to monitor the effectiveness of the actions taken to correct the deficiency.

EPA's High Number of Accounting Corrections Indicates an Internal Control Weakness

During the FY 2013 Financial Statement Audit, the OIG stated that the EPA made 396 manual journal voucher entries in FY 2013 to correct transaction level errors in the accounting system, including 138 entries for posting model errors. The OMB directs agencies to apply the U.S. standard general ledger at the transaction level to generate appropriate general ledger accounts for posting transactions. The EPA made the accounting corrections due to posting model and other system configuration errors. Although the EPA corrected the errors that the EPA and the OIG identified, the high number of corrections diminishes the reliability of the EPA's accounting system to process transactions accurately. Without a diligent review of posting models, errors could occur at the transaction level, impacting the reliability of financial information and increasing the risk that the financial statements could be misstated.

The agency has completed all corrective actions for this deficiency and has established a process for regularly reviewing posting models to ensure that the proper accounts are impacted. Specifically, the agency added an additional review of all journal vouchers that will track which journal vouchers are associated with posting model corrections. This tracking will allow the agency to determine adjustments

trends and address any systematic issues. As deemed necessary, the agency will expand the scope of review to address additional issues.

The agency will continue to monitor the effectiveness of the actions taken to correct the deficiency.

Software Improperly Recorded in Compass Financials

During the FY 2013 Financial Statement Audit, the OIG stated that the EPA Software in Development and Loss on Disposition accounts were misstated by \$36 million. Federal regulations require agencies to have systems that record and generate accurate financial information. The posting model applied to the transaction impacted the wrong accounts. The misstatement impacts the accuracy and reliability of information reported in the EPA's financial statements.

The agency has completed all corrective actions for this deficiency. The FD01 posting model was reviewed and the appropriate changes made to reflect the proper general ledger account. To help mitigate the risk of this type of incorrect posting in the future, the agency established a relationship edit for the fixed asset transfer transaction type to ensure the asset is capitalized. Also, the agency will provide refresher training to users responsible for these type of transactions.

<u>Improvements Needed in Controls for Headquarters Personal Property</u>

During the FY 2010 Financial Statement Audit, the OIG identified improvements needed in the controls for personal property at the EPA headquarters.

The agency acknowledged several significant challenges related to tracking personal property for which headquarters is accountable.

To remedy this significant deficiency, the agency took the following actions:

- Developed mandatory training for all managers and supervisors, which is being monitored and tracked by the agency property management officer.
 - Conducted a "wall-to-wall" inventory and significantly reduced the unaccounted assets identified in 2010 and 2011 by more than 250 assets.
 - Developed a new property tracking system that includes individual as well as location tracking features.
 - Published updates to the Property Management Manual, via property bulletin #1, *Government Furnished Property.*

Although the agency developed a new property tracking system, the interface with Compass system cannot be completed until January 2015 due to limited funding and the priority of the human resources line of business.

The projected closure date for this significant deficiency is FY 2015.

EPA Should Improve Controls over Expense Accrual Reversals

During the FY 2012 Financial Statement Audit, the OIG declared that the agency did not reverse approximately \$18 million of FY 2011 year-end expense accruals in FY 2012.

The agency is updating its policy for recognizing year-end accruals to require reconciliation of accruals and accrual reversals. The projected closure date for this significant deficiency is FY 2016.

EPA Did Not Capitalize Lab Renovation Costs

During the FY 2014 Financial Statement Audit, the OIG declared that the Agency did not capitalize approximately \$8 million of Research Triangle Park (RTP) lab renovations.

In early FY 2015, the Agency booked the lab renovation costs and calculated the requisite depreciation. The Agency will continue to review and revise its policies and procedures related to lab funding and renovations by the second quarter of FY 2016.

EPA's Internal Controls Over Accountable Personnel Inventory Process Needs Improvement

During the FY 2014 Financial Statement Audit, the OIG declared that the Agency reported a \$2.6 million difference between the amount of accountable personal property recorded in the property management system (Maximo) and the amount of physical inventory for fiscal year 2014. The EPA also identified 573 property items not recorded in Maximo.

The Agency is working to update its inventory and personal property records and plans to close this significant deficiency by the second quarter of FY 2015.

EPA's Property Management System Does Not Reconcile to Its Accounting System (Compass)

During the FY 2014 Financial Statement Audit, the OIG declared that the Agency did not reconcile \$100 million of capital equipment within its property management subsystem—Maximo—to relevant financial data within Compass.

The Agency has begun to resolve the differences between Compass and Maximo as required by the Resource Management Directive System on property and will develop recommendations and an implementation plan for an improved business process to verify that capital assets are updated in the agency's property management system by the end of FY 2015.

Cincinnati Finance Center Should Clear Suspense Transactions Timely

During the FY 2014 Financial Statement Audit, the OIG declared that the agency did not clear suspense accounts timely primarily because EPA project officers did not provide timely disbursement approvals needed to clear the suspense accounts.

The Agency will work together with project officers to approve federal disbursement timely. The Agency's new Interagency Agreement Policy will require POs to review and approve disbursements timely. The projected closure date for this significant deficiency is FY 2015.

EPA Recorded a Fiscal 2013 Collection to an Incorrect Fund

During the FY 2014 Financial Statement Audit, the OIG declared that the Agency recorded an \$11.3 million Clean Air Act engine nonconformance penalty collection to the Environmental Services Special Fund (for vehicle emission test fees) instead of the Fines and Penalties fund.

The collection has been reclassified from the Environmental Services Special Fund to the Fines and Penalties fund using appropriate entries to ensure that current year general ledger accounts and financial statements are properly stated. Steps have been taken to follow agency guidance which directs servicing finance offices to analyze each collection to determine the reason for the remittance and collection type. This significant deficiency was closed in FY 2014.

<u>Originating Offices Did Not Timely Forward Accounts Receivable Source Documents to the Finance Center</u>

During the FY 2014 Financial Statement Audit, the OIG declared that the Agency did not timely forward 40 accounts receivable source documents totaling \$61.7 million to the finance center for recording in the Agency's financial system.

The Agency will issue a joint memorandum to senior enforcement managers in the Regions and Headquarters reminding enforcement personnel of the importance of providing timely documentation to the CFC of all accounts receivable that arise from administrative enforcement actions and EPA-issued stipulated penalty demands. The Agency plans to complete the remaining recommended actions in FY 2015.

EPA Did Not Properly Reconcile Accounts Receivable

During the FY 2014 Financial Statement Audit, the OIG declared that the Agency did not properly reconcile the March 31, 2014 accounts receivable subsidiary ledger to the general ledger. The Agency improperly treated a general ledger error as an addition to the detail receivables.

The Agency has corrected the error in the subsequent reconciliation and will correct the remaining variances and design a framework for providing timely and accurate reconciliations in FY 2015.

Unneeded Funds Not Obligated Timely

During the FY 2014 Financial Statement Audit, the OIG declared that the Agency did not deobligate unneeded funds—totaling \$4.4 million—identified during the fiscal 2014 annual review of unliquidated obligations.

The Agency has corrected the error in the subsequent reconciliation during FY 2014 and will continue for all reconciliations going forward.

EPA Needs to Consistently Enforce Restricted Entry Access to Server Rooms

During the FY 2014 Financial Statement Audit, the OIG declared that the Agency did not consistently enforce restricted access at the Las Vegas Finance Center (LVFC) and the Andrew W. Breidenbach Environmental Research Center (AWBERC) server rooms. This leaves agency information technology assets vulnerable to unauthorized access and damage.

The Las Vegas Finance Center completed a 100% re-certification of all the Las Vegas La Plaza IT related security controlled area doors, including the server room that required all site Office Directors/Managers to review and re-certify door access for all individuals with existing access. The closure date for this significant deficiency was completed July 2014.

EPA Needs to Ensure that its Information Technology Assets Are Properly Monitored and Secured

During the FY 2014 Financial Statement Audit, the OIG declared that the Agency did not ensure that information technology assets at the LVFC server room, AWBERC server room, and RTP National Computer Center (NCC) computer room were properly monitored and secured.

The Agency will ensure that LVFC implements a quarterly testing process for the card readers within the center beginning in the first quarter of FY2015. The closure date for this significant deficiency is scheduled to be completed December 31, 2014.

<u>EPA Needs to Establish Procedures for Protecting Information Technology Assets From</u> Environmental Threats

During the FY 2014 Financial Statement Audit, the OIG declared that the Agency lacks processes to enable personnel to monitor environmental factors that are used to protect information technology (IT) assets. Specifically, finance center server rooms lack processes to protect information technology assets from temperature and humidity damage.

The Agency will add humidity sensors in the server rooms, relocate water sensors to more appropriate locations and heights in the rooms and monitor 24/7 temperature and humidity. The closure date for this significant deficiency was completed October 2014.

EPA Needs to Configure Server Room Cameras to Fully Monitor Information Technology Assets

During the FY 2014 Financial Statement Audit, the OIG declared that closed circuit television (CCTV) system cameras at the EPA finance centers do not provide enough visibility to monitor production servers and valuable IT assets for unauthorized changes.

The Agency has calibrated the DVR video retention times after upgrading the video surveillance systems capacity. The video retention period for the AWBERC server room has been increased to in excess of 30 days. Seven additional infrared surveillance cameras installed in the server rooms, and one in the telecommunications room. Cameras has been replaced with an infrared camera. The closure date for this significant deficiency was completed September 2014.

EPA Needs to Document Management's Approval for Authorizing Changes to the Accounting Posting Module

During the FY 2014 Financial Statement Audit, the OIG declared that the Agency lacks management's written approval for authorizing changes to the Compass accounting posting model to prevent unauthorized changes.

The Agency implemented a procedure to document via email the posting model changes that are approved. The closure date for this significant deficiency was completed November 1, 2014.

Summary of Financial Statement Audit*

Audit Opinion	Unmodified				
Restatement	YES				
Material Weaknesses	Beginning Balance	New	Resolved	Consolidated	Ending Balance
Property Management	0	1	0	0	1
Total Material Weaknesses	0	1	0	0	1

Summary of Management Assurance*

Effectiveness of Internal Control Over Financial Reporting (FMFIA § 2) (A-123 Appendix A)							
Statement of Assurance	Statement of Assurance Qualified						
Material Weaknesses	Beginning Balance	New	Resolved	Consolidated	Reassessed	Ending Balance	
Property Management	0	1	0	0	0	1	
Total Material Weaknesses	0	1	0	0	0	1	

Effectiveness of Internal Control Over Operations (FMFIA § 2)								
Statement of Assurance Unqualified								
	Beginning					Ending		
Material Weaknesses	Beginning Balance	New	Resolved	Consolidated	Reassessed	Ending Balance		

Conformance With Financial Management System Requirements (FMFIA § 4)							
Statement of Assurance	Systems Co	onform to	Financial M	Management Sys	stem Requirem	ents	
	Beginning					Ending	
Non-Conformances							
Total Non-Conformances	0	0	0	0	0	0	

Compliance With FFMIA						
Agency Auditor						
System Requirement	No lack of substantial	No lack of substantial non-				
	non-compliance noted	compliance noted				
Accounting Standards	Lack of substantial non-	Lack of substantial non-compliance				
	compliance noted	noted				
3. USSGL at Transaction Level	No lack of substantial	No lack of substantial non-				
	non-compliance noted	compliance noted				

IMPROPER PAYMENTS COMPLIANCE

The Improper Payments Information Act of 2002 (IPIA), as amended by the Improper Payments Elimination and Recovery Act of 2010 (IPERA) and the Improper Payments Elimination and Recovery Improvement Act of 2012 (IPERIA) ², requires executive branch agencies to review all programs and activities annually, identify those that may be susceptible to significant improper payments and report the results of their improper payment activities to the President and Congress through their annual Agency Financial Report or Performance and Accountability Report.

The EPA is dedicated to reducing fraud, waste, and abuse and presents the following detailed improper payment information in accordance with IPIA, as amended; OMB implementing guidance in Circular A-123, Appendix C, Requirements for Effective Measurement and Remediation of Improper Payments; and IPIA reporting requirements contained in OMB Circular A-136, Financial Reporting Requirements.

Effective for FY 2014 reporting, OMB issued revised implementation guidance to federal agencies. The guidance, OMB memorandum M-15-02, directs agencies to take the following steps:

- 1) Review all programs and activities to identify those that are susceptible to significant improper payments, defined as gross annual improper payments exceeding both 1.5 percent of program outlays and \$10 million of all program or activity payments during the fiscal year reported, or \$100 million (regardless of the rate).
- 2) Obtain a statistically valid estimate of the annual amount of improper payments in programs and activities that are identified as susceptible to significant improper payments.
- 3) Implement a plan to reduce improper payments in risk-susceptible programs or activities.
- 4) Report estimates of the annual amount of improper payments in risk-susceptible programs and activities and progress in reducing them.

IPIA defines an improper payment as any payment that should not have been made or that was made in an incorrect amount under statutory, contractual, administrative, or other legally applicable requirements. Incorrect amounts are overpayments or underpayments that are made to eligible recipients (including inappropriate denials of payment or service, any payment that does not account for credit for applicable discounts³, payments that are for the incorrect amount, and duplicate payments). An improper payment also includes any payment that was made to an ineligible recipient for an ineligible good or service, or payments for goods or services not received (except for such payments authorized by law). In addition, when an agency's review is unable to discern whether a payment was proper as a result of insufficient or lack of documentation, this payment must also be considered an improper payment.

The term "payment" means any payment or transfer of Federal funds (including a commitment for future payment, such as cash, securities, loans, loan guarantees, and insurance subsidies) to any non-Federal person, non-Federal entity, or Federal employee, that is made by a Federal agency, a Federal contractor, a Federal grantee, or a governmental or other organization administering a Federal program or activity. The term "payment" includes Federal awards subject to the Single Audit Act Amendments of 1996 that are expended by both recipients and sub-recipients.

² From this point, unless otherwise indicated, the term "IPIA" denotes "IPIA, as amended by IPERA and IPERIA."

³ Applicable discounts are "only those discounts where it is both advantageous and within the agency's control to claim them."

The information in this report describes the Agency's efforts to prevent, detect, and reduce improper payments in its principal payment streams. The EPA is committed to improving performance by taking corrective action for any payment stream that is determined to be susceptible to significant improper payments.

In this report, it should be noted that Tables 1 through 7 correspond to the tables required in OMB Circular A-136 and that Figures A through J provide additional data collected by the Agency to demonstrate results of its improper payments program.

Risk Assessments

OMB Circular A-123, Appendix C, requires that agencies conduct risk assessments of their programs or activities to determine whether they are susceptible to significant improper payments. Since IPERIA expands the definition of an improper payment to include payments to Federal employees, the Agency incorporated three new payment streams into its improper payment reporting in FY 2014, including payroll, travel, and purchase cards. The EPA performed risk assessments in each of these new areas. In addition, the Agency has begun reporting improper payments information on the Hurricane Sandy payment stream.

In FY 2014, the Agency conducted quantitative risk assessments in the following areas: grants, contracts, commodities, the CWSRF and the DWSRF. Quantitative risk assessments involve statistical sampling of expenditures to identify improper payments. By contrast, the EPA conducted qualitative risk assessments for travel and purchase cards. Qualitative risk assessments consist of a questionnaire and scorecard to examine a payment stream's susceptibility to significant improper payments by evaluating a variety of risk factors while also identifying any internal controls designed to mitigate those risks. For payroll, the Agency took a hybrid approach and conducted a risk assessment utilizing both quantitative and qualitative methods.

For FY 2014 reporting, the majority of EPA's payment streams were determined to be at low risk of improper payments. The CWSRF, DWSRF, and Hurricane Sandy programs were considered to be susceptible to significant improper payments even though the Agency's statistical sampling in these areas did not exceed the OMB threshold for risk-susceptiblity. The SRFs remain risk-susceptible unless the Agency requests and OMB approves their removal from the risk-susceptible list, and Hurricane Sandy is automatically considered risk-susceptible by statute. None of the Agency's programs were found to be at high risk of improper payments, defined as exceeding \$750 million of annual estimated improper payments. Figure A, "Risk Assessment Results," summarizes the Agency's risk assessment results for all payment streams.

Figure A: Risk Assessment Results								
Payment Stream	Type of Risk Scope Low Risk Risk-				High Risk			
	Assessment	Period		Susceptible				
Grants	Quantitative	CY 2013 (1)	Yes	No	No			
Contracts	Quantitative	FY 2014	Yes	No	No			
Commodities	Quantitative	FY 2014	Yes	No	No			
Purchase Cards	Qualitative	FY 2013	Yes	No	No			
Travel	Qualitative	FY 2013	Yes	No	No			
Payroll	Both	FY 2013	Yes	No	No			
CWSRF	Quantitative	FY 2013	No	Yes	No			
DWSRF	Quantitative	FY 2013	No	Yes	No			
Hurricane Sandy	Quantitative	FY 2013	No	Yes	No			

⁽¹⁾ In this table, "CY" refers to "Calendar Year."

A) State Revolving Funds

Based on prior year IPIA results, the SRFs are considered to be risk-susceptible programs. In FY 2013, the Agency developed a rigorous sampling methodology to determine a statistically valid estimate of improper payments for each SRF. The same sampling methodology was applied in FY 2014 and used to calculate error rates for each SRF, which are published in Table 1, "Improper Payments Reduction Outlook."

The SRFs are state-administered programs that provide federal funds to the states and Puerto Rico to capitalize revolving loan fund programs. The states receive invoices from fund recipients, review them for eligibility and accuracy, and electronically submit cash draw requests for batches of invoices to the EPA. A cash draw is a disbursement from Treasury for the payment of state grants. Each disbursement can refer to a single invoice or a batch of invoices. The Agency makes payments to the revolving loan funds and conducts annual onsite reviews in each state. During the Agency's state reviews, the EPA conducts improper payment sampling, reviews invoices for eligibility, confirms that the total amount of invoices matches the amount of cash draw, and examines accounting records to confirm that the states made matching deposits.

B) Hurricane Sandy

On January 29, 2013, the President signed into law the Disaster Relief Appropriations Act, which provides a total of \$50.5 billion in aid for Hurricane Sandy disaster victims and their communities. The EPA was appropriated over \$600 million of funds under the Act for Hurricane Sandy recovery and other disaster-related activities, which includes \$500 million for CWSRF, \$100 million for DWSRF, and \$7 million for non-SRF grants. Sequestration reduced these amounts by 5% for a total of \$577 million.

Pursuant to OMB Memorandum M-13-07, *Accountability for Funds Provided by the Disaster Relief Appropriations Act*, programs and activities receiving funds under the Act were automatically deemed susceptible to significant improper payments and were required to calculate and report an improper payment estimate. As a result, the EPA designed and submitted a statistical sampling plan for testing Hurricane Sandy expenditures. The sampling plan describes the methodology used for deriving a statistically valid estimate of improper payments and is summarized in the "Statistical Sampling" section. The Agency implemented the sampling plan in FY 2014, grouping all Hurricane Sandy appropriated funds into a consolidated payment stream and sampling expenditures on the basis of expenditures made during the preceding fiscal year. No improper payments were identified in the sample.

Given the time required to plan, design and build complicated construction projects, the EPA forecast that the states will expend the SRF portion of the Hurricane Sandy funding over many years. For this reason, the Agency requested and obtained a waiver from OMB from the Act's two-year expenditure requirement.

C) Grants

The Agency's grants payment stream remains at low risk of improper payments. The preceding calendar year remains the basis for improper payments reporting; thus, for the FY 2014 improper payments reporting cycle, the Agency is publishing the results of recipient reviews closed during calendar year 2013.

Each year, the OARM's Office of Grants and Debarment (OGD) conducts advanced monitoring reviews on recipients with active grant awards. Transaction testing is performed, and the results obtained constitute a quantitative risk assessment for improper payments. OGD selects the recipients via random attribute sampling and stratifies the recipients into five categories: state governments, local governments, tribes, universities, and nonprofits. A proportionate number is randomly selected from each group for review. Grants Management Offices may substitute a minimal number of recipients that they believe may be at a

higher risk of non-compliance, as long as both recipients originate from the same category. Using a standard protocol, an onsite or desk review is performed, and each recipient's administrative and financial management controls are examined. These reviews include an examination of the recipient's administrative policies and procedures in addition to the testing of a sample of grant funds drawn for the period.

When the advanced monitoring review is closed, results from transaction testing are finalized. Some reviews cannot be closed during the calendar year in which they were originally selected because recipients have appellate rights whenever the Agency questions costs, which may require time to resolve. For example, the review of a recipient selected for CY 2011 may not be finally closed until CY 2013 due to unresolved questioned costs. Therefore, improper payment results are reported during the calendar year in which the reviews are closed. For CY 2013, the Agency closed 123 recipient reviews. Of these closed reviews, 35 recipients were randomly selected in CY 2013; 56 recipients were selected in CY 2012; 22 were selected in CY 2011; and 10 were selected in prior years. Collectively, these 123 reviews inform the improper payment results presented in Figure B, "EPA's Review of Grantees."

Figure B: EPA's Review of Grantees (1)								
Improper Payment Results	CY 2009 Review	CY 2010 Review	CY 2011 Review	CY 2012 Review	CY 2013 Review			
Total grant outlays (non-SRFs)	n/a	n/a	\$2,283,853,375	\$2,495,597,052	\$1,926,031,850			
Total dollars tested	\$10,258,129	\$21,242,755	\$118,531,428	\$17,035,826	\$69,707,428			
Improper payments (unallowable costs)	\$12,697	\$7,110	\$610,131	\$64,136	\$68,328			
Recovered costs	\$4,647	\$7,110	\$465,462	\$64,136	\$68,328			
Error rate	0.124%	0.033%	0.515%	0.376%	0.098%			
Estimated improper payments	n/a	n/a	\$11,761,845	\$9,395,354	\$1,887,918			

- (1) In this table, "CY" refers to "Calendar Year."
- (2) Values reported in this column reflect the results of transaction testing on active grant recipient reviews closed in CY 2013. Other improper payments identified from audits, enforcement actions, and overpayments/adjustments are reported in Table 6, "Overpayments Recaptured Outside of Payment Recapture Audits."

The Agency also responds to single audits and OIG audits to recover improper payments. These are additional sources of improper payments discovered outside the scope of transaction testing conducted during the review of randomly selected recipients. In addition to the 123 recipient reviews reported above in Figure B, there were 71 single audits and 3 OIG audits closed in CY 2013. Improper payments identified from these sources are separately reported in Table 6, "Overpayments Recaptured Outside of Payment Recapture Audits." Table 6 also presents improper payments originating from Grant Adjustments and other Enforcement Actions, which occur when a recipient draws down funds but does not fully expend them before the award period ends, or when it has been determined that a recipient received improper payments by other means. The excess funds must be returned to the EPA prior to closeout of the grant and are considered overpayments, which are tracked and recovered by the Office of the Chief Financial Officer's Las Vegas Finance Center (LVFC).

In addition, the Agency maintains internal controls to help prevent improper payments in grants. Since 2008, the EPA has implemented annual "baseline" monitoring of all active assistance agreements to review fund drawdowns for appropriateness. As part of the baseline monitoring, each assistance agreement is reviewed programmatically by a Project Officer and administratively by a Grants Specialist, both of whom

review financial drawdowns for consistency with the project's duration and progress. Any irregularities found are examined with the recipient and further scrutinized when warranted. Project Officers also review progress reports submitted by recipients to ensure that projects are on schedule and progress matches the amount of funding used. Additionally, LVFC routinely monitors grant payments made under the Agency's Automated Standard Application Payment system for irregularities.

D) Commercial Payments (Contracts and Commodities)

The contracts and commodities payment streams are collectively known as the commercial payments. The commercial payment streams had very low error rates and were determined to be at low risk of improper payments. Given the historically low percentage of improper payments in these payment streams, the Agency relies on its internal review process to detect and recover improper payments.

The Agency produces monthly improper payment reports for the commercial payment streams and uses them as its primary tool for tracking improper payments. These reports identify the number and dollar amount of improper payments, the source and reason for the improper payment, the number of preventive reviews conducted, and the dollar amount of recoveries made for current and prior years.

The Agency's commercial payments are subject to financial review, invoice approval, and payment certification. Since all commercial payments are subject to rigorous internal controls, the Agency relies upon its system of internal controls to minimize improper payments. The following is a brief summary of the internal controls in place over the Agency's commercial invoice payment process.

The payment processing cycle requires that all invoices be subjected to rigorous review and approval by separate entities. Steps taken to ensure payment accuracy and validity, which serve to prevent improper payments from occurring, include 1) the Finance Center's review for adequate funding and proper invoice acceptance; 2) comprehensive system edits to guard against duplicate payments, exceeding ceiling cost and fees, billing in wrong period of performance dates, and payment to wrong vendor; 3) electronic submission of the invoice to Agency Project Officers and Approving Officials for validation of proper receipt of goods and services, period of performance dates, labor rates, and appropriateness of payment, citing disallowances or disapprovals of costs if appropriate; and 4) review by the Finance Center of suspensions and disallowances, if taken, prior to the final payment certification for Treasury processing. Additional preventive reviews are performed by the Finance Center on all credit and re-submittal invoices. Additionally, EPA Contracting Officers perform annual review of invoices on each contract they administer, and DCAA performs audits on cost-reimbursable contracts at the request of the Agency.

Figures C and D summarize the agency's improper payment results for the commercial payments.

	Figure C: EPA Review of Contract Payments							
Fiscal Year								
		Payments		Dollars				
2014	\$1,169,273,000	77 (of 27,266)	\$424,500	0.04%				
2013	\$1,298,211,000	43 (of 29,645)	\$406,800	0.03%				
2012	\$1,496,608,000	29 (of 33,473)	\$953,700	0.06%				
2011	\$1,600,132,000	21 (of 38,965)	\$162,900	0.01%				
2010	\$1,474,833,000	35 (of 39,060)	\$882,600	0.06%				

	Figure D: EPA Review of Commodity Payments								
Fiscal Year	\$ Outlays	Number of Erroneous	\$ Erroneous Payments	Error Rate for					
		Payments		Dollars					
2014	\$227,626,000	65 (of 29,576)	\$490,300	0.22%					
2013	\$259,846,000	197 (of 33,467)	\$156,800	0.06%					
2012	\$289,558,000	50 (of 34,908)	\$363,600	0.13%					
2011	\$326,151,000	44 (of 40,083)	\$2,178,600	0.67%					
2010	\$330,352,000	34 (of 39,571)	\$166,300	0.05%					

Vendors doing business with federal agencies occasionally offer discounts when invoices are paid in full and within the specified discount period (e.g., within 10 days of billing). EPA makes its best effort to take all discounts, as they represent a form of savings to the Agency. However, there are valid reasons for which it is not feasible to take every discount that is offered, including: 1) an insufficient discount period to process a discounted payment, such as an expired or short period upon receipt of the invoice or the approval process exceeds the discount period; and 2) a situation in which it is not economically advantageous to take the discount (i.e., the discounted amount is not economically advantageous in comparison to the Treasury's current value of funds rate).

The revised OMB guidance acknowledges these situations by clarifying the term "applicable discounts" as it relates to the definition of an improper payment. The guidance specifies that "applicable discounts" are "only those discounts where it is both advantageous and within the agency's control to claim them." As a result, effective in FY 2015, the Agency will utilize this definition as the basis for improper payments reporting.

For FY 2014 reporting, the Agency counted as improper payments any discounts that were taken outside the discount period or in the incorrect amount. Based on these criteria, only one discount was determined to be an improper payment, and it is captured in the totals in Figure D, "EPA Review of Commodity Payments."

E) Payroll

Following the enactment of IPERIA, which requires agencies to evaluate payments to federal employees as a source of improper payments, this is the first year in which the EPA is formally assessing the risk of improper payments in its payroll payment stream. For the FY 2014 improper payments reporting cycle and beyond, the Agency is utilizing the prior fiscal year as the basis for improper payments reporting. In FY 2013, the Agency disbursed over \$2.2 billion in payroll payments. To determine risk-susceptibility for erroneous payments, the EPA performed both a quantitative risk assessment utilizing statistical sampling, in which no improper payments were identified, and a qualitative risk assessment to examine a variety of risk factors. Both methods confirmed that EPA payroll is at low risk of improper payments. The following paragraphs summarize key internal controls related to the prevention, identification and recovery of improper payments in the payroll area.

On a bi-weekly basis, employees, timekeepers and managers are required to attest, review or approve employee time in the Agency's T&A system, PeoplePlus, prior to the time entry and approval deadlines. Automated reminder notifications are sent as needed. When corrections are made to an employee's timesheet, PeoplePlus overwrites the original timesheet with the corrected version to prevent duplicate payments. The original timecards, as well as all corrected entries, are maintained in the EPA Audit Summary Page and the Payable Time Detail. The OCFO's Office of Financial Services performs quarterly reviews of all PeoplePlus access roles to identify separated employees who no longer need functional user

access. As an additional control, the recertification of roles assigned in PeoplePlus ensures that the authority to approve employee time is only granted to the appropriate front line managers and supervisors assigned to review employee time. Finally, the review of certifications ensures that authorized managers have certified that the hours reported on automatically approved timecards are accurate.

OFS reviews the Default Pay Report every pay period to ensure all required corrections were made and resubmitted for removal from the report. In addition, OFS confirms that the Mass Approval Report was approved by agency managers. Terminated employees are annotated on the Default Pay Report and are subsequently removed from the payroll system by OARM. If the employee is determined to have been overpaid, an Account Receivable is established.

F) Purchase Cards

The Agency's purchase card program is newly required for risk assessment under IPERIA. A qualitative risk assessment was conducted in FY 2014 using the preceding fiscal year as the scope period. In FY 2013, there were \$24.3 million of outlays made by the purchase card program, which is administered by OAM and supported by the OCFO's Cincinnati Finance Center. The Agency's improper payment risk assessment evaluated a variety of risk factors, including those identified in both the OMB guidance and the Government Charge Card Abuse Prevention Act of 2012, and determined that the purchase card program is at low risk of significant improper payments.

G) Travel

The Agency's travel program is also newly required for risk assessment under IPERIA. A qualitative risk assessment was conducted in FY 2014 using the preceding fiscal year as the scope period. In FY 2013, there were \$38.8 million of outlays in the travel program, which is administered by the OCFO's Cincinnati Finance Center. The Agency's risk assessment evaluated a variety of improper payment risk factors, including those identified in both the OMB guidance and the Government Charge Card Abuse Prevention Act, and determined that the travel program is at low risk of significant improper payments.

Statistical Sampling

A) State Revolving Funds

The statistical sampling methodology used for the CWSRF and DWSRF programs draws a random, statistically valid, stratified sample of payments made by each SRF during the preceding federal fiscal year. For FY 2014 reporting, statistical sampling was conducted on each SRF's universe of FY 2013 payments, which consist of state cash draws made for base and ARRA funding. The samples were randomly selected and stratified by dollar amount, then tested for improper payments during the annual state reviews conducted by the Agency's financial analysts. In states where no samples were selected for review, supplemental transaction testing was conducted to ensure that at least four transactions were reviewed per state. Results of these supplemental reviews are reported in Table 6, "Overpayments Recaptured Outside of Payment Recapture Audits."

The sampling methodology for the CWSRF and DWSRF programs provides a sample size sufficient to estimate the proportion of erroneous payments within a margin of error of plus or minus 2.5 percent and a 90 percent confidence level. The CWSRF sample conservatively assumes an estimated proportion of erroneous payments of 3.0 percent, while the DWSRF sample utilizes the FY 2013 error rate of 4.06%. Given the variability in the distribution of dollar payments within each SRF, the Agency uses stratified random sampling, which involves a greater probability of selecting larger payments relative to the smaller payments and increases the precision of the estimated percentage of erroneous payments. The dollar value

of sampled DWSRF payments represents 20.7 percent of all DWSRF dollars paid. Similarly, the dollar value of sampled CWSRF payments represents 26.4 percent of all CWSRF dollars paid. The following figures provide an overview of the sampling undertaken in each SRF for FY 2014 reporting, and sampling results are presented in the "Improper Payment Reporting" section.

	Figure E: Stratification of Clean Water State Revolving Fund Payments								
Stratum	Payment Range	Total Number of Payments	Total Dollars	Number of Payments Sampled	Dollars Sampled				
	<\$100,000	1,373	\$33,506,960	16	\$318,570				
1	\$100,000 - \$999,999	781	\$275,306,049	14	\$5,105,638				
	\$1,000,000 - \$1,999,999	182	\$259,816,871	2	\$2,130,984				
	\$2,000,000 - \$3,999,999	132	\$373,788,463	48	\$134,845,354				
2	\$4,000,000 - \$10,999,999	86	\$536,933,051	30	\$198,786,398				
2	\$11,000,000 - \$40,999,999	20	\$375,646,815	9	\$164,930,212				
	>\$40,999,999	3	\$246,903,957	1	\$48,903,957				
	Total	2,577	\$2,101,902,16 6	120	\$555,021,113				

	Figure F: Stratification of Drinking Water State Revolving Fund Payments							
Stratum	Payment Range	Total Number of Payments	Total Dollars	Number of Payments Sampled	Dollars Sampled			
1	<\$100,000	3,103	\$82,003,941	40	\$1,365,022			
1	\$100,000 - \$524,999	1,269	\$312,634,472	22	\$5,553,761			
	\$525,000 - \$2,099,999	330	\$313,125,084	83	\$83,254,795			
2	\$2,100,000 - \$8,399,999	58	\$197,449,605	15	\$46,647,701			
۷	\$8,400,000 - \$33,599,999	5	\$73,954,647	2	\$24,769,229			
	>\$33,599,999	1	\$52,393,780	1	\$52,393,780			
	Total	4,766	\$1,031,561,52 9	163	\$213,984,288			

B) Hurricane Sandy

In FY 2014, the Agency developed a statistical sampling methodology for Hurricane Sandy funding. It was used to determine a statistically valid estimate of improper payments for current year reporting and will be used in future years. The EPA grouped all Hurricane Sandy appropriated funds into a consolidated payment stream and sampled expenditures on the basis of the preceding fiscal year.

The Agency applied a disproportionate stratified random sampling methodology in order to select payments for review. For FY 2014 reporting, the Hurricane Sandy payment population was divided into three strata by payment type, including contracts, payroll, and commodities. Within each stratum, a simple random sample of payments was selected for review. The strata for contracts and commodities were tested in their entirety due to the small number of actual transactions, and the stratum for payroll was sampled in proportion to the dollars within that stratum. The impact of this stratification approach is to maximize the total number of dollars being selected for review while also ensuring the efficient use of Agency resources. Beginning next year, any grant related expenditures will be included as an additional stratum, to include all SRF and non-SRF grant draws. The SRF funds were obligated in late September 2014, and actual SRF draws will begin in FY 2015, making them eligible for improper payments reporting starting in FY 2016.

Figure G, "Stratification of Hurricane Sandy Payments," summarizes the population of Hurricane Sandy expenditures sampled for FY 2014 reporting. No improper payments were identified.

Figure G: Stratification of Hurricane Sandy Payments								
Payment Type	Total Number of Payments Total Dollars Sampled Sample							
Payroll	173	\$131,783	65	\$48,530				
Contracts	9	\$226,112	9	\$226,112				
Commodities	1	\$14,976	1	\$14,976				
Total	183	\$372,872	75	\$289,618				

Corrective Actions

The Agency identifies and tracks the reasons for any improper payments and also takes appropriate actions to recover overpayments and prevent future errors. Pursuant to OMB guidance, a corrective action plan is required for each risk-susceptible program; for the EPA, this includes both SRFs and Hurricane Sandy. In FY 2014, all improper payments identified in the SRFs were the result of administrative or process errors made by state agencies, and there were no improper payments identified in the Hurricane Sandy payment stream. Figure I, "Matrix of Improper Payment Categories for CWSRF in FY 2014", summarizes the amount of improper payments identified in the CWSRF program and classifies them by type and category. Figure J presents similar information for DWSRF.

The Agency has developed a multi-year corrective action plan to assist in tracking corrective actions taken and planned. It demonstrates how the EPA has improved its improper payment activities while also addressing weaknesses identified in prior year OIG audits. The Agency's corrective action plan is presented in Figure H, "Corrective Action Plan for Risk-Susceptible Programs." The plan is being implemented and will guide the Agency's progress in reducing improper payments over time.

Figure H: Corrective Action Plan for Risk-Susceptible Programs												
Description	Program	Target Completion	Status	Anticipated Results								
Utilize documentation of state internal control procedures.	DWSRF	FY 2015	In progress	Strengthen state procedures.								
Publish DWSRF Eligibility Handbook.	DWSRF	FY 2015	In progress	Reduce improper payments due to ineligible expenses.								
Tested a selection of cash draws with a negative dollar value.	Both SRFs	FY 2014	Implemented in FY 2014.	Determined whether large negative draws are refunds of previous erroneous cash draws made by the state. Will be performed annually.								
Conducted webinars, including materials on improper payments and internal controls, audits, and proportionality.	DWSRF	FY 2014	Completed in FY 2014.	Strengthen internal controls and oversight of both programs.								
Conducted training for regions/states.	Both SRFs	FY 2014	Completed in FY 2014.	Improve transaction testing to ensure accuracy in reporting.								
Participated in state annual reviews to ensure proper understanding of SRF proportionality and transaction testing.	CWSRF	FY 2014	Completed in FY 2014.	Ensure a better understanding of SRF proportionality to reduce improper payments.								
Developed clarifying materials on adequate documentation.	DWSRF	FY 2014	Completed in FY 2014.	Reduce improper payments due to inadequate documentation. Presented at the DWSRF webinar "Improper Payments & Internal Controls."								
Developed a spreadsheet to track the recovery of prior year improper payments.	Both SRFs	FY 2014	Completed in FY 2014.	Ensure prompt resolution of improper payments and more accurate reporting of recovered / outstanding amounts.								
Published revised standard operating procedures on transaction testing.	Both SRFs	FY 2013	Completed in FY 2013 and FY 2014.	Ensure consistency in improper payments reporting across the regions and incorporate OIG recommendations from prior year IPIA audits.								
Developed a robust sampling methodology for identifying improper payments.	Both SRFs Hurricane Sandy	FY 2013 FY 2014	Completed. Will update annually.	The methodologies are statistically valid, providing the level of precision required by OMB and allowing EPA to identify the root causes of error while ensuring accurate results.								
Designated senior Agency official for ensuring SRF compliance with IPIA.	Both SRFs	FY 2013	Completed in FY 2013.	Appointed the Office of Water's Deputy Assistant Administrator as the senior agency official responsible for SRF compliance with IPIA.								
Conducted training for regions to ensure a proper understanding of SRF proportionality errors.	Both SRFs	FY 2013	Completed in FY 2013.	Applied lessons learned and clarified when certain payments should be identified as improper to ensure greater accuracy in reporting.								
Compared the Program Evaluation Reports and transaction testing worksheets to ensure data integrity.	Both SRFs	FY 2013	Implemented in FY 2013.	Improved internal business processes to capture improper payments from multiple sources. Will be performed annually.								
Determined baseline measurements for current year reporting and set appropriate out-year reduction targets.	Both SRFs Hurricane	FY 2013	Completed in FY 2013.	Provided an accurate reflection of each program's improper payment rate and established reasonable reduction targets over time. Reduction								
	Sandy	FY 2014	Completed in FY 2014.	targets are reviewed annually for appropriateness.								

Improper Payment Reporting

Table 1 summarizes the Agency's improper payment results in its risk-susceptible programs, including the Clean Water SRF, the Drinking Water SRF, and Hurricane Sandy.

	Table 1: Improper Payment Reduction Outlook (Dollars in millions)																
Program	FY13 Outlays	FY13 IP%	FY13 IP\$	FY14 Outlays	FY14 IP%	FY14 IP\$	FY14 Over- pmt	FY14 Under- pmt	FY15 Outlays	FY15 IP%	FY15 IP\$	FY16 Outlays	FY16 IP%	FY16 IP\$	FY17 Outlays	FY17 IP%	FY17 IP\$
Clean Water SRF	\$2,150	0.73%	\$15.6	\$2,102	0.22%	\$4.7 (1)	\$0.4 (2)	\$4.3 (2)	\$1,525 (est.)	1.5% target	\$23 (est.)	\$1,325 (est.)	1.5% target	\$20 (est.)	\$1,250 (est.)	1.5% target	\$19 (est.)
Drinking Water SRF	\$1,358	4.06%	\$55.2	\$1,032	1.29%	\$13.4 (1)	\$13.4 (2)	\$0 (2)	\$1,000 (est.)	2.5% target	\$25 (est.)	\$925 (est.)	2.0% target	\$19 (est.)	\$875 (est.)	2.0% target	\$18 (est.)
Hurricane Sandy	n/a	n/a	n/a	0.4	0%	\$0	\$0	\$0	\$1.3	1.5% target	\$0 (est.)	\$12 (est.)	1.5% target	\$0.2 (est.)	\$139 (est.)	1.5% target	\$2 (est.)

⁽¹⁾ These are estimates derived by extrapolating the error rate identified from sampling to the full population of each program's payments.

Recapture of Improper Payments

The Agency's payment recapture audit program is part of its overall program of internal control over disbursements. The program includes establishing and assessing internal controls to prevent improper payments, reviewing disbursements to identify improper payments, assessing root causes of error, developing corrective action plans, and tracking the recovery of improper payments.

The EPA's payment recapture audit program is led by Agency employees who continuously monitor its payment streams to prevent, identify and recover improper payments. No programs or activities are excluded from these reviews.

The SRFs and Hurricane Sandy were the EPA's risk-susceptible programs in FY 2014. Since there were no improper payments identified in Hurricane Sandy, there were no recoveries to report. As most of the Hurricane Sandy funding is SRF related, Hurricane Sandy will follow the same process and procedures as general transaction testing in the SRFs. When improper payments are identified in the SRFs, the errors are discussed with the state during the review. Many of the payment errors are immediately corrected by the state or are resolved by adjusting a subsequent cash draw. For issues requiring more detailed analysis, the state provides the agency with a plan for resolving the improper payments and reaches an agreement on the planned course of action. The agreement is described in EPA's Program Evaluation Report, and the Agency follows up with the state to ensure compliance. SRF improper payments typically arise from inadequate cost documentation, incorrect proportionality used for drawing federal funds, ineligible costs, and draws made from the wrong account.

⁽²⁾ These are estimates derived by taking the ratio of actual overpayments or underpayments to total errors in the sample, then multiplying by the estimate of total improper payments calculated for each SRF.

Since inception, the Agency's improper payments program has recovered approximately \$46.7 million across all payment streams. This amount consists of approximately \$3.0 million from contracts and \$4.7 million from commodities (beginning in FY 2004 for each), \$0.8 million from grants (beginning with the CY 2006 review), \$24.7 million from the combined SRFs during the state fiscal year 2009 through 2012 reviews, \$12.5 million from the DWSRF program since FY 2013, and \$1 million from the CWSRF program since FY 2013.

Figures I and J, "Matrix of Improper Payment Categories," classify the types of improper payments made by each SRF in FY 2014. In addition, the tables that follow provide detailed information concerning the Agency's efforts at identifying and recapturing improper payments across all payment streams.

Figure I: Matrix of Improper Payment Categories for CWSRF in FY 2014 (\$ in millions)										
Doggon for Im	proper Payment	Type of Improper Payment								
Keason for this	proper rayment	Overpayments	Underpayments							
Program Design or Structura	al Issue									
Inability to Authenticate Elig	gibility									
	Death Data									
	Financial Data									
Failure to Verify:	Excluded Party Data									
	Prisoner Data									
	Other Eligibility Data									
	Federal Agency									
Administrative or Process Error Made by:	State or Local Agency	\$0.4 (1)	\$4.3 (1)							
Ziror radio by:	Other Party									
Medical Necessity										
Insufficient Documentation	to Determine									
Other Reason										

⁽¹⁾ These figures represent extrapolated estimates. Also see Table 1, note #2.

Figure J: Matrix of Improper Payment Categories for DWSRF in FY 2014 (\$ in millions)										
Daggan for Im	annoner Daymont	Type of Improper Payment								
Reason for in	proper Payment	Overpayments	Underpayments							
Program Design or Structura	al Issue									
Inability to Authenticate Elig	gibility									
	Death Data									
	Financial Data									
Failure to Verify:	Excluded Party Data									
	Prisoner Data									
	Other Eligibility Data									
	Federal Agency									
Administrative or Process Error Made by:	State or Local Agency	\$13.4 (1)	\$0 ⁽¹⁾							
Error Made by.	Other Party									
Medical Necessity										
Insufficient Documentation	to Determine									
Other Reason										

⁽¹⁾ These figures represent extrapolated estimates. Also see Table 1, note #2.

Table 2: Payment Recapture Audit Reporting (1) (2)																
Program or Activity	Type of Payment	Amount Subject to Review for CY Reporting	Actual Amount Reviewed and Reported (CY)	Amount Identified for Recovery (CY)	Amount Recovered (CY)	% of Amount Recovered of Amount Identified (CY)	Amount Outstanding (CY)	% of Amount Out-standing of Amount Identified (CY)	Determined Not to Be Collectable	% of Amount Determined Not to Be Collectable of Amount Identified (CY)	Identified for Recovery	Amounts Recovered (PYs)	Cumulative Amounts Identified for Recovery (CY + PYs)		Cumulative Amounts Outstanding (CY + PYs)	Cumulative Amounts Determined Not to Be Collectable (CY + PYs)
CWSRF (3)	Grants	\$2,101,902,166	\$555,021,113	\$163,403	\$163,403	100%	\$0	0%	\$0	0%	\$808,022 ⁽⁴⁾	\$808,022	\$971,425	\$971,425	\$0	\$0
DWSRF (3)	Grants	\$1,031,561,529	\$213,984,288	\$2,455,882	\$2,455,882	100%	\$0	0%	\$0	0%	\$10,032,644	\$10,032,644	\$12,488,526	\$12,488,526	\$0	\$0
Grants (5)	Grants	\$1,926,031,850	\$69,707,428	\$68,328	\$68,328	100%	\$0	0%	\$0	0%	\$803,023 ⁽⁶⁾	\$685,915	\$871,351 ⁽⁶⁾	\$754,243	\$117,108 ⁽⁶⁾	\$117,108 ⁽⁷⁾
Contracts (8)	Contracts	\$1,169,273,101	\$1,169,273,101	\$244,389	\$244,389	100%	\$0	0%	\$0	0%	\$2,792,958	\$2,792,955	\$3,037,347	\$3,037,344	\$3	\$0
Commodities (8)	Small purchases	\$227,625,587	\$227,625,587	\$322,564	\$312,306	96.8%	\$10,258	3.2%	\$0	0%	\$4,447,707	\$4,444,037	\$4,770,271	\$4,756,343	\$13,929	1,217
Payroll (9)	Payroll	\$2,243,593,488	\$538,981	\$0	\$0	0%	\$0	0%	\$0	0%	n/a	n/a	\$0	\$0	\$0	\$0

- (1) This table shows the results of the Agency's internal payment recapture audit program, which specifically includes data gathered from statistical sampling.
- (2) In this table, "CY" refers to "Current Year" and "PY" refers to "Prior Year."
- (3) For CWSRF and DWSRF, "CY" refers to the agency's FY 2014 review of state cash draws made in FY 2013.
- (4) Initially reported as \$1,025,022 in the FY 2013 AFR, this amount was subsequently reduced due to an Agency determination that a portion totaling \$217,000 was a proper payment.
- (5) For grants, "CY" refers to reviews closed in calendar year 2013, and "PYs" refers to reviews closed in calendar years 2006 through 2012.
- (6) Prior Year amounts reflected in these three columns are each reduced by \$54,980 due to an Agency determination of a grantee's appeal in 2014 for a review closed during Calendar Year 2011. The \$54,980 was initially reported as an improper payment in the FY 2012 AFR but has been reversed.
- (7) In certain cases a recipient may no longer be in business, the assistance agreement has been financially and administratively closed, or the outstanding debt has been referred to the Department of Justice or the Department of Treasury for collection.
- (8) For contracts and commodities, "CY" refers to FY 2014, and "PYs" refers to FY 2004–2013.
- (9) Payroll figures reflect the results of statistical sampling conducted for the quantitative portion of the payroll risk assessment.

	Table 3: Payment Recapture Audit Targets							
Program or Activity	Type of Payment	CY Amount Identified	CY Amount Recovered	CY Recovery Rate (Amount Recovered/Amount Identified)	CY +1 Recovery Rate Target	CY + 2 Recovery Rate Target	CY + 3 Recovery Rate Target	
CWSRF	Grants	\$163,403	\$163,403	100%	90%	90%	90%	
DWSRF	Grants	\$2,455,882	\$2,455,882	100%	90%	90%	90%	
Grants	Grants	\$68,328	\$68,328	100%	87%	87%	87%	
Contracts	Contracts	\$244,389	\$244,389	100%	92%	92%	92%	
Commodities	Small purchases	\$322,563	\$312,306	96.8%	92%	92%	92%	

	Table 4: Aging of Outstanding Overpayments (1)(2)							
Program or Activity	Type of Payment	CY Amount Outstanding (0 to 6 Months)	CY Amount Outstanding (6 Months to 1 Year)	CY Amount Outstanding (Over 1 Year)				
CWSRF (3)	Grants	\$0	\$0	\$0				
DWSRF (3)	Grants	\$0	\$0	\$0				
Grants (4)	Grants	\$0	\$0	\$0				
Contracts	Contracts	\$0	\$0	\$3				
Commodities	Small Purchases	\$8,457	\$1,801	\$3,670				

⁽¹⁾ This table shows the age of outstanding overpayments identified by statistical sampling, as reported in Table 2.

⁽²⁾ In this table, "CY" refers to "Current Year."

⁽³⁾ For each SRF, the "Current Year" refers to the FY 2014 improper payment review, which evaluated state cash draws made during FY 2013. The date on which an improper payment is identified is the starting point for determining the amount of time outstanding.

⁽⁴⁾ For grants, "Current Year" results are for reviews closed in calendar year 2013.

Table 5: Disposition of Recaptured Funds (1)									
Program or Activity	Type of Payment	Agency Expenses to Administer the Program	Payment Recapture Auditor Fees	Financial Management Improvement	Original Purpose	Office of Inspector General	Returned to Treasury		
				Activities					
CWSRF (2)	Grants	\$56,000	\$0	\$0	\$0	\$0	\$0		
DWSRF (2)	Grants	\$56,000	\$0	\$0	\$0	\$0	\$0		
Grants	Grants	\$614,700 ⁽³⁾	\$0	\$0	\$0	\$0	\$0		
Contracts	Contracts	\$40,300 (4)	\$0	\$0	\$0	\$0	\$0		
Commodities	Small purchases	\$40,300 (4)	\$0	\$0	\$0	\$0	\$0		

⁽¹⁾ All SRF recoveries are automatically returned to the program since the SRFs are funded with no-year money that does not expire.

 ⁽²⁾ Includes CY 2013 costs for post award monitoring contract and the cost of EPA personnel performing reviews.
 (3) The same cost estimate applies to both contracts and commodities.

Table 6: Overpayments Recaptured Outside of Payment Recapture Audits (1,2)								
Source of Recovery	Amount Identified (CY)	Amount Recovered (CY)	Amount Identified (PY)	Amount Recovered (PY)	Cumulative Amount Identified (CY + PYs)	Cumulative Amount Recovered (CY + PYs)		
CWSRF OIG and single audits	\$0	\$0	\$0	\$0	\$0	\$0		
DWSRF OIG and single audits	\$0	\$0	\$6,127,575	\$6,127,575	\$6,127,575	\$6,127,575		
CWSRF supplemental reviews	\$53,685	\$53,685	\$672,880 ⁽³⁾	\$672,880	\$726,565	\$726,565		
DWSRF supplemental reviews	\$2,293,689	\$2,133,625	\$13,308,985	\$13,307,435	\$15,602,674	\$15,440,700		
DWSRF (other)	\$628,561	\$628,561	n/a	n/a	\$628,561	\$628,561		
Grant enforcement actions	\$90,360	\$17,372	\$127,461 ⁽⁴⁾	\$122,242 (4,5)	\$217,821	\$139,614		
Grant OIG and single audits	\$285,327	\$24,562	\$173,866	\$173,866	\$560,173 ⁽⁶⁾	\$299,408 (6)		
Grant adjustments (7)	\$666,209	\$666,209	\$943,238 (8)	\$904,653	\$1,609,447 ⁽⁸⁾	\$1,570,862		
Grants (other)	\$0	\$0	\$236,168	\$236,168	\$236,168	\$236,168		
Payroll	\$396,100	\$308,816	n/a	n/a	\$396,100	\$308,816		
Travel	\$3,600	\$3,600	n/a	n/a	\$3,600	\$3,600		
DCAA audits	\$43,780	\$43,780	\$1,670	\$1,670	\$142,648	\$142,648		

- (1) This table includes improper payments identified by means other than statistical sampling.
- (2) Amounts shown in this table include principal only, as late payment interest, penalties and handling charges are not considered part of the original improper payment amount and are not counted as recoveries.
- (3) This amount was originally reported as \$687,136 in the FY13 AFR as the current year amount identified. It has been corrected, resulting in a slight reduction.
- (4) The unrecovered amount of \$5,219 (i.e., the difference between \$127,461 and \$122,242) is from a receivable that remains at Treasury pending collection.
- (5) This amount increased from \$102,641, as reported in the FY 2013 AFR, to \$122,242 to reflect the recovery of \$19,601 made during the FY 2014 improper payments reporting cycle.
- (6) The unrecovered amount of \$260,765 (i.e., the difference between \$560,173 and \$299,408) is from an OIG audit of a recipient whose debt was referred to DOJ for collection.
- (7) These are final adjustments made for 82 assistance agreements during grant closeout.
- (8) Prior year amounts reported for grant adjustments in the FY 2013 AFR have been modified slightly to reflect principal only. Also see note #2.

Accountability

The Agency continues to strengthen internal controls in key payment processes and has taken steps to hold Agency managers accountable for reducing and recovering improper payments. In FY 2013, the Office of Water's Deputy Assistant Administrator was designated as the senior agency official for ensuring compliance of the CWSRF and DWSRF programs with IPERA. The Agency's improper payments program is overseen by the Office of the Chief Financial Officer to ensure compliance with all IPERA reporting requirements, and action is taken by appropriate program officials to identify and recover improper payments.

Agency Information Systems and Other Infrastructure

The Agency's internal controls, human capital, information systems, and other infrastructure are sufficient to monitor the reduction of improper payments to targeted levels.

Statutory or Regulatory Barriers

None.

Do Not Pay Initiative

The enactment of IPERIA in January 2013 codified requirements for federal agencies to implement the Do Not Pay (DNP) initiative, which is a government-wide solution designed to prevent payment errors and detect waste, fraud, and abuse in programs administered by the federal government.

Since March 2013, the EPA has used Treasury's DNP system for reviewing disbursements for improper payments. Treasury analyzes each agency's payments and provides a monthly report itemizing any payments made to potentially ineligible recipients. These potential matches are identified when the name of an agency's payee matches the name of an individual or entity listed in federal databases contained in Treasury's DNP system. In FY 2014, the EPA utilized the following DNP databases on a post-payment basis: the Death Master File (DMF) and the System for Award Management (SAM) Exclusion List.⁴ Additionally, the Agency payments are monitored by the Treasury Offset Program, which is a pre-payment tool used by Treasury to offset federal payments to recipients with delinquent federal nontax debt.

Treasury's monthly DNP report is reviewed by LVFC. LVFC uses the online single search feature in the DNP portal to determine whether the potential matches identified by Treasury are conclusive. For conclusive matches, OCFO would notify the appropriate Contracting Officer or Grants Official, which would review the payment records, supporting documentation, and any circumstances involved to determine whether the payment was proper or improper. Within thirty days of the receipt of Treasury's DNP report, the Agency submits an adjudication report back to Treasury detailing the results of its analysis, including the dollar value of any improper payments identified, recovery status, and outstanding items requiring further research.

In FY 2014⁵, approximately \$1.6 billion of EPA payments were screened on a post-payment basis by the DNP system's DMF and SAM Exclusion List. No improper payments were identified. In addition, over 67,000 EPA payments totaling \$4.3 billion were made via the Automated Standard Application for Payments.⁶ ASAP's grantee listing is continuously monitored against DNP data sources for changes in

⁴ The SAM Exclusion List was formerly known as the General Service Administration's Excluded Parties List System.

⁵ DNP statistics were available from October 1, 2013 to July 31, 2014.

⁶ EPA grant recipients are highly encouraged to obtain an ASAP account.

grantee status. Table 7, "Implementation of the DNP Initiative to Prevent Improper Payments," summarizes results from the EPA's utilization of Treasury's DNP system.

Tab	Table 7: Implementation of the Do Not Pay Initiative to Prevent Improper Payments (1) (October 1, 2013 to July 31, 2014)								
	Number (#) of payments reviewed for improper payments	Dollars (\$) of payments reviewed for improper payments	Number (#) of payments stopped	Dollars (\$) of payments stopped	Number (#) of improper payments reviewed and not stopped	Dollars (\$) of improper payments reviewed and not stopped			
Reviews with the DMF only	137,214	\$1,565,548,114	0	\$0	0	\$0			
Reviews with the SAM Exclusion List	137,414	\$1,565,829,083	0	\$0	0	\$0			

In addition, the EPA conducts pre-award verification prior to issuing grant and contract awards. The Agency consults the SAM, which contains a variety of federal databases, prior to the issuance of an award. Although some of these databases are separate from the DNP system, they are useful in preventing improper payments to ineligible recipients.

In FY 2015, the Agency plans to work with Treasury to pursue use of the DNP statistical matching service. Statistical matching would return aggregate results showing the number and dollar volume of any conclusive matches without divulging personally identifiable information. This service would allow the Agency to evaluate the appropriateness of DNP databases in relation to the types of payments it makes, while remaining in full compliance with IPERIA and the Computer Matching and Privacy Protection Act.

Conclusions

The Agency commits to the following activities in FY 2015:

- Pursue recovery of outstanding overpayments from FY 2014.
- Review and refine sampling strategies as appropriate.
- Continue sampling Hurricane Sandy relief funding for improper payments until fully disbursed.
- Continue utilizing Treasury's DNP program to identify payments to potentially ineligible recipients.

FREEZE THE FOOTPRINT

Consistent with Section 3 of the OMB Memorandum-12-12, Promoting Efficient Spending to Support Agency Operations and OMB Management Procedures Memorandum 2013-02, the "Freeze the Footprint" policy implementing guidance, the EPA is committed to freezing its total square footage of their domestic office and warehouse inventory compared to the FY 2012 baseline.

Freeze the Footprint Baseline Comparison

	FY2012 Baseline	FY 2013	Change
Square Footage (SF)	5,906,847	5,815,321	(91,526)

The EPA's FTF baseline, derived from the Agency's FY 2012 Federal Real Property Profile submission and FY 2012 GSA OAs, is 5,906,847 square feet (SF). The EPA's Freeze the Footprint total in FY 2013 was 5,815,321 SF, a reduction of 91,526 SF from the baseline.

Reporting of Operation & Maintenance Costs - Owned and Direct Lease Buildings

	FY2012 Reported Cost	FY 2013	Change
Operations &	\$1,749,429	\$2,106,253	\$356,824
Maintenance Costs			

The EPA remains committed to reducing its environmental footprint through efficient management of its real property portfolio. The Agency will continue to take steps to monitor and assess space utilization at each of its facilities and will take the appropriate steps to reduce underutilized space. Additionally, the Agency will continue to implement sustainable design, construction, and operations/maintenance projects. In the coming years, the EPA will continue to explore options for teleworking, office sharing, and hoteling as alternative work strategies once associated costs and impacts are identified.

APPENDIX A PUBLIC ACCESS

The EPA invites the public to access its website at www.epa.gov to obtain the latest environmental news, browse Agency topics, learn about environmental conditions in their communities, obtain information on interest groups, research laws and regulations, search specific program areas, or access the EPA's historical database.

American Recovery and Reinvestment Act of 2009: www.epa.gov/recovery

• EPA newsroom: <u>www.epa.gov/newsroom</u>

News releases: www.epa.gov/newsroom/news-releases

Regional newsrooms: www2.epa.gov/newsroom/news-releases#regions

• Laws, regulations, guidance and dockets: www2.epa.gov/laws-regulations

 $Major\ environmental\ laws: \underline{www2.epa.gov/laws-regulations/laws-and-executive-orders}$

EPA's Federal Register website: www.epa.gov/fedrgstr

• Where you live: www.epa.gov/epahome/whereyoulive.htm

Search your community: www.epa.gov/epahome/commsearch.htm

EPA regional offices: www.epa.gov/epahome/regions.htm

Information sources: www.epa.gov/epahome/resource.htm

Hotlines and clearinghouses: www.epa.gov/epahome/hotline.htm

Publications: www.epa.gov/epahome/publications.htm

Education resources: www.epa.gov/students/

Office of Environmental Education: www.epa.gov/education

About EPA: www.epa.gov/aboutepa

EPA organizational structure: www.epa.gov/aboutepa/epa-organizational-structure

EPA programs with a geographic focus: www.epa.gov/epahome/places.htm

Partnerships: www.epa.gov/partners

Central Data Exchange: www.epa.gov/cdx
Business Guide to Climate Change Partnerships:

www.epa.gov/partners/Biz guide to epa climate partnerships.pdf

EPA for business and nonprofits: www.epa.gov/home/epa-businesses-and-non-profits

Small Business Gateway: www.epa.gov/osbp/

Grants, fellowships, and environmental financing: www.epa.gov/epahome/grants.htm

Budget and performance: www.epa.gov/planandbudget

Careers: www.epa.gov/careers/

EZ Hire: www.epa.gov/ezhire

EPA en Español: www.epa.gov/espanol

EPA 中文: 繁體版: www.epa.gov/chinese

EPA 中文: 简体版: www.epa.gov/chinese/simple/

EPA tiếng Việt: www.epa.gov/vietnamese

EPA 한국어: www.epa.gov/korean

APPENDIX B ACRONYMS AND ABBREVIATIONS

AFR Agency Financial Report
AP Administration Priorities
APG Agency Priority Goal

APR Annual Performance Report

ARRA American Recovery and Reinvestment Act

ATO Antimony Trioxide

CAA Clean Air Act

CBI Confidential Business Information CCS Carbon Capture and Storage

CERCLA Comprehensive Environmental Response Compensation and Liability Act

CFC Cincinnati Finance Center
CFO Chief Financial Officer
CO Contracting Officer
CAP Cross-Agency Priority
CWA Clean Water Act

CWSRF Clean Water State Revolving Fund

DCAA Defense Contract Audit Agency

DCM Dichloromethane

DFE Design for the Environment

DHS U.S. Department of Homeland Security

DMF Death Master File
DNP Do Not Pay

DOJ U.S. Department of Justice

DOT U.S. Department of Transportation

DSS Directory Service System

DWSRF Drinking Water State Revolving Fund

EAS U.S. Environmental Protection Agency Acquisition System

ECHO Enforcement and Compliance History Online
EDSP Endocrine Disruptor Screening Program
EPA U.S. Environmental Protection Agency
EPM Environmental Programs and Management

FAS Fixed Assets Subsystem
FBWT Fund Balance with Treasury

FERS Federal Employees Retirement System FFDCA Federal Food, Drug and Cosmetic Act

FFMIA Federal Financial Management Improvement Act of 1996

FIFRA Federal Insecticide, Fungicide and Rodenticide Act
FISMA Federal Information Security Management Act
FMFIA Federal Managers' Financial Integrity Act of 1982

FY Fiscal Year

GAAP Generally Accepted Accounting Principles

GAO Government Accountability Office

GHG Greenhouse Gas

GPRMA Government Performance and Results Modernization Act of 2010

GSA U.S. General Services Administration

HERO Healthy Environmental Research Online database

HFC Hydrofluorocarbon

HHCB 1,3,4,6,7,8-Hexahydro-4,6,6,7,8,8-hexamethylcyclopenta-γ-2-benzopyran

IC Institutional Control

ICIS Integrated Compliance Information System

ICR Information Collection Request

IFMS Integrated Financial Management System

IP Improper Payment

IPERA Improper Payments Elimination and Recovery Act

IPERIA Improper Payments Elimination and Recovery Improvement Act

IPIA Improper Payments Information Act IRIS Integrated Risk Information System

KPI Key Performance Indicators

LUST Leaking Underground Storage Tank

LVFC Las Vegas Finance Center

MIA Management Integrity Advisor

NAS National Academy of Sciences

NIST National Institutes of Standards and Technology NPDES National Pollutant Discharge Elimination System

NPL National Priorities List NPM National Program Manager

OAM Office of Acquisition Management

OARM Office of Administration and Resources Management

OCFO Office of the Chief Financial Officer

OECA Office of Enforcement and Compliance Assurance

OEI Office of Environmental Information
OFM Office of Financial Management
OGD Office of Grants and Debarment
OIG Office of Inspector General

OMB Office of Management and Budget
OPM Office of Personnel Management
ORD Office of Research and Development

PAH Polyaromatic Hydrocarbon

PAR Performance and Accountability Report

PCBs Polychlorinated Biphenyls

PCE Perchloroethylene/tetrachloroethylene

PCS Permit Compliance System
PP&E Plant, Property and Equipment
PRP Potential Responsible Parties

QIC Quality Assurance/Quality Control

R&D Research and Development

RA Remedial Action

RAU Ready for Anticipated Use RBT Role-based Training

RCRA Resource Conservation and Recovery Act

RFR Ready for Reuse

RMDS Resource Management Directives System

RP Responsible Party
RTP Research Triangle Park

SAM System for Award Management

SDWA Safe Drinking Water Act

SFFAS Statement of Federal Financial Accounting Standards

SNUR Significant New Use Rule

SO₂ Sulfur Dioxide

SRF State Revolving Fund SSC Superfund State Contracts

STAG State and Tribal Assistance Grants

T&A Time and Attendance TCE Trichloroethylene

TMDL Total Maximum Daily Load
TSCA Toxic Substances Control Act
TVA Tennessee Valley Authority

UIC Underground Injection Control UST Underground Storage Tanks

UV Ultraviolet

VI Vapor Intrustion

VOC Volatile Organic Compound

WCF Working Capital Fund

WE WELCOME YOUR COMMENTS!

Thank you for your interest in the U.S. Environmental Protection Agency's *Fiscal Year 2014 Agency Financial Report*. We welcome your comments on how we can make this report a more informative document for our readers. Please send your comments to:

Office of the Chief Financial Officer
Office of Financial Management
Environmental Protection Agency
1200 Pennsylvania Ave., NW
Washington, D.C. 20460
ocfoinfo@epa.gov

This report is available at http://www.epa.gov/planandbudget

Printed copies of this report are available from the EPA's National Service Center for Environmental Publications at 1-800-490-9198 or by email at nscep@bps-lmit.com.



U.S. Environmental Protection Agency Fiscal Year 2014 Agency Financial Report EPA-190-R-14-008 November 17, 2014