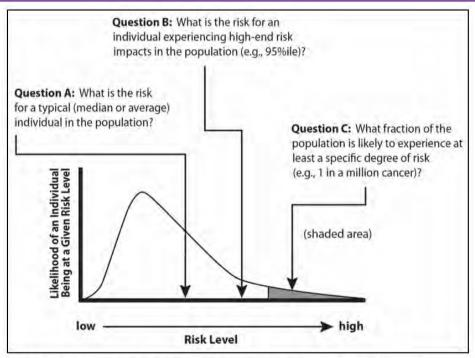
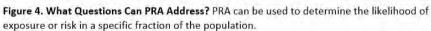


# Probabilistic Risk Assessment to Inform Decision Making: Frequently Asked Questions







# Probabilistic Risk Assessment to Inform Decision Making: Frequently Asked Questions

July 25, 2014

U.S. Environmental Protection Agency
Office of the Science Advisor
Risk Assessment Forum
Probabilistic Risk Analysis Technical Panel
Washington, D.C. 20460

### **DISCLAIMER**

DIOCEAINEN			
This document has been reviewed in accordance with U.S. Environmental Protection Agency policy. Mention of trade names or commercial products does not constitute endorsement or recommendation for use.			
Preferred Citation:			
U.S. Environmental Protection Agency (USEPA). 2014. <i>Probabilistic Risk Assessment to Inform Decision Making: Frequently Asked Questions.</i> EPA/100/R-09/001B. Washington, D.C.: Risk Assessment Forum, Office of the Science Advisor, USEPA. <a href="http://epa.gov/raf/prawhitepaper/index.htm">http://epa.gov/raf/prawhitepaper/index.htm</a> .			

This document was produced by a Technical Panel of the Risk Assessment Forum to summarize the *Risk Assessment Forum White Paper: Probabilistic Risk Assessment Methods and Case Studies* for managers and agency scientist to gain a better understanding of the principles of probabilistic risk assessment. The authors drew on their experience in performing and interpreting probabilistic assessments to improve the management of environmental and health hazards. Interviews, presentations and dialogues with risk managers conducted by the Technical Panel have contributed to the insights and recommendations in this FAQ document and the associated white paper.

#### **Authors**

Robert Hetes, EPA Office of Research and Development (Document Lead)

Kathryn Gallagher, EPA Office of Water (formerly with the Office of the Science Advisor)

Marian Olsen, EPA Region 2

Rita Schoeny, EPA Office of Research and Development (formerly with the Office of Water)

Cynthia Stahl, EPA Region 3

#### **Probabilistic Risk Analysis Technical Panel**

Halûk Özkaynak, EPA Office of Research and Development (Co-Chair)

Robert Hetes, EPA Office of Research and Development (Co-Chair)

Kathryn Gallagher, EPA Office of Water (Co-Chair)

Christopher Frey, North Carolina State University (while on temporary assignment at EPA)

(White Paper Co-Lead)

John Paul, EPA Office of Research and Development (White Paper Co-Lead)

Pasky Pascual, EPA Office of Research and Development (White Paper Co-Lead)

Marian Olsen, EPA Region 2 (Case Study Lead)

Michael Clipper, EPA Office of Solid Waste and Emergency Response

Michael Messner, EPA Office of Water

Keeve Nachman, currently at The Johns Hopkins Bloomberg School of Public Health

Zachary Pekar, EPA Office of Air and Radiation

Rita Schoeny, EPA Office of Research and Development

Cynthia Stahl, EPA Region 3

David Hrdy, EPA Office of Pesticide Programs

John Langstaff, EPA Office of Air and Radiation

Elizabeth Margosches, EPA Office of Chemical Safety and Pollution Prevention (retired)

Audrey Galizia, EPA Office of Research and Development

Nancy Rios-Jafolla, EPA Region 3

Donna Randall, EPA Office of Chemical Safety and Pollution Prevention

Khoan Dinh, EPA Office of Chemical Safety and Pollution Prevention (retired)

Harvey Richmond, EPA Office of Air and Radiation (retired)

#### **Risk Assessment Forum Science Coordinator**

Julie Fitzpatrick, EPA Office of the Science Advisor

#### **External Peer Reviewers**

Scott Ferson (Chair), Applied Biomathematics

Annette Guiseppi-Elie, DuPont Engineering

Dale Hattis, Clark University

Igor Linkov, U.S. Army Engineer Research and Development Center

John Toll, Windward Environmental LLC

## **TABLE OF CONTENTS**

EXECUTIVE SUMMARY	1
FREQUENTLY ASKED QUESTIONS	2
Why should I care about PRA? Why is it important to risk managers?	2
As a manager, what do I need to know about PRA?	
How could a risk manager approach a PRA? What would a manager consider?	
What is PRA? How does it compare with current approaches?	
What are common challenges facing EPA decision makers?	
What are variability and uncertainty? What is their relevance in risk assessment and risk management?	
How is risk assessment conducted currently at EPA?	
Do human health risk assessment and ecological risk assessment treat uncertainty and variability differently?	
How does EPA typically address variability and uncertainty?	. 7
How does PRA address variability and uncertainty?	
How can enhanced characterization of uncertainty and variability help inform decisions?	
What is the impact of variability and uncertainty on making decisions?	
Is uncertainty and variability limited only to risk assessment?	11
What key questions related to uncertainty and variability are asked or considered by decision makers?	12
What is the desired percentile of the population to be protected? By choosing this percentile,	
who may not be protected? How can addressing uncertainty and variability using PRA help	
inform decisions?	
What are some of the limitations of and challenges for PRA?	
What is EPA's experience with PRA?	
What are other EPA publications on PRA?	
When should one consider using PRA?	
What is the right level of analysis?	18
If one is going to use PRA, what factors should be considered?	20
What are the resources needed to conduct a PRA?	
Does PRA require more data than conventional approaches?	20
Communication of PRA results to the manager and community: does the presentation of results matter?	21
How can I get more information on PRA?	21
GLOSSARY2	22
REFERENCES	26

## LIST OF FIGURES, TABLES AND EQUATIONS

rigures	
Figure 1. Source-to-Effect Continuum	5
Figure 2. Ingestion of Drinking Water for Adults.	<i>6</i>
Figure 3. General Phases of the Risk Assessment Process.	8
Figure 4. What Questions Can PRA Address?	13
Figure 5. Tiered Approach for Risk Assessment	19
Tables	
Table 1. Selected Examples of EPA Applications of Risk Assessment Techniques from Determini to more Complex Analysis	
Equations	
Equation 1. Deterministic Risk Assessment	7
Equation 2 Probabilistic Risk Assessment	Q

#### **EXECUTIVE SUMMARY**

Probabilistic risk assessment (PRA), in its simplest form, is a group of techniques that incorporate variability and uncertainty into risk assessments. Variability refers to the inherent natural variation, diversity and heterogeneity across time, space or individuals within a population or lifestage, while uncertainty refers to imperfect knowledge or a lack of precise knowledge of the physical world, either for specific values of interest or in the description of the system (USEPA 2011c). Variability and uncertainty have the potential to result in overestimates or underestimates of the predicted risk.

PRA provides estimates of the range and likelihood of a hazard, exposure or risk, rather than a single point estimate. Stakeholders inside and outside of the Agency have recommended a more complete characterization of risks, including uncertainties and variability, in protecting more sensitive or vulnerable populations and lifestages. PRA can be used to support decision-making risk management by assessment of impacts of uncertainties on each of the potential decision alternatives. The aim of this is document is to summarize the *Risk Assessment Forum White Paper: Probabilistic Risk Assessment Methods and Case Studies* (USEPA 2014a) for managers and agency scientists to gain a better understanding of the principles of PRA without the more detailed discussion presented in the White Paper.

Numerous advisory bodies, such as the Science Advisory Board (SAB) and the National Research Council (NRC) of the National Academy of Sciences (NAS), have also recommended that EPA incorporate probabilistic analyses into the Agency's decision-making process. EPA's Risk Assessment Forum (RAF) formed a Technical Panel, consisting of representatives from the Agency's program and regional offices, to develop this Frequently Asked Questions (FAQ) document and its companion publication titled *Risk Assessment Forum White Paper: Probabilistic Risk Assessment Methods and Case Studies* (USEPA 2014a). The RAF is also recommending the development of Agency resources, such as a clearinghouse of PRA case studies, best practices, resources and seminars, to raise general knowledge about how these probabilistic tools can be used.

The purpose of this FAQ document is to present general concepts and principles of PRA, describe how PRA can improve the bases of Agency decisions, and provide illustrations of how PRA has been used in risk estimation and in describing the uncertainty in decision making. This document is a companion to the more detailed white paper, which also includes a compendium of 16 relevant case studies ranging in their level of complexity. Both documents describe the potential and actual uses of probabilistic tools in the risk decision process and facilitate their implementation in human, ecological and environmental risk analysis and related decision-making at EPA. The documents do not prescribe a specific approach to risk assessment; rather, they describe the various stages and aspects of an assessment or decision process in which probabilistic tools may add value. These are not regulatory guidance documents, but they are designed to be helpful handbooks and/or references for risk assessors, risk managers and decision-makers interested in improving the risk assessment and decision-making process.

Overall, this FAQ document answers more than 20 questions commonly asked about PRA, beginning with "Why should I care about PRA, and why is it important to risk managers?" and ending with "How can I get more information on PRA?" These questions cover a wide range of PRA issues, and risk managers, decision-makers and other interested readers will find a plethora of PRA information in this document. Further detailed information, including recommendations for future activities, are provided in the companion white paper (USEPA 2014a).

#### FREQUENTLY ASKED QUESTIONS

#### Why should I care about PRA? Why is it important to risk managers?

Uncertainty is unavoidable, even when using highly accurate data with the most sophisticated models. *EPA makes decisions in the presence of uncertainty.* Therefore, understanding the decision context is critical for Agency decision making. Various stakeholders inside and outside of the Agency have requested a more comprehensive characterization of risks, including uncertainties, in protecting more sensitive or vulnerable populations and lifestages. Probabilistic risk assessment (PRA) is one way to characterize the uncertainty associated with any risk assessment. As part of a decision analysis, the enhanced use of PRA and characterization of uncertainty would allow EPA decision-makers opportunities to assess uncertainty pertaining to its effect on decisions and explore the defensibility of the available risk management options through a more robust and transparent process. Most often, risk managers want to know if better understanding of uncertainties might support a different decision alternative or provide further support for the selected decision.

The use of PRA in addressing uncertainty and variability at EPA is not systematically practiced, and the lack thereof is often a major recommendation from both internal and external reviews of EPA products and procedures (e.g., the SAB review of EPA practices in 2007 [USEPA 2007b], the NRC review of the Dioxin Reassessment [NRC 2006], the Office of Management and Budget's Circular A-4 [OMB 2003] and Updated Principles for Risk Analysis [OMB 2007]). The Agency has published basic guidance as well as some program-specific procedures and applications for PRA (USEPA 2001). As the science of PRA continues to evolve, the enhanced use of this approach will facilitate better characterization of uncertainty and improve the overall transparency and quality of EPA assessments. PRA approaches provide additional tools to address specific challenges faced by managers and improve confidence in Agency decisions. PRA can inform decision-makers about specific segments of the population who are at risk, as opposed to the population as a whole. A PRA also can add confidence to the conclusions of a deterministic risk estimate. This information can be important to managers when a different decision might be made if the upper or lower limits of the range of estimated exposures, doses or risks were presented in an analysis as described more fully in Risk Assessment Forum White Paper: Probabilistic Risk Assessment Methods and Case Studies (EPA 2014a).

#### As a manager, what do I need to know about PRA?

There are probability, uncertainty and variability in many fields, such as weather forecasting, political polls or climate change predictions. PRA can be used in each of these examples and others, at many levels or degrees of sophistication, to support or improve decisions in a variety of different decision contexts. The following sections describe the basics of PRA in more detail, how it can be used to support decisions, and what to consider when pursuing a PRA or interpreting PRA results.

#### How could a risk manager approach a PRA? What would a manager consider?

PRA results are likely just some of the information that risk managers might use to inform their decision-making. If the risk manager is trying to answer a question that requires the use of many different criteria (where risk might be just one criterion), then they might want to contemplate the use of formal decision analytic techniques. With decision analytic techniques, risk managers can explore the relative importance of risk information compared to other information in making the decision, and explore how uncertainty affects potential decisions. PRA provides information or input to decision analysis. Decision analysis is a logical procedure for the balancing of factors that influence a decision. The procedure incorporates uncertainties, values, and preferences in a basic

structure that models the decision (Howard, 1966). Decision analysis is a broader activity than PRA, and formal decision analytic techniques are outside of the scope of this FAQ document and companion PRA white paper. There is a range of PRA techniques that might be useful to support environmental decisions, and they vary in complexity and resource requirements. Communication between the risk managers and risk assessors is critical to clearly define the specific needs of the decision-maker and the questions to be addressed by the risk assessment, so that one can focus the PRA on the information most likely to inform the decision. As part of Planning and Scoping of the risk assessment the risk assessor and risk manager should evaluate the types of techniques appropriate to meet the goals of the assessment and establish a process for completing and reviewing the PRA in a cost-effective and timely manner. The dialogue should continue throughout the process (U.S. EPA 2014b).

#### What is PRA? How does it compare with current approaches?

Current approaches to risk assessment typically rely on single point (often called "deterministic") estimates of risk, with brief qualitative descriptions of uncertainty. PRA provides risk managers with information about the uncertainties in the data, models, assumptions and results. A basic characteristic of PRA is that it does not generate a single point estimate (like conventional approaches), but rather produces a likelihood and range that a particular exposure, dose or effect will occur. PRA is a group of computational techniques that allows the analysis of variability and uncertainty to be incorporated into exposure and/or risk assessments. PRA also can be used to support risk management using sensitivity and uncertainty analyses to assess the impact of uncertainties on each of a set of potential decision alternatives. As mentioned above, this type of information can be critical in decisions, especially in determining the likelihood of exposure or risk in a specific portion of the population. Unlike conventional approaches, PRA also is suited to providing decision-makers with a better understanding of the impact of uncertainties on the relative merits of each of the decision alternatives, providing the risk manager with a clearer rationale for his or her decision choice.

#### What are common challenges facing EPA decision makers?

The challenges facing EPA decision-makers include the need to make complex, science-based decisions, informed by considering the impact of uncertainties, where conflicting stakeholder perspectives and short timeframes are involved. Attributes critical to decision-making include: (1) understanding whom or what will be protected; and (2) knowing the appropriate degree of confidence in the estimated protection provided by a particular decision. Decisions are often time-sensitive and need to be made based on the current state of knowledge. They may involve the comparison of several alternatives. In most cases, the health and environmental impacts of environmental exposures cannot be isolated and measured directly; therefore, risk assessment methods to estimate the health and ecological risks based on available data and information can be used. Because EPA decision makers may face challenges in decision making that are not completely related to deciding whether or not to use PRA, they must achieve a balance in the decision-making process, trading off the costs and benefits of more detailed analyses like PRA with their overall decision goals.

Making a risk decision may also consider other factors, such as the economic impacts or costs of alternatives to address differential risks in a vulnerable population. EPA decision makers need to consider multiple decision criteria informed by varying degrees of confidence in the underlying information, understanding the relationship between and among those decision criteria (including multi-pollutant and multi-media effects) and decision alternatives.

# What are variability and uncertainty? What is their relevance in risk assessment and risk management?

Variability refers to the inherent natural variation, diversity and heterogeneity across time, space or individuals within a population or lifestage, while uncertainty refers to imperfect knowledge or a lack of precise knowledge of the physical world, either for specific values of interest or in the description of the system (USEPA 2011c). Variability and uncertainty have the potential to result in overestimates or underestimates of the predicted risk.

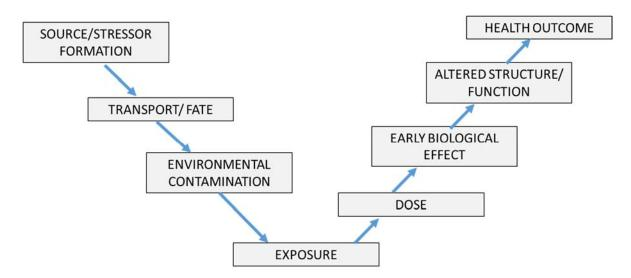
**Variability** refers to natural, inherent variation, variability is unavoidable, and cannot be reduced in the way uncertainty can. Data and information can be used to provide a better description and understanding of variability in the world or a particular system therein. Variability is present in all aspects of the source-to-effect continuum (<u>Figure 1</u>), including the following:

☐ How pollutants are released (e.g., the effectiveness of emission controls).

	How pollutants are influenced by environmental conditions once released (e.g., meteorology—temperature, wind and precipitation).				
	The exposure of pollutants to receptors (e.g., inhalation or ingestion rates).				
	The effects of pollutants (e.g., endpoint, health status, genetic susceptibility).				
An example of variability is the amount of water consumed by an adult population. For example, a survey of 1,000 people on daily water consumption might result in the distribution depicted in Figure 2A. An alternative presentation of the same distribution using cumulative probability is given by Figure 2B. Both figures show that 5 percent of the adult population consumes 2.96 liters of water per day or more, whereas the mean (average) individual consumption is 1.04 liters of water per day (based on studies identified in the 1997 edition of the Exposure Factors Handbook [USEPA 1997a], which was updated in 2011 [USEPA 2011b]).					
addition	<b>ainty</b> is the lack of understanding of the world; while unavoidable it can be reduced through nal investigation or collection of better information. Numerous schemes for classifying inty have been proposed, most focus on three broad technical categories:				
	<i>Input or parameter uncertainty</i> refers to uncertainties in specific estimates or values used in a model, such as the average drinking water intake rate.				
	Model uncertainty refers to gaps in the scientific knowledge or theory that is required to make accurate predictions, such as how two correctly specify exposures to water.				
i 1	Scenario uncertainty refers to errors, typically of omission, resulting from incorrect or incomplete specification of the risk scenario to be evaluated such as errors in the problem formulation omitting indirect water ingestion exposure pathways. The risk scenario is a set of assumptions for the situation to be evaluated.				

A decision analysis would include not only the impact of the input, model and scenario uncertainties on the relative attractiveness of potential decision alternatives, but also would include the degree to which specific choices (such as selecting input data, models and scenarios, and even how the problem or decision analysis is framed) also may impact the relative attractiveness of potential decision alternatives.

From a risk manager's perspective, understanding both uncertainty and variability are important. Variability relates to our understanding of whom or what we are protecting, and uncertainty relates



**Figure 1. Source-to-Effect Continuum.** Variability exists within each aspect of the source-to-effect continuum, the path from an environmental source to resulting exposures and ultimate health outcomes (adapted from NRC 2009, Figure 4-1, page 95).

to our confidence in the estimate and the level of protection afforded by the options. The Appendix in the companion document to this FAQ document titled *Risk Assessment Forum White Paper: Probabilistic Risk Assessment Methods and Case Studies* (USEPA 2013), describes in greater detail some specific issues related to the methodology for PRA.

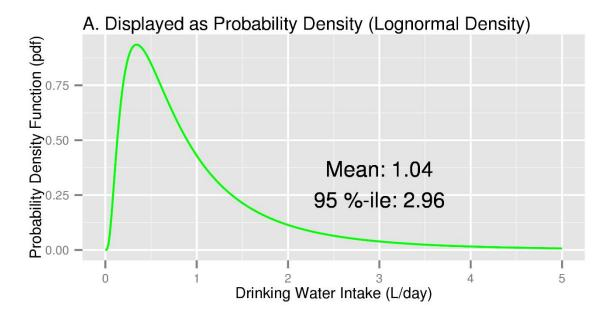
Whether it is appropriate or useful to consider variability and uncertainty in decisions made by EPA programs and regions may be affected by statutes, precedents and input provided by stakeholders. Congress establishes legal requirements that generally describe the level of protectiveness that EPA regulations must achieve. Infrequently, Congress imposes specific risk assessment or other requirements that may minimize the regulatory necessity to address uncertainty or variability. Individual statutes identify varying risks to evaluate and protect against (e.g., establish a margin of safety, protect sensitive resources, or reduce overall risks). In addition, they may mandate different levels of protection (e.g., protect public welfare, prevent unreasonable risk, reduce overall risks, or function without adverse effects) (USEPA 2004b). These differences have implications for whether or how one analyzes or considers uncertainty (e.g., the degree of confidence in protection) or variability within a population or lifestage (e.g., evaluating the "expected risk or central estimate of risk for the specific populations" vs. risks to "sensitive or susceptible individuals or groups" or "individual most exposed").

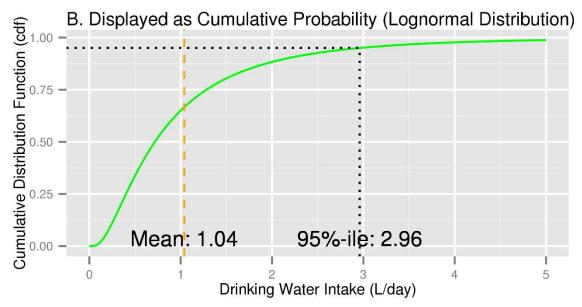
The 2004 EPA staff paper titled *An Examination of EPA Risk Assessment Principles and Practices* (USEPA 2004b) and the PRA white paper titled *Risk Assessment Forum White Paper: Probabilistic Risk Assessment Methods and Case Studies* (USEPA 2014a; companion publication to this FAQ document) describe uncertainty and variability in some detail and can be referred to for more information.

<sup>&</sup>lt;sup>1</sup> Safe Drinking Water Act Amendments of 1996. 42 U.S.C. § 300g-1 (b)(3) (1996).

<sup>&</sup>lt;sup>2</sup> Clean Air Act Amendments of 1990. 42 U.S.C. § 108 (f)(1)(C) (1990).

<sup>&</sup>lt;sup>3</sup> Clean Air Act Amendments of 1990. 42 U.S.C. § 112 (c)(9)(B)(i) (1990).





**Figure 2. Ingestion of Drinking Water for Adults.** Variability can be demonstrated by the amount of water consumed by a population. In this example, the distribution of daily water consumption for adults (ages > 21 years) is depicted in part A, while the cumulative probability is presented in part B.

#### How is risk assessment conducted currently at EPA?

General phases of the risk assessment process are illustrated in <u>Figure 3</u>. There are many similarities between ecological and human health risk assessment, and EPA is working to increase integration between these two processes.

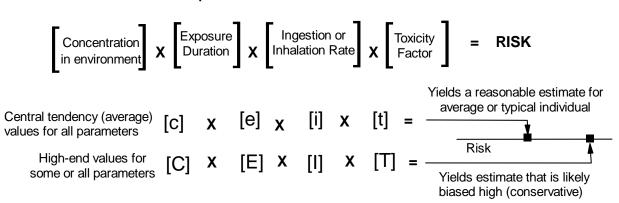
## Do human health risk assessment and ecological risk assessment treat uncertainty and variability differently?

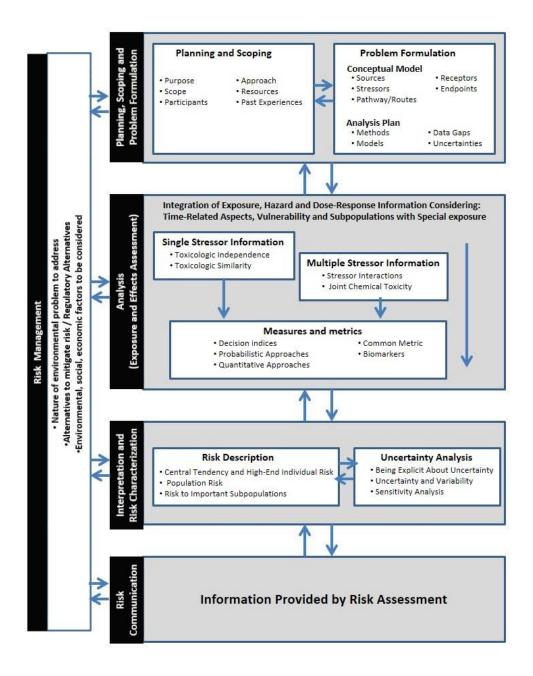
Human health risk assessment (HHRA) addresses the protection of one species. Ecological risk assessment (ERA) generally addresses the protection of a large number of species, using a few species as surrogates for hundreds to thousands of species present in the environment. HHRA usually addresses the evaluation of risk to individuals or groups of susceptible human populations or lifestages. ERA generally addresses the evaluation of risk to populations (not individuals, except in the case of endangered species), communities of organisms or ecosystems. HHRA generally focuses on sublethal effects or endpoints. ERA frequently focuses on lethality, reproduction and growth as major assessment endpoints.

#### How does EPA typically address variability and uncertainty?

Because EPA cannot perform a time- and resource-intensive risk assessment for every situation and decision, the Agency must be strategic in determining when more intensive assessments are needed. When EPA does not explicitly quantify the degree of confidence in a risk estimate, the Agency attempts to increase confidence that risk is not being underestimated by applying various assumptions to address uncertainty and variability. As depicted in <a href="Equation 1">Equation 1</a>, methods that rely on a combination of point estimates—some conservative (high parameter values that are more likely to overestimate risk) and some that are typical or average—usually multiply the point estimates to achieve a single estimate (e.g., conservative point estimates yield a conservative estimate, average point estimates yield an estimate for an average or typical individual).

**Equation 1. Deterministic Risk Assessment** 





**Figure 3. General Phases of the Risk Assessment Process.** Risk assessment is an iterative process comprised of planning, scoping and problem formulation; analysis (e.g., hazard identification, dose-response assessment and exposure assessment); interpretation and risk characterization; and risk communication.

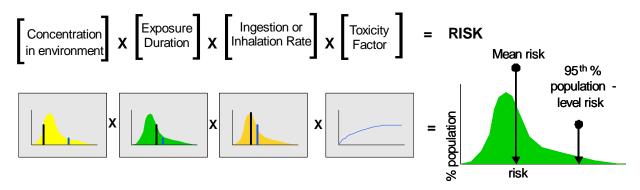
This approach typically produces a single estimate of risk (e.g., a  $1 \times 10^{-6}$  excess cancer risk, which is an increased risk of one in 1 million additional cancers) along with a qualitative discussion of uncertainty. These are generally referred to as "deterministic assessments" or "point estimates" of risk because all the elements of the calculation are assumed to be determined without variation at single values. Point estimates are useful, particularly in screening assessments with either cancer or noncancer endpoints, but the inherent variability and uncertainties are not quantified fully. These inherent limitations can affect EPA decisions in the following ways:

- ☐ The inability to characterize explicitly the basic elements of EPA decisions—whom or what is being protected or with what degree of confidence.
- ☐ The inability to capture more realistically the risk range instead of a point estimate.
- ☐ The inability to compare accurately the options (e.g., cleanup levels, permit levels, regulations, actions) due to the differing levels of conservatism implicit in the individual estimates.
- ☐ The decreased ability to make tradeoffs or reach an appropriate balance between benefits and costs.
- ☐ Use of a point estimate draws criticism and engenders debate for being conservative and unrealistic or for providing inadequate protection. These criticisms may not be answered readily due to limitations in either the methods or data used.
- ☐ Point estimates do not permit measurement of uncertainty because they are presented as a single "true" value, rather than a range of possible values.

#### How does PRA address variability and uncertainty?

PRA uses distributions of values that, for variability, reflect variations in the real world, and for uncertainty, reflect lack of knowledge regarding parameters, models and/or scenarios. The result is an overall probability statement of the risk; for example, what the risks are to the average or mean individual and the high-end individual, such as the 95th percentile, illustrated in <a href="Equation 2">Equation 2</a>. The hypothetical example illustrates the approach for estimating individual risk. In some cases, exposure and health risk are estimated for an entire population or among susceptible populations and lifestages.

**Equation 2. Probabilistic Risk Assessment** 



probal during	eterization as well as exposure, toxicity and/or risk assessment. In the past EPA has focused pilistic techniques on predictions of exposures. Probabilistic techniques can also be used the effects assessment phase to address variability/uncertainty in data and activities that the the following:
	Hazard identification;
	Assessment of dose-response relationships (e.g., a probabilistic reference dose (RfD) could help reduce potential inaccuracies in the estimation of risk close to or below the RfD);
	Evaluation of health effects data; and
	Consideration of differential vulnerabilities and sensitivities within a population.
How o	can enhanced characterization of uncertainty and variability help inform decisions?
variou detern substa detern param used to	ning to input parameter, model and scenario uncertainties, there are several ways by which is types of PRA can inform risk management decision making. First, a sensitivity analysis can mine if more refined information about the distribution and range of data would have a nitial effect on the assessment of risk and management options. This analysis will help mine how robust a decision may be with current information and/or identify which eters having further refined information would most benefit the decision. Second, PRA can be describe uncertainty in the risk assessment, increase the transparency of the inputs to the on and assist in selecting among various management options. In addition, PRA can do the ing:
	Enhance EPA decisions by providing more information about the possible impacts of alternative decisions.
	Provide clarity on whom or what we are protecting and the degree of confidence that can be placed on the estimates of protection provided by a given decision.
	Allow for a more detailed comparison of alternative risk management options in terms of the estimated impacts on both protection and costs.
	Characterize the inherent uncertainties and impact of those uncertainties on the decision and improve the overall confidence in specific decisions.
	Support the understanding of the cost, time and feasibility of obtaining improved information on critical uncertainties.
uncert discus be an e proces Assessi EPA's	RC recommended that EPA adopt a "tiered" approach to select the level of detail used in ainty analysis and variability assessments (NRC 2009). Furthermore, it recommended that a sion of the level of detail needed for uncertainty analysis and variability assessment should explicit part of the planning, scoping and problem formulation phase of the risk assessment as. The companion document titled <i>Risk Assessment Forum White Paper: Probabilistic Risk ment Methods and Case Studies</i> (USEPA 2014a) provides a detailed discussion of PRA and experience with risk assessments, highlighting the steps in the process during which PRA can blied to characterize uncertainty and variability, including:
	Planning, scoping and problem formulation (e.g., developing an environmental sampling plan that considers cost, timeliness and the elimination of sampling bias).
	Analysis (e.g., considering uncertainty and variability in exposure factors, exposure scenarios, environmental concentrations of agents and dose-response relationships;

PRA could be applied to one or more phases of the risk assessment paradigm, including hazard

assessing who is exposed; modeling and evaluating whether further planning, scoping and problem formulation is required).
 Interpretation and risk characterization (e.g., describing variability in risk estimates because of variability of geographic conditions and exposure within a population, conducting an uncertainty analysis by performing a sensitivity analysis, estimating uncertainty and identifying sources of uncertainty).
 Risk communication (e.g., being explicit about variability and uncertainty; evaluating whether further risk characterization is required).
 Decision making (e.g., prioritizing data needs, evaluating whether further risk communication or analysis is required).

#### What is the impact of variability and uncertainty on making decisions?

Variability and uncertainty are inherent in risk assessments. Where data and information are incomplete or are inadequate, making informed decisions is more difficult, and without considering uncertainty in the state of knowledge or the impact of choices made (such as in selecting data, models, scenarios or framing the problem), there exists greater potential for making poorly informed decision choices. In the case of environmental regulations, specific decisions may lead to over- or under-regulation compared with decisions that could be made with perfect information. Setting an environmental standard that is too lax may threaten public health, whereas a standard that is unnecessarily stringent may impose a significant economic cost for a marginal gain in public health and environmental protection.

The use of point estimates in decision making might convey an unfounded high degree of precision. A probabilistic approach can be applied rather than defining a single value and might be less likely to imply undue precision. The display of results as a distribution can convey that no particular value carries specific risks of adverse effects; it also can support the understanding of the magnitude and likelihood of risk of adverse impact for a range of exposures, not just an individual point estimate of dose or exposure.

#### Is uncertainty and variability limited only to risk assessment?

PRA can also help to inform decisions by forcing delineation of the uncertainty present and providing evaluation measures of outcomes (often referred to as a decision analysis). Uncertainties often are represented as probabilities or probability distributions in graphs or numerical formats. This can be very useful in evaluating and communicating the risk management alternatives available to the decision maker.

In decision making, uncertainty and variability are not limited to data, models and scenario construction and how these may affect the preference of one decision alternative over another. A decision maker may be faced with combining many different decision criteria requiring the use of weights or values (e.g., what is more important and by how much?) to choose a decision alternative. The use and combination of decision criteria may introduce other uncertainties and variability. The combined impact of data/model/scenario selection, expert judgment and weighting/values on the preference of decision alternatives falls under the broad umbrella of the field of decision analysis.

By fully understanding the ways in which all types of uncertainty influence the information used in developing a decision, managers can be more confident that their decision will produce the results that they seek as well as be better able to defend their decisions and explain how the chosen alternative meets Agency and stakeholder goals. This summary is focused primarily on addressing uncertainty and variability related to data/inputs, models and scenarios. Uncertainty and

associated with decision criteria values and weights are beyond its scope. Although work in this aspect of decision making at EPA has been limited, some examples are available at EPA's Multi-Criteria Integrated Resource Assessment (MIRA) website (<a href="http://www.epa.gov/reg3esd1/data/mira.htm">http://www.epa.gov/reg3esd1/data/mira.htm</a>).

## What key questions related to uncertainty and variability are asked or considered by decision makers?

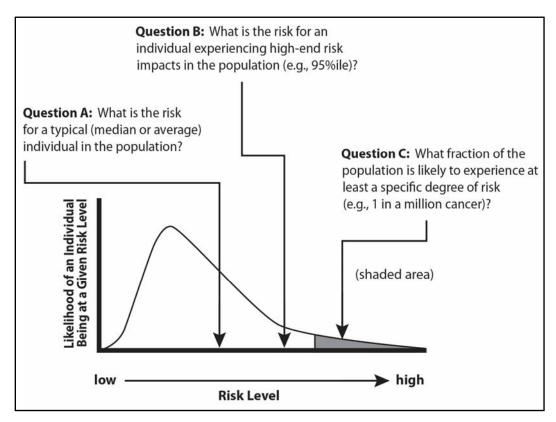
The PRA Technical Panel conducted several dialogues with EPA decision makers, asking them what questions arise when they are faced with the task of making decisions in the presence of uncertainty. The following questions represent typical concerns when addressing different types of uncertainty and variability:

	Would my decision be different if the data were different, improved or expanded? Would additional data collection and research likely lead to a different decision? How long will it take to collect the information, how much would it cost, and would the resulting decision be significantly altered?
	What are the liabilities and consequences of making a decision under the current level of knowledge and uncertainty?
	How do the alternatives and their associated uncertainty and variability affect the target population or lifestage?
	How representative or conservative is the estimate due to data, method or scenario uncertainty?
	What are the major gaps in knowledge, and what are the major assumptions used in the assessment? How reasonable are the assumptions?
	Can a probabilistic approach (e.g., to better characterize variability and uncertainty) be accomplished in a timely manner?
percer	is the desired percentile of the population to be protected? By choosing this ntile, who may not be protected? How can addressing uncertainty and variability PRA help inform decisions?
PRA ca uncerta	n provide information to decision makers on specific questions related to variability and ainty.
	Characterization of the uncertainty in estimates (i.e., what is the degree of confidence in an estimate?). Could the estimate be off by a factor of 2, a factor of 10 or a factor of 1,000?
	Critical parameters and assumptions that most affect or influence a decision and the risk assessment.
	"Tipping points" where the options chosen would be altered if the risk estimates were different, or if a different assumption was valid.
	Estimate the likelihood that values for critical parameters will occur.
	Test the validity of assumptions.
	Estimate the degree of confidence in a particular decision and/or the likelihood of specific decision errors.
	The possibility of alternative outcomes with additional information, or estimate tradeoffs related to different risks or decisions.

PRA can provide information on the impact of additional information on decision making, considering the cost and time to obtain the information and the potential for change in the decision (i.e., the value of the information). For consideration of variability, PRA can provide the following types of information for exposures:

- ☐ Explicitly defined exposures for various populations or lifestages (i.e., who are we trying to protect?). That is, will the regulatory action keep 50 %, 90 %, 99.9 % or some other fraction of the population below a specified exposure, dose or risk target?
- □ Variability in the exposures, among various populations or lifestages, and information on the percentile of the population that is being evaluated in the risk assessment (e.g., variations in the number of liters of water per kilogram [kg] body weight per day consumed by the population). This information is helpful in addressing:
  - The conservatism of EPA's risk assessments;
  - Concerns about whether particular exposures were evaluated in the risk assessment;
  - Whom or what is being protected by a management action; and
  - Whether and what additional research may be needed to reduce uncertainty.

A few hypothetical examples of the types of risk assessment questions that can be addressed explicitly through PRA are illustrated in <u>Figure 4</u>.



**Figure 4. What Questions Can PRA Address?** PRA can be used to determine the likelihood of exposure or risk in a specific fraction of the population.

#### What are some of the limitations of and challenges for PRA?

Data and/or resources may not be available to support probabilistic techniques at all stages in the same assessment, requiring the risk assessor to continue to apply some deterministic science-policy assumptions and conversions. If science-policy assumptions or default values for parameters are applied to an assessment that includes PRA, they should be articulated clearly in the dissemination of results. PRA typically requires more time to develop than a deterministic assessment, but these techniques can fit into a graduated or tiered approach to risk analysis.

Additional limitations/challenges include the following:

PRA may be more data intensive than deterministic approaches, requiring additional time and financial and analytic resources to obtain the necessary statistical distribution input data for each aspect of the risk assessment. More routine incorporation of probabilistic designs in risk assessment and its supporting research could reduce this cost differential.
To date, PRA techniques have been used by EPA scientists most successfully in the exposure aspect of human health risk assessment. Although PRA can be used to characterize the uncertainty and variability in situations with limited data, experience is needed to use PRA to characterize the range of effects or dose-response relationships for populations, including sensitive populations and lifestages. More work is required to develop these methods for other types of analyses.
The dissemination of a statistical distribution or probability output number should be related carefully to the quality and coverage of the input data; otherwise, the PRA results could lead to a false sense of precision.
PRA assessments that are not transparent may be used inappropriately to manipulate results and obfuscate the bases of decisions. It should be noted that this may occur with deterministic assessments as well.

#### What is EPA's experience with PRA?

Recent EPA experience with PRA is primarily limited to analyzing data, model and scenario uncertainties and variability. In the past, however, EPA usually—but not always—relied on deterministic or point estimates to evaluate risk (e.g., cancer risk of 1 x10-6 excess cancers or one in 1 million). The use of PRA to evaluate uncertainty and variability in risk assessments is increasing. These efforts are varied across program offices and regions, both in complexity and in applications. Many PRA applications focused on specific elements of a risk assessment (e.g., exposure), variability or uncertainty. Examples are provided in the Appendix of the *Risk Assessment Forum White Paper: Probabilistic Risk Assessment Methods and Case Studies* (USEPA 2014a), the companion publication to this FAQ document. The white paper contains 16 case studies (11 HHRAs and 5 ERAs) that detail PRAs that have been conducted to support regulatory decisions and/or regulatory impact analyses. Examples of EPA's use of deterministic risk assessment and PRA are illustrated in Table 1, which highlights 6 of the 16 case studies in the companion document. These examples apply different PRA tools in risk assessment. The case studies range from less resource-intensive analyses to more detailed and resource-intensive approaches.

Table 1. Selected Examples of EPA Applications of Risk Assessment Techniques from Deterministic to More Complex Analysis

Case Study No.	Description	Type of Analysis (Application)	Factors Informing Decisions	Type of Risk Assessment	Program/ Region
2*	Atmospheric Deposition to Watershed Contamination: EPA's Office of Research and Development (ORD) developed an analysis of nitrogen, mercury and polynuclear aromatic hydrocarbons (PAHs) in the Casco Bay Estuary in southwestern Maine.	Deterministic Analysis (Nitrogen Deposition Rate)	Cost-Effectiveness, Timeliness	Ecological	ORD
5 <sup>†</sup>	Hudson River Polychlorinated Biphenyl (PCB)-Contaminated Sediment Site: EPA Region 2 evaluated the variability in risks to anglers who consume recreationally caught fish contaminated with PCBs from sediments in the Hudson River.	1-Dimensional Monte Carlo Analysis (Exposure Factors)	Exposure Variability Within a Population	Human Health	Superfund/ Region 2 (New York)
7†	Environmental Monitoring and Assessment Program (EMAP): ORD developed and the Office of Water (OW) applied probabilistic sampling techniques to evaluate the nation's aquatic resources under the Clean Water Act (CWA) Section 305(b).	Probabilistic Sensitivity Analysis (Environmental Sampling Plan)	Representative Results, Cost- Effectiveness, Elimination of Sampling Bias	Ecological	ORD/OW
9†	Chromated Copper Arsenate (CCA) Risk Assessment: ORD and the Office of Pesticide Programs (OPP) conducted a probabilistic exposure assessment of children's exposure (addressing both variability and uncertainty) to arsenic and chromium from contact with CCA-treated wood play sets and decks.	2-Dimensional Monte Carlo Analysis (Exposure Scenarios)	Exposure Variability, Sensitivity Analysis, Prioritization of Data Needs	Human Health	ORD/OPP

Table 1. Selected Examples of EPA Applications of Risk Assessment Techniques from Deterministic to More Complex Analysis

Case Study No.	Description	Type of Analysis (Application)	Factors Informing Decisions	Type of Risk Assessment	Program/ Region
13 <sup>†</sup>	Evaluating Ecological Effects of Pesticide Uses: OPP developed a probabilistic model that evaluates acute mortality levels in generic and specific ecological species for user-defined pesticide uses and exposures.	Probabilistic Analysis (Exposure, Dose-Response)	Variability of Geographic Conditions, Prioritization of Data Needs	Ecological	OPP
14 <sup>†</sup>	Fine Particulate Matter (PM <sub>2.5</sub> ) Health Impacts: ORD and the Office of Air and Radiation (OAR) used expert elicitation to characterize more completely, both qualitatively and quantitatively, the uncertainties associated with the relationship between the reduction in particulate matter (PM <sub>2.5</sub> ) and benefits of reduced PM <sub>2.5</sub> -related mortality.	Expert Elicitation (Dose-Response)	Estimation of Uncertainty, Identification of Sources of Uncertainty	Human Health	ORD/OAR

<sup>\*</sup> Deterministic risk assessment

<sup>†</sup> Probabilistic risk assessment

#### What are other EPA publications on PRA?

EPA's experience with PRA includes not only individual assessments or applications, but also the development of general guidance and policies related to data, model and scenario uncertainty, such as the following documents:

Policy for Use of Probabilistic Analysis in Risk Assessment at the U.S. Environmental Protection Agency (USEPA 1997c);
Guiding Principles for Monte Carlo Analysis (USEPA 1997b); and
Risk Assessment Guidance for Superfund, Volume III—Part A, Process for Conducting Probabilistic Risk Assessment (USEPA 2001).

#### When should one consider using PRA?

It is appropriate to consider PRA any time there is an expectation that the quantification of uncertainty and/or variability might influence or impact a decision. A sensitivity analysis for the decision can help managers determine whether having such information is critical and whether the time and resources needed for PRA are warranted. PRA may not be needed when the decision is routine, legislatively mandated or if a standard methodology is prescribed. Furthermore, PRA may not be needed when there is high confidence in the data and models used to support the decision. Planning and scoping discussions are needed between the risk assessors and the risk managers; these are described in EPA's Framework for Human Health Risk Assessment to Inform Decision Making (USEPA,2014b), Ecological Risk Assessment Framework (USEPA 1992), Guidelines for Ecological Risk Assessment (USEPA 1998), and Framework for Cumulative Risk Assessment (USEPA 2003). An analysis plan developed during the planning and scoping phase may indicate that information from a PRA could significantly inform the decision. Some examples are:

A specified target level of protection in a population is identified by the manager (e.g., the 95th percentile), and it is necessary to demonstrate that this goal is met.
Significant equity or environmental justice issues are raised by variation in risks among the exposed population of concern.
Screening-level point estimates of risk are higher than an accepted level of concern.
Uncertainty in some aspect of the risk assessment is high, and decisions are contentious or have large resource implications.
Specific critical risk estimates and assumptions point to different management options.
The scientific rigor and quality of the assessment is critical to the credibility of the EPA decision.
When a screening-level DRA indicates that risks are possibly higher than a level of concern and a more refined assessment is needed.
When the consequences of using point estimates of risk are unacceptably high.
When significant equity or environmental justice issues are raised by interindividual variability.
When exploring the impact of the probability distributions of the data, model and scenario uncertainties as well as variability together to compare potential decision alternatives.

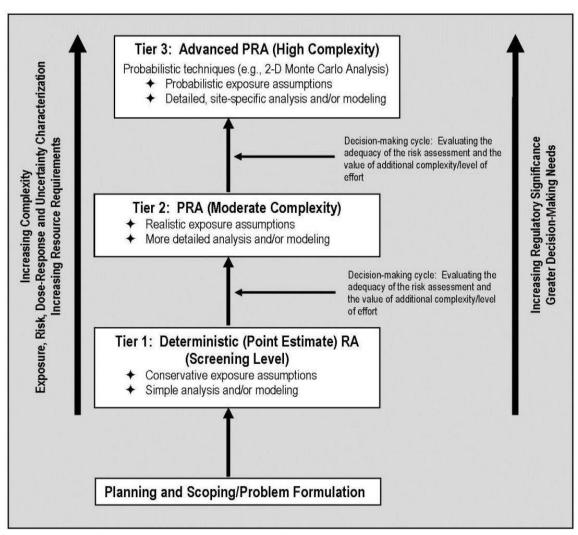
PRA is useful especially if the decision process is iterative and adaptive, allowing for detailed and targeted analysis over time. If the decision has a single decision point or separate single steps in making a decision that will not be repeated or revised, however, PRA should be used with caution as it may be used to manipulate results if it is not designed properly and transparently.

PRA is not necessarily appropriate when regulatory and legislative mandates define the assessment (e.g., "individual most exposed"), which may minimizes the issue of variability. An uncertainty analysis would still be appropriate.

#### What is the right level of analysis?

The NRC (2009) recommends a tiered approach to risk assessment using both qualitative and quantitative (deterministic and probabilistic) tools, with the complexity of the analysis increasing as progress is made through the tiers. The way that PRA fits into a graduated hierarchical (tiered) approach is described more fully below and is illustrated in Figure 5. The three tiers in the figure roughly correspond to the three groups of EPA case studies that use PRA tools, described in Table A-1 of the Appendix of this publication's companion document titled *Risk Assessment Forum White Paper: Probabilistic Risk Assessment Methods and Case Studies* (USEPA 2014a).

There is no single "right" level of analysis. Instead, the appropriate level of analysis is guided by the nature of the decision and applicable regulations. As is the case for risk assessment in general, approaches to PRA and specific analytical methods may vary dramatically in their complexity and resource implications. The concept of iterative or tiered analyses, depicted in Figure 5, is widely accepted in risk assessment, and this applies to PRA as well. Higher tiers could reflect increasing complexity and generally will require more time and resources. An analysis typically might start at a lower tier (such as screening for prioritization) and only progress if there is a need for a more sophisticated assessment commensurate with the importance of the problem. Higher tiers also reflect increasing characterization of variability and/or uncertainty in the risk estimate, which may be important for decision making. There is a wide range of PRA methods and approaches of varying complexity and rigor that can be applied for different purposes, ranging from sensitivity analysis to integrated analysis of uncertainty and variability. The goal is to choose a level of detail and refinement for an analysis appropriate to the overall objectives of the decision and types of available data and analyses needed to support decisions. In the planning and scoping and problem formulation phases, it is critical to have early and continued dialogue between the manager and risk assessor to develop a clear understanding of the overall project objectives, the needs of the decision maker, the timing of the decision and how PRA may play a role in the decision-making process. The use of formal decision analytic approaches, although not often used in the past, can provide insight to decision makers about the type and level of analyses required to answer their questions.



**Figure 5. Tiered Approach for Risk Assessment.** The applicability of a probabilistic approach depends on the needs of decision makers and potential stakeholders. Assessments that are high in complexity and regulatory significance benefit from the application of probabilistic techniques. Source: Adapted from USEPA 2004a and WHO 2008.

Some of the considerations in determining the type and level of analyses that should be performed include:

- 1. Whether or not the risk assessment in its current state is sufficient to discriminate among options (i.e., a clear path to exiting the process is available).
- 2. If the assessment is determined to be insufficient, whether or not progression to a higher level of complexity would provide a sufficient benefit to warrant the additional effort of performing a PRA.
- 3. Whether there are significant differences in costs and/or benefits between the alternatives.

Some of the EPA case studies provided in the Appendix of this summary's companion document titled *Risk Assessment Forum White Paper: Probabilistic Risk Assessment Methods and Case Studies* (USEPA 2014a) offer examples of how PRA tools can be used in an iterative or tiered approach in a

risk assessment. Both Case Studies 1 and 9 deal with children's exposure to arsenic in chromated copper arsenate (CCA) pressure-treated wood. Case Study 1 provides an example of the application of point estimate sensitivity analysis (Tier 1) to identify important variables for population exposure variability for Case Study 9. In Case Study 9, a two-dimensional Monte Carlo analysis (2-D MCA) was conducted to address the variability and uncertainty in the exposure assessment. Two stages of random sampling were conducted to distinguish between variability and uncertainty in exposure and toxicity variables.

#### If one is going to use PRA, what factors should be considered?

If one decides that the use of PRA would provide valuable information in support of a decision, some other things to consider in moving forward include the following:

- ☐ **Resources** needed to develop the PRA and review the document, including:
  - **Expertise** of EPA staff to develop a PRA or review a PRA submitted by a contractor or member of the regulated community.
  - **Time** needed for the development and review of the analyses.
  - **Funding**, either intramural or extramural, that may be necessary for development and review of the PRA.
- □ **Data availability** and format (e.g., electronic or paper copy) for developing distributions to include in the PRA.
- ☐ **Peer review,** including either internal and/or external review, which has time and cost implications.
- ☐ **Communication of results** to the scientific community, Agency executives, stakeholders and the public. PRA may often increase the complexity of the risk information to be communicated to various audiences.

#### What are the resources needed to conduct a PRA?

PRA generally requires more time, effort and resources than deterministic assessments with standard science-policy assumptions. The resources will vary depending on the tool or approach that is selected. There is a continuum of PRA methodologies to choose from, ranging from simple sensitivity analyses to complex approaches such as 2-D Monte Carlo Analysis. In some cases, simple sensitivity analyses, which may require limited time and risk assessor resources, can be conducted "in-house." More sophisticated analyses may require specific expertise or the use of specific tools or models not available at EPA; maintaining transparency will be important in these efforts. Proper application of probabilistic methods requires not only software and data, but also guidance and training for analysts using the tools as well as for managers and decision makers tasked with interpreting and communicating the results. The development of standardized approaches and/or methods can lead to the routine incorporation of PRA in Agency approaches and greatly reduce costs in future applications. Greater development and understanding of the decision context to which potential PRA might contribute will allow decision makers to make a more informed decision about the benefits versus the costs of conducting a PRA relative to their decision-making goals.

#### Does PRA require more data than conventional approaches?

In general, PRA requires more data than conventional approaches because distributions of values rather than single values are used. Minimum data requirements currently are a topic of debate in the broader risk assessment community. Minimum data needs vary depending on the analytical

approach used; empirical-based (observational or frequentist) methods have significant data requirements compared with subjective methods. Some of the data that would be applied in a frequentist approach may be available already as part of the underlying data set used in standard deterministic analyses. As a result, PRA can be applied in most cases provided that the methods used are appropriate for the available body of evidence and data.

## Communication of PRA results to the manager and community: does the presentation of results matter?

The lack of familiarity with PRA presents a challenge in effectively presenting results to decision makers, stakeholders and the public. Many view PRA as a highly technical discipline that uses sophisticated mathematics and requires extensive training to apply and understand. Single point estimates are easier to grasp for most people, based in part on familiarity with this approach over the history of EPA. Although some people initially have difficulty interpreting probability distributions of values, everyone has a common baseline experience with probability, uncertainty and variability from everyday life (e.g., weather forecasting, odds of winning a lottery), and this experience could be used to frame the discussion of results. It is not necessary to understand the underlying mathematics or even to include results as full distributions. Results can be distilled down to the critical essence or decision-meaningful input of interest.

The different audiences and their range of knowledge and expertise must be considered in developing materials for effective communication. When a decision is made to conduct a PRA, it is helpful to consider early orientation of the community, managers and others in the basic principles before the final decision is presented. Alternatively, it may be helpful to present the results of the PRA along with the point estimate to provide a contextual frame for the results.

#### How can I get more information on PRA?

This document provides a general overview and basic concepts to establish some familiarity and a foundation for further education on PRA. The companion publication to this FAQ document titled *Risk Assessment Forum White Paper: Probabilistic Risk Assessment Methods and Case Studies* (USEPA 2014a) provides a detailed discussion of PRA and EPA's experience with it. There are numerous additional resources to provide more detail about PRA, including EPA's Risk Assessment website (<a href="https://www.epa.gov/risk">www.epa.gov/risk</a>), which is the Agency's source for links to risk assessment methods and policies.

The RAF continues to have ongoing activities addressing the uncertainty and variability needs of the Agency; details can be found on the RAF's website (<a href="www.epa.gov/raf">www.epa.gov/raf</a>).

#### **GLOSSARY**

*Analysis*. Examination of anything complex to understand its nature or to determine its essential features (WHO 2004).

**Assessment.** Interpretation and evaluation of Environmental Monitoring and Assessment Program (EMAP) results for the purpose of answering policy-relevant questions about ecological resources, including (1) determination of the fraction of the population that meets a socially defined value, and (2) association among indicators of ecological conditions and stressors (USEPA 2010a).

**Assessment endpoint.** An explicit expression of the environmental value that is to be protected, operationally defined by an ecological entity and its attributes. For example, salmon are valued ecological entities; reproduction and age class structure are some of their important attributes. Together, salmon "reproduction and age class structure" form an assessment endpoint (USEPA 1998).

**Cumulative Distribution Function.** In probability theory and statistics, the cumulative distribution function (CDF) describes the probability that a real-valued random variable *X* with a given probability distribution will be found to have a value less than or equal to *x*.

**Deterministic.** A methodology relying on point (i.e., exact) values as inputs to estimate risk; this obviates quantitative estimates of uncertainty and variability. Results also are presented as point values. Uncertainty and variability may be discussed qualitatively or semi-quantitatively by multiple deterministic risk estimates (USEPA 2006b).

**Deterministic risk assessment (DRA).** Risk evaluation involving the calculation and expression of risk as a single numerical value or "single point" estimate of risk, with uncertainty and variability discussed qualitatively (USEPA 2012).

*Ecological risk assessment*. The process that evaluates the likelihood that adverse ecological effects may occur or are occurring as a result of exposure to one or more stressors (USEPA 1998).

*Ecosystem.* The biotic community and abiotic environment within a specified location in space and time (USEPA 1998).

**Environment.** The sum of all external conditions affecting the life, development and survival of an organism (USEPA 2010a).

*Expert elicitation.* A systematic process of formalizing and quantifying, typically in probabilistic terms, expert judgments about uncertain quantities (USEPA 2011a).

*Frequentist (or frequency) probability.* A view of probability that concerns itself with the frequency with which an event occurs given a long sequence of identical and independent trials (USEPA 1997b).

**Hazard identification.** The risk assessment process of determining whether exposure to a stressor can cause an increase in the incidence or severity of a particular adverse effect, and whether an adverse effect is likely to occur (USEPA 2012).

**Human health risk assessment (HHRA).** 1. The process to estimate the nature and probability of adverse health effects in humans who may be exposed to chemicals in contaminated environmental media, now or in the future (USEPA 2010b). 2. The evaluation of scientific information on the hazardous properties of environmental agents (hazard characterization), the dose-response relationship (dose-response assessment), and the extent of human exposure to those agents (exposure assessment). The product of the risk assessment is a statement regarding the probability

that populations or individuals so exposed will be harmed and to what degree (risk characterization) (USEPA 2006a).

Inputs. Quantities that are applied to a model (WHO 2008).

**Model.** A mathematical representation of a natural system intended to mimic the behavior of the real system, allowing description of empirical data, and predictions about untested states of the system (USEPA 2006b).

**Modeling.** Development of a mathematical or physical representation of a system or theory that accounts for all or some of its known properties. Models often are used to test the effect of changes of components on the overall performance of the system (USEPA 2010a).

**Monte Carlo analysis (MCA) or simulation (MCS).** A repeated random sampling from the distribution of values for each of the parameters in a generic exposure or risk equation to derive an estimate of the distribution of exposures or risks in the population (USEPA 2006b).

**One-dimensional Monte Carlo analysis (1-D MCA).** A numerical method of simulating a distribution for an endpoint of concern as a function of probability distributions that characterize variability or uncertainty. Distributions used to characterize variability are distinguished from distributions used to characterize uncertainty (WHO 2008).

**Parameter.** A quantity used to calibrate or specify a model, such as "parameters" of a probability model (e.g., mean and standard deviation for a normal distribution). Parameter values often are selected by fitting a model to a calibration data set (WHO 2008).

**Probability.** A frequentist approach considers the frequency with which samples are obtained within a specified range or for a specified category (e.g., the probability that an average individual with a particular mean dose will develop an illness) (WHO 2008).

**Probability Density Function**. In probability theory, a probability density function (pdf) of a continuous random variable is a function, often denoted as f(x), that describes the relative likelihood for this random variable to take on a given value.

**Probabilistic risk analysis (PRA).** Calculation and expression of health risks using multiple risk descriptors to provide the likelihood of various risk levels. Probabilistic risk results approximate a full range of possible outcomes and the likelihood of each, which often is presented as a frequency distribution graph, thus allowing uncertainty or variability to be expressed quantitatively (USEPA 2012).

**Problem formulation.** The initial stage of a risk assessment where the purpose of the assessment is articulated, exposure and risk scenarios are considered, a conceptual model is developed, and a plan for analyzing and characterizing risk is determined (USEPA 2004a).

**Reference concentration (RfC).** An estimate (with uncertainty spanning approximately an order of magnitude) of a continuous inhalation exposure to the human population (including sensitive subgroups) that is likely to be without an appreciable risk of deleterious effects during a lifetime. It can be derived from a No-Observed-Adverse-Effect Level (NOAEL), Lowest-Observed-Adverse-Effect Level (LOAEL), or benchmark concentration, with uncertainty factors generally applied to reflect limitations of the data used. It generally is used in EPA's noncancer health assessments (USEPA 2007a).

**Reference dose (RfD).** An estimate (with uncertainty spanning approximately an order of magnitude) of a daily oral exposure to the human population (including sensitive subgroups) that is likely to be without an appreciable risk of deleterious effects during a lifetime. It can be derived from a NOAEL, LOAEL or benchmark dose, with uncertainty factors generally applied to reflect

limitations of the data used. It typically is used in EPA's noncancer health assessments (USEPA 2011c).

**Risk.** 1. Risk includes consideration of exposure to the possibility of an adverse outcome, the frequency with which one or more types of adverse outcomes may occur, and the severity or consequences of the adverse outcomes if such occur. 2. The potential for realization of unwanted, adverse consequences to human life, health, property or the environment. 3. The probability of adverse effects resulting from exposure to an environmental agent or mixture of agents. 4. The combined answers to: What can go wrong? How likely is it? What are the consequences? (USEPA 2011c).

**Risk analysis.** A process for identifying, characterizing, controlling and communicating risks in situations where an organism, system, subpopulation or population could be exposed to a hazard. Risk analysis is a process that includes risk assessment, risk management and risk communication (WHO 2008).

**Risk assessment.** 1. A process intended to calculate or estimate the risk to a given target organism, system, subpopulation or population, including the identification of attendant uncertainties following exposure to a particular agent, taking into account the inherent characteristics of the agent of concern, as well as the characteristics of the specific target system (WHO 2008). 2. The evaluation of scientific information on the hazardous properties of environmental agents (hazard characterization), the dose-response relationship (dose-response assessment), and the extent of human exposure to those agents (exposure assessment) (NRC 1983). The product of the risk assessment is a statement regarding the probability that populations or individuals so exposed will be harmed and to what degree (risk characterization; USEPA 2000). 3. Qualitative and quantitative evaluation of the risk posed to human health or the environment by the actual or potential presence or use of specific pollutants (USEPA 2012).

**Risk-based decision making.** A process through which decisions are made according to the risk each posed to human health and the environment (USEPA 2012).

**Risk management.** A decision-making process that takes into account environmental laws, regulations, and political, social, economic, engineering and scientific information, including a risk assessment, to weigh policy alternatives associated with a hazard (USEPA 2011c).

*Scenario.* A set of facts, assumptions and inferences about how exposure takes place that aids the exposure assessor in evaluating, estimating or quantifying exposures (USEPA 1992). Scenarios might include identification of pollutants, pathways, exposure routes and modes of action, among others.

Sensitivity analysis. The process of changing one variable while leaving the others constant to determine its effect on the output. This procedure fixes each uncertain quantity at its credible lower and upper bounds (holding all others at their nominal values, such as medians) and computes the results of each combination of values. The results help to identify the variables that have the greatest effect on exposure estimates and help focus further information-gathering efforts (USEPA 2011b).

*Tiered approach.* Refers to various hierarchical tiers (levels) of complexity and refinement for different types of modeling approaches that can be used in risk assessment. A deterministic risk assessment with conservative assumptions is an example of a lower level type of analysis (Tier 0) that can be used to determine whether exposures and risks are below levels of concern. Examples of progressively higher levels include the use of deterministic risk assessment coupled with sensitivity analysis (Tier 1), the use of probabilistic techniques to characterize either variability or uncertainty only (Tier 2), and the use of two-dimensional probabilistic techniques to distinguish

between but simultaneously characterize both variability and uncertainty (Tier 3) (USEPA 2004a and WHO 2008).

Two-dimensional Monte Carlo analysis (2-D MCA). An advanced numerical modeling technique that uses two stages of random sampling, also called nested loops, to distinguish between variability and uncertainty in exposure and toxicity variables. The first stage, often called the inner loop, involves a complete 1-D MCA simulation of variability in risk. In the second stage, often called the outer loop, parameters of the probability distributions are redefined to reflect uncertainty. These loops are repeated many times resulting in multiple risk distributions, from which confidence intervals are calculated to represent uncertainty in the population distribution of risk. (WHO 2008).

*Uncertainty*. Uncertainty occurs because of a lack of knowledge. It is not the same as variability. For example, a risk assessor may be very certain that different people drink different amounts of water but may be uncertain about how much variability there is in water intakes within the population. Uncertainty often can be reduced by collecting more and better data, whereas variability is an inherent property of the population being evaluated. Variability can be better characterized with more data but it cannot be reduced or eliminated. Efforts to clearly distinguish between variability and uncertainty are important for both risk assessment and risk characterization, although they both may be incorporated into an assessment (USEPA 2011c).

*Uncertainty analysis.* A detailed examination of the systematic and random errors of a measurement or estimate; an analytical process to provide information regarding uncertainty (USEPA 2006b).

**Value of information.** An analysis that involves estimating the value that new information can have to a risk manager before the information is actually obtained. It is a measure of the importance of uncertainty in terms of the expected improvement in a risk management decision that might come from better information (USEPA 2001).

*Variability*. Refers to true heterogeneity or diversity, as exemplified in natural variation. For example, among a population that drinks water from the same source and with the same contaminant concentration, the risks from consuming the water may vary. This may result from differences in exposure (e.g., different people drinking different amounts of water and having different body weights, exposure frequencies and exposure durations), as well as differences in response (e.g., genetic differences in resistance to a chemical dose). Those inherent differences are referred to as variability. Differences among individuals in a population are referred to as interindividual variability, and differences for one individual over time are referred to as intraindividual variability (USEPA 2011c).

25

#### REFERENCES<sup>4</sup>

Howard, R.A. (1966). Decision Analysis: Applied Decision Theory, Proceedings of the Fourth International Conference on Operational Research, pp. 55-71. Wiley-Interscience.

NRC (National Research Council). 1983. *Risk Assessment in the Federal Government: Managing the Process.* Washington, D.C.: The National Academies Press.

NRC. 2006. *Health Risks from Dioxin and Related Compounds: Evaluation of the EPA Reassessment.* Washington, D.C.: The National Academies Press.

NRC. 2009. *Science and Decisions: Advancing Risk Assessment.* Washington, D.C.: The National Academies Press.

OMB (Office of Management and Budget). 2003. *Circular A-4.* Washington, D.C.: Office of Management and Budget. <a href="http://www.whitehouse.gov/omb/circulars-a004-a-4/">http://www.whitehouse.gov/omb/circulars-a004-a-4/</a>.

OMB. 2007. Memorandum for the Heads of Executive Departments and Agencies on Updated Principles for Risk Analysis. September 19, 2007. M-07-24.

http://www.whitehouse.gov/sites/default/files/omb/memoranda/fy2007/m07-24.pdf.

USEPA (U.S. Environmental Protection Agency). 1992. *Framework for Ecological Risk Assessment*. EPA/630/R-92/001. Washington, D.C.: USEPA. <a href="http://www.epa.gov/raf/publications/framework-eco-risk-assessment.htm">http://www.epa.gov/raf/publications/framework-eco-risk-assessment.htm</a>.

USEPA. 1997a. *Exposure Factors Handbook*. EPA/600/P-95/002F a-c. Washington, D.C.: National Center for Environmental Assessment, Office of Research and Development, USEPA. <a href="http://cfpub.epa.gov/ncea/cfm/recordisplay.cfm?deid=12464">http://cfpub.epa.gov/ncea/cfm/recordisplay.cfm?deid=12464</a>.

USEPA. 1997b. *Guiding Principles for Monte Carlo Analysis*. EPA/630/R-97/001. Washington, D.C.: Risk Assessment Forum, USEPA. http://www.epa.gov/ncea/pdfs/montcarl.pdf.

USEPA. 1997c. *Policy for Use of Probabilistic Analysis in Risk Assessment at the U.S. Environmental Protection Agency.* Memorandum from Fred Hansen, Deputy Administrator. Washington, D.C.: Science Policy Council, USEPA. <a href="http://www.epa.gov/spc/pdfs/probpol.pdf">http://www.epa.gov/spc/pdfs/probpol.pdf</a>.

USEPA. 1998. *Guidelines for Ecological Risk Assessment*. EPA/630/R-95/002F. Washington, D.C.: Risk Assessment Forum, Office of the Science Advisor, USEPA. http://www.epa.gov/raf/publications/pdfs/ECOTXTBX.PDF.

USEPA. 2000. *Science Policy Council Handbook: Risk Characterization*. EPA/100/B-00/002. Washington, D.C.: Office of Science Policy, Office of Research and Development, USEPA. <a href="http://www.epa.gov/spc/pdfs/rchandbk.pdf">http://www.epa.gov/spc/pdfs/rchandbk.pdf</a>.

USEPA. 2001. *Risk Assessment Guidance for Superfund: Volume III—Part A, Process for Conducting Probabilistic Risk Assessment.* EPA/540/R-02/002. Washington, D.C.: Office of Emergency and Remedial Response, USEPA. <a href="http://www.epa.gov/oswer/riskassessment/rags3adt/">http://www.epa.gov/oswer/riskassessment/rags3adt/</a>.

USEPA. 2003. Framework for Cumulative Risk Assessment. EPA/630/P-02/001F. Washington, D.C.: Risk Assessment Forum, Office of the Science Advisor, USEPA. <a href="https://www.epa.gov/raf/publications/pdfs/frmwrk.cum.risk.assmnt.pdf">www.epa.gov/raf/publications/pdfs/frmwrk.cum.risk.assmnt.pdf</a>

<sup>&</sup>lt;sup>4</sup> All Internet links were checked at the time of publication of this document.

USEPA. 2004a. *Air Toxics Risk Assessment Reference Library. Volume 1: Technical Resource Manual.* EPA/453/K-04/001A. Research Triangle Park, NC: Office of Air Quality Planning and Standards, USEPA. <a href="http://www.epa.gov/ttn/fera/data/risk/vol\_1/title\_page\_volume\_1.pdf">http://www.epa.gov/ttn/fera/data/risk/vol\_1/title\_page\_volume\_1.pdf</a>.

USEPA. 2004b. *An Examination of EPA Risk Assessment Principles and Practices*. EPA/100/B-04/001. Washington, D.C.: Office of the Science Advisor, Office of Research and Development, USEPA. <a href="http://www.epa.gov/osa/pdfs/ratf-final.pdf">http://www.epa.gov/osa/pdfs/ratf-final.pdf</a>.

USEPA. 2006a. *A Framework for Assessing Health Risks of Environmental Exposures to Children*. EPA/600/R-05/093F. Washington, D.C.: USEPA.

http://ofmpub.epa.gov/eims/eimscomm.getfile?p\_download\_id=459047.

USEPA. 2006b. *Air Toxics Risk Assessment Reference Library, Volume 3: Community-Scale Assessment*. EPA/452/K-06/001C. Washington, D.C.: USEPA. <a href="http://www.epa.gov/ttn/fera/risk atra-vol3.html">http://www.epa.gov/ttn/fera/risk atra-vol3.html</a>.

USEPA. 2007a. Concepts, Methods and Data Sources for Cumulative Health Risk Assessment of Multiple Chemicals, Exposures and Effects: A Resource Document. EPA/600/R-06/013F. Washington, D.C.: USEPA. <a href="http://cfpub.epa.gov/ncea/risk/recordisplay.cfm?deid=190187">http://cfpub.epa.gov/ncea/risk/recordisplay.cfm?deid=190187</a>.

USEPA. 2007b. Letter From M. G. Morgan and R. T. Parkin, Science Advisory Board, to S. Johnson, USEPA. February 28, 2007. EPA/SAB-07/003. Washington, D.C.: Science Advisory Board, Office of the Administrator, USEPA.

 $\underline{http://yosemite.epa.gov/sab/sabproduct.nsf/55E1B2C78C6085EB8525729C00573A3E/\$File/sab-07-003.pdf.}$ 

USEPA. 2010a. *Environmental Monitoring and Assessment Program Master Glossary*. Last modified November 8. <a href="http://www.epa.gov/emap2/html/pubs/docs/resdocs/mglossary.html#ee">http://www.epa.gov/emap2/html/pubs/docs/resdocs/mglossary.html#ee</a>.

USEPA. 2010b. *Human Health Risk Assessment Onondaga Lake, Lake Bottom Subsite: Sediment Consolidation Area, Camillus, NY.* Washington, D.C.: USEPA.

http://www.epa.gov/region2/superfund/npl/onondagalake/healthriskassess.pdf.

USEPA. 2011a. *Expert Elicitation Task Force White Paper*. Washington, D.C.: USEPA. <a href="http://www.epa.gov/stpc/pdfs/ee-white-paper-final.pdf">http://www.epa.gov/stpc/pdfs/ee-white-paper-final.pdf</a>.

USEPA. 2011b. *Exposure Factors Handbook: 2011 Edition*. EPA/600/R-09/052F. Washington, D.C.: National Center for Environmental Assessment, Office of Research and Development, USEPA. <a href="http://cfpub.epa.gov/ncea/risk/recordisplay.cfm?deid=236252">http://cfpub.epa.gov/ncea/risk/recordisplay.cfm?deid=236252</a>.

USEPA. 2011c. *Integrated Risk Information System Glossary*. Last modified August 21. <a href="http://ofmpub.epa.gov/sor\_internet/registry/termreg/searchandretrieve/glossariesandkeywordlists/search.do?details=&glossaryName=IRIS%20Glossary">http://ofmpub.epa.gov/sor\_internet/registry/termreg/searchandretrieve/glossariesandkeywordlists/search.do?details=&glossaryName=IRIS%20Glossary</a>.

USEPA. 2012. *Waste and Cleanup Risk Assessment Glossary*. Office of Solid Waste and Emergency Response, USEPA. Last modified December 24.

http://www.epa.gov/oswer/riskassessment/glossary.htm.

USEPA. 2014a. *Risk Assessment Forum White Paper: Probabilistic Risk Assessment Methods and Case Studies.* EPA/100/R-09/001A. Washington, D.C.: Risk Assessment Forum, Office of the Science Advisor, USEPA.

USEPA. 2014b. *Framework for Human Health Risk Assessment to Inform Decision Making.* EPA/100/R-14/001. Washington, D.C.: Risk Assessment Forum, Office of the Science Advisor, USEPA. http://www.epa.gov/raf/frameworkhhra.htm.

WHO (World Health Organization). 2004. *International Programme on Chemical Safety Risk Assessment Terminology*. Geneva: WHO.

http://www.who.int/ipcs/methods/harmonization/areas/ipcsterminologyparts1and2.pdf.

WHO. 2008. *Uncertainty and Data Quality in Exposure Assessment*. Geneva: The International Programme on Chemical Safety, WHO.

http://www.who.int/ipcs/publications/methods/harmonization/exposure\_assessment.pdf.