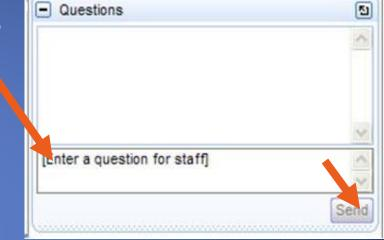
Welcome to Today's SmartWay Webinar!

 You can ask questions by using the Questions pane on your "GoTo" control panel and hitting "Send."



- After the presentation, as time permits, our EPA presenter will answer questions submitted via the Questions box.
- This webinar will be recorded and available on the SmartWay website—more on that later.
- Please complete the survey at the end of today's webinar.
 Your feedback is important to us!



New Partner Orientation:

Tips for a Rewarding Partnership Experience

March 7, 2018





Today's Discussion

- SmartWay Partnership Basic Overview
 - EPA and Partner role
 - How SmartWay works
 - Peer-reviewed tools & methods give data you can use
 - Information resources for your efficiency objectives
 - SmartWay brand
 - Website walk-through

Panel Discussion

- Jolene Sternweis
 Roehl Transport, Inc.
- Bruce Horne Gorton's





Background

SmartWay was initiated in 2004 as a voluntary market-based partnership program with members of the U.S. Freight industry to:

- Improve the efficiency and competitiveness of the freight industry—less fuel consumption = lower fuel costs
- Reduce the release of harmful emissions





EPA and Partner Roles

Partners Provide...

- Annual environmental performance updates via SmartWay Tools
- Contacts for EPA-Partner communication (with a succession plan when contacts change)

EPA provides...

- Standardized tools and methods
- Information on validated technology and strategies that can help partners achieve their environmental performance goals
- Recognition for top performing partners



Improving Your Supply Chain Performance



Methods and Data Quality

- SmartWay's uniform tools and methods transform Partner data so Partners can
 - assess their efficiency and emissions performance, and then
 - target opportunities to optimize their transportation supply chain functions
- SmartWay Partner Account Managers can help Partners interpret data
- Partners can see how they perform relative to similar Partners
- Shippers and Carriers can use this common platform to talk to one another about efficiency and emissions performance arising from goods transport

rtWay-	Grams per Mile														
SmartWay Bullion	g/mile CO2		g/mile	g/mile NOx	g/mile	g/mile PM10	g/mile	g/mile PM2.5	g/mile						
TAPATON TALANTA TATAN TA		4	2375	5	29.5	5	1.2	5	1.2						
Control and Control		3	2125	2	14.5	3	0.8	3	0.8						
And the set requires If the desired product of the set		4	2375	4	24.5	5	1.2	4							
		4	2375	5	29.5	5	1,2	5	1.2						
		3	2125	2	14.5	3	0.8	3	0.8						

Public Carrier Performance Data

Performance Rankings		TL/Dry	Van																
Click down arrows v to filter data by column categories. Select one or more items in the dropdown checklists.																			
Note: g/m=grams/mile and g/tm=g/ton-mile								Performance Rankings and Emission Factors											
								Grams per Mile Grams per Ton-ı							r Ton-n	nile			
		SmartWay												g/tm					
		Ranking	Fleet				Canadian	g/m CO2	g/m	g/m NOx	g/m	g/m PM	g/m	g/tm CO2	g/tm	_		g/tm PM	g/tm
Carrier Fleet Name	Mode -	Category -	Type 🔻	SCAC -	MCN -	US DO -	NSC -			Rank -		Rank 🗸				Rank -			PM 🔻
101 Transport, Inc.	Truck	TL/Dry Van	For-Hire	OZOT	625894	1705392	N/A	3	160	0 4	7	5	0.086	2	81.5	5	0.445	3	0.007
1527530 Ontario Inc./M&M Carriers	Truck	TL/Dry Van		MNMR		1159500	142970520	3	160	0 4		2	0.026	3	90.5	4	0.355	2	0.003
1541335 Ontario Inc./Road Link Xpress	Truck	TL/Dry Van	For-Hire	ROAD	N/A	1063823	143440740	5	180	0 3	5	2	0.026		99.5	3	0.265	1	0.0005
1628939 Ontario Ltd. o/a P&D Freightlines	Truck	TL/Dry Van	For-Hire	PDGH	521737	1360591	N/A	3	160	0 2	3	2	0.026	2	81.5	2	0.175	1	0.0005
1st Express Inc.	Truck	TL/Dry Van	For-Hire	FSEP	181440	284589	N/A	1	140	0 2		4	0.066	3	90.5	3	0.265	2	0.003
2210310 Ontario Inc./Dynamic Freight Haulers	Truck	TL/Dry Van	For-Hire	DFHR	691346	1937937	N/A	4	170	0 4		5	0.086	5	108.5	5	0.445	5	0.015
2241552 Ontario Inc / Skyway Carrier	Truck	TL/Dry Van	For-Hire	SWYC	N/A	230633	N/A	5	180	0 1		1	0.006	5	108.5	1	0.085	1	0.0005
2322819 Ontario Inc./Right Service Right Choice	Truck	TL/Dry Van	For-Hire	TTWT	N/A	N/A	173-333-054	3	160	0 2		5	0.086	4	99.5	3	0.265	3	0.007
3NT, LLC.	Truck	TL/Dry Van	For-Hire	THLL	716290	2042543	N/A	3	160	0 1		1	0.006	2	81.5	1	0.085	1	0.0005
5/D Express, Inc	Truck	TL/Dry Van	For-Hire	FDRP	488737	1243083	N/A	3	160	0 2		2	0.026	3	90.5	2	0.175	2	0.003
6233317 Canada Inc. DBA Rockwell Truck Line	Truck	TL/Dry Van	For-Hire	RKWT	797845	2333669	148783160	2	150	0 3	5	5	0.086	1	72.5	3	0.265	4	0.011
6350658 Canada Inc.	Truck	TL/Dry Van	Private	STFW	852013	2465329	179734309	3	160	0 1	1	1	0.006	3	90.5	1	0.085	1	0.0005
9108-1950 Quebec inc dba Via Trans International	Truck	TL/Dry Van	Private	VTIL	471471	1175764	60331659	3	160	0 1		1	0.006	1	72.5	1	0.085	1	0.0005
A&M Transport, Inc.: Dry Van Fleet	Truck	TL/Dry Van	For-Hire	ALKM	217072	344894	N/A	3	160	0 3		4	0.066	3	90.5	3	0.265	2	0.003
A&S Services Group, LLC	Truck	TL/Dry Van	For-Hire	ANSW,AS	164166	1880751	N/A	5	180	0 3		2	0.026	5	108.5	3	0.265	2	0.003
A.C. Trucking, Inc.: 12073707	Truck	TL/Dry Van		AKGM		281881	N/A	3	160	0 3		2	0.026	1	72.5	3	0.265	2	0.003
A.D. Transport Express, Inc.	Truck	TL/Dry Van	For-Hire	ADXR	195625	0269605	N/A	3	160	0 2		2	0.026	5	108.5		0.265	2	0.003
A.N. Webber, Inc.	Truck	TL/Dry Van	For-Hire	WANQ	147008	76507	N/A	3	160	0 2	3	2	0.026		81.5	2	0.175	2	0.003
A/T Transportation, LLC.	Truck	TL/Dry Van	For-Hire	AUCR	N/A	1486485	N/A	3	160	0 2		5	0.086	4	99.5	2	0.175	3	0.007
A1 Trucking LLC	Truck	TL/Dry Van	For-Hire	AONA	874455	2519373	2519373	4	170	0 2		2	0.026	2	81.5	2	0.175	2	0.003
AC Leasing Company Inc.	Truck	TL/Dry Van	For-Hire	ACWH	156691	264128	N/A	2	150	0 5		5	0.086	1	72.5	5	0.445	5	0.015
ACS Logistics Transportation Inc.	Truck	TL/Dry Van	For-Hire	OFNS	548067	1450334	129295853	3	160	0 5		5	0.086		81.5	5	0.445	5	0.015
AGI Transport Inc.	Truck	TL/Dry Van	For-Hire	AGTE	569163	1525204	153 767 479	2	150	0 2		3	0.046	2	81.5	2	0.175	2	0.003
ALB Express Inc.	Truck	TL/Dry Van	For-Hire	ALBK	803750	2348464	N/A	5	180	0 4		2	0.026	3	90.5	4	0.355	2	0.003
ALTL Inc	Truck	TL/Dry Van	For-Hire	ALLM	154127	169025	N/A	3	160	0 2		3	0.046		90.5	2	0.175	2	0.003
AM International (TFI 11, S.E.C.): AM International	Truck	TL/Dry Van	Dedicated	OLMA	s/o	1257162	61668976	4	170	0 2		2	0.026	2	81.5	2	0.175	2	0.003
AMC Express, Inc.	Truck	TL/Dry Van	For-Hire	AMCM	789656	2313051	N/A	1	140	0 5		5	0.086	1	72.5	5	0.445	5	0.015
ARD Express Inc.	Truck	TL/Dry Van	For-Hire	ARXK	588686	1590621	N/A	1	140	0 5	9	5	0.086	1	72.5	5	0.445	3	0.007
Start Here All Auto Dray	Expd F	lat HB	LTL Mi	x Mov	Pkg	Reef S _l	oec. Tank	TI	Logi	tics	1M-S	MM-SA	MM-S	M N	MM-SAM	Rail	Barge		+





Data Year 2017

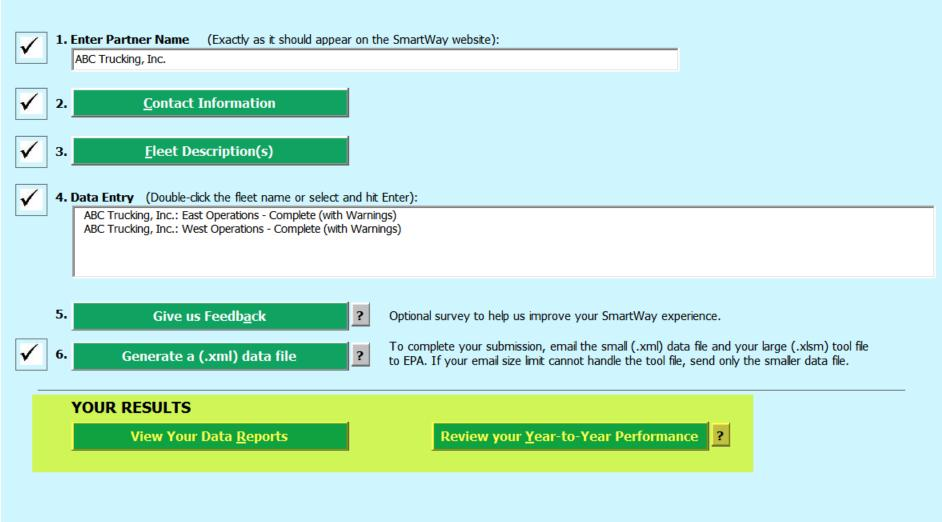
OMB 2060-0663 Expiration Date 07/31/2017 (Revised 2014)

United States Version: 2.0.17b

Truck

Released on: 01/12/2018

Please complete the following steps. Check boxes on the left indicate successful completion of each step. For more information, select the 'Help' button.











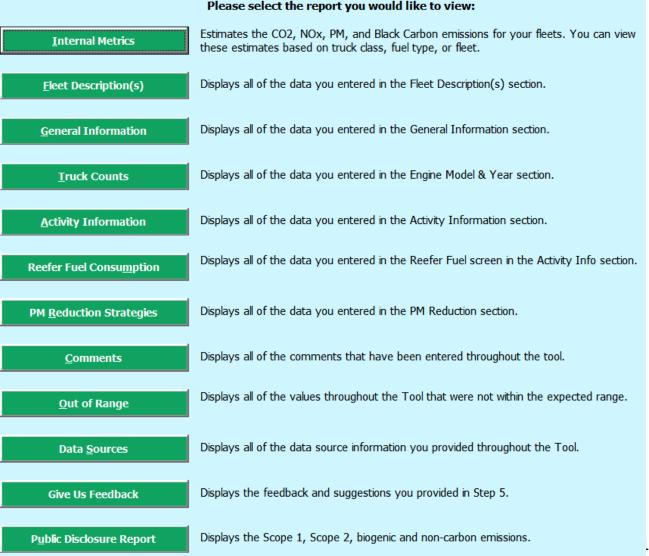






SmartWay Reports – In Tools

Example:
Truck Tool
Reports
(there is also
a year-overyear report)





SmartWay Partner Portal

The SmartWay Portal

The SmartWay Portal is a resource for SmartWay Partners and eligible companies that are interested in partnering up with SmartWay. The portal options that are listed below reflect what type of partner/prospect you are (e.g., a Truck Carrier), as well as whether you are working with the US Environment Protection Agency or Natural Resources Canada. For example, partners can use this portal to obtain their SmartWay Registration document and SmartWay Logo files. Partners and prospects who are either Logistics Carriers or Shippers can use the Carrier Matching function to assist them in filling out their tools. If you have any questions, please contact your SmartWay Partner Account Manager or SmartWay recruiter.

- · SmartWay Registration Document
- · SmartWay Partner Logo Resources
- · Sample SmartWay Partner Press Release (docx)
- · Animated Tractor Trailer Logo Usage Instruction (pptx)
- Enter Feedback
- SmartWay Carriers Emissions Results Data year 2016






Brand Promotion by Partners

 SmartWay Partners are invited to use the <u>brand</u> to showcase SmartWay

commitment & participation



- Advertising
- Apparel (hats, t-shirts, uniforms)
- Briefings and presentations
- Business cards
- Company web site
- Company e-mail signatures
- Educational materials
- Letterhead and stationery
- Posters, internal signage
- Promotional items, Brochures
- Spec sheets
- SmartWay Designated truck labeling



Resources for Participation

Web Walk-Through (https://www.epa.gov/smartway)

- SmartWay News, Webinars, and Events
- Learn About SmartWay
- Participate in SmartWay
- Meet our Partners & Affiliates
- Use the SmartWay Brand



Please remember...

- Pay attention to SmartWay emails.
- Make sure your email system doesn't treat our emails like spam.
- Have a current SmartWay contact and insure continuity of operations if you leave your position.
- Have a backup person in your organization.
- Save your SmartWay work in a folder.
- Use SmartWay for benchmarking and Improvement.
- Know who your Partner Account Manager is!
- If you have a question- don't hesitate: ask your Partner Account Manager.





Panel Discussion—Introducing:

Jolene Sternweis

Roehl Transport, Inc. (SmartWay Truck Carrier)



Jolene celebrates 18 years with Roehl Transport this year.

Manages fuel procurement, fuel and route optimization, CoPilot, tires and registrations for Roehl Transport.

Started with the SmartWay program in 2005 to work on improving fuel efficiency and reducing air pollution.









Why

- Get credit for what you're already doing
 - Promote your environmental commitment
 - Happy shipper happy carrier



What's In It for You

- Efficiency tracking/benchmarking
 - Open the doors with shippers
- Display SmartWay logo (it's all about pride)



Tips for Submission Tool

- Know where to get your information
 - Join the webinars
 - Use the data
 - Ask
 - Keep score and set goals
 - You cannot manage what you do not measure



Showing Our SmartWay Swagger













Panel Discussion—Introducing:

Bruce Horne

Gorton's (SmartWay Shipper)



- Bruce is a seasoned supply chain professional with over 39 years' experience at Gorton's.
- Currently Transportation & Warehousing Manager at Gorton's corporate office in Gloucester, MA.
- Prior responsibilities include Inventory Operations, Fish Procurement, and Analyst.
- Guided Gorton's supply chain on their sustainability journey and is a member of Gorton's Green Team.







Getting There With Cleaner Air

Gorton's SmartWay Strategy





- 1. Bidding process improvements; use partnership status as a metric for our bidding process. Carriers with higher scores will conceptually get more business
- 2. Implement a no idle policy; no idling while waiting to get loaded and while being loaded
- 3. Minimize precooling time
- 4. Optimize drop trailer opportunities
- 5. Optimize Intermodal
- 6. Use all electric forklifts
- 7. Leverage SmartWay program participation via web site, packaging, etc.
- 8. Ship product at -1 degrees
- 9. Use SmartWay carriers
- 10. Provide emissions data to customers when requested

West Coast Intermodal Utilization %



For more information:

www.epa.gov/smartway smartway_transport@epa.gov SmartWay Helpline 734-214-4767

Jolene Sternweis

Jolene.Sternweis@roehl.net

Bruce Horne bruce.horne@gortons.com

