

WELCOME TO THE SMARTWAY WEBINAR SERIES

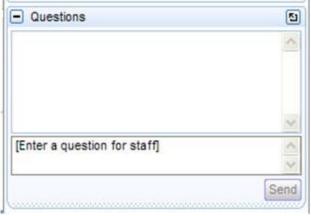
2018 SMARTWAY LOGISTICS TOOL DEMONSTRATION



Webinar Housekeeping



Submit a question via the Questions pane on your GoTo control panel.



After the presentation, as time permits, our EPA presenter will answer questions submitted via the Questions box.

Please complete the survey at the end of today's webinar. Your feedback is important to us!

Webinar Housekeeping



The presentation will be available at:

www.epa.gov/smartway/smartway-webinars-events

Note: Today's webinar is being recorded.

Welcome!



Denise Kearns



Josh Silverblatt



Webinar Overview



- SmartWay Background
- Value of efficiency and environmental performance in freight transportation
- SmartWay logistics tool demonstration
 - Data Inputs
 - Performance Outputs
 - Carrier 'pull-thru'
- Question & Answer

SmartWay Background





- Market-based partnership
- Raise awareness around benefits of freight efficiency
- Strengthen the industry efficiency, competitiveness
- Collaboration
- Save fuel, money and the environment

SmartWay Basics



- Suite of tools to assess fuel and emissions
- Common set of metrics to communicate efficiency and environmental performance
- Platform to collaborate, share best practices
- Recognition



Who Participates in **SmartWay?**





~3000 Carriers

Truck, rail, barge, intermodal, air Contract & Private 1.7 billion ton miles



250+ Shippers

F-500, medium and small businesses

Retailers, food & beverage, electronics, home goods & more



600 Logistics **Service Providers**

Full service logistics providers

Brokers

Forwarders



















RANSPORTATION

ALLEY

































TRANSPLACE







Poll



What services do you provide? (check all that apply)

Transportation

Freight forwarder

Warehousing

Shipper management

Financial management

Why SmartWay?



SmartWay for Logistics Service Providers Delivering Greater Value in the Supply Chain

https://www.youtube.com/watch?v=mgQqR6KJ9XU&feature=youtu.be















What's New This Year?



What's New in this Version?

Version 2.0.17 of the Logistics Tool contains a number of updates and revisions to the prior version, 2.0.16. These updates have been implemented to enhance the usefulness and clarity of the Tool, and are summarized below:

- The Introduction screen has been updated to allow current SmartWay Partners to input their SmartWay ID up front, and to request information on how new partners heard about SmartWay (question formerly on the XML file creation screen).
- Partners using the "Autopopulate" function no longer need to confirm proper uploading of their data twice – the checkboxes re-confirming review have been removed from the HOME screen.
- · An optional entry for Sustainability Officers has been added to the Contact Information section.
- The following SmartWay Truck Carrier Categories can now select Data Availability Option d on the Activity screen, allowing partners to just report miles travelled for these fleets:
 - o Expedited
 - Heavy/Bulk
 - Mixed
 - Specialized
- The "Feedback" section of the tool has been updated making it easier to follow and more complete.
- Miscellaneous text and format updates for clarification.
- Short Story: Good News Not much new from last year!

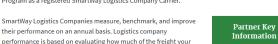
Logistics Tool Demonstration



The 2018 Logistics Tool is available for download at the SmartWay website: https://www.epa.gov/smartway/smartwaylogistics-company-partner-tools-andresources

SmartWay Logistics Company Partner Tools and Resources

This page contains the tools, guidance, and best practice information you need to get the most out of the SmartWay Program as a registered SmartWay Logistics Company Carrier.



versus non-SmartWay Carriers. If you are responsible for annual updates and fleet improvement strategies, bookmark this page for your convenience. All SmartWay

company ships is carried by benchmarked SmartWay Carriers

Logistics Company information will be updated on this page.

What would you like to do?



Ranking Data

Training

Performance

Highlight Achievements

Annual Eligibility

 Webinars/Events SmartWay Portal

Tool Due Date

September 14, 2018

Guidelines Data Quality Best

Practices

You must submit a completed and accurate SmartWay Logistics Company Tool to EPA by the due date listed on this page to be a SmartWay Logistics Company in good standing and to be eligible for partner recognition.

Logistics Company Tool and Example Tool



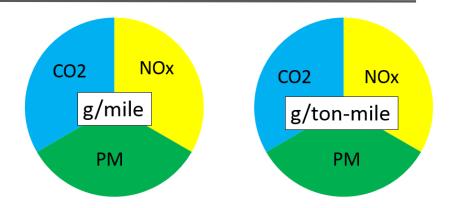
ZOOM

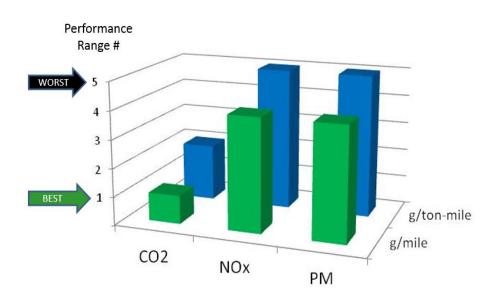
SCREEN

SmartWay Performance Rankings



- SmartWay provides standardized emission results and relative rankings for all SmartWay carriers at the fleet level
- Carriers are categorized by type (such as truckload dry van, flatbed, or tanker) to insure an apples to apples comparison.
- Emissions: CO₂, NOx, and PM
- Metrics: grams/mile and grams/ton-mile
- Within categories/emissions & metrics carriers are ranked on a 1-5 scale (1 being best)
- The SmartWay system allows carriers to benchmark themselves and for shippers to see the relative performance of their carriers, allowing all entities to improve their performance





Understanding Logistics Emission Factors

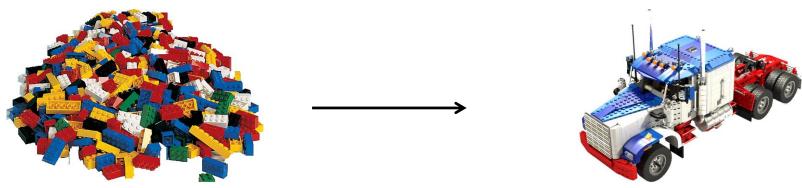


You are the weighted sum of all the fleets you use

The fleets you use

- Internal to your company
- Invisible to outsiders

The fleet your customers see



- Your Emission Factor=
 - $\sum_{k=1}^{n} {n \choose k}$ Your carrier's emission factors \mathbf{x} % of the freight they haul for you
- The best way to improve your emission factor is to use:
 - More efficient modes (rail or barge)
 - Then use SmartWay carriers: If some of your carriers are not SmartWay, encourage the ones you use the most to join first!
 - Then use better performing SmartWay carriers (bin 1 is better than bin 2...)



Input Carriers		Activity Data	% Sn	% SmartWay		Data Display	
Instructions		Manual Input Sma	Manual	Input N	on-SmartWay Carriers	Other Input Options	
Outside Data Import	Export Carriers		Match My Car	riers			

- Manual Input (best for companies w/ <100 carriers)
- Data Import
- 1: Export a Master CSV file and delete carriers you don't use
- 2. Manually build a CSV file from Export Selected Carriers and modify it.
- 3: Create a .csv from scratch (use the example Carrier CSV file as a starting point)
- 4. Start with your CSV from last year and add or subtract carriers
- Instruction manual: <u>https://nepis.epa.gov/Exe/ZyPDF.cgi/P100STX5.PDF?Dockey=P100STX</u>

 5.PDF
- Carrier matching function
 - Best for companies with tens of thousands of carriers
 - Accessed in the SmartWay Partner Portal

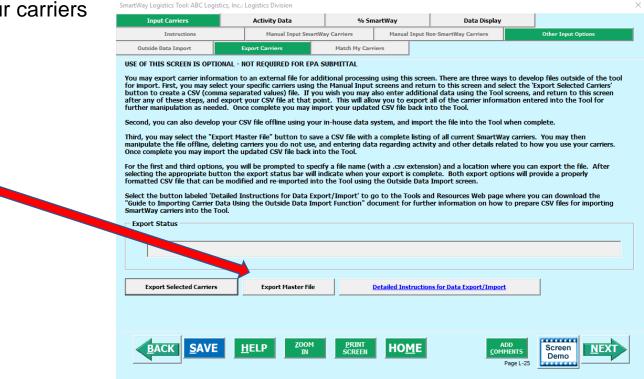


2017 SmartWay Logistics, Multimodal, and Shipper Partner Tools: Guide to Importing Carrier Data Using the Outside Data Import Function U.S. Version 2.0.16 (Data Year 2016)





- 1. Export a Master CSV file and delete carriers you don't use
 - Good for a large number of carriers
 - Generate a CSV using the Export Master File
 - Open in Excel and delete carriers (rows) you don't use
 - Enter data for your carriers

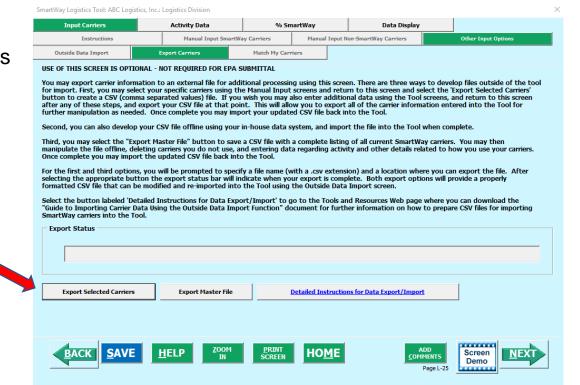




- Manually build a CSV file from Export Selected Carriers and modify it.
 - Good for smaller number of carriers

 Manually select carriers from the tool and use the Export Selected Carriers Button

Open in ExcelEnter data for your carriers





- 3. Create a .csv from scratch (use the example Carrier CSV file as a starting point)
 - Create with your in-house IT system
 - Use an example CSV file as a template

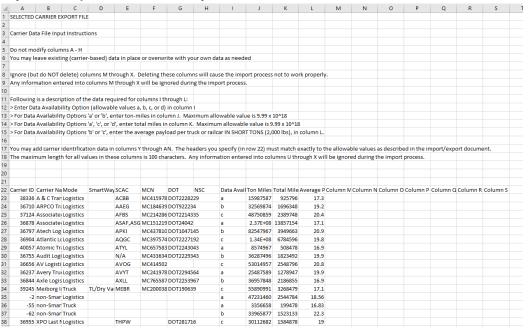
Use the Carrier Matching Function to identify which of your carriers are

SmartWay

1 A		В	С	D	E	F	G	Н	1	J	K	L	M	N	0	P	Q	R	S
CARR	IER MA	ASTER FILE	E																
Carrie	er Data	File Inpu	t Instruct	ions															
Do no	t mod	lify colum	ins A - H																
Delet	e all c	arriers no	t used by	your compa	iny														
You m	nay lea	ve existi	ng (carrie	r-based) dat	ta in place	or overwr	ite with yo	our own o	data as need	ed									
Ignore	e (but	do NOT d	lelete) col	lumns M thr	ough X. D	eleting th	ese colum	ns will ca	use the imp	ort proces	not to wo	rk proper	ly.						
Any ir	nform	ation ent	ered into	columns M t	through X	will be ign	ored durin	ng the im	port process	5.									
Follov	wing is	a descri	otion of th	e data requ	ired for co	olumns I th	rough L:												
> Ente	er Data	a Availabi	lity Optio	n (allowable	e values a,	b, c, or d)	in column	I											
> For I	Data A	vailabilit	y Options	'a' or 'b', en	ter ton-m	iles in colu	ımn J. Max	kimum al	lowable val	ue is 9.99 x	10^18								
> For I	Data A	vailabilit	y Options	'a', 'c', or 'd'	, enter tot	al miles in	column K	. Maxim	um allowabl	le value is	9.99 x 10^18	В							
> For I	Data A	vailabilit	y Options	'b' or 'c', en	ter the av	erage payl	oad per tru	uck or rai	Icar IN SHOR	RT TONS (2,	000 lbs), in	column L							
You m	nay ad	d carrier i	dentificat	ion data in	columns Y	through A	N. The he	aders yo	u specify (in	row 22) m	ust match e	exactly to	the allowa	ble values	as describ	ed in the in	nport/exp	ort docume	ent.
The m	naximi	um length	for all va	lues in thes	e columns	is 100 cha	racters. A	ny inforr	nation enter	red into co	lumns U th	rough X w	ill be ignor	ed during	the import	process.			
Carrie	er ID C	arrier Na	Mode	SmartWay	SCAC	MCN	DOT	NSC	Data Avai	Ton Miles	Total Mile	Average	P Column N	Column N	Column C	Column P	Column Q	Column R	Colur
36	5791 1	-Bridge L	Logistics		OBBL	MC890026	DOT25575	N/A											
37	7589 1	5 Logistic	Logistics		OFLG	MC995741	DOT29431	N/A											
36	5483 1	st Choice	Logistics		FCOS	MC833561	DOT24237	750											
36	6654 3	Rivers Lo	Logistics		TVQI	MC376181	DOT22259	31											
38	8336 A	& C Tran	Logistics		ACBB	MC415978	DOT22282	N/A											
36	6726 A	.M. Trans	Logistics		AMNO	MC224875	DOT22147	N/A											
36	6975 A	ce Logist	Logistics		ACEI	MC411479)	N/A											
	6991 A	dams Th	Logistics		AHWE	MC723939	DOT00000	00											
36			Logistics		AFDN	MC326834	DOT22235	N/A											
	6267 A	luuisuii i																	
36		DM Logis			ADOS	MC274764	l .	N/A											
36 36	6281 A		Logistics				DOT29186												
36 36	6281 A	DM Logis	Logistics Logistics		AVDR	MC191784		na											
36 36 36	6281 A 6960 A 6536 A	DM Logis	Logistics Logistics Logistics		AVDR AERG,AER	MC191784 MC003399	DOT29186	na 1											
36 36 36 36 36	6281 A 6960 A 6536 A 6512 A	DM Logis dvanced eronet V	Logistics Logistics Logistics Logistics		AVDR AERG,AER AFNW	MC191784 MC003399 MC446639	DOT29186	na 31 N/A											
2 36 3 36 4 36 5 36 7 36	6281 A 6960 A 6536 A 6512 A 6843 A	DM Logis dvanced eronet V FN, LLC	Logistics Logistics Logistics Logistics Logistics		AVDR AERG,AER AFNW AKFO	MC191784 MC003399 MC446639 MC684924	DOT29186 DOT37768 DOT22300	na 81 N/A 817											



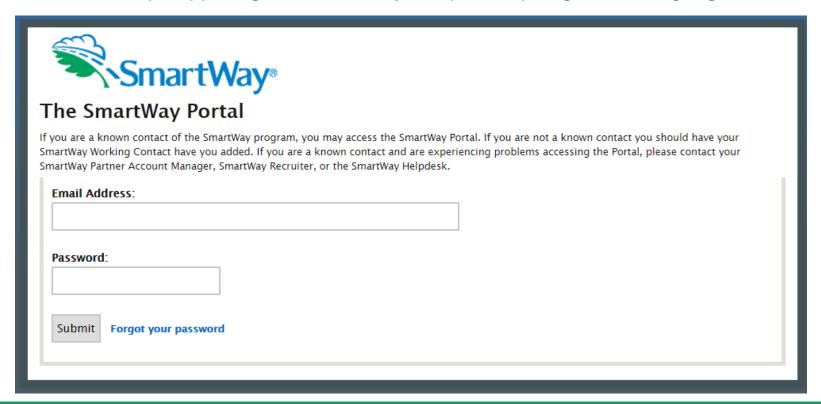
- 4. Start with your CSV from last year and add or subtract carriers
 - Best for carriers that don't change their carrier base often
 - Beware name changes or company reorganizations that may change your carrier's identification year-to-year
 - The csv format (columns) have changed from last year
 - Still workable- just follow the directions closely
 - You can always tweak your inputs manually



Review: Carrier Matching



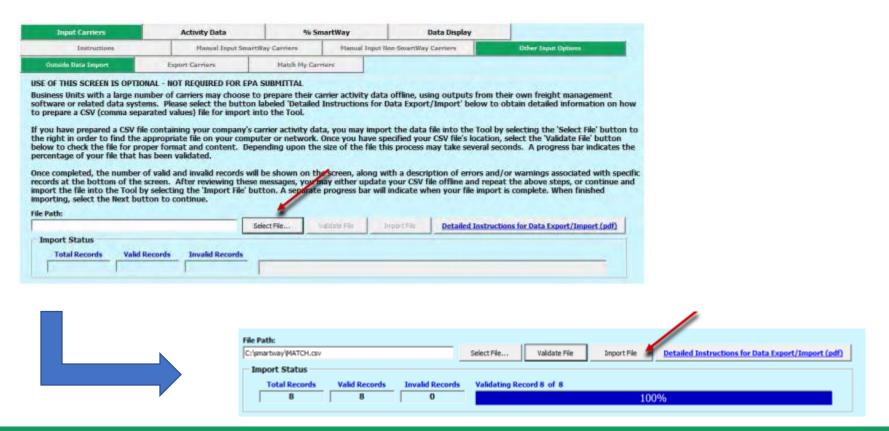
- In Carrier Matching, you can add your own unique identification data to your carriers that will carry over to next year (for carriers that use a unique carrier code instead of standard SCAC or MCN or DOT numbers)
- Note: after creating a CSV file, carriers will be matched using the SmartWay Portal, available at: http://app5.erg.com/smartwayweb/portal/epalogin.cfm?language=ENG



Review: Carrier Matching



- Once you have created your matched carrier data from the SmartWay Portal, you will import it into your SmartWay Tool
- Once you have imported your CSV file into the Tool, you may augment, correct, or modify any of the carrier data using the Tool screens



Please Remember



- SmartWay communicates valuable information to partners through email.
 - Make sure it isn't going into your spam folder
- SmartWay is a partnership we rely on our SmartWay contacts
 - Have a backup contact to insure continuity for temporary absences
 - Have a succession plan so someone is ready if your job changes
- Keeping all all SmartWay tools in the same folder makes year over year comparisons easy
- It's pretty much the same year-to-year; i.e., data requirements don't change.
- SmartWay offers business intelligence it's there for you to use for company benchmarking and improvement.
- We're here for you An experienced Partner Account Manager (PAM) is assigned to your company to offer assistance and answer your questions. Do you know yours!?

2018 SmartWay Tool Schedule





Thank you for your attention



SmartWay website: https://www.epa.gov/smartway

SmartWay Hotline: 734-214-4767

SmartWay email: smartway_transport@epa.gov