AUTHORIZATION TO DISCHARGE UNDER THE NATIONAL POLLUTANT DISCHARGE ELIMINATION SYSTEM

In compliance with the provisions of the Federal Clean Water Act as amended, 33 U.S.C. §§ 1251 et seq. (the "CWA"),

City of Gardner, Massachusetts

is authorized to discharge from the facility located at

Gardner Wastewater Treatment Facility 52 Plant Road East Templeton, MA 01438

to receiving water named

Otter River (Segment 35-07)

in accordance with effluent limitations, monitoring requirements and other conditions set forth herein.

The Town of Ashburnham is a co-permittee for Part B, Unauthorized Discharges; Part C, Operation and Maintenance, which include conditions regarding the operation and maintenance of the collection systems owned and operated by the Town; and Part D, Alternative Power Source.

Operation and maintenance of the sewer system shall be in compliance with the General Requirements of Part II and the terms and conditions of Part B, Part C, and Part D of this permit. The Permittee and co-permittee are severally liable under Part B, Part C and Part D for their own activities and required reporting with respect to the portions of the collection system that they own or operate. They are not liable for violations of Part B, Part C and Part D committed by others relative to the portions of the collection system owned and operated by others. Nor are they responsible for any reporting that is required of other Permittees under Part B, Part C and Part D. The responsible Town department is:

Town of Ashburnham Water and Sewer, Dept of Public Works 17 Central St / Rte 101 Ashburnham, MA 01430

This permit shall become effective on the first day of the calendar month immediately following 60 days after signature.¹

This permit expires at midnight, five years from the last day of the month preceding the effective date.

This permit supersedes the permit issued on September 30, 2009.

-

¹ Pursuant to 40 Code of Federal Regulations (C.F.R.) § 124.15(b)(3), if no comments requesting a change to the Draft Permit are received, the permit will become effective upon the date of signature. Procedures for appealing EPA's Final Permit decision may be found at 40 C.F.R. § 124.19.

This permit consists of Part I; **Attachment A** (Freshwater Acute Toxicity Test Procedure and Protocol, February 2011); **Attachment B** (Freshwater Chronic Toxicity Test Procedure and Protocol, March 2013) **Attachment C** (Reassessment of Technically Based Industrial Discharge Limits, 9 pages); **Attachment D** (NPDES Permit Requirement for Industrial Pretreatment Annual Report, 2 pages); and **Part II** (NPDES Part II Standard Conditions, April 2018).

Signed this day of

Ken Moraff, Director Water Division Environmental Protection Agency Region 1 Boston, MA

PART I

A. EFFLUENT LIMITATIONS AND MONITORING REQUIREMENTS

1. During the period beginning on the effective date and lasting through the expiration date, the Permittee is authorized to discharge treated effluent through Outfall Serial Number 001 to Otter River. The discharge shall be limited and monitored as specified below; the receiving water and the influent shall be monitored as specified below.

	Effluent Limitation		Monitoring Re	quirements ^{1,2,3}	
Effluent Characteristic	Average Monthly	Average Weekly	Maximum Daily	Measurement Frequency	Sample Type ⁴
Rolling Average Effluent Flow ⁵	5.0 MGD			Continuous	Recorder
Effluent Flow ⁵	Report MGD		Report MGD	Continuous	Recorder
BOD ₅ (April 1 - October 31)	8.7 mg/L 364 lb/day	8.7 mg/L 364 lb/day	Report mg/L	2/week	Composite
BOD ₅ (November 1 - March 31)	26.2 mg/L 1,093 lb/day	39.3 mg/L 1,640 lb/day	Report mg/L	2/week	Composite
BOD ₅ Removal	≥ 85 %				Calculation
TSS (April 1 - October 31)	17.4 mg/L 726 lb/day	17.4 mg/L 726 lb/day	Report mg/L	2/week	Composite
TSS (November 1 - March 31)	26.2 mg/L 1,093 lb/day	39.3 mg/L 1,640 lb/day	Report mg/L	2/week	Composite
TSS Removal	≥ 85 %				Calculation
pH Range ⁶		6.5 - 8.3 S.U.		1/day	Grab
Total Residual Chlorine ⁷	14 μg/L		25 μg/L	1/day	Grab
Escherichia coli ⁸ (April 1 – October 31)	126 cfu/100 mL		409 cfu/100 mL	1/week	Grab
Dissolved Oxygen (April 1 - October 31)	≥ 6.0 mg/L		1/day	Grab	
Ammonia Nitrogen (June 1 - October 31)	1.0 mg/L Report lb/day	1.0 mg/L Report lb/day		1/week	Composite
Ammonia Nitrogen	4.4 mg/L	4.4 mg/L		1/week	Composite

		Effluent Limitation			Monitoring Requirements ^{1,2,3}	
Effluent Characteristic	Average Monthly	Average Weekly	Maximum Daily	Measurement Frequency	Sample Type ⁴	
(November 1 - May 31)	Report lb/day	Report lb/day				
Total Kjeldahl Nitrogen ⁹	Report mg/L		Report mg/L	1/week	Composite	
Total Nitrate + Nitrite ⁹	Report mg/L		Report mg/L	1/week	Composite	
Total Nitrogen ^{9, 10}	Report mg/L 417 lb/day		Report mg/L	1/week	Composite	
Total Phosphorus (April 1 – October 31)	0.12 mg/L 5.0 lb/day		Report mg/L	2/week	Composite	
Total Phosphorus (November 1 – March 31)	1.0 mg/L 41.7 lb/day		Report mg/L	1/week	Composite	
Aluminum	87 μg/L		Report µg/L	1/month	Composite	
Cadmium	0.5 μg/L		Report µg/L	1/month	Composite	
Copper	13.6 μg/L		22.0 μg/L	1/month	Composite	
Lead	4.4 μg/L		Report µg/L	1/month	Composite	
Mercury	1.3 μg/L		2.3 μg/L	1/month	Composite	
Perfluorohexanesulfonic acid (PFHxS) ¹¹			Report ng/L	1/quarter	Composite	
Perfluoroheptanoic acid (PFHpA) ¹¹			Report ng/L	1/quarter	Composite	
Perfluorononanoic acid (PFNA) ¹¹			Report ng/L	1/quarter	Composite	
Perfluorooctanesulfonic acid (PFOS) ¹¹			Report ng/L	1/quarter	Composite	
Perfluorooctanoic acid (PFOA) ¹¹			Report ng/L	1/quarter	Composite	
Perfluorodecanoic acid (PFDA) ¹¹			Report ng/L	1/quarter	Composite	
Whole Effluent Toxicity (WE	T) Testing ^{12,13}					
LC ₅₀			≥ 100 %	1/quarter	Composite	
C-NOEC			≥ 78 %	1/quarter	Composite	
Hardness			Report mg/L	1/quarter	Composite	

		Effluent Limitation			Monitoring Requirements ^{1,2,3}	
Effluent Characteristic	Average Monthly	Average Weekly	Maximum Daily	Measurement Frequency	Sample Type ⁴	
Ammonia Nitrogen			Report mg/L	1/quarter	Composite	
Total Aluminum			Report mg/L	1/quarter	Composite	
Total Cadmium			Report mg/L	1/quarter	Composite	
Total Copper			Report mg/L	1/quarter	Composite	
Total Nickel			Report mg/L	1/quarter	Composite	
Total Lead			Report mg/L	1/quarter	Composite	
Total Zinc			Report mg/L	1/quarter	Composite	
Total Organic Carbon			Report mg/L	1/quarter	Composite	

	Reporting Requirements		Monitoring Re	quirements ^{1,2,3}	
Ambient Characteristic ¹⁴	Average	Average	Maximum	Measurement	Sample
	Monthly	Weekly	Daily	Frequency	Type ⁴
Hardness			Report mg/L	1/quarter	Grab
Ammonia Nitrogen			Report mg/L	1/quarter	Grab
Total Aluminum			Report mg/L	1/quarter	Grab
Total Cadmium			Report mg/L	1/quarter	Grab
Total Copper			Report mg/L	1/quarter	Grab
Total Nickel			Report mg/L	1/quarter	Grab
Total Lead			Report mg/L	1/quarter	Grab
Total Zinc			Report mg/L	1/quarter	Grab
Total Organic Carbon			Report mg/L	1/quarter	Grab
pH ¹⁴			Report S.U.	1/quarter	Grab
Temperature ¹⁵			Report °C	1/quarter	Grab
Total Phosphorus ¹⁶ (May 1 – September 30)			Report mg/L	1/month	Grab

	Re	Reporting Requirements		Monitoring Requi	rements ^{1,2,3}
Influent Characteristic	Average Monthly	Average Weekly	Maximum Daily	Measurement Frequency	Sample Type ⁴
BOD ₅	Report mg/L			2/month	Composite
TSS	Report mg/L			2/month	Composite
Perfluorohexanesulfonic acid (PFHxS) ¹¹			Report ng/L	1/quarter	Composite
Perfluoroheptanoic acid (PFHpA) ¹¹			Report ng/L	1/quarter	Composite
Perfluorononanoic acid (PFNA) ¹¹			Report ng/L	1/quarter	Composite
Perfluorooctanesulfonic acid (PFOS) ¹¹			Report ng/L	1/quarter	Composite
Perfluorooctanoic acid (PFOA) ¹¹			Report ng/L	1/quarter	Composite
Perfluorodecanoic acid (PFDA) ¹¹			Report ng/L	1/quarter	Composite

	Reporting Requirements		Reporting Requirements Monitor		Reporting Requirements Monitoring Requireme		rements ^{1,2,3}
Sludge Characteristics	Average Monthly	Average Weekly	Maximum Daily	Measurement Frequency	Sample Type ⁴		
Perfluorohexanesulfonic acid (PFHxS) ¹⁷			Report ng/g	1/quarter	Composite		
Perfluoroheptanoic acid (PFHpA) ¹⁷			Report ng/g	1/quarter	Composite		
Perfluorononanoic acid (PFNA) ¹⁷			Report ng/g	1/quarter	Composite		
Perfluorooctanesulfonic acid (PFOS) ¹⁷			Report ng/g	1/quarter	Composite		
Perfluorooctanoic acid (PFOA) ¹⁷			Report ng/g	1/quarter	Composite		
Perfluorodecanoic acid (PFDA) ¹⁷			Report ng/g	1/quarter	Composite		

Footnotes:

- 1. Effluent samples shall yield data representative of the discharge. A routine sampling program shall be developed in which samples are taken at the same location, same time and same days of the week each month. The Permittee shall report the results to the Environmental Protection Agency Region 1 (EPA) and the State of any additional testing above that required herein, if testing is in accordance with 40 CFR § 136.
- 2. In accordance with 40 CFR § 122.44(i)(1)(iv), the Permittee shall monitor according to sufficiently sensitive test procedures (i.e., methods) approved under 40 CFR Part 136 or required under 40 CFR Chapter I, Subchapter N or O, for the analysis of pollutants or pollutant parameters (except WET). A method is "sufficiently sensitive" when: 1) The method minimum level (ML) is at or below the level of the effluent limitation established in the permit for the measured pollutant or pollutant parameter; or 2) The method has the lowest ML of the analytical methods approved under 40 CFR Part 136 or required under 40 CFR Chapter I, Subchapter N or O for the measured pollutant or pollutant parameter. The term "minimum level" refers to either the sample concentration equivalent to the lowest calibration point in a method or a multiple of the method detection limit (MDL), whichever is higher. Minimum levels may be obtained in several ways: They may be published in a method; they may be based on the lowest acceptable calibration point used by a laboratory; or they may be calculated by multiplying the MDL in a method, or the MDL determined by a laboratory, by a factor.
- 3. When a parameter is not detected above the ML, the Permittee must report the data qualifier signifying less than the ML for that parameter (e.g., $< 50 \,\mu g/L$, if the ML for a parameter is $50 \,\mu g/L$). For reporting an average based on a mix of values detected and not detected, assign a value of "0" for all non-detects for that reporting period and report the average of all the results.
- 4. A "grab" sample is an individual sample collected in a period of less than 15 minutes.
 - A "composite" sample is a composite of at least twenty-four (24) grab samples taken during one consecutive 24-hour period, either collected at equal intervals and combined proportional to flow or continuously collected proportional to flow.
- 5. The limit is a rolling annual average, reported in million gallons per day (MGD), which will be calculated as the arithmetic mean of the monthly average flow for the reporting month and the monthly average flows of the previous eleven months. Also report monthly average and maximum daily flow in MGD.

- 6. The pH shall be within the specified range at all times. The minimum and maximum pH sample measurement values for the month shall be reported in standard units (S.U.).
- 7. The Permittee shall minimize the use of chlorine while maintaining adequate bacterial control. Monitoring for total residual chlorine (TRC) is only required for discharges which have been previously chlorinated, or which contain residual chlorine. The compliance level for the average monthly TRC limit is 20 μg/L.

Chlorination and dechlorination systems shall include an alarm system for indicating system interruptions or malfunctions. Any interruption or malfunction of the chlorine dosing system that may have resulted in levels of chlorine that were inadequate for achieving effective disinfection, or interruptions or malfunctions of the dechlorination system that may have resulted in excessive levels of chlorine in the final effluent shall be reported with the monthly DMRs. The report shall include the date and time of the interruption or malfunction, the nature of the problem, and the estimated amount of time that the reduced levels of chlorine or dechlorination chemicals occurred.

- 8. The monthly average limit for *E. coli* is expressed as a geometric mean. *E. coli* monitoring shall be conducted concurrently with TRC monitoring if TRC monitoring is required.
- 9. Total Kjeldahl nitrogen and nitrate + nitrite samples shall be collected concurrently. The results of these analyses shall be used to calculate both the concentration and mass loadings of total nitrogen, as follows.

Total Nitrogen (mg/L) = Total Kjeldahl Nitrogen (mg/L) + Nitrate + Nitrite (mg/L)

Total Nitrogen (lb/day) = [(average monthly Total Nitrogen (mg/L) * total monthly effluent flow (Millions of Gallons (MG)) / # of days in the month] * 8.345

Report both the rolling annual average and the monthly average each month.

See Part I.G.1 for requirements related to nitrogen optimization.

10. The total nitrogen limit is an annual average mass-based limit (lb/day), which shall be reported as a rolling average. The value will be calculated as the arithmetic mean of the monthly average total nitrogen for the reporting month and the monthly average total nitrogen of the previous eleven months.

See Part I.G.2 for the total nitrogen compliance schedule.

- 11. This reporting requirement for the listed PFAS parameters takes effect 6 months after EPA's multi-lab validated method for wastewater is made available to the public on EPA's CWA methods program website. See https://www.epa.gov/cwa-methods-chemical and https://www.epa.gov/cwa-methods.
- 12. The Permittee shall conduct acute toxicity tests (LC₅₀) and chronic toxicity tests (C-NOEC) in accordance with test procedures and protocols specified in **Attachment A and B** of this permit. LC₅₀ and C-NOEC are defined in Part II.E. of this permit. The Permittee shall test the daphnid, *Ceriodaphnia dubia*, and the fathead minnow, *Pimephales promelas*. Toxicity test samples shall be collected, and tests completed during the same weeks in January, April, July, and October. The complete report for each toxicity test shall be submitted as an attachment to the DMR submittal which includes the results for that toxicity test.
- 13. For Part I.A.1., Whole Effluent Toxicity Testing, the Permittee shall conduct the analyses specified in **Attachment A and B**, Part VI. CHEMICAL ANALYSIS for the effluent sample. If toxicity test(s) using the receiving water as diluent show the receiving water to be toxic or unreliable, the Permittee shall follow procedures outlined in **Attachment A and B**, Section IV., DILUTION WATER. Minimum levels and test methods are specified in **Attachment A and B**, Part VI. CHEMICAL ANALYSIS.
- 14. For Part I.A.1., Ambient Characteristic, unless otherwise noted, the Permittee shall conduct the analyses specified in **Attachment A and B**, Part VI. CHEMICAL ANALYSIS for the receiving water sample collected as part of the WET testing requirements. Such samples shall be taken from the receiving water at a point immediately upstream of the permitted discharge's zone of influence at a reasonably accessible location, as specified in **Attachment A and B**. Minimum levels and test methods are specified in **Attachment A and B**, Part VI. CHEMICAL ANALYSIS.
- 15. A pH and temperature measurement shall be taken of each receiving water sample at the time of collection and the results reported on the appropriate DMR. These pH and temperature measurements are independent from any pH and temperature measurements required by the WET testing protocols.
- 16. See Part I.G.3 for special conditions regarding ambient phosphorus monitoring.
- 17. This reporting requirement for the listed PFAS parameters takes effect 6 months after EPA's multi-lab validated method for biosolids is made available to the public on EPA's CWA methods program website. See https://www.epa.gov/cwa-methods/other-clean-water-act-test-methods-biosolids and https://www.epa.gov/cwa-methods.

Part I.A. continued.

- 2. The discharge shall not cause a violation of the water quality standards of the receiving water.
- 3. The discharge shall be free from pollutants in concentrations or combinations that, in the receiving water, settle to form objectionable deposits; float as debris, scum or other matter to form nuisances; produce objectionable odor, color, taste or turbidity; or produce undesirable or nuisance species of aquatic life.
- 4. The discharge shall be free from pollutants in concentrations or combinations that adversely affect the physical, chemical, or biological nature of the bottom.
- 5. The discharge shall not result in pollutants in concentrations or combinations in the receiving water that are toxic to humans, aquatic life or wildlife.
- 6. The discharge shall be free from floating, suspended and settleable solids in concentrations or combinations that would impair any use assigned to the receiving water.
- 7. The discharge shall be free from oil, grease and petrochemicals that produce a visible film on the surface of the water, impart an oily taste to the water or an oily or other undesirable taste to the edible portions of aquatic life, coat the banks or bottom of the water course, or are deleterious or become toxic to aquatic life.
- 8. The Permittee must provide adequate notice to EPA-Region 1 and the State of the following:
 - a. Any new introduction of pollutants into the POTW from an indirect discharger which would be subject to § 301 or § 306 of the Clean Water Act if it were directly discharging those pollutants or in a primary industry category (see 40 CFR § 122 Appendix A as amended) discharging process water; and
 - b. Any substantial change in the volume or character of pollutants being introduced into that POTW by a source introducing pollutants into the POTW at the time of issuance of the permit.
 - c. For purposes of this paragraph, adequate notice shall include information on:
 - (1) The quantity and quality of effluent introduced into the POTW; and
 - (2) Any anticipated impact of the change on the quantity or quality of effluent to be discharged from the POTW.
- 9. Pollutants introduced into the POTW by a non-domestic source (user) shall not pass through the POTW or interfere with the operation or performance of the works.

B. UNAUTHORIZED DISCHARGES

- 1. This permit authorizes discharges only from the outfall listed in Part I.A.1, in accordance with the terms and conditions of this permit. Discharges of wastewater from any other point sources, including sanitary sewer overflows (SSOs), are not authorized by this permit and shall be reported in accordance with Part D.1.e.(1) of the Standard Conditions of this permit (24-hour reporting).
- 2. Starting December 21, 2020, the Permittee must provide notification to the public within 24 hours of becoming aware of any unauthorized discharge, except SSOs that do not impact a surface water or the public, on a publicly available web site and shall remain on the website for a minimum of 12 months. Such notification shall include the location and description of the discharge; estimated volume; the period of noncompliance, including exact dates and times, and, if the noncompliance has not been corrected, the anticipated time it is expected to continue.
- 3. Notification of SSOs to MassDEP shall be made on its SSO Reporting Form (which includes MassDEP Regional Office telephone numbers). The reporting form and instruction for its completion may be found on-line at https://www.mass.gov/how-to/sanitary-sewer-overflowbypassbackup-notification.

C. OPERATION AND MAINTENANCE OF THE SEWER SYSTEM

Operation and maintenance (O&M) of the collection system owned and operated respectively by the City of Gardner and the Town of Ashburnham ("co-permittee") shall be in compliance with the activities and required reporting with respect to the portions of the collection system that each owns or operates. The Permittee and co-permittee shall only be responsible for violations relative to the portions of the collection system they own and operate.

The Permittee and co-permittee are required to complete the following activities for the respective portions of the collection system which they operate:

1. Maintenance Staff

The Permittee and co-permittee shall provide an adequate staff to carry out the operation, maintenance, repair, and testing functions required to ensure compliance with the terms and conditions of this permit. Provisions to meet this requirement shall be described in the Collection System O&M Plan required pursuant to Section C.5. below.

2. Preventive Maintenance Program

The Permittee and co-permittee shall maintain an ongoing preventive maintenance program to prevent overflows and bypasses caused by malfunctions or failures of the sewer system infrastructure. The program shall include an inspection program designed to identify all potential and actual unauthorized discharges. Plans and programs to meet this requirement

shall be described in the Collection System O&M Plan required pursuant to Section C.5. below.

3. Infiltration/Inflow

The Permittee and co-permittee shall control infiltration and inflow (I/I) into the sewer system as necessary to prevent high flow related unauthorized discharges from their collection systems and high flow related violations of the wastewater treatment plant's effluent limitations. Plans and programs to control I/I shall be described in the Collection System O&M Plan required pursuant to Section C.5. below.

4. Collection System Mapping

Within 30 months of the effective date of this permit, the Permittee and co-permittee shall prepare a map of the sewer collection system it owns. The map shall be on a street map of the community, with sufficient detail and at a scale to allow easy interpretation. The collection system information shown on the map shall be based on current conditions and shall be kept up-to-date and available for review by federal, state, or local agencies. Such map(s) shall include, but not be limited to the following:

- a. All sanitary sewer lines and related manholes;
- b. All combined sewer lines, related manholes, and catch basins;
- c. All combined sewer regulators and any known or suspected connections between the sanitary sewer and storm drain systems (e.g. combination manholes);
- d. All outfalls, including the treatment plant outfall(s), CSOs, and any known or suspected SSOs, including stormwater outfalls that are connected to combination manholes;
- e. All pump stations and force mains;
- f. The wastewater treatment facility(ies);
- g. All surface waters (labeled);
- h. Other major appurtenances such as inverted siphons and air release valves;
- i. A numbering system which uniquely identifies manholes, catch basins, overflow points, regulators and outfalls;
- i. The scale and a north arrow; and
- k. The pipe diameter, date of installation, type of material, distance between manholes, and the direction of flow.

5. Collection System O&M Plan

The Permittee and co-permittee shall develop and implement a Collection System O&M Plan.

- a. Within six (6) months of the effective date of the permit, the Permittee shall submit to EPA and the State
 - (1) A description of the collection system management goals, staffing, information management, and legal authorities;
 - (2) A description of the collection system and the overall condition of the collection system including a list of all pump stations and a description of recent studies and construction activities; and
 - (3) A schedule for the development and implementation of the full Collection System O&M Plan including the elements in paragraphs b.1. through b.8. below.
- b. The full Collection System O&M Plan shall be completed, implemented and submitted to EPA and the State within twenty-four (24) months from the effective date of this permit. The Plan shall include:
 - (1) The required submittal from paragraph 5.a. above, updated to reflect current information:
 - (2) A preventive maintenance and monitoring program for the collection system;
 - (3) Description of sufficient staffing necessary to properly operate and maintain the sanitary sewer collection system and how the operation and maintenance program is staffed;
 - (4) Description of funding, the source(s) of funding and provisions for funding sufficient for implementing the plan;
 - (5) Identification of known and suspected overflows and back-ups, including manholes. A description of the cause of the identified overflows and back-ups, corrective actions taken, and a plan for addressing the overflows and back-ups consistent with the requirements of this permit;
 - (6) A description of the Permittee's programs for preventing I/I related effluent violations and all unauthorized discharges of wastewater, including overflows and by-passes and the ongoing program to identify and remove sources of I/I. The program shall include an inflow identification and control program that focuses on the disconnection and redirection of illegal sump pumps and roof down spouts;
 - (7) An educational public outreach program for all aspects of I/I control, particularly private inflow; and
 - (8) An Overflow Emergency Response Plan to protect public health from overflows and unanticipated bypasses or upsets that exceed any effluent limitation in the permit.

6. Annual Reporting Requirement

The Permittee and co-permittee shall submit a summary report of activities related to the implementation of its Collection System O&M Plan during the previous calendar year. The report shall be submitted to EPA and the State annually by March 31. The first annual report

is due the first March 31st following submittal of the collection system O&M Plan required by Part I.C.5.b. of this permit. The summary report shall, at a minimum, include:

- a. A description of the staffing levels maintained during the year;
- b. A map and a description of inspection and maintenance activities conducted, and corrective actions taken during the previous year;
- c. Expenditures for any collection system maintenance activities and corrective actions taken during the previous year;
- d. A map with areas identified for investigation/action in the coming year;
- e. A summary of unauthorized discharges during the past year and their causes and a report of any corrective actions taken as a result of the unauthorized discharges reported pursuant to the Unauthorized Discharges section of this permit; and
- f. If the average annual flow in the previous calendar year exceeded 80 percent of the facility's 5.0 MGD design flow (4.0 MGD), or there have been capacity related overflows, the report shall include:
 - (1) Plans for further potential flow increases describing how the Permittee will maintain compliance with the flow limit and all other effluent limitations and conditions; and
 - (2) A calculation of the maximum daily, weekly, and monthly infiltration and the maximum daily, weekly, and monthly inflow for the reporting year.

D. ALTERNATE POWER SOURCE

In order to maintain compliance with the terms and conditions of this permit, the Permittee and co-permittee shall provide an alternative power source(s) sufficient to operate the portion of the publicly owned treatment works it owns and operates, as defined in Part II.E.1 of this permit.

E. INDUSTRIAL USERS AND PRETREATMENT PROGRAM

1. The Permittee shall develop and enforce specific effluent limits (local limits) for Industrial User(s), and all other users, as appropriate, which together with appropriate changes in the POTW Treatment Plant's Facilities or operation, are necessary to ensure continued compliance with the POTW's NPDES permit or sludge use or disposal practices. Specific local limits shall not be developed and enforced without individual notice to persons or groups who have requested such notice and an opportunity to respond. Within 90 days of the effective date of this permit, the Permittee shall prepare and submit a written technical evaluation to the EPA analyzing the need to revise local limits. As part of this evaluation, the Permittee shall assess how the POTW performs with respect to influent and effluent of pollutants, water quality concerns, sludge quality, sludge processing concerns/inhibition, biomonitoring results, activated sludge inhibition, worker health and safety and collection system concerns. In preparing this evaluation, the Permittee shall complete and submit the

attached form (see **Attachment C** – Reassessment of Technically Based Industrial Discharge Limits) with the technical evaluation to assist in determining whether existing local limits need to be revised. Justifications and conclusions should be based on actual plant data if available and should be included in the report. Should the evaluation reveal the need to revise local limits, the Permittee shall complete the revisions within 120 days of notification by EPA and submit the revisions to EPA for approval. The Permittee shall carry out the local limits revisions in accordance with EPA's Local Limit Development Guidance (July 2004).

- 2. The Permittee shall implement the Industrial Pretreatment Program in accordance with the legal authorities, policies, procedures, and financial provisions described in the Permittee's approved Pretreatment Program, and the General Pretreatment Regulations, 40 CFR § 403. At a minimum, the Permittee must perform the following duties to properly implement the Industrial Pretreatment Program (IPP):
 - a. Carry out inspection, surveillance, and monitoring procedures which will determine independent of information supplied by the industrial user, whether the industrial user is in compliance with the Pretreatment Standards. At a minimum, all significant industrial users shall be sampled and inspected at the frequency established in the approved IPP but in no case less than once per year and maintain adequate records.
 - b. Issue or renew all necessary industrial user control mechanisms within 90 days of their expiration date or within 180 days after the industry has been determined to be a significant industrial user.
 - c. Obtain appropriate remedies for noncompliance by any industrial user with any pretreatment standard and/or requirement.
 - d. Maintain an adequate revenue structure for continued implementation of the Pretreatment Program.
- 3. The Permittee shall provide the EPA and the State with an annual report describing the Permittee's pretreatment program activities for the twelve (12) month period ending 60 days prior to the due date in accordance with 403.12(i). The annual report shall be consistent with the format described in **Attachment D** (NPDES Permit Requirement for Industrial Pretreatment Annual Report) of this permit and shall be submitted no later than **March 1** of each year.
- 4. The Permittee must obtain approval from EPA prior to making any significant changes to the industrial pretreatment program in accordance with 40 CFR 403.18(c).
- 5. The Permittee must assure that applicable National Categorical Pretreatment Standards are met by all categorical industrial users of the POTW. These standards are published in the Federal Regulations at 40 CFR § 405 et seq.
- 6. The Permittee must modify its pretreatment program, if necessary, to conform to all changes in the Federal Regulations that pertain to the implementation and enforcement of the industrial

pretreatment program. The Permittee must provide EPA, in writing, within 180 days of this permit's effective date proposed changes, if applicable, to the Permittee's pretreatment program deemed necessary to assure conformity with current Federal Regulations. At a minimum, the Permittee must address in its written submission the following areas: (1) Enforcement response plan; (2) revised sewer use ordinances; and (3) slug control evaluations. The Permittee will implement these proposed changes pending EPA Region I's approval under 40 CFR § 403.18. This submission is separate and distinct from any local limits analysis submission described in Part I.E.1.

- 7. Beginning 6 months after EPA's multi-lab validated method for wastewater is made available to the public on EPA's CWA methods program website (See https://www.epa.gov/cwa-methods) the Permittee shall commence annual sampling of the following types of industrial discharges into the POTW:
 - Platers/Metal Finishers
 - Paper and Packaging Manufacturers
 - Tanneries and Leather/Fabric/Carpet Treaters
 - Manufacturers of Parts with Polytetrafluroethlylene (PTFE) or teflon type coatings (i.e. bearings)
 - Landfill Leachate
 - Centralized Waste Treaters
 - Contaminated Sites
 - Fire Fighting Training Facilities
 - Airports
 - Any Other Known or Expected Sources of PFAS

Sampling shall be for the following PFAS chemicals:

Industrial User Effluent	Maximum	Monitoring Requirements		
Characteristic	Daily	Frequency	Sample Type	
Perfluorohexanesulfonic acid (PFHxS)	Report ng/L	1/year	Composite	
Perfluoroheptanoic acid (PFHpA)	Report ng/L	1/year	Composite	
Perfluorononanoic acid (PFNA)	Report ng/L	1/year	Composite	
Perfluorooctanesulfonic acid (PFOS)	Report ng/L	1/year	Composite	
Perfluorooctanoic acid (PFOA)	Report ng/L	1/year	Composite	
Perfluorodecanoic acid (PFDA)	Report ng/L	1/year	Composite	

The Industrial discharges sampled and the sampling results shall be summarized and included in the annual report (see Part H.E.3).

F. SLUDGE CONDITIONS

1. The Permittee shall comply with all existing federal and state laws and regulations that apply to sewage sludge use and disposal practices, including EPA regulations promulgated at 40

CFR § 503, which prescribe "Standards for the Use or Disposal of Sewage Sludge" pursuant to § 405(d) of the CWA, 33 U.S.C. § 1345(d).

- 2. If both state and federal requirements apply to the Permittee's sludge use and/or disposal practices, the Permittee shall comply with the more stringent of the applicable requirements.
- 3. The requirements and technical standards of 40 CFR § 503 apply to the following sludge use or disposal practices:
 - a. Land application the use of sewage sludge to condition or fertilize the soil
 - b. Surface disposal the placement of sewage sludge in a sludge only landfill
 - c. Sewage sludge incineration in a sludge only incinerator
- 4. The requirements of 40 CFR § 503 do not apply to facilities which dispose of sludge in a municipal solid waste landfill. 40 CFR § 503.4. These requirements also do not apply to facilities which do not use or dispose of sewage sludge during the life of the permit but rather treat the sludge (e.g., lagoons, reed beds), or are otherwise excluded under 40 CFR § 503.6.
- 5. The 40 CFR § 503 requirements include the following elements:
 - General requirements
 - Pollutant limitations
 - Operational Standards (pathogen reduction requirements and vector attraction reduction requirements)
 - Management practices
 - Record keeping
 - Monitoring
 - Reporting

Which of the 40 CFR § 503 requirements apply to the Permittee will depend upon the use or disposal practice followed and upon the quality of material produced by a facility. The EPA Region 1 Guidance document, "EPA Region 1 - NPDES Permit Sludge Compliance Guidance" (November 4, 1999), may be used by the Permittee to assist it in determining the applicable requirements.²

6. The sludge shall be monitored for pollutant concentrations (all Part 503 methods) and pathogen reduction and vector attraction reduction (land application and surface disposal) at the following frequency. This frequency is based upon the volume of sewage sludge generated at the facility in dry metric tons per year, as follows:

² This guidance document is available upon request from EPA Region 1 and may also be found at: http://www.epa.gov/region1/npdes/permits/generic/sludgeguidance.pdf

less than 290	1/ year
290 to less than 1,500	1 /quarter
1,500 to less than 15,000	6/year
15,000 +	1/month

Sampling of the sewage sludge shall use the procedures detailed in 40 CFR § 503.8.

- 7. Under 40 CFR § 503.9(r), the Permittee is a "person who prepares sewage sludge" because it "is ... the person who generates sewage sludge during the treatment of domestic sewage in a treatment works" If the Permittee contracts with *another* "person who prepares sewage sludge" under 40 CFR § 503.9(r) i.e., with "a person who derives a material from sewage sludge" for use or disposal of the sludge, then compliance with § 503 requirements is the responsibility of the contractor engaged for that purpose. If the Permittee does not engage a "person who prepares sewage sludge," as defined in 40 CFR § 503.9(r), for use or disposal, then the Permittee remains responsible to ensure that the applicable requirements in § 503 are met. 40 CFR § 503.7. If the ultimate use or disposal method is land application, the Permittee is responsible for providing the person receiving the sludge with notice and necessary information to comply with the requirements of 40 CFR § 503 Subpart B.
- 8. The Permittee shall submit an annual report containing the information specified in the 40 CFR § 503 requirements (§ 503.18 (land application), § 503.28 (surface disposal), or § 503.48 (incineration)) by **February 19** (see also "EPA Region 1 NPDES Permit Sludge Compliance Guidance"). Reports shall be submitted electronically using EPA's Electronic Reporting tool ("NeT") (see "Reporting Requirements" section below).

G. SPECIAL CONDITIONS

- 1. Total Nitrogen Optimization
 - a. The Permittee shall continue to optimize the treatment facility operations relative to total nitrogen ("TN") removal through measures such as continued ammonia removal, maximization of solids retention time while maintaining compliance with BOD₅ and TSS limits, and/or other operational changes designed to enhance the removal of nitrogen in order to minimize the annual average mass discharge of total nitrogen.
 - b. The permittee shall submit an annual report to EPA and the MassDEP, by **February 1** each year, that summarizes activities related to optimizing nitrogen removal efficiencies, documents the annual nitrogen discharge load from the facility, and tracks trends relative to the previous calendar year. If, in any year, the treatment facility discharges of TN on an average annual basis have increased, the annual report shall include a detailed explanation of the reasons why TN discharges have increased, including any changes in influent flows/loads and any operational changes. The report shall also include all supporting data.
- 2. Total Nitrogen Compliance Schedule

The total nitrogen effluent limit shall take effect 12 months after the effective date of the permit. The limit is a 12-month rolling average limit calculated as the arithmetic mean of the monthly average total nitrogen load for each reporting month and the previous eleven months. Therefore, compliance will be measured after 24 months from the effective date of the permit and will be based on the arithmetic mean of the monthly average total nitrogen loads for months 13 through 24 from the effective date of the permit. Compliance will continue to be measured each month following.

3. Ambient Total Phosphorus Monitoring

Beginning in the month of April in the first odd numbered year following permit issuance, that occurs six or more months after permit issuance, and during odd numbered years thereafter, the Permittee shall collect monthly samples from the receiving water at a location upstream of the facility and analyze the samples for total phosphorus. Samples shall be collected once per month, from April through October, every other calendar year starting on the calendar year following the date of permit issuance. Sampling shall be conducted on any calendar day that is preceded by at least 72 hours with less than or equal to 0.1 inches of cumulative rainfall. A sampling plan shall be submitted to EPA and MassDEP at least three months prior to the first planned sampling date as part of a Quality Assurance Project Plan (QAPP) for review and MassDEP approval. The QAPP shall be submitted in accordance with Part I.H.2. and Part I.H.7. For the years that monitoring is not required, the Permittee shall report NODI code "9" (conditional monitoring not required).

H. REPORTING REQUIREMENTS

Unless otherwise specified in this permit, the Permittee shall submit reports, requests, and information and provide notices in the manner described in this section.

1. Submittal of DMRs Using NetDMR

The Permittee shall continue to submit its monthly monitoring data in discharge monitoring reports (DMRs) to EPA and the State no later than the 15th day of the month electronically using NetDMR. When the Permittee submits DMRs using NetDMR, it is not required to submit hard copies of DMRs to EPA or the State. NetDMR is accessed from the internet at https://netdmr.zendesk.com/hc/en-us.

2. Submittal of Reports as NetDMR Attachments

Unless otherwise specified in this permit, the Permittee shall electronically submit all reports to EPA as NetDMR attachments rather than as hard copies. *See* Part I.H.7. for more information on State reporting. Because the due dates for reports described in this permit may not coincide with the due date for submitting DMRs (which is no later than the 15th day of the month), a report submitted electronically as a NetDMR attachment shall be considered timely

if it is electronically submitted to EPA using NetDMR with the next DMR due following the report due date specified in this permit.

- 3. Submittal of Industrial User and Pretreatment Related Reports
 - a. Prior to 21 December 2020, all reports and information required of the Permittee in the Industrial Users and Pretreatment Program section of this permit shall be submitted to the Water Division's Pretreatment Coordinator in Region 1 EPA's Water Division. Starting on 21 December 2020, these submittals must be done electronically as NetDMR attachments and/or using EPA's NPDES Electronic Reporting Tool ("NeT") found on the internet at https://www.epa.gov/compliance/npdes-ereporting. These requests, reports and notices include:
 - (1) Annual Pretreatment Reports,
 - (2) Pretreatment Reports Reassessment of Technically Based Industrial Discharge Limits Form,
 - (3) Revisions to Industrial Discharge Limits,
 - (4) Report describing Pretreatment Program activities, and
 - (5) Proposed changes to a Pretreatment Program
 - b. This information shall be submitted to EPA Water Division (WD) as a hard copy at the following address:

U.S. Environmental Protection Agency
Water Division
Regional Pretreatment Coordinator
5 Post Office Square - Suite 100 (06-03)
Boston, MA 02109-3912

4. Submittal of Biosolids/Sewage Sludge Reports

By February 19 of each year, the Permittee must electronically report their annual Biosolids/Sewage Sludge Report for the previous calendar year using EPA's NPDES Electronic Reporting Tool ("NeT") found on the internet at https://www.epa.gov/compliance/npdes-ereporting.

- 5. Submittal of Requests and Reports to EPA WD
 - a. The following requests, reports, and information described in this permit shall be submitted to the NPDES Applications Coordinator in EPA WD:
 - (1) Transfer of permit notice;
 - (2) Request for changes in sampling location;
 - (3) Request for reduction in testing frequency;
 - (4) Report on unacceptable dilution water / request for alternative dilution water for WET testing.

- b. These reports, information, and requests shall be submitted to EPA WD electronically at R1NPDESReporting@epa.gov.
- 6. Submittal of Reports to EPA Enforcement and Compliance Assurance Division (ECAD) in Hard Copy Form
 - a. The following notifications and reports shall be signed and dated originals, submitted as hard copy, with a cover letter describing the submission:
 - (1) Prior to 21 December 2020, written notifications required under Part II.B.4.c, for bypasses, and Part II.D.1.e, for sanitary sewer overflows (SSOs). Starting on 21 December 2020, such notifications must be done electronically using EPA's NPDES Electronic Reporting Tool ("NeT"), or another approved EPA system, which will be accessible through EPA's Central Data Exchange at https://cdx.epa.gov/.
 - (2) Collection System Operation and Maintenance Plan (from co-permittee)
 - (3) Report on annual activities related to O&M Plan (from co-permittee)
 - b. This information shall be submitted to EPA ECAD at the following address:

U.S. Environmental Protection Agency
Enforcement and Compliance Assurance Division
Water Compliance Section
5 Post Office Square, Suite 100 (04-SMR)
Boston, MA 02109-3912

7. State Reporting

Duplicate signed copies of all WET test reports shall be submitted to the Massachusetts Department of Environmental Protection, Division of Watershed Management, at the following address:

Massachusetts Department of Environmental Protection
Bureau of Water Resources
Division of Watershed Management
8 New Bond Street
Worcester, Massachusetts 01606

An electronic copy of the QAPP described in Part I.G.3 shall be submitted to Suzanne Flint (<u>suzanne.flint@mass.gov</u>) in the Massachusetts Department of Environmental Protection Watershed Planning Program.

8. Verbal Reports and Verbal Notifications

- a. Any verbal reports or verbal notifications, if required in Parts I and/or II of this permit, shall be made to both EPA and to the State. This includes verbal reports and notifications which require reporting within 24 hours (e.g., Part II.B.4.c.(2), Part II.B.5.c.(3), and Part II.D.1.e.).
- b. Verbal reports and verbal notifications shall be made to

EPA's ECAD at 617-918-1510 MassDEP's Emergency Response at 888-304-1133

ATTACHMENT A

USEPA REGION 1 FRESHWATER ACUTE TOXICITY TEST PROCEDURE AND PROTOCOL

I. GENERAL REQUIREMENTS

The permittee shall conduct acceptable acute toxicity tests in accordance with the appropriate test protocols described below:

- Daphnid (Ceriodaphnia dubia) definitive 48 hour test.
- Fathead Minnow (Pimephales promelas) definitive 48 hour test.

Acute toxicity test data shall be reported as outlined in Section VIII.

II. METHODS

The permittee shall use 40 CFR Part 136 methods. Methods and guidance may be found at:

http://water.epa.gov/scitech/methods/cwa/wet/disk2_index.cfm

The permittee shall also meet the sampling, analysis and reporting requirements included in this protocol. This protocol defines more specific requirements while still being consistent with the Part 136 methods. If, due to modifications of Part 136, there are conflicting requirements between the Part 136 method and this protocol, the permittee shall comply with the requirements of the Part 136 method.

III. SAMPLE COLLECTION

A discharge sample shall be collected. Aliquots shall be split from the sample, containerized and preserved (as per 40 CFR Part 136) for chemical and physical analyses required. The remaining sample shall be measured for total residual chlorine and dechlorinated (if detected) in the laboratory using sodium thiosulfate for subsequent toxicity testing. (Note that EPA approved test methods require that samples collected for metals analyses be preserved immediately after collection.) Grab samples must be used for pH, temperature, and total residual chlorine (as per 40 CFR Part 122.21).

Standard Methods for the Examination of Water and Wastewater describes dechlorination of samples (APHA, 1992). Dechlorination can be achieved using a ratio of 6.7 mg/L anhydrous sodium thiosulfate to reduce 1.0 mg/L chlorine. If dechlorination is necessary, a thiosulfate control (maximum amount of thiosulfate in lab control or receiving water) must also be run in the WET test.

All samples held overnight shall be refrigerated at 1-6°C.

IV. DILUTION WATER

A grab sample of dilution water used for acute toxicity testing shall be collected from the receiving water at a point immediately upstream of the permitted discharge's zone of influence at a reasonably accessible location. Avoid collection near areas of obvious road or agricultural runoff, storm sewers or other point source discharges and areas where stagnant conditions exist. In the case where an alternate dilution water has been agreed upon an additional receiving water control (0% effluent) must also be tested.

If the receiving water diluent is found to be, or suspected to be toxic or unreliable, an alternate standard dilution water of known quality with a hardness, pH, conductivity, alkalinity, organic carbon, and total suspended solids similar to that of the receiving water may be substituted **AFTER RECEIVING WRITTEN APPROVAL FROM THE PERMIT ISSUING AGENCY(S)**. Written requests for use of an alternate dilution water should be mailed with supporting documentation to the following address:

Director Water Division U.S. Environmental Protection Agency-New England 5 Post Office Sq., Suite 100 (06-5) Boston, MA 02109-3912

and

Manager Water Technical Unit (SEW) U.S. Environmental Protection Agency 5 Post Office Sq., Suite 100 (OES04-4) Boston, MA 02109-3912

Note: USEPA Region 1 retains the right to modify any part of the alternate dilution water policy stated in this protocol at any time. Any changes to this policy will be documented in the annual DMR posting.

See the most current annual DMR instructions which can be found on the EPA Region 1 website at http://www.epa.gov/region1/enforcement/water/dmr.html for further important details on alternate dilution water substitution requests.

It may prove beneficial to have the proposed dilution water source screened for suitability prior to toxicity testing. EPA strongly urges that screening be done prior to set up of a full definitive toxicity test any time there is question about the dilution water's ability to support acceptable performance as outlined in the 'test acceptability' section of the protocol.

V. TEST CONDITIONS

The following tables summarize the accepted daphnid and fathead minnow toxicity test conditions and test acceptability criteria:

EPA NEW ENGLAND EFFLUENT TOXICITY TEST CONDITIONS FOR THE DAPHNID, CERIODAPHNIA DUBIA 48 HOUR ACUTE TESTS¹

1.	Test type	Static, non-renewal
2.	Temperature (°C)	$20 \pm 1^{\circ}$ C or $25 \pm 1^{\circ}$ C
3.	Light quality	Ambient laboratory illumination
4.	Photoperiod	16 hour light, 8 hour dark
5.	Test chamber size	Minimum 30 ml
6.	Test solution volume	Minimum 15 ml
7.	Age of test organisms	1-24 hours (neonates)
8.	No. of daphnids per test chamber	5
9.	No. of replicate test chambers per treatment	4
10.	Total no. daphnids per test concentration	20
11.	Feeding regime	As per manual, lightly feed YCT and Selenastrum to newly released organisms while holding prior to initiating test
12.	Aeration	None
13.	Dilution water ²	Receiving water, other surface water, synthetic water adjusted to the hardness and alkalinity of the receiving water (prepared using either Millipore Milli-Q ^R or equivalent deionized water and reagent grade chemicals according to EPA acute toxicity test manual) or deionized water combined with mineral water to appropriate hardness.
14.	Dilution series	\geq 0.5, must bracket the permitted RWC
15.	Number of dilutions	5 plus receiving water and laboratory water control and thiosulfate control, as necessary. An additional dilution at the permitted effluent concentration (% effluent) is required if it is not included in the dilution

series.

16. Effect measured Mortality-no movement of body

or appendages on gentle prodding

17. Test acceptability 90% or greater survival of test organisms in

dilution water control solution

18. Sampling requirements For on-site tests, samples must be used

within 24 hours of the time that they are removed from the sampling device. For offsite tests, samples must first be used within

36 hours of collection.

19. Sample volume required Minimum 1 liter

Footnotes:

1. Adapted from EPA-821-R-02-012.

2. Standard prepared dilution water must have hardness requirements to generally reflect the characteristics of the receiving water.

EPA NEW ENGLAND TEST CONDITIONS FOR THE FATHEAD MINNOW (PIMEPHALES PROMELAS) 48 HOUR ACUTE ${\sf TEST}^1$

1.	Test Type	Static, non-renewal
2.	Temperature (°C)	20 ± 1 ° C or 25 ± 1 °C
3.	Light quality	Ambient laboratory illumination
4.	Photoperiod	16 hr light, 8 hr dark
5.	Size of test vessels	250 mL minimum
6.	Volume of test solution	Minimum 200 mL/replicate
7.	Age of fish	1-14 days old and age within 24 hrs of each other
8.	No. of fish per chamber	10
9.	No. of replicate test vessels per treatment	4
10.	Total no. organisms per concentration	40
11.	Feeding regime	As per manual, lightly feed test age larvae using concentrated brine shrimp nauplii while holding prior to initiating test
12.	Aeration	None, unless dissolved oxygen (D.O.) concentration falls below 4.0 mg/L, at which time gentle single bubble aeration should be started at a rate of less than 100 bubbles/min. (Routine D.O. check is recommended.)
13.	dilution water ²	Receiving water, other surface water, synthetic water adjusted to the hardness and alkalinity of the receiving water (prepared using either Millipore Milli-Q ^R or equivalent deionized and reagent grade chemicals according to EPA acute toxicity test manual) or deionized water combined with mineral water to appropriate hardness.
14.	Dilution series	\geq 0.5, must bracket the permitted RWC

15. Number of dilutions

5 plus receiving water and laboratory water control and thiosulfate control, as necessary. An additional dilution at the permitted effluent concentration (% effluent) is required if it is not included in the dilution series.

16. Effect measured

17. Test acceptability

Mortality-no movement on gentle prodding 90% or greater survival of test organisms in

dilution water control solution

18. Sampling requirements For on-site tests, samples must be used within 24 hours of the time that they are removed from the sampling device. For offsite tests, samples are used within 36 hours

of collection.

19. Sample volume required Minimum 2 liters

Footnotes:

1. Adapted from EPA-821-R-02-012

2. Standard dilution water must have hardness requirements to generally reflect characteristics of the receiving water.

VI. CHEMICAL ANALYSIS

At the beginning of a static acute toxicity test, pH, conductivity, total residual chlorine, oxygen, hardness, alkalinity and temperature must be measured in the highest effluent concentration and the dilution water. Dissolved oxygen, pH and temperature are also measured at 24 and 48 hour intervals in all dilutions. The following chemical analyses shall be performed on the 100 percent effluent sample and the upstream water sample for each sampling event.

<u>Parameter</u>	Effluent	Receiving Water	ML (mg/l)
Hardness ¹	X	X	0.5
Total Residual Chlorine (TRC) ^{2, 3}	X		0.02
Alkalinity	X	X	2.0
рН	X	X	
Specific Conductance	X	X	
Total Solids	X		
Total Dissolved Solids	X		
Ammonia	X	X	0.1
Total Organic Carbon	X	X	0.5
Total Metals			
Cd	X	X	0.0005
Pb	X	X	0.0005
Cu	X	X	0.003
Zn	X	X	0.005
Ni	X	X	0.005
Al	X	X	0.02
Other as permit requires			

Other as permit requires

Notes:

- 1. Hardness may be determined by:
 - APHA <u>Standard Methods for the Examination of Water and Wastewater</u>, 21st Edition
 - Method 2340B (hardness by calculation)
 - Method 2340C (titration)
- 2. Total Residual Chlorine may be performed using any of the following methods provided the required minimum limit (ML) is met.
 - APHA <u>Standard Methods for the Examination of Water and Wastewater</u>, 21st Edition
 - Method 4500-CL E Low Level Amperometric Titration
 - Method 4500-CL G DPD Colorimetric Method
- 3. Required to be performed on the sample used for WET testing prior to its use for toxicity testing.

VII. TOXICITY TEST DATA ANALYSIS

LC50 Median Lethal Concentration (Determined at 48 Hours)

Methods of Estimation:

- Probit Method
- Spearman-Karber
- Trimmed Spearman-Karber
- Graphical

See the flow chart in Figure 6 on p. 73 of EPA-821-R-02-012 for appropriate method to use on a given data set.

No Observed Acute Effect Level (NOAEL)

See the flow chart in Figure 13 on p. 87 of EPA-821-R-02-012.

VIII. TOXICITY TEST REPORTING

A report of the results will include the following:

- Description of sample collection procedures, site description
- Names of individuals collecting and transporting samples, times and dates of sample collection and analysis on chain-of-custody
- General description of tests: age of test organisms, origin, dates and results of standard toxicant tests; light and temperature regime; other information on test conditions if different than procedures recommended. Reference toxicant test data should be included.
- All chemical/physical data generated. (Include minimum detection levels and minimum quantification levels.)
- Raw data and bench sheets.
- Provide a description of dechlorination procedures (as applicable).
- Any other observations or test conditions affecting test outcome.

ATTACHMENT B

FRESHWATER CHRONIC TOXICITY TEST PROCEDURE AND PROTOCOL USEPA Region 1

I. GENERAL REQUIREMENTS

The permittee shall be responsible for the conduct of acceptable chronic toxicity tests using three fresh samples collected during each test period. The following tests shall be performed as prescribed in Part 1 of the NPDES discharge permit in accordance with the appropriate test protocols described below. (Note: the permittee and testing laboratory should review the applicable permit to determine whether testing of one or both species is required).

- Daphnid (Ceriodaphnia dubia) Survival and Reproduction Test.
- Fathead Minnow (Pimephales promelas) Larval Growth and Survival Test.

Chronic toxicity data shall be reported as outlined in Section VIII.

II. METHODS

Methods to follow are those recommended by EPA in: Short Term Methods For Estimating The Chronic Toxicity of Effluents and Receiving Water to Freshwater Organisms, Fourth Edition. October 2002. United States Environmental Protection Agency. Office of Water, Washington, D.C., EPA 821-R-02-013. The methods are available on-line at http://www.epa.gov/waterscience/WET/. Exceptions and clarification are stated herein.

III. SAMPLE COLLECTION AND USE

A total of three fresh samples of effluent and receiving water are required for initiation and subsequent renewals of a freshwater, chronic, toxicity test. The receiving water control sample must be collected immediately upstream of the permitted discharge's zone of influence. Fresh samples are recommended for use on test days 1, 3, and 5. However, provided a total of three samples are used for testing over the test period, an alternate sampling schedule is acceptable. The acceptable holding times until initial use of a sample are 24 and 36 hours for onsite and off-site testing, respectively. A written waiver is required from the regulating authority for any hold time extension. All test samples collected may be used for 24, 48 and 72 hour renewals after initial use. All samples held for use beyond the day of sampling shall be refrigerated and maintained at a temperature range of 0-6° C.

All samples submitted for chemical and physical analyses will be analyzed according to Section VI of this protocol.

March 2013 Page 1 of 7

Sampling guidance dictates that, where appropriate, aliquots for the analysis required in this protocol shall be split from the samples, containerized and immediately preserved, or analyzed as per 40 CFR Part 136. EPA approved test methods require that samples collected for metals analyses be preserved immediately after collection. Testing for the presence of total residual chlorine (TRC) must be analyzed immediately or as soon as possible, for all effluent samples, prior to WET testing. TRC analysis may be performed on-site or by the toxicity testing laboratory and the samples must be dechlorinated, as necessary, using sodium thiosulfate prior to sample use for toxicity testing.

If any of the renewal samples are of sufficient potency to cause lethality to 50 percent or more of the test organisms in any of the test treatments for either species or, if the test fails to meet its permit limits, then chemical analysis for total metals (originally required for the initial sample only in Section VI) will be required on the renewal sample(s) as well.

IV. DILUTION WATER

Samples of receiving water must be collected from a location in the receiving water body immediately upstream of the permitted discharge's zone of influence at a reasonably accessible location. Avoid collection near areas of obvious road or agricultural runoff, storm sewers or other point source discharges and areas where stagnant conditions exist. EPA strongly urges that screening for toxicity be performed prior to the set up of a full, definitive toxicity test any time there is a question about the test dilution water's ability to achieve test acceptability criteria (TAC) as indicated in Section V of this protocol. The test dilution water control response will be used in the statistical analysis of the toxicity test data. All other control(s) required to be run in the test will be reported as specified in the Discharge Monitoring Report (DMR) Instructions, Attachment F, page 2,Test Results & Permit Limits.

The test dilution water must be used to determine whether the test met the applicable TAC. When receiving water is used for test dilution, an additional control made up of standard laboratory water (0% effluent) is required. This control will be used to verify the health of the test organisms and evaluate to what extent, if any, the receiving water itself is responsible for any toxic response observed.

If dechlorination of a sample by the toxicity testing laboratory is necessary a "sodium thiosulfate" control, representing the concentration of sodium thiosulfate used to adequately dechlorinate the sample prior to toxicity testing, must be included in the test.

If the use of an alternate dilution water (ADW) is authorized, in addition to the ADW test control, the testing laboratory must, for the purpose of monitoring the receiving water, also run a receiving water control.

If the receiving water diluent is found to be, or suspected to be toxic or unreliable an ADW of known quality with hardness similar to that of the receiving water may be substituted. Substitution is species specific meaning that the decision to use ADW is made for each species and is based on the toxic response of that particular species. Substitution to an ADW is authorized in two cases. The first is the case where repeating a test due to toxicity in the site dilution water requires an **immediate decision** for ADW use be made by the permittee and toxicity testing laboratory. The second is in the case where two of the most recent documented incidents of unacceptable site dilution water toxicity requires ADW use in future WET testing.

March 2013 Page 2 of 7

For the second case, written notification from the permittee requesting ADW use **and** written authorization from the permit issuing agency(s) is required **prior to** switching to a long-term use of ADW for the duration of the permit.

Written requests for use of ADW must be mailed with supporting documentation to the following addresses:

Director
Water Division
U.S. Environmental Protection Agency, Region 1
Five Post Office Square, Suite 100
Mail Code 06-5
Boston, MA 02109-3912

and

Manager Water Technical Unit (SEW) U.S. Environmental Protection Agency Five Post Office Square, Suite 100 Mail Code OES04-4 Boston, MA 02109-3912

Note: USEPA Region 1 retains the right to modify any part of the alternate dilution water policy stated in this protocol at any time. Any changes to this policy will be documented in the annual DMR posting.

See the most current annual DMR instructions which can be found on the EPA Region 1 website at http://www.epa.gov/region1/enforcementandassistance/dmr.html for further important details on alternate dilution water substitution requests.

V. TEST CONDITIONS AND TEST ACCEPTABILITY CRITERIA

Method specific test conditions and TAC are to be followed and adhered to as specified in the method guidance document, EPA 821-R-02-013. If a test does not meet TAC the test must be repeated with fresh samples within 30 days of the initial test completion date.

V.1. Use of Reference Toxicity Testing

Reference toxicity test results and applicable control charts must be included in the toxicity testing report.

If reference toxicity test results fall outside the control limits established by the laboratory for a specific test endpoint, a reason or reasons for this excursion must be evaluated, correction made and reference toxicity tests rerun as necessary.

If a test endpoint value exceeds the control limits at a frequency of more than one out of twenty then causes for the reference toxicity test failure must be examined and if problems are identified corrective action taken. The reference toxicity test must be repeated during the same month in which the exceedance occurred.

March 2013 Page 3 of 7

If two consecutive reference toxicity tests fall outside control limits, the possible cause(s) for the exceedance must be examined, corrective actions taken and a repeat of the reference toxicity test must take place immediately. Actions taken to resolve the problem must be reported.

V.1.a. Use of Concurrent Reference Toxicity Testing

In the case where concurrent reference toxicity testing is required due to a low frequency of testing with a particular method, if the reference toxicity test results fall <u>slightly</u> outside of laboratory established control limits, but the primary test met the TAC, the results of the primary test will be considered acceptable. However, if the results of the concurrent test fall <u>well</u> outside the established **upper** control limits i.e. ≥ 3 standard deviations for IC25 values and \geq two concentration intervals for NOECs, and even though the primary test meets TAC, the primary test will be considered unacceptable and <u>must</u> be repeated.

- V.2. For the *C. dubia* test, the determination of TAC and formal statistical analyses must be performed using <u>only the first three broods produced</u>.
- V.3. Test treatments must include 5 effluent concentrations and a dilution water control. An additional test treatment, at the permitted effluent concentration (% effluent), is required if it is not included in the dilution series.

VI. CHEMICAL ANALYSIS

As part of each toxicity test's daily renewal procedure, pH, specific conductance, dissolved oxygen (DO) and temperature must be measured at the beginning and end of each 24-hour period in each test treatment and the control(s).

The additional analysis that must be performed under this protocol is as specified and noted in the table below.

<u>Parameter</u>	Effluent	Receiving	ML (mg/l)
		Water	
Hardness ^{1, 4}	X	X	0.5
Total Residual Chlorine (TRC) ^{2, 3, 4}	X		0.02
Alkalinity ⁴	X	X	2.0
pH^4	X	X	
Specific Conductance ⁴	X	X	
Total Solids ⁶	X		
Total Dissolved Solids ⁶	X		
Ammonia ⁴	X	X	0.1
Total Organic Carbon ⁶	X	X	0.5
Total Metals ⁵			
Cd	X	X	0.0005
Pb	X	X	0.0005
Cu	X	X	0.003
Zn	X	X	0.005
Ni	X	X	0.005
Al	X	X	0.02
041 :4 :			

Other as permit requires

Notes:

1. Hardness may be determined by:

March 2013 Page 4 of 7

- APHA Standard Methods for the Examination of Water and Wastewater, 21st Edition
 - -Method 2340B (hardness by calculation)
 - -Method 2340C (titration)
- 2. Total Residual Chlorine may be performed using any of the following methods provided the required minimum limit (ML) is met.
 - APHA Standard Methods for the Examination of Water and Wastewater, 21st Edition
 - -Method 4500-CL E Low Level Amperometric Titration
 - -Method 4500-CL G DPD Colorimetric Method
 - USEPA 1983. Manual of Methods Analysis of Water and Wastes
 - -Method 330.5
- 3. Required to be performed on the sample used for WET testing prior to its use for toxicity testing
- 4. Analysis is to be performed on samples and/or receiving water, as designated in the table above, from all three sampling events.
- 5. Analysis is to be performed on the initial sample(s) only unless the situation arises as stated in Section III, paragraph 4
- 6. Analysis to be performed on initial samples only

VII. TOXICITY TEST DATA ANALYSIS AND REVIEW

A. Test Review

1. Concentration / Response Relationship

A concentration/response relationship evaluation is required for test endpoint determinations from both Hypothesis Testing <u>and</u> Point Estimate techniques. The test report is to include documentation of this evaluation in support of the endpoint values reported. The doseresponse review must be performed as required in Section 10.2.6 of EPA-821-R-02-013. Guidance for this review can be found at

http://water.epa.gov/scitech/methods/cwa/
. In most cases, the review will result in one of the following three conclusions: (1) Results are reliable and reportable; (2) Results are anomalous and require explanation; or (3) Results are inconclusive and a retest with fresh samples is required.

2. Test Variability (Test Sensitivity)

This review step is separate from the determination of whether a test meets or does not meet TAC. Within test variability is to be examined for the purpose of evaluating test sensitivity. This evaluation is to be performed for the sub-lethal hypothesis testing endpoints reproduction and growth as required by the permit. The test report is to include documentation of this evaluation to support that the endpoint values reported resulted from a toxicity test of adequate sensitivity. This evaluation must be performed as required in Section 10.2.8 of EPA-821-R-02-013.

To determine the adequacy of test sensitivity, USEPA requires the calculation of test percent minimum significant difference (PMSD) values. In cases where NOEC determinations are made based on a non-parametric technique, calculation of a test PMSD value, for the sole purpose of assessing test sensitivity, shall be calculated using a comparable parametric statistical analysis technique. The calculated test PMSD is then compared to the upper and lower PMSD bounds shown for freshwater tests in Section 10.2.8.3, p. 52, Table 6 of EPA-821-R-02-013. The comparison will yield one of the following determinations.

March 2013 Page 5 of 7

- The test PMSD exceeds the PMSD upper bound test variability criterion in Table 6, the test results are considered highly variable and the test may not be sensitive enough to determine the presence of toxicity at the permit limit concentration (PLC). If the test results indicate that the discharge is not toxic at the PLC, then the test is considered insufficiently sensitive and must be repeated within 30 days of the initial test completion using fresh samples. If the test results indicate that the discharge is toxic at the PLC, the test is considered acceptable and does not have to be repeated.
- The test PMSD falls below the PMSD lower bound test variability criterion in Table 6, the test is determined to be very sensitive. In order to determine which treatment(s) are statistically significant and which are not, for the purpose of reporting a NOEC, the relative percent difference (RPD) between the control and each treatment must be calculated and compared to the lower PMSD boundary. See *Understanding and Accounting for Method Variability in Whole Effluent Toxicity Applications Under the NPDES Program*, EPA 833-R-00-003, June 2002, Section 6.4.2. The following link: Understanding and Accounting for Method Variability in Whole Effluent Toxicity Applications Under the NPDES Program can be used to locate the USEPA website containing this document. If the RPD for a treatment falls below the PMSD lower bound, the difference is considered statistically insignificant. If the RPD for a treatment is greater that the PMSD lower bound, then the treatment is considered statistically significant.
- The test PMSD falls within the PMSD upper and lower bounds in Table 6, the sub-lethal test endpoint values shall be reported as is.

B. Statistical Analysis

1. General - Recommended Statistical Analysis Method

Refer to general data analysis flowchart, EPA 821-R-02-013, page 43

For discussion on Hypothesis Testing, refer to EPA 821-R-02-013, Section 9.6

For discussion on Point Estimation Techniques, refer to EPA 821-R-02-013, Section 9.7

2. Pimephales promelas

Refer to survival hypothesis testing analysis flowchart, EPA 821-R-02-013, page 79

Refer to survival point estimate techniques flowchart, EPA 821-R-02-013, page 80

Refer to growth data statistical analysis flowchart, EPA 821-R-02-013, page 92

3. Ceriodaphnia dubia

Refer to survival data testing flowchart, EPA 821-R-02-013, page 168

Refer to reproduction data testing flowchart, EPA 821-R-02-013, page 173

March 2013 Page 6 of 7

VIII. TOXICITY TEST REPORTING

A report of results must include the following:

- Test summary sheets (2007 DMR Attachment F) which includes:
 - o Facility name
 - o NPDES permit number
 - Outfall number
 - o Sample type
 - o Sampling method
 - o Effluent TRC concentration
 - Dilution water used
 - o Receiving water name and sampling location
 - o Test type and species
 - Test start date
 - o Effluent concentrations tested (%) and permit limit concentration
 - o Applicable reference toxicity test date and whether acceptable or not
 - o Age, age range and source of test organisms used for testing
 - o Results of TAC review for all applicable controls
 - o Test sensitivity evaluation results (test PMSD for growth and reproduction)
 - o Permit limit and toxicity test results
 - o Summary of test sensitivity and concentration response evaluation

In addition to the summary sheets the report must include:

- A brief description of sample collection procedures
- Chain of custody documentation including names of individuals collecting samples, times and dates of sample collection, sample locations, requested analysis and lab receipt with time and date received, lab receipt personnel and condition of samples upon receipt at the lab(s)
- Reference toxicity test control charts
- All sample chemical/physical data generated, including minimum limits (MLs) and analytical methods used
- All toxicity test raw data including daily ambient test conditions, toxicity test chemistry, sample dechlorination details as necessary, bench sheets and statistical analysis
- A discussion of any deviations from test conditions
- Any further discussion of reported test results, statistical analysis and concentrationresponse relationship and test sensitivity review per species per endpoint

March 2013 Page 7 of 7

NPDES PART II STANDARD CONDITIONS (April 26, 2018)¹

TABLE OF CONTENTS

A.	GENER	AL CONDITIONS	Page
	1.	Duty to Comply	2
	2.	Permit Actions	3
	3.	Duty to Provide Information	4
		Oil and Hazardous Substance Liability	4
	5.	Property Rights	4
	6.		4
		Duty to Reapply	4
	8.	State Authorities	4
	9.	Other laws	5
В.	OPERA'	TION AND MAINTENANCE OF POLLUTION CONTROLS	
	1.	Proper Operation and Maintenance	5
	2.	Need to Halt or Reduce Not a Defense	5
	3.	Duty to Mitigate	5
	4.	<u>Bypass</u>	5
	5.	<u>Upset</u>	6
C.	MONIT	ORING AND RECORDS	
	1.	Monitoring and Records	7
	2.	Inspection and Entry	8
D.	REPOR'	TING REQUIREMENTS	
	1.	Reporting Requirements	8
		a. Planned changes	8
		b. Anticipated noncompliance	8
		c. Transfers	9
		d. Monitoring reports	9
		e. Twenty-four hour reporting	9
		f. Compliance schedules	10
		g. Other noncompliance	10
		h. Other information	10
		i. Identification of the initial recipient for NPDES electronic reporting of	lata 11
	2.	Signatory Requirement	11
	3.	Availability of Reports	11
E.	DEFINI	ΓΙΟΝS AND ABBREVIATIONS	
	1.	General Definitions	11
	2.	Commonly Used Abbreviations	20

¹ Updated July 17, 2018 to fix typographical errors.

NPDES PART II STANDARD CONDITIONS (April 26, 2018)

A. GENERAL REQUIREMENTS

1. Duty to Comply

The Permittee must comply with all conditions of this permit. Any permit noncompliance constitutes a violation of the Clean Water Act (CWA or Act) and is grounds for enforcement action; for permit termination, revocation and reissuance, or modification; or denial of a permit renewal application.

- a. The Permittee shall comply with effluent standards or prohibitions established under Section 307(a) of the Clean Water Act for toxic pollutants and with standards for sewage sludge use or disposal established under Section 405(d) of the CWA within the time provided in the regulations that establish these standards or prohibitions, or standards for sewage sludge use or disposal, even if the permit has not yet been modified to incorporate the requirement.
- b. Penalties for Violations of Permit Conditions: The Director will adjust the civil and administrative penalties listed below in accordance with the Civil Monetary Penalty Inflation Adjustment Rule (83 Fed. Reg. 1190-1194 (January 10, 2018) and the 2015 amendments to the Federal Civil Penalties Inflation Adjustment Act of 1990, 28 U.S.C. § 2461 note. See Pub. L.114-74, Section 701 (Nov. 2, 2015)). These requirements help ensure that EPA penalties keep pace with inflation. Under the above-cited 2015 amendments to inflationary adjustment law, EPA must review its statutory civil penalties each year and adjust them as necessary.

(1) Criminal Penalties

- (a) Negligent Violations. The CWA provides that any person who negligently violates permit conditions implementing Sections 301, 302, 306, 307, 308, 318, or 405 of the Act is subject to criminal penalties of not less than \$2,500 nor more than \$25,000 per day of violation, or imprisonment of not more than 1 year, or both. In the case of a second or subsequent conviction for a negligent violation, a person shall be subject to criminal penalties of not more than \$50,000 per day of violation or by imprisonment of not more than 2 years, or both.
- (b) *Knowing Violations*. The CWA provides that any person who knowingly violates permit conditions implementing Sections 301, 302, 306, 307, 308, 318, or 405 of the Act is subject to a fine of not less than \$5,000 nor more than \$50,000 per day of violation, or by imprisonment for not more than 3 years, or both. In the case of a second or subsequent conviction for a knowing violation, a person shall be subject to criminal penalties of not more than \$100,000 per day of violation, or imprisonment of not more than 6 years, or both.
- (c) *Knowing Endangerment*. The CWA provides that any person who knowingly violates permit conditions implementing Sections 301, 302, 303, 306, 307, 308, 318, or 405 of the Act and who knows at that time that he or she is placing another person in imminent danger of death or serious bodily injury shall upon conviction be subject to a fine of not more than \$250,000 or by imprisonment of not more than 15 years, or both. In the case of a second or subsequent conviction for a knowing

(April 26, 2018)

endangerment violation, a person shall be subject to a fine of not more than \$500,000 or by imprisonment of not more than 30 years, or both. An organization, as defined in Section 309(c)(3)(B)(iii) of the Act, shall, upon conviction of violating the imminent danger provision, be subject to a fine of not more than \$1,000,000 and can be fined up to \$2,000,000 for second or subsequent convictions.

- (d) False Statement. The CWA provides that any person who falsifies, tampers with, or knowingly renders inaccurate any monitoring device or method required to be maintained under this permit shall, upon conviction, be punished by a fine of not more than \$10,000, or by imprisonment for not more than 2 years, or both. If a conviction of a person is for a violation committed after a first conviction of such person under this paragraph, punishment is a fine of not more than \$20,000 per day of violation, or by imprisonment of not more than 4 years, or both. The Act further provides that any person who knowingly makes any false statement, representation, or certification in any record or other document submitted or required to be maintained under this permit, including monitoring reports or reports of compliance or noncompliance shall, upon conviction, be punished by a fine of not more than \$10,000 per violation, or by imprisonment for not more than 6 months per violation, or by both.
- (2) Civil Penalties. The CWA provides that any person who violates a permit condition implementing Sections 301, 302, 306, 307, 308, 318, or 405 of the Act is subject to a civil penalty not to exceed the maximum amounts authorized by Section 309(d) of the Act, the 2015 amendments to the Federal Civil Penalties Inflation Adjustment Act of 1990, 28 U.S.C. § 2461 note, and 40 C.F.R. Part 19. See Pub. L.114-74, Section 701 (Nov. 2, 2015); 83 Fed. Reg. 1190 (January 10, 2018).
- (3) Administrative Penalties. The CWA provides that any person who violates a permit condition implementing Sections 301, 302, 306, 307, 308, 318, or 405 of the Act is subject to an administrative penalty as follows:
 - (a) Class I Penalty. Not to exceed the maximum amounts authorized by Section 309(g)(2)(A) of the Act, the 2015 amendments to the Federal Civil Penalties Inflation Adjustment Act of 1990, 28 U.S.C. § 2461 note, and 40 C.F.R. Part 19. See Pub. L.114-74, Section 701 (Nov. 2, 2015); 83 Fed. Reg. 1190 (January 10, 2018).
 - (b) Class II Penalty. Not to exceed the maximum amounts authorized by Section 309(g)(2)(B) of the Act the 2015 amendments to the Federal Civil Penalties Inflation Adjustment Act of 1990, 28 U.S.C. § 2461 note, and 40 C.F.R. Part 19. See Pub. L.114-74, Section 701 (Nov. 2, 2015); 83 Fed. Reg. 1190 (January 10, 2018).

2. Permit Actions

This permit may be modified, revoked and reissued, or terminated for cause. The filing of a request by the Permittee for a permit modification, revocation and reissuance, or termination, or a notification of planned changes or anticipated noncompliance does not stay any permit

NPDES PART II STANDARD CONDITIONS (April 26, 2018)

condition.

3. Duty to Provide Information

The Permittee shall furnish to the Director, within a reasonable time, any information which the Director may request to determine whether cause exists for modifying, revoking and reissuing, or terminating this permit, or to determine compliance with this permit. The Permittee shall also furnish to the Director, upon request, copies of records required to be kept by this permit.

4. Oil and Hazardous Substance Liability

Nothing in this permit shall be construed to preclude the institution of any legal action or relieve the Permittee from responsibilities, liabilities or penalties to which the Permittee is or may be subject under Section 311 of the CWA, or Section 106 of the Comprehensive Environmental Response, Compensation and Liability Act of 1980 (CERCLA).

5. Property Rights

This permit does not convey any property rights of any sort, or any exclusive privilege.

6. Confidentiality of Information

- a. In accordance with 40 C.F.R. Part 2, any information submitted to EPA pursuant to these regulations may be claimed as confidential by the submitter. Any such claim must be asserted at the time of submission in the manner prescribed on the application form or instructions or, in the case of other submissions, by stamping the words "confidential business information" on each page containing such information. If no claim is made at the time of submission, EPA may make the information available to the public without further notice. If a claim is asserted, the information will be treated in accordance with the procedures in 40 C.F.R. Part 2 (Public Information).
- b. Claims of confidentiality for the following information will be denied:
 - (1) The name and address of any permit applicant or Permittee;
 - (2) Permit applications, permits, and effluent data.
- c. Information required by NPDES application forms provided by the Director under 40 C.F.R. § 122.21 may not be claimed confidential. This includes information submitted on the forms themselves and any attachments used to supply information required by the forms.

7. Duty to Reapply

If the Permittee wishes to continue an activity regulated by this permit after the expiration date of this permit, the Permittee must apply for and obtain a new permit. The Permittee shall submit a new application at least 180 days before the expiration date of the existing permit, unless permission for a later date has been granted by the Director. (The Director shall not grant permission for applications to be submitted later than the expiration date of the existing permit.)

8. State Authorities

Nothing in Parts 122, 123, or 124 precludes more stringent State regulation of any activity

(April 26, 2018)

covered by the regulations in 40 C.F.R. Parts 122, 123, and 124, whether or not under an approved State program.

9. Other Laws

The issuance of a permit does not authorize any injury to persons or property or invasion of other private rights, or any infringement of State or local law or regulations.

B. OPERATION AND MAINTENANCE OF POLLUTION CONTROLS

1. Proper Operation and Maintenance

The Permittee shall at all times properly operate and maintain all facilities and systems of treatment and control (and related appurtenances) which are installed or used by the Permittee to achieve compliance with the conditions of this permit. Proper operation and maintenance also includes adequate laboratory controls and appropriate quality assurance procedures. This provision requires the operation of back-up or auxiliary facilities or similar systems which are installed by a Permittee only when the operation is necessary to achieve compliance with the conditions of the permit.

2. Need to Halt or Reduce Not a Defense

It shall not be a defense for a Permittee in an enforcement action that it would have been necessary to halt or reduce the permitted activity in order to maintain compliance with the conditions of this permit.

3. Duty to Mitigate

The Permittee shall take all reasonable steps to minimize or prevent any discharge or sludge use or disposal in violation of this permit which has a reasonable likelihood of adversely affecting human health or the environment.

4. Bypass

a. Definitions

- (1) *Bypass* means the intentional diversion of waste streams from any portion of a treatment facility.
- (2) Severe property damage means substantial physical damage to property, damage to the treatment facilities which causes them to become inoperable, or substantial and permanent loss of natural resources which can reasonably be expected to occur in the absence of a bypass. Severe property damage does not mean economic loss caused by delays in production.
- b. *Bypass not exceeding limitations*. The Permittee may allow any bypass to occur which does not cause effluent limitations to be exceeded, but only if it also is for essential maintenance to assure efficient operation. These bypasses are not subject to the provisions of paragraphs (c) and (d) of this Section.

c. Notice

(April 26, 2018)

- (1) Anticipated bypass. If the Permittee knows in advance of the need for a bypass, it shall submit prior notice, if possible at least ten days before the date of the bypass. As of December 21, 2020 all notices submitted in compliance with this Section must be submitted electronically by the Permittee to the Director or initial recipient, as defined in 40 C.F.R. § 127.2(b), in compliance with this Section and 40 C.F.R. Part 3 (including, in all cases, Subpart D to Part 3), § 122.22, and 40 C.F.R. Part 127. Part 127 is not intended to undo existing requirements for electronic reporting. Prior to this date, and independent of Part 127, Permittees may be required to report electronically if specified by a particular permit or if required to do so by state law.
- (2) Unanticipated bypass. The Permittee shall submit notice of an unanticipated bypass as required in paragraph D.1.e. of this part (24-hour notice). As of December 21, 2020 all notices submitted in compliance with this Section must be submitted electronically by the Permittee to the Director or initial recipient, as defined in 40 C.F.R. § 127.2(b), in compliance with this Section and 40 C.F.R. Part 3 (including, in all cases, Subpart D to Part 3), § 122.22, and 40 C.F.R. Part 127. Part 127 is not intended to undo existing requirements for electronic reporting. Prior to this date, and independent of Part 127, Permittees may be required to report electronically if specified by a particular permit or required to do so by law.

d. Prohibition of bypass.

- (1) Bypass is prohibited, and the Director may take enforcement action against a Permittee for bypass, unless:
 - (a) Bypass was unavoidable to prevent loss of life, personal injury, or severe property damage;
 - (b) There were no feasible alternatives to the bypass, such as the use of auxiliary treatment facilities, retention of untreated wastes, or maintenance during normal periods of equipment downtime. This condition is not satisfied if adequate back-up equipment should have been installed in the exercise of reasonable engineering judgment to prevent a bypass which occurred during normal periods of equipment downtime or preventative maintenance; and
 - (c) The Permittee submitted notices as required under paragraph 4.c of this Section.
- (2) The Director may approve an anticipated bypass, after considering its adverse effects, if the Director determines that it will meet the three conditions listed above in paragraph 4.d of this Section.

5. Upset

a. Definition. Upset means an exceptional incident in which there is an unintentional and temporary noncompliance with technology based permit effluent limitations because of factors beyond the reasonable control of the Permittee. An upset does not include noncompliance to the extent caused by operational error, improperly designed treatment facilities, inadequate treatment facilities, lack of preventive maintenance, or careless or

NPDES PART II STANDARD CONDITIONS (April 26, 2018)

improper operation.

- b. *Effect of an upset*. An upset constitutes an affirmative defense to an action brought for noncompliance with such technology based permit effluent limitations if the requirements of paragraph B.5.c. of this Section are met. No determination made during administrative review of claims that noncompliance was caused by upset, and before an action for noncompliance, is final administrative action subject to judicial review.
- c. *Conditions necessary for a demonstration of upset*. A Permittee who wishes to establish the affirmative defense of upset shall demonstrate, through properly signed, contemporaneous operating logs, or other relevant evidence that:
 - (1) An upset occurred and that the Permittee can identify the cause(s) of the upset;
 - (2) The permitted facility was at the time being properly operated; and
 - (3) The Permittee submitted notice of the upset as required in paragraph D.1.e.2.b. (24-hour notice).
 - (4) The Permittee complied with any remedial measures required under B.3. above.
- d. *Burden of proof.* In any enforcement proceeding the Permittee seeking to establish the occurrence of an upset has the burden of proof.

C. MONITORING REQUIREMENTS

1. Monitoring and Records

- a. Samples and measurements taken for the purpose of monitoring shall be representative of the monitored activity.
- b. Except for records of monitoring information required by this permit related to the Permittee's sewage sludge use and disposal activities, which shall be retained for a period of at least 5 years (or longer as required by 40 C.F.R. § 503), the Permittee shall retain records of all monitoring information, including all calibration and maintenance records and all original strip chart recordings for continuous monitoring instrumentation, copies of all reports required by this permit, and records of all data used to complete the application for this permit, for a period of at least 3 years from the date of the sample, measurement, report or application. This period may be extended by request of the Director at any time.
- c. Records of monitoring information shall include:
 - (1) The date, exact place, and time of sampling or measurements;
 - (2) The individual(s) who performed the sampling or measurements;
 - (3) The date(s) analyses were performed;
 - (4) The individual(s) who performed the analyses;
 - (5) The analytical techniques or methods used; and
 - (6) The results of such analyses.
- d. Monitoring must be conducted according to test procedures approved under 40 C.F.R. § 136 unless another method is required under 40 C.F.R. Subchapters N or O.
- e. The Clean Water Act provides that any person who falsifies, tampers with, or

(April 26, 2018)

knowingly renders inaccurate any monitoring device or method required to be maintained under this permit shall, upon conviction, be punished by a fine of not more than \$10,000, or by imprisonment for not more than 2 years, or both. If a conviction of a person is for a violation committed after a first conviction of such person under this paragraph, punishment is a fine of not more than \$20,000 per day of violation, or by imprisonment of not more than 4 years, or both.

2. Inspection and Entry

The Permittee shall allow the Director, or an authorized representative (including an authorized contractor acting as a representative of the Administrator), upon presentation of credentials and other documents as may be required by law, to:

- a. Enter upon the Permittee's premises where a regulated facility or activity is located or conducted, or where records must be kept under the conditions of this permit;
- b. Have access to and copy, at reasonable times, any records that must be kept under the conditions of this permit;
- c. Inspect at reasonable times any facilities, equipment (including monitoring and control equipment), practices, or operations regulated or required under this permit; and
- d. Sample or monitor at reasonable times, for the purposes of assuring permit compliance or as otherwise authorized by the Clean Water Act, any substances or parameters at any location.

D. REPORTING REQUIREMENTS

1. Reporting Requirements

- a. *Planned Changes*. The Permittee shall give notice to the Director as soon as possible of any planned physical alterations or additions to the permitted facility. Notice is required only when:
 - (1) The alteration or addition to a permitted facility may meet one of the criteria for determining whether a facility is a new source in 40 C.F.R. § 122.29(b); or
 - (2) The alteration or addition could significantly change the nature or increase the quantity of pollutants discharged. This notification applies to pollutants which are subject neither to effluent limitations in the permit, nor to notification requirements at 40 C.F.R. § 122.42(a)(1).
 - (3) The alteration or addition results in a significant change in the Permittee's sludge use or disposal practices, and such alteration, addition, or change may justify the application of permit conditions that are different from or absent in the existing permit, including notification of additional use or disposal sites not reported during the permit application process or not reported pursuant to an approved land application plan.
- b. Anticipated noncompliance. The Permittee shall give advance notice to the Director of any planned changes in the permitted facility or activity which may result in noncompliance with permit requirements.

NPDES PART II STANDARD CONDITIONS (April 26, 2018)

- c. *Transfers*. This permit is not transferable to any person except after notice to the Director. The Director may require modification or revocation and reissuance of the permit to change the name of the Permittee and incorporate such other requirements as may be necessary under the Clean Water Act. *See* 40 C.F.R. § 122.61; in some cases, modification or revocation and reissuance is mandatory.
- d. *Monitoring reports*. Monitoring results shall be reported at the intervals specified elsewhere in this permit.
 - (1) Monitoring results must be reported on a Discharge Monitoring Report (DMR) or forms provided or specified by the Director for reporting results of monitoring of sludge use or disposal practices. As of December 21, 2016 all reports and forms submitted in compliance with this Section must be submitted electronically by the Permittee to the Director or initial recipient, as defined in 40 C.F.R. § 127.2(b), in compliance with this Section and 40 C.F.R. Part 3 (including, in all cases, Subpart D to Part 3), § 122.22, and 40 C.F.R. Part 127. Part 127 is not intended to undo existing requirements for electronic reporting. Prior to this date, and independent of Part 127, Permittees may be required to report electronically if specified by a particular permit or if required to do so by State law.
 - (2) If the Permittee monitors any pollutant more frequently than required by the permit using test procedures approved under 40 C.F.R. § 136, or another method required for an industry-specific waste stream under 40 C.F.R. Subchapters N or O, the results of such monitoring shall be included in the calculation and reporting of the data submitted in the DMR or sludge reporting form specified by the Director.
 - (3) Calculations for all limitations which require averaging or measurements shall utilize an arithmetic mean unless otherwise specified by the Director in the permit.
- e. Twenty-four hour reporting.
 - (1) The Permittee shall report any noncompliance which may endanger health or the environment. Any information shall be provided orally within 24 hours from the time the Permittee becomes aware of the circumstances. A written report shall also be provided within 5 days of the time the Permittee becomes aware of the circumstances. The written report shall contain a description of the noncompliance and its cause; the period of noncompliance, including exact dates and times, and if the noncompliance has not been corrected, the anticipated time it is expected to continue; and steps taken or planned to reduce, eliminate, and prevent reoccurrence of the noncompliance. For noncompliance events related to combined sewer overflows, sanitary sewer overflows, or bypass events, these reports must include the data described above (with the exception of time of discovery) as well as the type of event (combined sewer overflows, sanitary sewer overflows, or bypass events), type of sewer overflow structure (e.g., manhole, combined sewer overflow outfall), discharge volumes untreated by the treatment works treating domestic sewage, types of human health and environmental impacts of the sewer overflow event, and whether the noncompliance was related to wet weather. As of December 21, 2020 all

(April 26, 2018)

reports related to combined sewer overflows, sanitary sewer overflows, or bypass events submitted in compliance with this section must be submitted electronically by the Permittee to the Director or initial recipient, as defined in 40 C.F.R. § 127.2(b), in compliance with this Section and 40 C.F.R. Part 3 (including, in all cases Subpart D to Part 3), § 122.22, and 40 C.F.R. Part 127. Part 127 is not intended to undo existing requirements for electronic reporting. Prior to this date, and independent of Part 127, Permittees may be required to electronically submit reports related to combined sewer overflows, sanitary sewer overflows, or bypass events under this section by a particular permit or if required to do so by state law. The Director may also require Permittees to electronically submit reports not related to combined sewer overflows, sanitary sewer overflows, or bypass events under this section.

- (2) The following shall be included as information which must be reported within 24 hours under this paragraph.
 - (a) Any unanticipated bypass which exceeds any effluent limitation in the permit. *See* 40 C.F.R. § 122.41(g).
 - (b) Any upset which exceeds any effluent limitation in the permit.
 - (c) Violation of a maximum daily discharge limitation for any of the pollutants listed by the Director in the permit to be reported within 24 hours. *See* 40 C.F.R. § 122.44(g).
- (3) The Director may waive the written report on a case-by-case basis for reports under paragraph D.1.e. of this Section if the oral report has been received within 24 hours.
- f. *Compliance Schedules*. Reports of compliance or noncompliance with, or any progress reports on, interim and final requirements contained in any compliance schedule of this permit shall be submitted no later than 14 days following each schedule date.
- g. Other noncompliance. The Permittee shall report all instances of noncompliance not reported under paragraphs D.1.d., D.1.e., and D.1.f. of this Section, at the time monitoring reports are submitted. The reports shall contain the information listed in paragraph D.1.e. of this Section. For noncompliance events related to combined sewer overflows, sanitary sewer overflows, or bypass events, these reports shall contain the information described in paragraph D.1.e. and the applicable required data in Appendix A to 40 C.F.R. Part 127. As of December 21, 2020 all reports related to combined sewer overflows, sanitary sewer overflows, or bypass events submitted in compliance with this section must be submitted electronically by the Permittee to the Director or initial recipient, as defined in 40 C.F.R. § 127.2(b), in compliance with this Section and 40 C.F.R. Part 3 (including, in all cases, Subpart D to Part 3), §122.22, and 40 C.F.R. Part 127. Part 127 is not intended to undo existing requirements for electronic reporting. Prior to this date, and independent of Part 127, Permittees may be required to electronically submit reports related to combined sewer overflows, sanitary sewer overflows, or bypass events under this section by a particular permit or if required to do so by state law. The Director may also require Permittees to electronically submit reports not related to combined sewer overflows, sanitary sewer overflows, or bypass events under this Section.
- h. Other information. Where the Permittee becomes aware that it failed to submit any

(April 26, 2018)

relevant facts in a permit application, or submitted incorrect information in a permit application or in any report to the Director, it shall promptly submit such facts or information.

i. *Identification of the initial recipient for NPDES electronic reporting data*. The owner, operator, or the duly authorized representative of an NPDES-regulated entity is required to electronically submit the required NPDES information (as specified in Appendix A to 40 C.F.R. Part 127) to the appropriate initial recipient, as determined by EPA, and as defined in 40 C.F.R. § 127.2(b). EPA will identify and publish the list of initial recipients on its Web site and in the FEDERAL REGISTER, by state and by NPDES data group (see 40 C.F.R. § 127.2(c) of this Chapter). EPA will update and maintain this listing.

2. Signatory Requirement

- a. All applications, reports, or information submitted to the Director shall be signed and certified. *See* 40 C.F.R. §122.22.
- b. The CWA provides that any person who knowingly makes any false statement, representation, or certification in any record or other document submitted or required to be maintained under this permit, including monitoring reports or reports of compliance or non-compliance shall, upon conviction, be punished by a fine of not more than \$10,000 per violation, or by imprisonment for not more than 6 months per violation, or by both.

3. Availability of Reports.

Except for data determined to be confidential under paragraph A.6. above, all reports prepared in accordance with the terms of this permit shall be available for public inspection at the offices of the State water pollution control agency and the Director. As required by the CWA, effluent data shall not be considered confidential. Knowingly making any false statements on any such report may result in the imposition of criminal penalties as provided for in Section 309 of the CWA.

E. DEFINITIONS AND ABBREVIATIONS

1. General Definitions

For more definitions related to sludge use and disposal requirements, see EPA Region 1's NPDES Permit Sludge Compliance Guidance document (4 November 1999, modified to add regulatory definitions, April 2018).

Administrator means the Administrator of the United States Environmental Protection Agency, or an authorized representative.

Applicable standards and limitations means all, State, interstate, and federal standards and limitations to which a "discharge," a "sewage sludge use or disposal practice," or a related activity is subject under the CWA, including "effluent limitations," water quality standards, standards of performance, toxic effluent standards or prohibitions, "best management practices," pretreatment standards, and "standards for sewage sludge use or disposal" under Sections 301, 302, 303, 304, 306, 307, 308, 403 and 405 of the CWA.

Application means the EPA standard national forms for applying for a permit, including any additions, revisions, or modifications to the forms; or forms approved by EPA for use in

(April 26, 2018)

"approved States," including any approved modifications or revisions.

Approved program or approved State means a State or interstate program which has been approved or authorized by EPA under Part 123.

Average monthly discharge limitation means the highest allowable average of "daily discharges" over a calendar month, calculated as the sum of all "daily discharges" measured during a calendar month divided by the number of "daily discharges" measured during that month.

Average weekly discharge limitation means the highest allowable average of "daily discharges" over a calendar week, calculated as the sum of all "daily discharges" measured during a calendar week divided by the number of "daily discharges" measured during that week.

Best Management Practices ("BMPs") means schedules of activities, prohibitions of practices, maintenance procedures, and other management practices to prevent or reduce the pollution of "waters of the United States." BMPs also include treatment requirements, operating procedures, and practices to control plant site runoff, spillage or leaks, sludge or waste disposal, or drainage from raw material storage.

Bypass see B.4.a.1 above.

C-NOEC or "Chronic (Long-term Exposure Test) – No Observed Effect Concentration" means the highest tested concentration of an effluent or a toxicant at which no adverse effects are observed on the aquatic test organisms at a specified time of observation.

Class I sludge management facility is any publicly owned treatment works (POTW), as defined in 40 C.F.R. § 501.2, required to have an approved pretreatment program under 40 C.F.R. § 403.8 (a) (including any POTW located in a State that has elected to assume local program responsibilities pursuant to 40 C.F.R. § 403.10 (e)) and any treatment works treating domestic sewage, as defined in 40 C.F.R. § 122.2, classified as a Class I sludge management facility by the EPA Regional Administrator, or, in the case of approved State programs, the Regional Administrator in conjunction with the State Director, because of the potential for its sewage sludge use or disposal practice to affect public health and the environment adversely.

Contiguous zone means the entire zone established by the United States under Article 24 of the Convention on the Territorial Sea and the Contiguous Zone.

Continuous discharge means a "discharge" which occurs without interruption throughout the operating hours of the facility, except for infrequent shutdowns for maintenance, process changes, or similar activities.

CWA means the Clean Water Act (formerly referred to as the Federal Water Pollution Control Act or Federal Water Pollution Control Act Amendments of 1972) Public Law 92-500, as amended by Public Law 95-217, Public Law 95-576, Public Law 96-483and Public Law 97-117, 33 U.S.C. 1251 *et seq*.

CWA and regulations means the Clean Water Act (CWA) and applicable regulations promulgated thereunder. In the case of an approved State program, it includes State program requirements.

Daily Discharge means the "discharge of a pollutant" measured during a calendar day or any

(April 26, 2018)

other 24-hour period that reasonably represents the calendar day for purposes of sampling. For pollutants with limitations expressed in units of mass, the "daily discharge" is calculated as the total mass of the pollutant discharged over the day. For pollutants with limitations expressed in other units of measurements, the "daily discharge" is calculated as the average measurement of the pollutant over the day.

Direct Discharge means the "discharge of a pollutant."

Director means the Regional Administrator or an authorized representative. In the case of a permit also issued under Massachusetts' authority, it also refers to the Director of the Division of Watershed Management, Department of Environmental Protection, Commonwealth of Massachusetts.

Discharge

- (a) When used without qualification, discharge means the "discharge of a pollutant."
- (b) As used in the definitions for "interference" and "pass through," *discharge* means the introduction of pollutants into a POTW from any non-domestic source regulated under Section 307(b), (c) or (d) of the Act.

Discharge Monitoring Report ("DMR") means the EPA uniform national form, including any subsequent additions, revisions, or modifications for the reporting of self-monitoring results by Permittees. DMRs must be used by "approved States" as well as by EPA. EPA will supply DMRs to any approved State upon request. The EPA national forms may be modified to substitute the State Agency name, address, logo, and other similar information, as appropriate, in place of EPA's.

Discharge of a pollutant means:

- (a) Any addition of any "pollutant" or combination of pollutants to "waters of the United States" from any "point source," or
- (b) Any addition of any pollutant or combination of pollutants to the waters of the "contiguous zone" or the ocean from any point source other than a vessel or other floating craft which is being used as a means of transportation.

This definition includes additions of pollutants into waters of the United States from: surface runoff which is collected or channeled by man; discharges through pipes, sewers, or other conveyances owned by a State, municipality, or other person which do not lead to a treatment works; and discharges through pipes, sewers, or other conveyances, leading into privately owned treatment works. This term does not include an addition of pollutants by any "indirect discharger."

Effluent limitation means any restriction imposed by the Director on quantities, discharge rates, and concentrations of "pollutants" which are "discharged" from "point sources" into "waters of the United States," the waters of the "contiguous zone," or the ocean.

Effluent limitation guidelines means a regulation published by the Administrator under section 304(b) of CWA to adopt or revise "effluent limitations."

Environmental Protection Agency ("EPA") means the United States Environmental Protection

NPDES PART II STANDARD CONDITIONS (April 26, 2018)

Agency.

Grab Sample means an individual sample collected in a period of less than 15 minutes.

Hazardous substance means any substance designated under 40 C.F.R. Part 116 pursuant to Section 311 of CWA.

Incineration is the combustion of organic matter and inorganic matter in sewage sludge by high temperatures in an enclosed device.

Indirect discharger means a nondomestic discharger introducing "pollutants" to a "publicly owned treatment works."

Interference means a discharge (see definition above) which, alone or in conjunction with a discharge or discharges from other sources, both:

- (a) Inhibits or disrupts the POTW, its treatment processes or operations, or its sludge processes, use or disposal; and
- (b) Therefore is a cause of a violation of any requirement of the POTW's NPDES permit (including an increase in the magnitude or duration of a violation) or of the prevention of sewage sludge use or disposal in compliance with the following statutory provisions and regulations or permits issued thereunder (or more stringent State or local regulations): Section 405 of the Clean Water Act, the Solid Waste Disposal Act (SWDA) (including title II, more commonly referred to as the Resources Conservation and Recovery Act (RCRA), and including State regulations contained in any State sludge management plan prepared pursuant to Subtitle D of the SDWA), the Clean Air Act, the Toxic Substances Control Act, and the Marine Protection, Research and Sanctuaries Act.

Landfill means an area of land or an excavation in which wastes are placed for permanent disposal, and that is not a land application unit, surface impoundment, injection well, or waste pile.

Land application is the spraying or spreading of sewage sludge onto the land surface; the injection of sewage sludge below the land surface; or the incorporation of sewage sludge into the soil so that the sewage sludge can either condition the soil or fertilize crops or vegetation grown in the soil.

Land application unit means an area where wastes are applied onto or incorporated into the soil surface (excluding manure spreading operations) for agricultural purposes or for treatment and disposal.

 LC_{50} means the concentration of a sample that causes mortality of 50% of the test population at a specific time of observation. The $LC_{50} = 100\%$ is defined as a sample of undiluted effluent.

Maximum daily discharge limitation means the highest allowable "daily discharge."

Municipal solid waste landfill (MSWLF) unit means a discrete area of land or an excavation that receives household waste, and that is not a land application unit, surface impoundment, injection well, or waste pile, as those terms are defined under 40 C.F.R. § 257.2. A MSWLF unit also may receive other types of RCRA Subtitle D wastes, such as commercial solid waste, nonhazardous sludge, very small quantity generator waste and industrial solid waste. Such a landfill may be

NPDES PART II STANDARD CONDITIONS (April 26, 2018)

publicly or privately owned. A MSWLF unit may be a new MSWLF unit, an existing MSWLF unit or a lateral expansion. A construction and demolition landfill that receives residential lead-based paint waste and does not receive any other household waste is not a MSWLF unit.

Municipality

- (a) When used without qualification *municipality* means a city, town, borough, county, parish, district, association, or other public body created by or under State law and having jurisdiction over disposal of sewage, industrial wastes, or other wastes, or an Indian tribe or an authorized Indian tribal organization, or a designated and approved management agency under Section 208 of CWA.
- (b) As related to sludge use and disposal, *municipality* means a city, town, borough, county, parish, district, association, or other public body (including an intermunicipal Agency of two or more of the foregoing entities) created by or under State law; an Indian tribe or an authorized Indian tribal organization having jurisdiction over sewage sludge management; or a designated and approved management Agency under Section 208 of the CWA, as amended. The definition includes a special district created under State law, such as a water district, sewer district, sanitary district, utility district, drainage district, or similar entity, or an integrated waste management facility as defined in Section 201 (e) of the CWA, as amended, that has as one of its principal responsibilities the treatment, transport, use or disposal of sewage sludge.

National Pollutant Discharge Elimination System means the national program for issuing, modifying, revoking and reissuing, terminating, monitoring and enforcing permits, and imposing and enforcing pretreatment requirements, under Sections 307, 402, 318, and 405 of the CWA. The term includes an "approved program."

New Discharger means any building, structure, facility, or installation:

- (a) From which there is or may be a "discharge of pollutants;"
- (b) That did not commence the "discharge of pollutants" at a particular "site" prior to August 13, 1979:
- (c) Which is not a "new source;" and
- (d) Which has never received a finally effective NPDES permit for discharges at that "site."

This definition includes an "indirect discharger" which commences discharging into "waters of the United States" after August 13, 1979. It also includes any existing mobile point source (other than an offshore or coastal oil and gas exploratory drilling rig or a coastal oil and gas exploratory drilling rig or a coastal oil and gas developmental drilling rig) such as a seafood processing rig, seafood processing vessel, or aggregate plant, that begins discharging at a "site" for which it does not have a permit; and any offshore or coastal mobile oil and gas exploratory drilling rig or coastal mobile oil and gas developmental drilling rig that commences the discharge of pollutants after August 13, 1979, at a "site" under EPA's permitting jurisdiction for which it is not covered by an individual or general permit and which is located in an area determined by the Director in the issuance of a final permit to be in an area of biological concern. In determining whether an area is an area of biological concern, the Director shall consider the factors specified in 40 C.F.R. §§ 125.122 (a) (1) through (10).

(April 26, 2018)

An offshore or coastal mobile exploratory drilling rig or coastal mobile developmental drilling rig will be considered a "new discharger" only for the duration of its discharge in an area of biological concern.

New source means any building, structure, facility, or installation from which there is or may be a "discharge of pollutants," the construction of which commenced:

- (a) After promulgation of standards of performance under Section 306 of CWA which are applicable to such source, or
- (b) After proposal of standards of performance in accordance with Section 306 of CWA which are applicable to such source, but only if the standards are promulgated in accordance with Section 306 within 120 days of their proposal.

NPDES means "National Pollutant Discharge Elimination System."

Owner or operator means the owner or operator of any "facility or activity" subject to regulation under the NPDES programs.

Pass through means a Discharge (see definition above) which exits the POTW into waters of the United States in quantities or concentrations which, alone or in conjunction with a discharge or discharges from other sources, is a cause of a violation of any requirement of the POTW's NPDES permit (including an increase in the magnitude or duration of a violation).

Pathogenic organisms are disease-causing organisms. These include, but are not limited to, certain bacteria, protozoa, viruses, and viable helminth ova.

Permit means an authorization, license, or equivalent control document issued by EPA or an "approved State" to implement the requirements of Parts 122, 123, and 124. "Permit" includes an NPDES "general permit" (40 C.F.R § 122.28). "Permit" does not include any permit which has not yet been the subject of final agency action, such as a "draft permit" or "proposed permit."

Person means an individual, association, partnership, corporation, municipality, State or Federal agency, or an agent or employee thereof.

Person who prepares sewage sludge is either the person who generates sewage sludge during the treatment of domestic sewage in a treatment works or the person who derives a material from sewage sludge.

pH means the logarithm of the reciprocal of the hydrogen ion concentration measured at 25° Centigrade or measured at another temperature and then converted to an equivalent value at 25° Centigrade.

Point Source means any discernible, confined, and discrete conveyance, including but not limited to, any pipe, ditch, channel, tunnel, conduit, well, discrete fissure, container, rolling stock, concentrated animal feeding operation, landfill leachate collection system, vessel or other floating craft from which pollutants are or may be discharged. This term does not include return flows from irrigated agriculture or agricultural storm water runoff (see 40 C.F.R. § 122.3).

Pollutant means dredged spoil, solid waste, incinerator residue, filter backwash, sewage, garbage, sewage sludge, munitions, chemical wastes, biological materials, radioactive materials

NPDES PART II STANDARD CONDITIONS (April 26, 2018)

Atomic Energy Act of 1954, as amended (42 U.S

(except those regulated under the Atomic Energy Act of 1954, as amended (42 U.S.C. 2011 *et seq.*)), heat, wrecked or discarded equipment, rock, sand, cellar dirt and industrial, municipal, and agricultural waste discharged into water. It does not mean:

- (a) Sewage from vessels; or
- (b) Water, gas, or other material which is injected into a well to facilitate production of oil or gas, or water derived in association with oil and gas production and disposed of in a well, if the well is used either to facilitate production or for disposal purposes is approved by the authority of the State in which the well is located, and if the State determines that the injection or disposal will not result in the degradation of ground or surface water resources.

Primary industry category means any industry category listed in the NRDC settlement agreement (Natural Resources Defense Council et al. v. Train, 8 E.R.C. 2120 (D.D.C. 1976), modified 12 E.R.C. 1833 (D.D.C. 1979)); also listed in Appendix A of 40 C.F.R. Part 122.

Privately owned treatment works means any device or system which is (a) used to treat wastes from any facility whose operator is not the operator of the treatment works and (b) not a "POTW."

Process wastewater means any water which, during manufacturing or processing, comes into direct contact with or results from the production or use of any raw material, intermediate product, finished product, byproduct, or waste product.

Publicly owned treatment works (POTW) means a treatment works as defined by Section 212 of the Act, which is owned by a State or municipality (as defined by Section 504(4) of the Act). This definition includes any devices and systems used in the storage, treatment, recycling and reclamation of municipal sewage or industrial wastes of a liquid nature. It also includes sewers, pipes and other conveyances only if they convey wastewater to a POTW Treatment Plant. The term also means the municipality as defined in Section 502(4) of the Act, which has jurisdiction over the indirect discharges to and the discharges from such a treatment works.

Regional Administrator means the Regional Administrator, EPA, Region I, Boston, Massachusetts.

Secondary industry category means any industry which is not a "primary industry category."

Septage means the liquid and solid material pumped from a septic tank, cesspool, or similar domestic sewage treatment system, or a holding tank when the system is cleaned or maintained.

Sewage Sludge means any solid, semi-solid, or liquid residue removed during the treatment of municipal waste water or domestic sewage. Sewage sludge includes, but is not limited to, solids removed during primary, secondary, or advanced waste water treatment, scum, septage, portable toilet pumpings, type III marine sanitation device pumpings (33 C.F.R. Part 159), and sewage sludge products. Sewage sludge does not include grit or screenings, or ash generated during the incineration of sewage sludge.

Sewage sludge incinerator is an enclosed device in which only sewage sludge and auxiliary fuel are fired.

Sewage sludge unit is land on which only sewage sludge is placed for final disposal. This does

(April 26, 2018)

not include land on which sewage sludge is either stored or treated. Land does not include waters of the United States, as defined in 40 C.F.R. § 122.2.

Sewage sludge use or disposal practice means the collection, storage, treatment, transportation, processing, monitoring, use, or disposal of sewage sludge.

Significant materials includes, but is not limited to: raw materials; fuels; materials such as solvents, detergents, and plastic pellets; finished materials such as metallic products; raw materials used in food processing or production; hazardous substance designated under Section 101(14) of CERCLA; any chemical the facility is required to report pursuant to Section 313 of title III of SARA; fertilizers; pesticides; and waste products such as ashes, slag and sludge that have the potential to be released with storm water discharges.

Significant spills includes, but is not limited to, releases of oil or hazardous substances in excess of reportable quantities under Section 311 of the CWA (see 40 C.F.R. §§ 110.10 and 117.21) or Section 102 of CERCLA (see 40 C.F.R. § 302.4).

Sludge-only facility means any "treatment works treating domestic sewage" whose methods of sewage sludge use or disposal are subject to regulations promulgated pursuant to section 405(d) of the CWA, and is required to obtain a permit under 40 C.F.R. § 122.1(b)(2).

State means any of the 50 States, the District of Columbia, Guam, the Commonwealth of Puerto Rico, the Virgin Islands, American Samoa, the Commonwealth of the Northern Mariana Islands, the Trust Territory of the Pacific Islands, or an Indian Tribe as defined in the regulations which meets the requirements of 40 C.F.R. § 123.31.

Store or storage of sewage sludge is the placement of sewage sludge on land on which the sewage sludge remains for two years or less. This does not include the placement of sewage sludge on land for treatment.

Storm water means storm water runoff, snow melt runoff, and surface runoff and drainage.

Storm water discharge associated with industrial activity means the discharge from any conveyance that is used for collecting and conveying storm water and that is directly related to manufacturing, processing, or raw materials storage areas at an industrial plant.

Surface disposal site is an area of land that contains one or more active sewage sludge units.

Toxic pollutant means any pollutant listed as toxic under Section 307(a)(1) or, in the case of "sludge use or disposal practices," any pollutant identified in regulations implementing Section 405(d) of the CWA.

Treatment works treating domestic sewage means a POTW or any other sewage sludge or waste water treatment devices or systems, regardless of ownership (including federal facilities), used in the storage, treatment, recycling, and reclamation of municipal or domestic sewage, including land dedicated for the disposal of sewage sludge. This definition does not include septic tanks or similar devices.

For purposes of this definition, "domestic sewage" includes waste and waste water from humans or household operations that are discharged to or otherwise enter a treatment works. In States where there is no approved State sludge management program under Section 405(f) of the CWA, the Director may designate any person subject to the standards for sewage sludge use and

(April 26, 2018)

disposal in 40 C.F.R. Part 503 as a "treatment works treating domestic sewage," where he or she finds that there is a potential for adverse effects on public health and the environment from poor sludge quality or poor sludge handling, use or disposal practices, or where he or she finds that such designation is necessary to ensure that such person is in compliance with 40 C.F.R. Part 503.

Upset see B.5.a. above.

Vector attraction is the characteristic of sewage sludge that attracts rodents, flies, mosquitoes, or other organisms capable of transporting infectious agents.

Waste pile or pile means any non-containerized accumulation of solid, non-flowing waste that is used for treatment or storage.

Waters of the United States or waters of the U.S. means:

- (a) All waters which are currently used, were used in the past, or may be susceptible to use in interstate or foreign commerce, including all waters which are subject to the ebb and flow of the tide;
- (b) All interstate waters, including interstate "wetlands;"
- (c) All other waters such as intrastate lakes, rivers, streams (including intermittent streams), mudflats, sandflats, "wetlands", sloughs, prairie potholes, wet meadows, playa lakes, or natural ponds the use, degradation, or destruction of which would affect or could affect interstate or foreign commerce including any such waters:
 - (1) Which are or could be used by interstate or foreign travelers for recreational or other purpose;
 - (2) From which fish or shellfish are or could be taken and sold in interstate or foreign commerce; or
 - (3) Which are used or could be used for industrial purposes by industries in interstate commerce:
- (d) All impoundments of waters otherwise defined as waters of the United States under this definition;
- (e) Tributaries of waters identified in paragraphs (a) through (d) of this definition;
- (f) The territorial sea; and
- (g) "Wetlands" adjacent to waters (other than waters that are themselves wetlands) identified in paragraphs (a) through (f) of this definition.

Waste treatment systems, including treatment ponds or lagoons designed to meet the requirements of CWA (other than cooling ponds as defined in 40 C.F.R. § 423.11(m) which also meet the criteria of this definition) are not waters of the United States. This exclusion applies only to manmade bodies of water which neither were originally created in waters of the United States (such as disposal area in wetlands) nor resulted from the impoundment of waters of the United States. Waters of the United States do not include prior converted cropland.

(April 26, 2018)

Notwithstanding the determination of an area's status as prior converted cropland by any other federal agency, for the purposes of the Clean Water Act, the final authority regarding Clean Water Act jurisdiction remains with EPA.

Wetlands means those areas that are inundated or saturated by surface or groundwater at a frequency and duration sufficient to support, and that under normal circumstances do support, a prevalence of vegetation typically adapted for life in saturated soil conditions. Wetlands generally include swamps, marshes, bogs, and similar areas.

Whole Effluent Toxicity (WET) means the aggregate toxic effect of an effluent measured directly by a toxicity test.

Zone of Initial Dilution (ZID) means the region of initial mixing surrounding or adjacent to the end of the outfall pipe or diffuser ports, provided that the ZID may not be larger than allowed by mixing zone restrictions in applicable water quality standards.

2. Commonly Used Abbreviations

BOD Five-day biochemical oxygen demand unless otherwise specified

CBOD Carbonaceous BOD

CFS Cubic feet per second

COD Chemical oxygen demand

Chlorine

Cl₂ Total residual chlorine

TRC Total residual chlorine which is a combination of free available chlorine

(FAC, see below) and combined chlorine (chloramines, etc.)

TRO Total residual chlorine in marine waters where halogen compounds are

present

FAC Free available chlorine (aqueous molecular chlorine, hypochlorous acid,

and hypochlorite ion)

Coliform

Coliform, Fecal Total fecal coliform bacteria

Coliform, Total Total coliform bacteria

Cont. Continuous recording of the parameter being monitored, i.e.

flow, temperature, pH, etc.

Cu. M/day or M³/day Cubic meters per day

DO Dissolved oxygen

(April 26, 2018)

kg/day Kilograms per day

lbs/day Pounds per day

mg/L Milligram(s) per liter

mL/L Milliliters per liter

MGD Million gallons per day

Nitrogen

Total N Total nitrogen

NH3-N Ammonia nitrogen as nitrogen

NO3-N Nitrate as nitrogen

NO2-N Nitrite as nitrogen

NO3-NO2 Combined nitrate and nitrite nitrogen as nitrogen

TKN Total Kjeldahl nitrogen as nitrogen

Oil & Grease Freon extractable material

PCB Polychlorinated biphenyl

Surface-active agent

Temp. °C Temperature in degrees Centigrade

Temp. °F Temperature in degrees Fahrenheit

TOC Total organic carbon

Total P Total phosphorus

TSS or NFR Total suspended solids or total nonfilterable residue

Turb. or Turbidity Turbidity measured by the Nephelometric Method (NTU)

μg/L Microgram(s) per liter

WET "Whole effluent toxicity"

ZID Zone of Initial Dilution

UNITED STATES ENVIRONMENTAL PROTECTION AGENCY NEW ENGLAND - REGION 1 5 POST OFFICE SQUARE, SUITE 100 BOSTON, MASSACHUSETTS 02109-3912

FACT SHEET

DRAFT NATIONAL POLLUTANT DISCHARGE ELIMINATION SYSTEM (NPDES) PERMIT TO DISCHARGE TO WATERS OF THE UNITED STATES PURSUANT TO THE CLEAN WATER ACT (CWA)

NPDES PERMIT NUMBER: MA0100994

PUBLIC NOTICE START AND END DATES: July 20, 2020 – August 18, 2020

NAME AND MAILING ADDRESS OF APPLICANT:

Gardner Department of Public Works City Hall 95 Pleasant Street Gardner, Massachusetts 01440

NAME AND ADDRESS OF FACILITY WHERE DISCHARGE OCCURS:

Gardner Wastewater Treatment Facility 52 Plant Road East Templeton, Massachusetts 01438

NAME AND ADRESS OF CO-PERMITTEE:

The Town of Ashburnham is co-permittee for specific activities required by the permit, as set forth in Section VII of this Fact Sheet and Parts I.B., I.C. and I.D. of the Draft Permit. The responsible municipal department is:

Town of Ashburnham Water and Sewer, Dept of Public Works 17 Central St / Rte 101. Ashburnham, MA 01430

RECEIVING WATER AND CLASSIFICATION:

Millers River Watershed Otter River (Segment MA35-07): Class B – Warm Water Fishery

TABLE OF CONTENTS

1	Proposed Action	4
2	Statutory and Regulatory Authority	4
	2.1 Technology-Based Requirements	
	2.2 Water Quality-Based Requirements	
	2.2.1 Water Quality Standards	
	2.2.2 Antidegradation	
	2.2.3 Assessment and Listing of Waters and Total Maximum Daily Loads	
	2.2.4 Reasonable Potential	
	2.2.5 State Certification	
	2.3 Effluent Flow Requirements	
	2.4 Monitoring and Reporting Requirements	
	2.4.1 Monitoring Requirements	
	2.4.1 Monitoring Requirements	
3	\mathcal{C}	
3	Description of Facility and Discharge	
	3.1 Location and Type of Facility	
	3.1.1 Treatment Process Description.	
	3.1.2 Collection System Description	
4	Description of Receiving Water and Dilution	
_	4.1 Available Dilution	
5	Proposed Effluent Limitations and Conditions	
	5.1 Effluent Limitations and Monitoring Requirements	
	5.1.1 Wastewater Effluent Flow	
	5.1.2 Biochemical Oxygen Demand (BOD ₅)	
	5.1.3 Total Suspended Solids (TSS)	
	5.1.4 Eighty-Five Percent (85%) BOD ₅ and TSS Removal Requirement	
	5.1.5 pH	
	5.1.6 Bacteria	17
	5.1.7 Dissolved Oxygen	18
	5.1.8 Total Residual Chlorine	18
	5.1.9 Ammonia	19
	5.1.10 Nutrients	20
	5.1.11 Metals	26
	5.1.12 Whole Effluent Toxicity	28
	5.1.13 Per- and polyfluoroalkyl substances (PFAS)	
	5.2 Industrial Pretreatment Program	
	5.3 Sludge Conditions	
	5.4 Infiltration/Inflow (I/I)	
	5.5 Operation and Maintenance of the Sewer System	
	5.6 Standard Conditions	
6	Federal Permitting Requirements	
9	6.1 Endangered Species Act	
	6.2 Essential Fish Habitat	
7	Public Comments, Hearing Requests and Permit Appeals	
8	Administrative Record	
O	1 Milling and Coola	

TABLES

Table 1 Ammonia Limits in 2009 Permit
Table 2 Instream Ammonia Criteria
Table 3 Estimated Out-of-Basin Point Source Nitrogen Loads to the Connecticut, Housatonic and Thames River Watersheds
Table 4 Annual Average Total Nitrogen Limits for Massachusetts WWTP Dischargers to the Long Island Sound Watershed
FIGURES
Figure 1 – Gardner WWTF Site Locus Map
Figure 2 – Process Flow Schematic WWTF, Gardner, MA
APPENDICES
Appendix A – Effluent Data
Appendix B – Ambient Data
Appendix C – Metals Reasonable Potential and Limits Calculations
Appendix D - NH, VT, MA Discharges to Connecticut River Watershed
Appendix E - EPA Region 1 NPDES Permitting Approach for Publicly Owned Treatment Works that Include Municipal Satellite Sewage Collection Systems.

1 Proposed Action

The above-named applicant (the "Permittee") has applied to the U.S. Environmental Protection Agency (EPA) for reissuance of a National Pollutant Discharge Elimination System ("NPDES") permit to discharge from the Treatment Plant (the "WWTF" or the "Facility") into the designated receiving water.

The permit currently in effect was issued on September 30, 2009 with an effective date of December 1, 2009 and expired on November 30, 2014 (the "2009 Permit"). The Permittee filed an application for permit reissuance with EPA dated May 19, 2014, as required by 40 Code of Federal Regulations ("CFR") § 122.6. Since the permit application was deemed timely and complete by EPA on June 12, 2014, the Facility's 2009 Permit has been administratively continued pursuant to 40 CFR § 122.6 and § 122.21(d). EPA and the State conducted a site visit on July 22, 2019.

2 Statutory and Regulatory Authority

Congress enacted the Clean Water Act ("CWA"), "to restore and maintain the chemical, physical, and biological integrity of the Nation's waters." See CWA § 101(a). To achieve this objective, the CWA makes it unlawful for any person to discharge any pollutant into the waters of the United States from any point source, except as authorized by specific permitting sections of the CWA, one of which is § 402. See CWA §§ 303(a), 402(a). Section 402(a) established one of the CWA's principal permitting programs, the NPDES Permit Program. Under this section, EPA may "issue a permit for the discharge of any pollutant or combination of pollutants" in accordance with certain conditions. See CWA § 402(a). NPDES permits generally contain discharge limitations and establish related monitoring and reporting requirements. See CWA § 402(a)(1) and (2). The regulations governing EPA's NPDES permit program are generally found in 40 CFR §§ 122, 124, 125, and 136.

Section 301 of the CWA provides for two types of effluent limitations to be included in NPDES permits: "technology-based" effluent limitations ("TBELs") and "water quality-based" effluent limitations ("WQBELs"). See CWA §§ 301, 304(b); 40 CFR §§ 122, 125, and 131.

2.1 Technology-Based Requirements

Technology-based limitations, generally developed on an industry-by-industry basis, reflect a specified level of pollutant reducing technology available and economically achievable for the type of facility being permitted. See CWA § 301(b). As a class, publicly owned treatment works ("POTWs") must meet performance-based requirements based on available wastewater treatment technology. See CWA § 301(b)(1)(B). The performance level for POTWs is referred to as "secondary treatment." Secondary treatment is comprised of technology-based requirements expressed in terms of biochemical oxygen demand ("BOD₅"), total suspended solids ("TSS") and pH. See 40 CFR § 133.

Under § 301(b)(1) of the CWA, POTWs must have achieved effluent limits based upon secondary treatment technology by July 1, 1977. Since all statutory deadlines for meeting various treatment technology-based effluent limitations established pursuant to the CWA have

expired, when technology-based effluent limits are included in a permit, compliance with those limitations is from the date the issued permit becomes effective. See 40 CFR § 125.3(a)(1).

2.2 Water Quality-Based Requirements

The CWA and federal regulations require that effluent limitations based on water quality considerations be established for point source discharges when such limitations are necessary to meet state or federal water quality standards that are applicable to the designated receiving water. This is necessary when less stringent TBELs would interfere with the attainment or maintenance of water quality criteria in the receiving water. See § 301(b)(1)(C) of the CWA and 40 CFR §§ 122.44(d)(1) and 122.44(d)(5).

2.2.1 Water Quality Standards

The CWA requires that each state develop water quality standards ("WQSs") for all water bodies within the State. See CWA § 303 and 40 CFR § 131.10-12. Generally, WQSs consist of three parts: 1) beneficial designated use or uses for a water-body or a segment of a water-body; 2) numeric or narrative water quality criteria sufficient to protect the assigned designated use(s); and 3) anti-degradation requirements to ensure that once a use is attained it will not be degraded and to protect high quality and National resource waters. See CWA § 303(c)(2)(A) and 40 CFR § 131.12. The applicable State WQSs can be found in 314 of the Code of Massachusetts Regulations, Chapter 4 (314 CMR 4.00).

Receiving water requirements are established according to numerical and narrative standards in WQSs adopted under State law for each water body classification. When using chemical-specific numeric criteria to develop permit limits, acute and chronic aquatic life criteria and human health criteria are used and expressed in terms of maximum allowable in-stream pollutant concentrations. In general, aquatic-life acute criteria are considered applicable to daily time periods (maximum daily limit) and aquatic-life chronic criteria are considered applicable to monthly time periods (average monthly limit). Chemical-specific human health criteria are typically based on lifetime chronic exposure and are therefore typically applicable to monthly average limits.

When permit effluent limits are necessary for a pollutant to meet narrative water quality criteria, the permitting authority must establish effluent limits in one of three ways: based on a "calculated numeric criterion for the pollutant which the permitting authority demonstrates will attain and maintain applicable narrative water quality criteria and fully protect the designated use," on a "case-by-case basis" using CWA § 304(a) recommended water quality criteria, supplemented as necessary by other relevant information; or, in certain circumstances, based on an indicator parameter. See 40 CFR § 122.44(d)(1)(vi)(A-C).

2.2.2 Antidegradation

Federal regulations found at 40 CFR § 131.12 require states to develop and adopt a statewide antidegradation policy that maintains and protects existing in-stream water uses and the level of water quality necessary to protect these existing uses. In addition, the antidegradation policy ensures that high quality waters which exceed levels necessary to support propagation of fish, shellfish, and wildlife and support recreation in and on the water, are maintained unless the State

finds that allowing degradation is necessary to accommodate important economic or social development in the area in which the waters are located.

Massachusetts' statewide antidegradation policy, entitled "Antidegradation Provisions", is found in the State's WQSs at 314 CMR 4.04. Massachusetts guidance for the implementation of this policy is in an associated document entitled "Implementation Procedure for the Antidegradation Provisions of the State Water Quality Standards", dated October 21, 2009. According to the policy, no lowering of water quality is allowed, except in accordance with the antidegradation policy, and all existing in-stream uses and the level of water quality necessary to protect the existing uses of a receiving water must be maintained and protected.

This permit is being reissued with effluent limitations sufficiently stringent to protect the existing uses of the receiving water.

2.2.3 Assessment and Listing of Waters and Total Maximum Daily Loads

The objective of the CWA is to restore and maintain the chemical, physical and biological integrity of the Nation's waters. To meet this goal, the CWA requires states to develop information on the quality of their water resources and report this information to EPA, the U.S. Congress, and the public. To this end, the EPA released guidance on November 19, 2001, for the preparation of an integrated "List of Waters" that could combine reporting elements of both § 305(b) and § 303(d) of the CWA. The integrated list format allows states to provide the status of all their assessed waters in one list. States choosing this option must list each water body or segment in one of the following five categories: 1) Unimpaired and not threatened for all designated uses; 2) Unimpaired waters for some uses and not assessed for others; 3) Insufficient information to make assessments for any uses; 4) Impaired of threatened for one or more uses but not requiring the calculation of a Total Maximum Daily Load ("TMDL"); and 5) Impaired or threatened for one or more uses and requiring a TMDL.

A TMDL is a planning tool and potential starting point for restoration activities with the ultimate goal of attaining water quality standards. A TMDL is essentially a pollution budget designed to restore the health of an impaired water body. A TMDL typically identifies the source(s) of the pollutant from direct and indirect discharges, determines the maximum load of the pollutant that can be discharged to a specific water body while maintaining WQSs for designated uses, and allocates that load to the various pollutant sources, including point source discharges, subject to NPDES permits. See 40 CFR § 130.7.

For impaired waters where a TMDL has been developed for a particular pollutant and the TMDL includes a waste load allocation for a NPDES permitted discharge, the effluent limit in the permit may not exceed the waste load allocation. See 40 CFR § 122.44(d)(1)(vii)(B).

2.2.4 Reasonable Potential

Pursuant to CWA § 301(b)(1)(C) and 40 CFR § 122.44(d)(1), NPDES permits must contain any requirements in addition to TBELs that are necessary to achieve water quality standards established under § 303 of the CWA. See also 33 U.S.C. § 1311(b)(1)(C). In addition, limitations "must control any pollutant or pollutant parameter (conventional, non-conventional, or toxic) which the permitting authority determines are or may be discharged at a level which will cause,

have the reasonable potential to cause, or contribute to an excursion above any water quality standard, including State narrative criteria for water quality." 40 CFR § 122.44(d)(1)(i). To determine if the discharge causes, or has the reasonable potential to cause, or contribute to an excursion above any WQS, EPA considers: 1) existing controls on point and non-point sources of pollution; 2) the variability of the pollutant or pollutant parameter in the effluent; 3) the sensitivity of the species to toxicity testing (when evaluating whole effluent toxicity); and 4) where appropriate, the dilution of the effluent by the receiving water. *See* 40 CFR § 122.44(d)(1)(ii).

If the permitting authority determines that the discharge of a pollutant will cause, has the reasonable potential to cause, or contribute to an excursion above WQSs, the permit must contain WQBELs for that pollutant. See 40 CFR § 122.44(d)(1)(i).

2.2.5 State Certification

EPA may not issue a permit unless the State Water Pollution Control Agency with jurisdiction over the receiving water(s) either certifies that the effluent limitations contained in the permit are stringent enough to assure that the discharge will not cause the receiving water to violate the State WQSs or it is deemed that the state has waived its right to certify. Regulations governing state certification are set forth in 40 CFR § 124.53 and § 124.55. EPA has requested permit certification by the State pursuant to 40 CFR § 124.53 and expects that the Draft Permit will be certified.

If the State believes that any conditions more stringent than those contained in the Draft Permit are necessary to meet the requirements of either the CWA §§ 208(e), 301, 302, 303, 306 and 307 or the appropriate requirements of State law, the State should include such conditions and, in each case, cite the CWA or State law reference upon which that condition is based. Failure to provide such a citation waives the right to certify as to that condition. The only exception to this is that the sludge conditions/requirements implementing § 405(d) of the CWA are not subject to the § 401 State Certification requirements. Reviews and appeals of limitations and conditions attributable to State certification shall be made through the applicable procedures of the State and may not be made through the applicable procedures of 40 CFR § 124.

In addition, the State should provide a statement of the extent to which any condition of the Draft Permit can be made less stringent without violating the requirements of State law. Since the State's certification is provided prior to permit issuance, any failure by the State to provide this statement waives the State's right to certify or object to any less stringent condition.

It should be noted that under CWA § 401, EPA's duty to defer to considerations of state law is intended to prevent EPA from relaxing any requirements, limitations or conditions imposed by state law. Therefore, "[a] State may not condition or deny a certification on the grounds that State law allows a less stringent permit condition." See 40 CFR § 124.55(c). In such an instance, the regulation provides that, "The Regional Administrator shall disregard any such certification conditions or denials as waivers of certification." Id. EPA regulations pertaining to permit limits based upon water quality standards and state requirements are contained in 40 CFR § 122.4 (d) and 40 CFR § 122.44(d).

2.3 Effluent Flow Requirements

Sewage treatment plant discharge is encompassed within the definition of "pollutant" and is subject to regulation under the CWA. The CWA defines "pollutant" to mean, *inter alia*, "municipal...waste" and "sewage...discharged into water." 33 U.S.C. § 1362(6).

EPA may use design flow of wastewater effluent both to determine the necessity for effluent limitations in the permit that comply with the Act, and to calculate the limits themselves. EPA practice is to use design flow as a reasonable and important worst-case condition in EPA's reasonable potential and WQBEL calculations to ensure compliance with WQSs under § 301(b)(1)(C). Should the wastewater effluent flow exceed the flow assumed in these calculations, the instream dilution would decrease and the calculated effluent limits may not be protective of WQSs. Further, pollutants that do not have the reasonable potential to exceed WQSs at the lower wastewater discharge flow may have reasonable potential at a higher flow due to the decreased dilution. To ensure that the assumptions underlying the Region's reasonable potential analyses and derivation of permit effluent limitations remain sound for the duration of the permit, the Region may ensure its "worst-case" wastewater effluent flow assumption through imposition of permit conditions for wastewater effluent flow. Thus, the wastewater effluent flow limit is a component of WQBELs because the WQBELs are premised on a maximum level of flow. In addition, the wastewater effluent flow limit is necessary to ensure that other pollutants remain at levels that do not have a reasonable potential to exceed WQSs.

Using a facility's design flow in the derivation of pollutant effluent limitations, including conditions to limit wastewater effluent flow, is consistent with, and anticipated by NPDES permit regulations. Regarding the calculation of effluent limitations for POTWs, 40 CFR § 122.45(b)(1) provides, "permit effluent limitations...shall be calculated based on design flow." POTW permit applications are required to include the design flow of the treatment facility. *Id.* § 122.21(j)(1)(vi).

Similarly, EPA's reasonable potential regulations require EPA to consider "where appropriate, the dilution of the effluent in the receiving water," 40 CFR § 122.44(d)(1)(ii), which is a function of *both* the wastewater effluent flow and receiving water flow. EPA guidance directs that this "reasonable potential" analysis be based on "worst-case" conditions. EPA accordingly is authorized to carry out its reasonable potential calculations by presuming that a plant is operating at its design flow when assessing reasonable potential.

The limitation on wastewater effluent flow is within EPA's authority to condition a permit in order to carry out the objectives of the Act. See CWA §§ 402(a)(2) and 301(b)(1)(C); 40 CFR §§ 122.4(a) and (d); 122.43 and 122.44(d). A condition on the discharge designed to protect EPA's WQBEL and reasonable potential calculations is encompassed by the references to "condition" and "limitations" in CWA §§ 402 and 301 and implementing regulations, as they are designed to assure compliance with applicable water quality regulations, including anti-degradation. Regulating the quantity of pollutants in the discharge through a restriction on the quantity of wastewater effluent is consistent with the overall structure and purposes of the CWA.

In addition, as provided in Part II.B.1 of this permit and 40 CFR § 122.41(e), the permittee is required to properly operate and maintain all facilities and systems of treatment and control.

Operating the facilities wastewater treatment systems as designed includes operating within the facility's design wastewater effluent flow. Thus, the permit's wastewater effluent flow limitation is necessary to ensure proper facility operation, which in turn is a requirement applicable to all NPDES permits. *See* 40 CFR § 122.41.

EPA has also included the wastewater effluent flow limit in the permit to minimize or prevent infiltration and inflow (I/I) that may result in unauthorized discharges and compromise proper operation and maintenance of the facility. Improper operation and maintenance may result in non-compliance with permit effluent limitations. Infiltration is groundwater that enters the collection system though physical defects such as cracked pipes or deteriorated joints. Inflow is extraneous flow added to the collection system that enters the collection system through point sources such as roof leaders, yard and area drains, sump pumps, manhole covers, tide gates, and cross connections from storm water systems. Significant I/I in a collection system may displace sanitary flow, reducing the capacity available for treatment and the operating efficiency of the treatment works and to properly operate and maintain the treatment works.

Furthermore, the extraneous flow due to significant I/I increases the potential for sanitary sewer overflows (SSOs) in separate systems. Consequently, the effluent flow limit is a permit condition that relates to the permittee's duty to mitigate (*i.e.*, minimize or prevent any discharge in violation of the permit that has a reasonable likelihood of adversely affecting human health or the environment) and to properly operate and maintain the treatment works. *See* 40 CFR §§ 122.41(d) and (e).

2.4 Monitoring and Reporting Requirements

2.4.1 Monitoring Requirements

EPA has the authority in accordance with several statutory and regulatory requirements established pursuant to the CWA, 33 USC § 1251 et seq., the NPDES program (*See* § 402 and the implementing regulations generally found at 40 CFR §§ 122, 124, 125, and 136), CWA § 308(a), 33 USC § 1318(a), and applicable state regulations to include requirements such as monitoring and reporting in NPDES permits.

The monitoring requirements included in this permit have been established to yield data representative of the discharges under the authority of §§ 308(a) and 402(a)(2) of the CWA, and consistent with 40 CFR §§ 122.41(j), 122.43(a), 122.44(i) and 122.48. The monitoring requirements included in this permit specify routine sampling and analysis, which will provide ongoing, representative information on the levels of regulated constituents in the wastewater discharge streams. The monitoring program is needed to assess effluent characteristics, evaluate permit compliance, and determine if additional permit conditions are necessary to ensure compliance with technology-based and water quality-based requirements, including WQSs. EPA and/or the state may use the results of the chemical analyses conducted pursuant to this permit, as well as national water quality criteria developed pursuant to § 304(a)(1) of the CWA, state water quality criteria, and any other appropriate information or data, to develop numerical effluent limitations for any pollutants, including, but not limited to, those pollutants listed in Appendix D of 40 CFR § 122. Therefore, the monitoring requirements in this permit are included for specific regulatory use in carrying out the CWA.

NPDES permits require that the approved analytical procedures found in 40 CFR § 136 be used for sampling and analysis unless other procedures are explicitly specified. Permits also include requirements necessary to comply with the *National Pollutant Discharge Elimination System (NPDES): Use of Sufficiently Sensitive Test Methods for Permit Applications and Reporting Rule.*¹ This Rule requires that where EPA-approved methods exist, NPDES applicants must use sufficiently sensitive EPA-approved analytical methods when quantifying the presence of pollutants in a discharge. Further, the permitting authority must prescribe that only sufficiently sensitive EPA-approved methods be used for analyses of pollutants or pollutant parameters under the permit. The NPDES regulations at 40 CFR § 122.21(e)(3) (completeness), 40 CFR § 122.44(i)(1)(iv) (monitoring requirements) and/or as cross referenced at 40 CFR § 136.1(c) (applicability) indicate that an EPA-approved method is sufficiently sensitive where:

- The method minimum level² (ML) is at or below the level of the applicable water quality criterion or permit limitation for the measured pollutant or pollutant parameter; or
- In the case of permit applications, the ML is above the applicable water quality criterion, but the amount of the pollutant or pollutant parameter in a facility's discharge is high enough that the method detects and quantifies the level of the pollutant or parameter in the discharge; or
- The method has the lowest ML of the EPA-approved analytical methods.

2.4.2 Reporting Requirements

The Draft Permit requires the Permittee to electronically report monitoring results obtained during each calendar month as a Discharge Monitoring Report ("DMR") to EPA and the State using NetDMR no later than the 15th day of the month following the completed reporting period.

NetDMR is a national web-based tool for regulated CWA permittees to submit DMRs electronically via a secure internet application to EPA through the Environmental Information Exchange Network. NetDMR has allowed participants to discontinue mailing in hard copy forms to EPA under 40 CFR §§ 122.41 and 403.12. NetDMR is accessed from the following website: https://netdmr.zendesk.com/hc/en-us. Further information about NetDMR can be found on the EPA Region 1 NetDMR website.³

With the use of NetDMR, the Permittee is no longer required to submit hard copies of DMRs and reports to EPA and the State unless otherwise specified in the Draft Permit. In most cases, reports required under the permit shall be submitted to EPA as an electronic attachment through NetDMR. Certain exceptions are provided in the permit, such as for providing written

¹ Federal Register, Vol. 79, No. 160, Tuesday, August 19, 2014; FR Doc. 2014–19557.

² The term "minimum level" refers to either the sample concentration equivalent to the lowest calibration point in a method or a multiple of the method detection limit ("MDL"). Minimum levels may be obtained in several ways: They may be published in a method; they may be sample concentrations equivalent to the lowest acceptable calibration point used by a laboratory; or they may be calculated by multiplying the MDL in a method, or the MDL determined by a lab, by a factor. EPA is considering the following terms related to analytical method sensitivity to be synonymous: "quantitation limit," "reporting limit," "level of quantitation," and "minimum level." *See* Federal Register, Vol. 79, No. 160, Tuesday, August 19, 2014; FR Doc. 2014–19557.

³ https://netdmr.zendesk.com/hc/en-us/articles/209616266-EPA-Region-1-NetDMR-Information.

notifications required under the Part II Standard Conditions.

2.5 Anti-backsliding

A permit may not be renewed, reissued or modified with less stringent limitations or conditions than those contained in a previous permit unless in compliance with the anti-backsliding requirements of the CWA. See §§ 402(o) and 303(d)(4) of the CWA and 40 CFR § 122.44(l)(1 and 2). Anti-backsliding provisions apply to effluent limits based on technology, water quality, Best Professional Judgment ("BPJ") and state certification requirements.

All proposed limitations in the Draft Permit are at least as stringent as limitations included in the 2009 Permit unless specific conditions exist to justify one of the exceptions listed in 40 CFR § 122.44(l)(2)(i) and/or in accordance with § 303(d)(4). Discussion of any applicable exceptions are discussed in sections that follow. Therefore, the Draft Permit complies with the anti-backsliding requirements of the CWA.

3 Description of Facility and Discharge

3.1 Location and Type of Facility

The latitude and longitude of the facility is 42.569722^0 N, 72.020556^0 W, and the outfall is on the northeast side of the facility. The location of the treatment plant and the outfall 001 to the Otter River are shown in Figure 1.

The Gardner WWTF is an advanced wastewater treatment facility that is engaged in the collection and treatment of municipal wastewater. Currently, the Facility serves approximately 20,000 residents in the City of Gardner (about 95% of the city's population), 1,680 residents in the Town of Ashburnham (about 25% of the town's population), and 150 residents in East Templeton (about 2% of the town's population).

The Facility has a design flow of 5.0 MGD, the annual average daily flow reported in the 2014 application was 3.0 MGD and the average for the last 5 years has been 2.92 MGD. The system is a separate system with no combined sewers. Wastewater is comprised of mostly domestic sewage with some commercial sewage and some septage.

There is one industrial user that discharges to the POTW: The City of Gardner Sanitary Landfill, consisting of non-process leachate which contributes an average of 1,182 gallons per day. Pollutants introduced into POTWs by a non-domestic source shall not pass through the POTW or interfere with the operation or performance of the treatment works.

A quantitative description of the discharge in terms of effluent parameters, based on monitoring data submitted by the permittee from April 2014 through March 2019 is provided in Appendix A.

The Draft Permit includes the Town of Ashburnham, Massachusetts as a co-permittee. Ashburnham owns and operates a sanitary wastewater collection system that flows to the Gardner WWTF for treatment. Ashburnham is a co-permittee for specific activities pertaining to

proper operation and maintenance of their collection system (*See* Part I.B, Part I.C and I.D of the Draft Permit). With a letter sent August 10, 2015, EPA waived application requirements for Ashburnham on the basis that a single permit application executed by Gardner is sufficient. As in the 2009 permit, the Draft Permit proposes that co-permittee responsibilities under the new permit be limited to those responsibilities applicable to a municipal sewage collection system. See Appendix E for more information about EPA's permitting approach for POTWs that include co-permittees.

Although 150 East Templeton residents are serviced by the Gardner WWTF, the village of East Templeton (located wholly within the Town of Templeton) is not included as a co-permittee because the operation and maintenance requirements contained in the Town of Templeton's WWTF permit (MA0100340) apply to Templeton's entire sewage collection system, including the portion that is connected to the Gardner WWTF.

3.1.1 Treatment Process Description.

The Gardner WWTF is a tertiary wastewater treatment facility with a design flow of 5.0 MGD.

Influent enters the Facility and flows through a mechanical coarse screen. The influent then goes through a de-gritter before flocculant is added and the influent passes through a Parshall Flume. Flow then goes into primary clarifiers, then trickling filters, then first stage clarifiers. Sodium hydroxide (25% solution) is pumped into the aeration basins for pH control, and flocculant is added for phosphorus removal. Flows are split into three final clarifiers. Effluent from the final clarifiers then flows through a chlorine contact/post-aeration tank and finally into the Otter River. A flow diagram of the Treatment Facility is shown in Figure 2.

Waste sludge is pumped from the clarifiers' return sludge lines to an aerated sludge holding tank and then dewatered by belt presses following chemical addition. The dried sludge is transported to the City of Gardner Municipal Wastewater Sludge Landfill Facility for surface disposal. The average mass of sludge generated per year is 733.4 dry metric tons, as reported by Gardner in their 2014 application.

3.1.2 Collection System Description

The Gardner WWTF and Ashburnham are served by separate sanitary sewer systems. A separate sanitary sewer conveys domestic, industrial and commercial sewage, but not stormwater. It is part of a "two pipe system" consisting of separate sanitary sewers and storm sewers. The two systems have no interconnections; the sanitary sewer leads to the wastewater treatment plant and the storm sewers discharge to a local water body.

4 Description of Receiving Water and Dilution

The Gardner WWTF discharges through outfall 001 into Otter River, a tributary of the Millers River, within Segment MA35-07. This segment is 4.4 miles in length and travels from the Gardner WWTF to the Seaman Paper Dam in Templeton, Mass. The Otter River then flows into the Millers River. The Millers River is part of the Connecticut River Watershed, which

discharges to the Long Island Sound.

Otter River has been classified as a Class B warm water fishery in the Massachusetts WQSs, 314 Code of Massachusetts Regulations ("CMR") 4.05(3)(b), "waters are designated as habitat for fish, other aquatic life, and wildlife, including for their reproduction, migration, growth and other critical functions, and for primary and secondary contact recreation. Where designated in 314 CMR 4.06, they shall be suitable as a source of public water supply ("Treated Water Supply"). Class B waters shall be suitable for irrigation and other agricultural uses and for compatible industrial cooling and process uses. These waters shall have consistently good aesthetic value."

Page 13

A summary of the ambient data collected in the receiving water upstream of the outfall can be found in Appendix B of this Fact Sheet.

The MassDEP's Massachusetts Year 2014 Integrated List of Waters (2014 Integrated List), the 303(d) list, includes the Otter River as a Massachusetts Category 5 Water and in need of a total maximum daily load (TMDL) assessment due to aquatic macroinvertebrate bioassessments, fishes bioassessments, nutrient/eutrophication biological indicators, and turbidity. This assessment is based on the sampling results of the 2000 Millers River Water Quality Assessment Report conducted by MassDEP. To date no TMDL has been developed for this segment for any of the listed impairments.

4.1 Available Dilution

7-Day, 10-Year Low Flow

To ensure that discharges do not cause or contribute to violations of WQS under all expected circumstances, WQBELs are derived assuming critical conditions for the receiving water (*See* EPA Permit Writer's Manual, Section 6.2.4). For most pollutants and criteria, the critical flow in rivers and streams is some measure of the low flow of that river or stream. Massachusetts water quality regulations require that the available effluent dilution be based on the 7-day, 10-year low flow (7Q10 flow) of the receiving water (314 CMR 4.03(3)(a)). The 7Q10 low flow is the mean low flow over 7 consecutive days, recurring every 10 years.

The 7Q10 flow used in the Draft Permit has been extrapolated from flow data from the most recent 30 years at U.S. Geological Survey (USGS) gage station 01163200 Otter River at Otter River, Massachusetts. The discharge is located about 4.3 miles downstream from the headwaters of Otter River, which joins the Millers River about 11 miles downstream of the discharge. The total drainage area for the Millers River watershed is about 390 square miles; the drainage area upstream of the discharge is about 20.8 square miles.

7Q10 at USGS 01163200 – Otter River at Otter River, Mass. April 1, 1989 -March 31, 2019

= 3.70 cubic feet per second (cfs)

Drainage Area = 34.1 square miles

Flow factor for USGS
$$01163200 = \frac{3.70 \text{ cfs}}{34.1 \text{ square miles}} = 0.109 \text{ cfs/sq.mi.}$$

Using a low-flow factor of 0.109 cfs per square mile yields a receiving water 7Q10 flow of about 2.25 cfs or 1.45 million gallons per day (MGD).

The dilution factor ("DF") at the 7Q10 flow of 1.45 MGD in the receiving water upstream of the discharge, Q_s, and the Facility's design flow of 5.0 MGD, Q_d, was calculated as shown below:

$$DF = (Q_s + Q_d)/Q_d = (1.45 \text{ MGD} + 5.0 \text{ MGD})/5.0 \text{ MGD} = 1.29$$

This is slightly lower than the dilution factor of 1.38 used for the 2009 Permit.

5 Proposed Effluent Limitations and Conditions

The proposed limitations and conditions, the bases of which are discussed throughout this Fact Sheet, may be found in Part I of the Draft Permit. EPA determined the pollutants of concern based on EPA's technology based effluent requirements, pollutants believed present in the permit application, and other information.

5.1 Effluent Limitations and Monitoring Requirements

In addition to the State and Federal regulations described in Section 2, data submitted by the permittee in their permit application as well as in monthly discharge monitoring reports (DMRs) and in WET test reports from January 2014 to March 2019 (the "review period") were used to identify the pollutants of concern and to evaluate the discharge during the effluent limitations development process (*See* Appendices A & B).

5.1.1 Wastewater Effluent Flow

The effluent flow limit in the 2009 Permit is 5.0 MGD, as a rolling annual average flow, based on the Facility's design flow. The DMR data during the review period shows that there have been no violations of the flow limit.

The Draft Permit continues the 5.0 MGD flow limit from the 2009 Permit. The Draft Permit requires that flow be measured continuously and that the rolling annual average flow, as well as the average monthly and maximum daily flow for each month be reported. The rolling annual average flow is calculated as the average of the flow for the reporting month and 11 previous months.

5.1.2 Biochemical Oxygen Demand (BOD₅)

5.1.2.1 BOD₅ Concentration Limits

The summer (April through October) BOD₅ limits in the 2009 Permit were established in the *Millers River Basin Water Quality Management Plan - 1975*; the summer average monthly and

average weekly limits are both 8.7 mg/L. The winter (November through March) BOD₅ limits in the 2009 Permit were based on the secondary treatment standards in 40 CFR § 133.102, and the previous design flow in of 4.37 MGD; the average monthly limit is 26.2 mg/L and the average weekly limit is 39.3 mg/L. Limits of 26.2 mg/L and 39.3 mg/L at a design flow of 5.0 MGD, maintains the same mass loading as limits of 30.0 mg/L and 45.0 mg/L at a design flow of 4.37 MGD.

The DMR data during the review period shows that there have been no violations of BOD₅ concentration limits.

The Draft Permit proposes the same BOD₅ concentration limits as in the 2009 Permit as no new WLAs have been established and there have been no changes to the secondary treatment standards. The monitoring frequency remains twice per week.

5.1.2.2 BOD₅ Mass Limits

The summer mass-based BOD₅ limits in the 2009 Permit of 364 lb/day (average monthly) and 364 lb/day (average weekly) were based on the *Millers River Basin Water Quality Management Plan* – 1975, and the design flow of the Facility. The winter mass-based limits of 1,093 lb/day (average monthly) and 1,640 lb/day (average weekly) were based on EPA's secondary treatment standards and the previous design flow of 4.37 MGD.

The DMR data from the review period shows that there have been no violations of BOD₅ mass limits.

BOD₅ Mass Loading Calculations:

Calculations of maximum allowable loads for average monthly and average weekly BOD₅ are based on the following equation:

$$L = C_d * Q_d * 8.345$$

Where:

L = Maximum allowable load in lb/day

C_d = Maximum allowable effluent concentration for reporting period in mg/L (reporting periods are average monthly and average weekly)

 Q_d = Annual average design flow of Facility

8.345 = Factor to convert effluent concentration in mg/L and design flow in MGD to lb/day

Summer Limits:

Average Monthly: 8.7 mg/L * 5.0 MGD * 8.345 = 364 lb/dayAverage Weekly: 8.7 mg/L * 5.0 MGD * 8.345 = 364 lb/day

Winter Limits:

Average Monthly: 26.2 mg/L * 5.0 MGD * 8.345 = 1,093 lb/dayAverage Weekly: 39.3 mg/L * 5.0 MGD * 8.345 = 1,640 lb/day

The Draft Permit proposes the same BOD₅ mass limits as in the 2009 Permit as no new WLAs have been established and there have been no changes to the secondary treatment standards. The monitoring frequency remains twice per week.

5.1.3 Total Suspended Solids (TSS)

5.1.3.1 TSS Concentration Limits

The summer (April through October) TSS limits in the 2009 Permit were established in the *Millers River Basin Water Quality Management Plan - 1975*; the average monthly and average weekly limits are both 17.4 mg/L. The winter TSS limits in the 2009 Permit (November through March) were based on the secondary treatment standards in 40 CFR § 133.102, and the design flow in 1975 of 4.37 MGD; the average monthly limit is 26.2 mg/L and the average weekly limit is 39.3 mg/L. The limits of 26.6 mg/L and 39.3 mg/L at the design flow of 5.0 MGD maintain the same mass loading as limits of 30.0 mg/L and 45.0 mg/L at a design flow of 4.37 MGD.

The DMR data during the review period shows that there has been one violation of TSS concentration limits.

The Draft Permit proposes the same TSS concentration limits as in the 2009 Permit as no new WLAs have been established and there have been no changes to the secondary treatment standards. The monitoring frequency remains twice per week.

5.1.3.2 TSS Mass Limits

The summer mass-based TSS limits in the 2009 Permit of 729 lb/day (average monthly) and 729 lb/day (average weekly) were based on the 1975 concentration based WLAs and the design flow of the Facility. The winter mass-based limits of 1,093 lb/day (average monthly) and 1,640 lb/day (average weekly) were based on EPA's secondary treatment standards and the previous design flow in 1975.

The DMR data during the review period shows that there have been no violations of TSS mass limits.

TSS Mass Loading Calculations:

Calculations of maximum allowable loads for average monthly and average weekly TSS are based on the following equation:

$$L = C_d * Q_d * 8.345$$

Where:

L = Maximum allowable load in lb/day

 C_d = Maximum allowable effluent concentration for reporting period in mg/L

(reporting periods are average monthly and average weekly)

 Q_d = Annual average design flow of Facility

8.345 = Factor to convert effluent concentration in mg/L and design flow in MGD to lb/day

Summer Limits:

Average Monthly: 17.4 mg/L * 5.0 MGD * 8.345 = 726 lb/dayAverage Weekly: 17.4 mg/L * 5.0 MGD * 8.345 = 726 lb/day

The last permit had these limits at 729 lb, not 726 lb, due to a calculation error.

Winter Limits:

Average Monthly: 26.2 mg/L * 5.0 MGD * 8.345 = 1,093 lb/dayAverage Weekly: 39.3 mg/L * 5.0 MGD * 8.345 = 1,640 lb/day

The Draft Permit proposes the same TSS mass limits as in the 2009 Permit, except for the updated summer limits of 726 lb/day due to the previous calculation error, as no new WLAs have been established and there have been no changes to the secondary treatment standards. The monitoring frequency remains twice per week.

5.1.4 Eighty-Five Percent (85%) BOD₅ and TSS Removal Requirement

In accordance with the provisions of 40 CFR § 133.102(a)(3), (4) and (b)(3), the 2009 Permit requires that the 30-day average percent removal for BOD₅ and TSS be not less than 85%. The DMR data during the review period shows that BOD₅ and TSS removal percentages averaged 99% and 98%, respectively. There were no violations of the 85% removal requirement for BOD₅ or TSS during that period.

The requirement to achieve 85% BOD₅ and TSS removal has been carried forward into the Draft Permit.

5.1.5 pH

Consistent with the requirements of Massachusetts WQS at 314 CMR 4.05(3)(b)(3), the Permit requires that the pH of the effluent is not less than 6.5 or greater than 8.3 standard units at any time. The monitoring frequency is once per day. The DMR data during the review period show that there have been no violations of the pH limitations.

The pH requirements in the 2009 Permit are carried forward into the Draft Permit as there has been no change in the WQS with regards to pH.

5.1.6 Bacteria

The 2009 Permit includes seasonal average monthly (geometric mean) and maximum daily *Escherichia coli (E. coli)* effluent limits of 126 colony forming units (cfu) per 100 milliliters (mL) and 409 cfu/100mL, respectively, to protect seasonal recreational uses in the receiving

water from April 1st through October 31st. The DMR data during the review period shows that there was 1 violation of the maximum daily *E. coli* limitations.

As there have been no changes to the Massachusetts' bacteria criteria for Class B waters at 314 CMR 4.05(3)(b)4, the Draft Permit proposes to continue the *E. coli* limits from the 2009 Permit. The maximum daily effluent limit is the is the 90% distribution of the geometric mean of 126 cfu/100 mL⁴. The bacteria limits apply from April 1st through October 31st and the monitoring frequency is once per week.

5.1.7 Dissolved Oxygen

The 2009 Permit includes a dissolved oxygen ("DO") minimum limit of 6.0 mg/L. This requirement was established to assure that dissolved oxygen levels remain above the state water quality standard of 6.0 mg/L for cold water fisheries.

The DMR data during the review period show that there have been no violations of the DO limitations.

The Draft Permit proposes a dissolved oxygen limit of 6.0 mg/L to be consistent with the WLA. This limit will continue to be applicable from April 1 through October 31 of each year.

5.1.8 Total Residual Chlorine

The Permittee uses chlorine disinfection. The 2009 Permit includes effluent limitations for total residual chlorine (TRC) of 15 μ g/L (monthly average) and 26 μ g/L (maximum daily). The DMR data during the review period show that there have been no violations of the TRC limitations, as all TRC readings were non-detects.

The TRC permit limits are based on the instream chlorine criteria defined in *National Recommended Water Quality Criteria*: 2002, EPA 822R-02-047 (November 2002), as adopted by the MassDEP into the state water quality standards at 314 CMR 4.05(5)(e). These freshwater instream criteria for chlorine are 11 ug/l (chronic) and 19 ug/l (acute). Because the upstream chlorine is assumed to be zero in this case, the water quality-based chlorine limits are calculated as the criteria times the dilution factor, as follows:

```
Chronic criteria * dilution factor = Chronic limit 11 \mu g/L * 1.29 = 14 \mu g/L (average monthly)
```

Acute criteria * dilution factor = Acute limit $19 \mu g/L * 1.29 = 25 \mu g/L$ (maximum daily)

These limits are slightly lower than the 2009 limits, due to a decreased dilution factor at the outfall. They are included in the Draft Permit and the sampling frequency remains at 1/day.

⁴ MassDEP, "Draft 6/25/2007 Guidance on Implementation of Proposed Primary Contact Recreation Bacteria Criteria in Massachusetts Surface Water Quality Standards, 314 CMR 4.00," 2007, p.11, Table 2.

5.1.9 Ammonia

Nitrogen in the form of ammonia can reduce the receiving stream's dissolved oxygen concentration through nitrification and can be toxic to aquatic life, particularly at elevated temperatures. The toxicity level of ammonia depends on the temperature and pH of the receiving water (USEPA 1999). The applicable ammonia water quality criteria are pH and, for the chronic criteria, temperature dependent and can be derived using EPA-recommended ammonia criteria from the document: *Update of Ammonia Water Quality Criteria for Ammonia*, 1999 (EPA 822-R-99-014). These are the freshwater ammonia criteria in EPA's *National Recommended Water Quality Criteria*, 2002 (EPA 822-R-02-047) document, which are included by reference in the Massachusetts WQS (*See* 314 CMR 4.05(5)(e)). The chronic criteria are also dependent on whether early life stages of fish are present, and EPA has assumed that salmonids could be present in the receiving waters.

The DMR data during the review period shows there were no violations of the warm weather ammonia limits and 4 violations of the cold weather ammonia limits.

Ambient data, taken upstream of the Gardner outfall in the Otter River, is presented in Appendix B and shows ammonia concentrations that range from 0 to 0.5 mg/L. The median concentration for the warm weather period (June 1 through October 31) is non-detect (<0.1 mg/L) and for the cold weather period (November 1 through May 31) is also non-detect (<0.1 mg/L). Ambient sampling included pH monitoring as well, which indicates that the median pH is 6.9 S.U. in warm weather and 6.8 S.U. in cold weather. Ambient temperature data are not available, so EPA has assumed a warm weather temperature of 26° C and a cold weather temperature of 5° C. Based on this information, the applicable ammonia criteria are summarized in the table below.

Table 1 Ammonia Limits in 2009 Permit

Time Period	Monthly Average	Weekly Average
June 1 – October 31	1.0 mg/L	1.0 mg/L
	Report lb/day	Report lb/day
November 1– May 31	4.4 mg/L	4.4 mg/L
	Report lb/day	Report lb/day

Table 2 Instream Ammonia Criteria

Time Period	Acute Criterion	Chronic Criterion
June 1 – October 31	26.2 mg/L	2.92 mg/L
November 1 – May 31	28.1 mg/L	6.3 mg/L

Because the ammonia limits in the 2009 Permit are lower than the instream water quality criteria, the limits continue to be protective of water quality standards and do not need to be adjusted. Those limits and monitoring requirements have been carried forward in the Draft Permit.

5.1.10 Nutrients

Nutrients are compounds containing nitrogen and phosphorus. Although nitrogen and phosphorus are essential for plant growth, high concentrations of these nutrients can cause eutrophication, a condition in which aquatic plant and algal growth is excessive. Plant and algae respiration and decomposition reduces dissolved oxygen in the water, creating poor habitat for fish and other aquatic animals. Recent studies provide evidence that both phosphorus and nitrogen can play a role in the eutrophication of certain ecosystems. However, typically phosphorus is the limiting nutrient triggering eutrophication in fresh water ecosystems and nitrogen in marine or estuarine ecosystems. Thus, for this receiving water, this permit, phosphorus [or nitrogen or both] is the nutrient of concern evaluated for effluent limitations in the discussion below.

5.1.10.1 Total Nitrogen

The Gardner WWTP discharges to the Otter River, which drains to Millers River, then the Connecticut River, and eventually to the Long Island Sound (LIS). In December 2000, the Connecticut Department of Energy and Environmental Protection (CT DEEP) and New York State Department of Environmental Conservation (NYSDEC) completed a Total Maximum Daily Load (TMDL) for addressing nitrogen-driven eutrophication impacts in LIS. The TMDL included a Waste Load Allocation (WLA) for point sources and a Load Allocation (LA) for non-point sources. The point source WLA for out-of-basin sources (Massachusetts, New Hampshire and Vermont point sources discharging to the Connecticut, Housatonic and Thames River watersheds) requires an aggregate 25% reduction from the baseline total nitrogen loading estimated in the TMDL.

The 1998 baseline out-of-basin total nitrogen point source loadings estimated for the Connecticut, Housatonic, and Thames River watersheds were 21,672 lb/day, 3,286 lb/day, and 1,253 lb/day respectively (see Table 3: Estimated Out-of-Basin Point Source Nitrogen Loadings to the Connecticut, Housatonic and Thames Rivers Watersheds below) including those from publicly and privately owned treatment works, or wastewater treatment plants (WWTPs), and industrial dischargers. Recent estimated point source maximum annual average total nitrogen loadings for the Connecticut, Housatonic, and Thames, Rivers, respectively are 14,395 lb/day, 1,628 lb/day, and 666 lb/day, based on 2013 through 2017 information and including all non-stormwater permitted dischargers in the watershed.

Table 3 Estimated Out-of-Basin Point Source Nitrogen Loads to the Connecticut, Housatonic and Thames River Watersheds

Basin	1998 Baseline Loading ¹ (lb/day)	TMDL WLA ² (lb/day)	Maximum Loading 2013 to 2017 (lb/day) ³	
Connecticut River	21,672	16,254	14,395 ⁴	
Housatonic River	3,286	2,464	1,628 ⁵	
Thames River	1,253	939	666 ⁶	
Totals	26,211	19,657	16,689	

¹ Estimated loading from TMDL, (see Appendix 3 to CT DEEP "Report on Nitrogen Loads to Long Island Sound," April 1998)

As can be seen in Table 3, the TMDL target of a 25% aggregate reduction from the 1998 baseline loadings is currently being met, and the overall loading from MA, NH and VT wastewater treatment plants discharging to the Connecticut River watershed is about 11% below the TMDL wasteload allocation. Overall the loadings from MA, NH, and VT are about 15% below the TMDL wasteload allocation.

The 2009 Permit required weekly monitoring for total nitrogen concentration, total nitrogen mass loading, total Kjeldahl nitrogen concentration, and nitrate + nitrite concentration. Using the concentration and monthly average flow data, the calculated annual average total nitrogen loading from the Gardner facility ranged from 377 to 470 lb/day from 2014 to 2018 and averaged 424 lb/day.

While substantial TN out-of-basin load reductions have occurred at some facilities by means of optimization requirements alone, concerns raised in recent public comments by the downstream state (Connecticut) and concerned citizens⁵ have highlighted the need for clearly enforceable, numeric, loading-based effluent limits to ensure that the annual aggregate nitrogen loading from out-of-basin point sources are consistent with the TMDL WLA of 19,657 lb/day and to ensure that current reductions in loading do not increase, given the continued impairment status of LIS.

After further review of the federal and state requirements, EPA agrees with the concerns raised by the downstream state and the public. As discussed in Section 2 of this Fact Sheet, statutory and regulatory requirements regarding the development of water quality-based effluent limits include provisions to ensure implementation of any available WLAs⁶, provisions to prevent

² Reduction of 25% from baseline loading

³ Estimated loading from 2013-2017 Discharge Monitoring Report data

⁴Highest load from the Connecticut River occurred in 2013

⁵Highest load from the Housatonic River occurred in 2014

⁶Highest load from the Thames River occurred in 2015

⁵ Connecticut Department of Energy and Environmental Protection letters to EPA dated February 7, 2018 and April 27, 2018; Connecticut Fund for the Environment letter to EPA dated February 7, 2018; and Connecticut River Conservancy letter to EPA dated February 18, 2018.

⁶ See 40 CFR §122.44(d)(1)(vii)(B)

further degradation of receiving waters that are already impaired⁷ and consideration of applicable water quality requirements of downstream states⁸.

The optimization requirements included, in many out-of-basin permits issued in the LIS watershed since 2007, have resulted in nitrogen reductions by means of utilizing the available equipment to minimize discharges of nitrogen. However, these requirements, by themselves, are not enforceable effluent limits that would prevent further increases in nitrogen due to population growth or new industrial dischargers. Enforceable effluent limits will ensure that as communities experience new residential, commercial and industrial growth, the nitrogen load from their POTWs do not cause or contribute to further degradation of LIS.

Therefore, EPA intends to include a total nitrogen rolling annual average mass-based loading limit (in lb/day) and a requirement to optimize current treatment systems to minimize the effluent nitrogen in all permits issued to wastewater treatment plants with design flow greater than or equal to one (1) MGD that discharge to the LIS watershed in Massachusetts.

Rather than approach this complex permitting task on an ad hoc basis, EPA instead fashioned a systemic permitting approach designed to comprehensively regulate nitrogen loading from out-of-basin nitrogen sources on a gross, basin-level scale. EPA addressed the existing TN loading to ensure achievement of the following overarching objectives:

- the overall out-of-basin TN load does not increase, given that the LIS is already nitrogen impaired;
- effluent limits are annual average mass-based, consistent with the assumptions of the TMDL;
- no individual facility is left with an effluent limit that is not achievable using readily available treatment technology at the facility's design flow; and
- smaller facilities can achieve their limits through optimization.

EPA's derivation of effluent limitations to implement these objectives, based on its best professional judgment and information reasonably available to the permit writer at the time of permit issuance, consists of three essential parts:

- First, EPA identified the existing aggregate load from all contributing facilities in a given state.
- Second, because Long Island Sound is already nitrogen impaired and failing to achieve applicable water quality standards, EPA capped that load to avoid contributing to further impairments.
- Third, EPA allocated the load according to a water quality-related consideration rationally related to achieving water quality standards in Long Island Sound and carrying out the objectives of the Act.

In the case of Massachusetts, that consideration was facility size, with loads distributed based on

⁷ See 40 CFR § 122.44(d)(1)(vii)(B), 40 CFR § 131.12(a)(1), and 314 CMR 4.04(1)

⁸ See 40 C.F.R § 122.44(d)(4) and CWA section 401(a)(2)

the design flow of the POTW treatment plants. In deriving design-flow-based effluent limitations, EPA utilized the following methodology:

- EPA estimated the current maximum out-of-basin annual point source load using data for the five years prior to the year of the Draft Permit, consistent with Region 1's ordinary practice of using the most recent five years of data in the derivation of effluent limits for permits, which is in accordance with the recommendation in EPA guidance to use three to five years and, by use of the longer timeframe, is intended to more fully capture a representative data set (see estimate of recent effluent loadings in Appendix D);
- It prioritized effluent limits for major POTW facilities with design flow greater than 1 MGD, consistent with the definition of major facility in 40 CFR § 122.2;
- It developed mass-based rolling annual average TN effluent limits based on design flow (consistent with 40 CFR § 122.45(b)(1)) and effluent concentrations that can achieved by means of currently available nitrogen removal technology for all facilities and the design flow for each facility, where effluent limit (lb/day) = Concentration (mg/L) x Design Flow (MGD) x 8.345;
- For POTW facilities with design flow less than 10 MGD, EPA based limits on concentrations that can typically be achieved through optimization, with more aggressive optimization expected for facilities with design flow greater than 5 MGD; and,
- For the four POTW facilities with design flow greater than 10 MGD (which together comprise more than half of the total Massachusetts load to LIS), EPA based limits on concentrations achievable through optimization or upgrades.

Table 4 summarizes the approach to update TN requirements for this and future permits in the LIS watershed in Massachusetts. EPA is also working with the States of New Hampshire and Vermont to ensure that comparable requirements are included in NPDES permits issued in those states.

Table 4 Annual Average Total Nitrogen Limits for Massachusetts WWTP Dischargers to the Long Island Sound Watershed

Facility Design Flow, Q _D (MGD)	Number of Facilities	Annual Average TN Limit (lb/day)
$Q_D \ge 50$	1	Q _D (MGD) * 5 mg/L * 8.345 + optimize
$10 \le Q_D < 50$	3	Q _D (MGD) * 5 mg/L * 8.345 + optimize
$5 < Q_D < 10$	6	Q _D (MGD) * 8 mg/L * 8.345 + optimize
$1 \le Q_D \le 5$	19	Q _D (MGD) * 10 mg/L * 8.345 + optimize
$0.1 \le Q_D < 1$	17	Optimize
$Q_{\rm D} < 0.1$	8	TN monitoring only

The optimization condition in the Draft Permit requires the permittee to evaluate alternative methods of operating their treatment plant to optimize the removal of nitrogen, and to describe previous and ongoing optimization efforts. Facilities not currently engaged in optimization efforts will also be required to implement optimization measures, so that the aggregate 25%

reduction is maintained or increased.

Specifically, the draft permit requires an evaluation of alternative methods of operating the existing wastewater treatment facility to control total nitrogen levels, including, but not limited to, operational changes designed to enhance nitrification (seasonal and year-round), incorporation of anoxic zones, septage receiving policies and procedures, and side stream management. This evaluation is required to be completed and submitted to EPA and MassDEP within one year of the effective date of the permit, along with a description of past and ongoing optimization efforts. The permit also requires implementation of optimization methods to ensure that the facility is operated in such a way that discharges of total nitrogen are minimized. The permit requires annual reports to be submitted that summarize progress and activities related to optimizing nitrogen removal efficiencies and track trends relative to previous years.

In addition to the rolling annual average total nitrogen effluent limit and optimization requirements, the draft permit includes weekly monitoring and average monthly reporting requirements for total nitrogen (TN), total Kjeldahl nitrogen (TKN), and total nitrite/nitrate nitrogen (NO₂/NO₃).

Since the design flow for the facility is in the range of 1 MGD \leq QD \leq 5 MGD (5.0 MGD), the annual loading TN limit calculated for the Draft Permit is:

$$5.0 \text{ MGD} * 10 \text{ mg/L} * 8.345 = 417 \text{ lb/day}.$$

The effluent limit is a rolling annual average based on the average of the current monthly average and the monthly average of the previous 11 months. A 12-month compliance schedule to meet the total nitrogen limit is included in the draft permit.

Future Nitrogen Limits

The new nitrogen annual loading limit in this draft permit is intended to meet the requirements of the 2001 LIS TMDL which was developed to address hypoxic conditions in the bottom waters of LIS⁹. In December 2015, EPA signed a letter detailing a post-TMDL EPA nitrogen reduction strategy for waters in the LIS watershed. The strategy recognizes that more work may need to be done to reduce nitrogen levels, further improve DO conditions, and attain other related water quality standards in LIS, particularly in coastal embayments and the estuarine portions of rivers that flow into the Sound. EPA is working to establish nitrogen thresholds for Western LIS and several coastal embayments, including the Connecticut River. Documents regarding the EPA Nitrogen Reduction Strategy are available for public review on EPA's Long Island Sound website (http://longislandsoundstudy.net/issues-actions/water-quality/nitrogen-strategy/). Upon completion of establishing thresholds and assessing the water quality conditions of the estuarine waters of the Connecticut River, allocations of total nitrogen loadings may be lowered if further reductions are necessary. If reductions are needed for the Gardner discharge, a lower water quality-based effluent limit will be added in a future permit action. If so, EPA anticipates exploring possible trading approaches for nitrogen loading in the Massachusetts portion of the Connecticut River watershed.

⁹ For more information see http://longislandsoundstudy.net/about/our-mission/management-plan/hypoxia/

Although not a permit requirement, it is recommended that any facilities planning that might be conducted for this facility consider alternatives for further enhancing nitrogen reduction beyond the requirements in this permit.

5.1.10.2 Phosphorus

While phosphorus is an essential nutrient for the growth of aquatic plants, it can stimulate rapid plant growth in freshwater ecosystems when it is present in high quantities. The excessive growth of aquatic plants and algae within freshwater systems negatively impacts water quality and can interfere with the attainment of designated uses by: 1) increasing oxygen demand within the water body to support an increase in both plant respiration and the biological breakdown of dead organic (plant) matter; 2) causing an unpleasant appearance and odor; 3) interfering with navigation and recreation; 4) reducing water clarity; 5) reducing the quality and availability of suitable habitat for aquatic life; 6) producing toxic cyanobacteria during certain algal blooms. Cultural (or accelerated) eutrophication is the term used to describe dense and excessive plant growth in a water body that results from nutrients entering the system as a result of human activities. Discharges from municipal and industrial wastewater treatment plants, agriculture runoff, and stormwater are examples of human-derived (i.e. anthropogenic) sources of nutrients in surface waters.

The 2009 Permit includes effluent limitations for phosphorus at a monthly effluent limit of 0.12 mg/L for the warm months (April 1 – October 31) and 1.0 mg/L average monthly effluent limit during the cold months (November 1-March 31). It also requires daily maximum monitoring in both warm and cold months, and mass-based limits of 5.0 lb/day in the warm months, and 41.7 lb/day in the cold months. The DMR data from April 2014 through March 2019, show that there have been no violations of the phosphorus limits.

The MA WQS under 314 CMR 4.05(5)(c) requires that, unless naturally occurring, surface waters must be free from nutrients that cause or contribute to impairment of the existing or designated uses, and the concentration of phosphorus may not exceed site specific criteria developed in a TMDL. Nutrients are also prohibited in concentrations that would cause or contribute to cultural eutrophication.

In the absence of numeric criteria for phosphorus, EPA uses nationally recommended criteria and other technical guidance to develop effluent limitations for the discharge of phosphorus. EPA has published national guidance documents that contain recommended total phosphorus criteria and other indicators of eutrophication. The following summarizes the available guidance:

- EPA's 1986 Quality Criteria for Water (the "Gold Book") recommends that in-stream phosphorus concentrations not exceed 0.05 mg/L in any stream entering a lake or reservoir, 0.1 mg/L for any stream not discharging directly to lakes or impoundments, and 0.025 mg/L within a lake or reservoir. For this segment of the Otter River, the 0.1 mg/L criteria would apply downstream of the discharge.
- As the Gold Book notes, there are natural conditions of a water body that can result in either increased or reduced eutrophication response to phosphorus inputs; in some waters tighter phosphorus reductions may be needed, while in some others a higher total phosphorus threshold could be assimilated without inducing a eutrophic response. In this

- case, EPA is not aware of any evidence that the Otter is unusually susceptible to eutrophication impacts, so that the $100~\mu g/L$ (0.100 mg/L) threshold appears sufficient in this receiving water. EPA is not aware of evidence of factors that are reducing eutrophic response in the Otter downstream of the discharge.
- In 2001, EPA released recommended Ecoregional Nutrient Criteria, established as part of an effort to reduce problems associated with excess nutrients in water bodies in specific areas of the country. The published criteria represent conditions in waters within ecoregions that are minimally impacted by human activities, and thus free from the effects of cultural eutrophication. Gardner is located within Ecoregion XIV, Eastern Coastal Plains. The reference 25th percentile total phosphorus criteria for this ecoregion, found in Ambient Water Quality Criteria Recommendations: Information Supporting the Development of State and Tribal Nutrient Criteria, Rivers and Streams in Ecoregion XIV (EPA December 2000) is 31.25 μg/L (0.0325 mg/L).
- Elevated concentration of *chlorophyll a*, excessive algal and macrophyte growth, and low levels of dissolved oxygen are all effects of nutrient enrichment. The relationship between these factors and high in-stream total phosphorus concentrations is well documented in scientific literature, including guidance developed by EPA to address nutrient over-enrichment (Nutrient Criteria Technical Guidance Manual Rivers and Streams, EPA July 2000 [EPA-822-B-00-002]).

EPA is using the Gold Book criteria in this permit, as its recommendations are from an effects-based approach.

EPA is not aware of any new upstream ambient phosphorus data and therefore is continuing the total phosphorus effluent limits from the 2009 permit as they are expected to continue to protect water quality standards downstream of the discharge. Therefore, the Draft Permit continues the mass-based limits of 5.0 lb/day in the warm months (April 1 – October 31), and 41.7 lbs/day in the cold months (November 1 – March 31). The Draft Permit also continues the warm weather concentration limit of 0.12 mg/L, and cold weather concentration limit of 1.0 mg/L. The sampling frequencies of 2/week during the warm months, and 1/week during the cold months, and reporting of the daily maximums for mass and concentration are also continued in the Draft Permit. The Draft Permit also includes an ambient monitoring requirement to ensure that current ambient phosphorus data are available to use in the reassessment of the total phosphorus effluent in the next permitting cycle.

5.1.11 Metals

Dissolved fractions of certain metals in water can be toxic to aquatic life. Therefore, there is a need to limit toxic metal concentrations in the effluent where aquatic life may be impacted. For the development of the Draft Permit, analyses were completed to evaluate whether there is reasonable potential for effluent discharges to cause or contribute to exceedances of the water quality criteria for aluminum, cadmium, copper, lead, nickel and zinc and/or to evaluate whether any existing limits in the 2009 Permit for these metals continue to be protective, given the updated upstream hydrologic and chemical characteristics of the receiving water. The 2009 Permit included effluent limits for aluminum, cadmium, copper, lead, and mercury. A summary

of recent metals compliance and monitoring results is provided in Appendix A.

5.1.11.1 Applicable Metals Criteria

State water quality criteria for cadmium, copper, lead, nickel and zinc are established in terms of dissolved metals. However, many inorganic components of domestic wastewater, including metals, are in particulate form, and differences in the chemical composition between the effluent and the receiving water affects the partitioning of metals between the particulate and dissolved fractions as the effluent mixes with the receiving water, often resulting in a transition from the particulate to dissolved form (*The Metals Translator: Guidance for Calculating a Total Recoverable Permit Limit from a Dissolved Criterion* (USEPA 1996 [EPA-823-B96-007]). Consequently, quantifying only the dissolved fraction of metals in the effluent prior to discharge may not accurately reflect the biologically-available portion of metals in the receiving water. Regulations at 40 CFR § 122.45(c) require, with limited exceptions, that effluent limits for metals in NPDES permits be expressed as total recoverable metals.

Additionally, the criteria for cadmium, copper, lead, nickel and zinc are hardness-dependent using the equations in EPA's National Recommended Water Quality Criteria: 2002, which are incorporated into the Massachusetts WQS by reference. The estimated hardness of the Otter River downstream of the treatment plant is calculated using the critical low flow (7Q10), the design flow of the treatment plant, and the median hardness for both the receiving water upstream of the discharge and the treatment plant effluent. Effluent and receiving water data are presented in Appendices A and B. Using the mass balance equation discussed in the next section (substituting hardness for metal concentration), the resulting downstream hardness is 148.7 mg/L and the corresponding criteria are presented in Appendix C.

Massachusetts aluminum criteria are not hardness-dependent and are expressed as total recoverable aluminum.

5.1.11.2 Reasonable Potential Analysis and Limit Derivation

To determine whether the effluent has the reasonable potential to cause or contribute to an exceedance above the in-stream water quality criteria for each metal, the following mass balance is used to project in-stream metal concentrations downstream from the discharge.

$$Q_sC_s + Q_dC_d = Q_rC_r$$

Solving for the receiving water metal concentration downstream of the discharge (C_r) yields:

$$C_{\rm r} = \frac{Q_{\rm s}C_{\rm s} + Q_{\rm d}C_{\rm d}}{Q_{\rm r}}$$

Where:

 $Q_s = 7Q10$ flow upstream of Facility

 Q_d = design flow of Facility

 $Q_r = \text{combined stream flow } (7Q10 + \text{design flow})$

 C_s = median upstream metal concentration

 C_d = effluent metals concentration (95th percentile¹⁰)

Reasonable potential is then determined by comparing this resultant in-stream concentration with the acute and chronic criteria for each metal. The discharge is determined to have the reasonable potential to cause or contribute to a violation of water quality standards if both the effluent concentration (C_d) and the downstream concentration (C_r) exceed the criteria. If there is reasonable potential for either acute or chronic conditions, the appropriate limit is then calculated by rearranging the above mass balance to solve for the effluent concentration (C_d) using the relevant criterion as the resultant in-stream concentration (C_r).

For metals with an existing limit in the 2009 Permit, a reasonable potential determination is not applicable, so the table indicates "N/A" for reasonable potential. In such cases, the same mass balance equation is used to determine if a more stringent limit would be required to meet WQS under current conditions. The limit is determined to be the more stringent of either (1) the existing limit or (2) the calculated effluent concentration (C_d) allowable to meet WQS based on current conditions. However, if the mass balance indicates that a less stringent effluent concentration (C_d) would meet WQS under current conditions, a case-by-case analysis must be done to determine if backsliding is allowable based on the exceptions found at 40 CFR § 122.44(1)(2)(i).

The results of this analysis for each metal are presented in Appendix C. As shown in Appendix C, the Draft Permit includes limits for aluminum, cadmium, copper and lead. The chronic (monthly average) aluminum limit, acute (daily max) copper limit, chronic (monthly average) copper limit, chronic (monthly average) cadmium limit, and chronic (monthly average) lead limit, are carried forward from the 2009 Permit and continue to be protective of water quality standards.

Mercury

The 2009 permit includes 1.3 μ g/L average monthly and 2.3 μ g/L maximum daily limits for mercury, with 1/month testing. All of the readings were non-detects (at a maximum permitted method detection limit of 0.2 μ g/L), so there were no violations of the mercury limits. The limits, and 1/month monitoring frequency, are continued in this permit.

5.1.12 Whole Effluent Toxicity

Sections 402(a)(2) and 308(a) of the CWA provide EPA and States with the authority to require toxicity testing. Section 308 specifically describes biological monitoring methods as techniques that may be used to carry out objectives of the CWA. Whole effluent toxicity (WET) testing is conducted to ensure that the additivity, antagonism, synergism and persistence of the pollutants in the discharge do not cause toxicity, even when the pollutants are present at low concentrations in the effluent. The inclusion of WET requirements in the Draft Permit will assure that the

¹⁰ The Facility's effluent concentrations (from Appendix A) were characterized assuming a lognormal distribution to determine the estimated 95th percentile of the data. The 95th percentiles were determined using the quantitative approach found in Appendix E of EPA's *Technical Support Document for Water Quality-based Toxics Control* (TSD).

Facility does not discharge combinations of pollutants into the receiving water in amounts that would affect aquatic life or human health.

In addition, under § 301(b)(1)(C) of the CWA, discharges are subject to effluent limitations based on WQSs. Under certain narrative State WQSs, and §§ 301, 303 and 402 of the CWA, EPA and the States may establish toxicity-based limitations to implement the narrative "no toxics in toxic amounts". The Massachusetts WQSs at 314 CMR 4.05(5)(e) state, "All surface waters shall be free from pollutants in concentrations or combinations that are toxic to humans, aquatic life or wildlife."

National studies conducted by the EPA have demonstrated that domestic sources, as well as industrial sources, contribute toxic constituents to POTWs. These constituents include metals, chlorinated solvents, aromatic hydrocarbons and others. Some of these constituents may cause synergistic effects, even if they are present in low concentrations. Because of the source variability and contribution of toxic constituents in domestic and industrial sources, EPA assumes that there is a reasonable potential for this discharge to cause or contribute to an exceedance of the "no toxics in toxic amounts" narrative water quality standard.

Further, EPA Region 1 and MassDEP¹¹ current toxic policies require toxicity testing for all dischargers such as the Gardner WWTF. In accordance with these policies, whole effluent chronic effects are regulated by limiting the highest measured continuous concentration of an effluent that causes no observed chronic effect on a representative standard test organism, known as the chronic No Observed Effect Concentration (C-NOEC). Whole effluent acute effects are regulated by limiting the concentration that is lethal to 50% of the test organisms, known as the LC₅₀. According to this policy dischargers having a dilution factor less than 10 are required to conduct acute and chronic toxicity testing four times per year for two species. Additionally, for discharges with dilution factors less than 10, the C-NOEC effluent limit should be greater than or equal to the receiving water concentration and the LC₅₀ limit should be greater than or equal to 100%.

The chronic and acute WET limits in the 2009 Permit are C-NOEC greater than or equal to 72% and LC₅₀ greater than or equal to 100%, respectively, using the daphnid, *Ceriodaphnia dubia (C. dubia)*, and the fathead minnow (*Pimiphales promelas*) as the test species. The Facility violated the limits five times between January 2014 and January 2019, as shown in the DMR summary in Appendix A. Three of the violations were of the daphnid chronic test, one of the daphnid acute test, and one of the minnow chronic test. The most recent violation was in July 2017.

Based on the dilution factor of 1.29, the Draft Permit includes revised limits for chronic toxicity.

C-NOEC
$$\ge$$
 RWC = 1/dilution factor = 1/1.29 = 0.78 (78%)

The draft permit carries forward the requirements for quarterly chronic and acute toxicity tests using the species *Ceriodaphnia dubia* and *Pimiphales promelas*. The acute toxicity endpoint, expressed as LC50, must equal or exceed 100% effluent. The chronic toxicity endpoint, expressed as C-NOEC (no effect concentration), must equal or exceed 78% effluent. The tests

¹¹ Implementation Policy for the Control of Toxic Pollutants in Surface Waters, MassDEP 1990

must be performed in accordance with the test procedures and protocols specified in Permit Attachments A and B. Finally, the Draft Permit requires reporting of the dilution water chemical analysis in addition to the effluent chemical analysis.

5.1.13 Per- and polyfluoroalkyl substances (PFAS)

As explained at https://www.epa.gov/pfas, PFAS are a group of synthetic chemicals that have been in use since the 1940s. PFAS are found in a wide array of consumer and industrial products. PFAS manufacturing and processing facilities, facilities using PFAS in production of other products, airports, and military installations can be contributors of PFAS releases into the air, soil, and water. Due to their widespread use and persistence in the environment, most people in the United States have been exposed to PFAS. Exposure to some PFAS above certain levels may increase risk of adverse health effects. ¹² EPA is collecting information to evaluate the potential impacts that discharges of PFAS from wastewater treatment plants may have on downstream drinking water, recreational and aquatic life uses.

On January 27, 2020, Massachusetts DEP established an Office of Research and Standards Guideline (ORSG) level for drinking water that applies to the sum of the following PFAS^{13,14}:

- Perfluorohexanesulfonic acid (PFHxS)
- Perfluoroheptanoic acid (PFHpA)
- Perfluorononanoic acid (PFNA)
- Perfluorooctanesulfonic acid (PFOS)
- Perfluorooctanoic acid (PFOA)
- Perfluorodecanoic acid (PFDA)

Based on the ORSG, MassDEP recommends that:

- 1. Consumers in sensitive subgroups (pregnant women, nursing mothers and infants) not consume water when the level of the six PFAS substances, individually or in combination, is above 20 ppt.
- 2. Public water suppliers take steps expeditiously to lower levels of the six PFAS individually or in combination, to below 20 ppt for all consumers.

In December 2019, MassDEP proposed revisions to 310 CMR 22.00: Drinking Water Regulation that would set a new PFAS Maximum Contaminant Level (MCL) of 20 ppt (ng/L) for the sum of the concentrations of six PFAS compounds, including all six compounds addressed by the ORSG (listed above).

¹² EPA, *EPA's Per- and Polyfluoroalkyl Substances (PFAS) Action Plan*, EPA 823R18004, February 2019. Available at: https://www.epa.gov/sites/production/files/2019-02/documents/pfas action plan 021319 508compliant 1.pdf

¹³ https://www.mass.gov/info-details/per-and-polyfluoroalkyl-substances-pfas

¹⁴ https://www.mass.gov/doc/massdep-ors-guideline-for-pfas/download

Although the Massachusetts water quality standards do not include numeric criteria for PFAS, the Massachusetts narrative criterion for toxic substances at 314 CMR 4.05(5)(e) states:

All surface waters shall be free from pollutants in concentrations or combinations that are toxic to humans, aquatic life or wildlife.

The narrative criterion is further elaborated at 314 CMR 4.05(5)(e)2 which states:

Human Health Risk Levels. Where EPA has not set human health risk levels for a toxic pollutant, the human health-based regulation of the toxic pollutant shall be in accordance with guidance issued by the Department of Environmental Protection's Office of Research and Standards. The Department's goal is to prevent all adverse health effects which may result from the ingestion, inhalation or dermal absorption of toxins attributable to waters during their reasonable use as designated in 314 CMR 4.00.

Since PFAS chemicals are persistent in the environment and may lead to adverse human health and environmental effects, the Draft Permit requires that the facility conduct quarterly influent, effluent and sludge sampling for PFAS chemicals and annual sampling of certain industrial users, six months after appropriate, multi-lab validated test methods are made available by EPA to the public.

The purpose of this monitoring and reporting requirement is to better understand potential discharges of PFAS from this facility and to inform future permitting decisions, including the potential development of water quality based effluent limits on a facility- specific basis. EPA is authorized to require this monitoring and reporting by CWA § 308(a), which states:

"SEC. 308. (a) Whenever required to carry out the objective of this Act, including but not limited to (1) developing or assisting in the development of any effluent limitation, or other limitation, prohibition, or effluent standard, pretreatment standard, or standard of performance under this Act; (2) determining whether any person is in violation of any such effluent limitation, or other limitation, prohibition or effluent standard, pretreatment standard, or standard of performance; (3) any requirement established under this section; or (4) carrying out sections 305, 311, 402, 404 (relating to State permit programs), 405, and 504 of this Act—

(A) the Administrator shall require the owner or operator of any point source to (i) establish and maintain such records, (ii) make such reports, (iii) install, use, and maintain such monitoring equipment or methods (including where appropriate, biological monitoring methods), (iv) sample such effluents (in accordance with such methods, at such locations, at such intervals, and in such manner as the Administrator shall prescribe), and (v) provide such other information as he may reasonably require;".

Since an EPA method for sampling and analyzing PFAS in wastewater and sludge is not currently available, the PFAS sampling requirement in the Draft Permit includes a compliance schedule which delays the effective date of this requirement until 6 months after EPA's multi-lab validated method for wastewater and biosolids is made available to the public on EPA's CWA

methods program websites. For wastewater see https://www.epa.gov/cwa-methods/other-clean-water-act-test-methods. For biosolids, see https://www.epa.gov/cwa-methods/other-clean-water-act-test-methods-biosolids. EPA expects these methods will be available by the end of 2021. This approach is consistent with 40 CFR § 122.44(i)(1)(iv)(B) which states that in the case of pollutants or pollutant parameters for which there are no approved methods under 40 CFR Part 136 or methods are not otherwise required under 40 CFR chapter I, subchapter N or O, monitoring shall be conducted according to a test procedure specified in the permit for such pollutants or pollutant parameters.

5.2 Industrial Pretreatment Program

The permittee is required to administer a pretreatment program based on the authority granted under 40 CFR § 122.44(j), 40 CFR Part 403 and Section 307 of the Act. The Permittee's pretreatment program received EPA approval on July 22, 1985 and, as a result, appropriate pretreatment program requirements were incorporated into the previous permit, which were consistent with that approval and federal pretreatment regulations in effect when the permit was issued.

The Federal Pretreatment Regulations in 40 CFR Part 403 were amended in October 1988, in July 1990, and again in October 2005. Those amendments established new requirements for implementation of pretreatment programs. Upon reissuance of this NPDES permit, the permittee is obligated to modify its pretreatment program to be consistent with current Federal Regulations. The activities that the permittee must address include, but are not limited to, the following: 1) develop and enforce EPA approved specific effluent limits (technically-based local limits); 2) revise the local sewer-use ordinance or regulation, as appropriate, to be consistent with Federal Regulations; 3) develop an enforcement response plan; 4) implement a slug control evaluation program; 5) track significant noncompliance for industrial users; and 6) establish a definition of and track significant industrial users.

These requirements are necessary to ensure continued compliance with the POTW's NPDES permit and its sludge use or disposal practices.

In addition to the requirements described above, the Draft Permit requires the permittee to submit to EPA in writing, within 180 days of the permit's effective date, a description of proposed changes to permittee's pretreatment program deemed necessary to assure conformity with current federal pretreatment regulations. These requirements are included in the Draft Permit to ensure that the pretreatment program is consistent and up-to-date with all pretreatment requirements in effect. Lastly, the permittee must continue to submit, annually by March 1st, a pretreatment report detailing the activities of the program for the twelve-month period ending 60 days prior to the due date.

5.3 Sludge Conditions

Section 405(d) of the Clean Water Act requires that EPA develop technical standards regarding the use and disposal of sewage sludge. On February 19, 1993, EPA promulgated technical standards. These standards are required to be implemented through permits. The conditions in the permit satisfy this requirement.

5.4 Infiltration/Inflow (I/I)

Infiltration is groundwater that enters the collection system though physical defects such as cracked pipes, or deteriorated joints. Inflow is extraneous flow entering the collection system through point sources such as roof leaders, yard and area drains, sump pumps, manhole covers, tide gates, and cross connections from storm water systems. Significant I/I in a collection system may displace sanitary flow, reducing the capacity and the efficiency of the treatment works and may cause bypasses to secondary treatment. It greatly increases the potential for sanitary sewer overflows (SSOs) in separate systems, and combined sewer overflows (CSOs) in combined systems.

The Draft Permit includes a requirement for the Permittee to control infiltration and inflow (I/I) within the sewer collections system it owns and operates. The Permittee executed a plan to reduce I/I that focused on re-lining 18 miles of wastewater mains. Average I/I was reduced from 1.790 MGD to 1.342 MGD over the period from 2009 – 2014. The City has not done any projects to reduce I/I since 2014.

5.5 Operation and Maintenance of the Sewer System

The standard permit conditions for 'Proper Operation and Maintenance', found at 40 CFR § 122.41(e), require the proper operation and maintenance of permitted wastewater systems and related facilities to achieve permit conditions. The requirements at 40 CFR § 122.41(d) impose a 'duty to mitigate' upon the permittee, which requires that "all reasonable steps be taken to minimize or prevent any discharge violation of the permit that has a reasonable likelihood of adversity affecting human health or the environment. EPA and MassDEP maintain that an I/I removal program is an integral component of ensuring permit compliance with the requirements of the permit under the provisions at 40 CFR § 122.41(d) and (e).

General requirements for proper operation and maintenance, and mitigation have been included in Part II of the permit. Specific permit conditions have also been included in Part I.C. and I.D. of the Draft Permit. These requirements include mapping of the wastewater collection system, preparing and implementing a collection system operation and maintenance plan, reporting of unauthorized discharges including SSOs, maintaining an adequate maintenance staff, performing preventative maintenance, controlling inflow and infiltration to separate sewer collection systems (combined systems are not subject to I/I requirements) to the extent necessary to prevent SSOs and I/I related effluent violations at the Wastewater Treatment Facility and maintaining alternate power where necessary. These requirements are included to minimize the occurrence of permit violations that have a reasonable likelihood of adversely affecting human health or the environment.

Some of the requirements in the Draft Permit are not included in the 2009 Permit, including collection system mapping. EPA has determined that this additional requirement is necessary to ensure the proper operation and maintenance of the collection system and has included schedules for completing these requirements in the Draft Permit.

Because Ashburnham owns and operates a collection system that discharges to the Gardner WWTF, they have been included as co-permittee for the specific permit requirements discussed

in the paragraph above. The historical background and legal framework underlying this copermittee approach is set forth in Appendix E to this Fact Sheet, EPA Region 1 NPDES Permitting Approach for Publicly Owned Treatment Works that Include Municipal Satellite Sewage Collection Systems.

5.6 Standard Conditions

The standard conditions of the permit are based on 40 CFR §122, Subparts A, C, and D and 40 CFR § 124, Subparts A, D, E, and F and are consistent with management requirements common to other permits.

6 Federal Permitting Requirements

6.1 Endangered Species Act

Section 7(a) of the Endangered Species Act of 1973, as amended ("ESA"), grants authority and imposes requirements on federal agencies regarding endangered or threatened species of fish, wildlife, or plants (listed species) and habitat of such species that has been designated as critical (a "critical habitat").

Section 7(a)(2) of the ESA requires every federal agency, in consultation with and with the assistance of the Secretary of Interior, to ensure that any action it authorizes, funds or carries out, in the United States or upon the high seas, is not likely to jeopardize the continued existence of any listed species or result in the destruction or adverse modification of critical habitat. The United States Fish and Wildlife Service ("USFWS") administers Section 7 consultations for freshwater species. The National Marine Fisheries Service ("NOAA Fisheries") administers Section 7 consultations for marine and anadromous species.

The federal action being considered in this case is EPA's proposed NPDES permit for the Facility. The Draft Permit is intended to replace the 2009 Permit in governing the Facility. As the federal agency charged with authorizing the discharge from this Facility, EPA determines potential impacts to federally listed species, and initiates consultation, when required under § 7(a)(2) of the ESA.

EPA has reviewed the federal endangered or threatened species of fish, wildlife, and plants in the expected action area of the outfall to determine if EPA's proposed NPDES permit could potentially impact any such listed species. For protected species under the jurisdiction of the USFWS, one listed endangered species, the northern long-eared bat (*Myotis septentrionalis*), was identified as potentially occurring in the action area of the Otter River. ¹⁵ According to the USFWS, the northern long-eared bat is found in "winter – mines and caves, summer – wide variety of forested habitats". This species is not aquatic, so the discharge will have no direct effect on this mammal. Further, the permit action is also expected to have no indirect effect on the species because it is not expected to impact insects, the primary prey of the northern long-eared bat. Therefore, the proposed permit action is deemed to have no impact on this listed

¹⁵See §7 resources for USFWS at https://ecos.fws.gov/ipac/.

species.

In addition, two anadromous fish species under the jurisdiction of NOAA Fisheries occur in Massachusetts waters, the shortnose sturgeon (*Acipenser brevirostrom*) and Atlantic sturgeon (*Acipenser oxyrinchus*), classified as threatened and/or endangered. EPA reviewed threatened and endangered species information from relevant sources. ¹⁶ Based on this review, no protected species under the jurisdiction of NOAA Fisheries are expected to be present in the action area of the Gardner Facility.

Because no federally listed threatened or endangered species have been identified as occuring in the vicinity of this discharge and the action area of the Gardner WWTF outfall, EPA finds that adoption of the proposed permit will have no effect on any threatened or endangered species or their critical habitat, and consultation with USFWS or NOAA Fisheries under Section 7 of the ESA is not required.

EPA will reevaluate the need for consultation with the services: (a) if new information reveals effects of the action that may affect listed species or critical habitat in a manner or to an extent not previously considered in the consultation; (b) if the identified action is subsequently modified in a manner that causes an effect to the listed species or critical habitat that was not considered in the consultation; or (c) if a new species is listed or critical habitat is designated that may be affected by the identified action.

6.2 Essential Fish Habitat

Under the 1996 Amendments (PL 104-267) to the Magnuson-Stevens Fishery Conservation and Management Act (*see* 16 U.S.C. § 1801 et seq., 1998), EPA is required to consult with the National Marine Fisheries Service ("NOAA Fisheries") if EPA's action or proposed actions that it funds, permits, or undertakes, "may adversely impact any essential fish habitat". *See* 16 U.S.C. § 1855(b).

The Amendments broadly define "essential fish habitat" ("EFH") as: "waters and substrate necessary to fish for spawning, breeding, feeding, or growth to maturity". See 16 U.S.C. § 1802(10). "Adverse impact" means any impact that reduces the quality and/or quantity of EFH, 50 CFR § 600.910(a). Adverse effects may include direct (e.g., contamination or physical disruption), indirect (e.g., loss of prey, reduction in species' fecundity), site specific or habitatwide impacts, including individual, cumulative, or synergistic consequences of actions.

EFH is only designated for fish species for which federal Fisheries Management Plans exist. *See* 16 U.S.C. § 1855(b)(1)(A). EFH designations for New England were approved by the U.S. Department of Commerce on March 3, 1999.

As noted in Section 4 of the Fact Sheet, the Gardner WWTF discharges through outfall 001 into Otter River. This river is a tributary of the Millers River, within Segment MA35-07. This segment is 4.4 miles in length and travels from the Gardner WWTF to the Seaman Paper Dam in

¹⁶ See NOAA Fisheries ESA Mapper at https://www.fisheries.noaa.gov/new-england-mid-atlantic/consultations/section-7-species-critical-habitat-information-maps-greater#esa-section-7-mapper

Templeton, Mass. The Otter River then flows into the Millers River. The Millers River is part of the Connecticut River Watershed, which discharges to the Long Island Sound. Both the Millers River and the Connecticut River are designated as Atlantic salmon (*Salmo salar*) EFH. However, the Otter River is not designated as EFH. The long upstream distance of the action area from the confluence with the Millers River, in addition to the fish passage obstruction of the Seaman Paper Dam downstream from the action area, support the determination that the Gardner WWTF discharge and related action area is not located in an EFH designated reach of the river.

Since the Otter River is not covered by an EFH designation for riverine systems¹⁷, EPA has determined that consultation with NOAA Fisheries is not required.

7 Public Comments, Hearing Requests and Permit Appeals

All persons, including applicants, who believe any condition of the Draft Permit is inappropriate must raise all issues and submit all available arguments and all supporting material for their arguments in full by the close of the public comment period, to:

Doug MacLean EPA Region 1 5 Post Office Square, Suite 100 (6-4) Boston, Massachusetts 02109-3912

Telephone: (617) 918-1608

Email: maclean.douglas@epa.gov.

Prior to the close of the public comment period, any person, may submit a written request to EPA for a public hearing to consider the Draft Permit. Such requests shall state the nature of the issues proposed to be raised in the hearing. A public meeting may be held if the criteria stated in 40 CFR § 124.12 are satisfied. In reaching a final decision on the Draft Permit, the EPA will respond to all significant comments in a Response to Comments document attached to the Final Permit and make these responses available to the public at EPA's Boston office and on EPA's website.

Following the close of the comment period, and after any public hearings, if such hearings are held, the EPA will issue a Final Permit decision, forward a copy of the final decision to the applicant, and provide a copy or notice of availability of the final decision to each person who has submitted written comments or requested notice. The Final Permit is issued by EPA under federal law and constitutes a federal NPDES Permit issued by EPA pursuant to the Federal Clean Water Act, 33 U.S.C. §§ 1251 et *seq*. Within 30 days after EPA serves notice of the issuance of the Final Permit decision, an appeal of the federal NPDES permit may be commenced by filing a petition for review of the permit with the Clerk of EPA's Environmental Appeals Board in accordance with the procedures at 40 CFR § 124.19.

¹⁷ https://www.habitat.noaa.gov/application/efhmapper/index.html

8 Administrative Record

Following U.S. Centers for Disease Control and Prevention (CDC) and U.S. Office of Personnel Management (OPM) guidance and specific state guidelines impacting our regional offices, EPA's workforce has been directed to telework to help prevent transmission of the coronavirus. While in this workforce telework status, there are practical limitations on the ability of Agency personnel to allow the public to review the administrative record in person at the EPA Boston office. However, any documents relating to this draft can be requested from the individual listed above.

July 2020		
Date		

Ken Moraff, Director Water Division U.S. Environmental Protection Agency

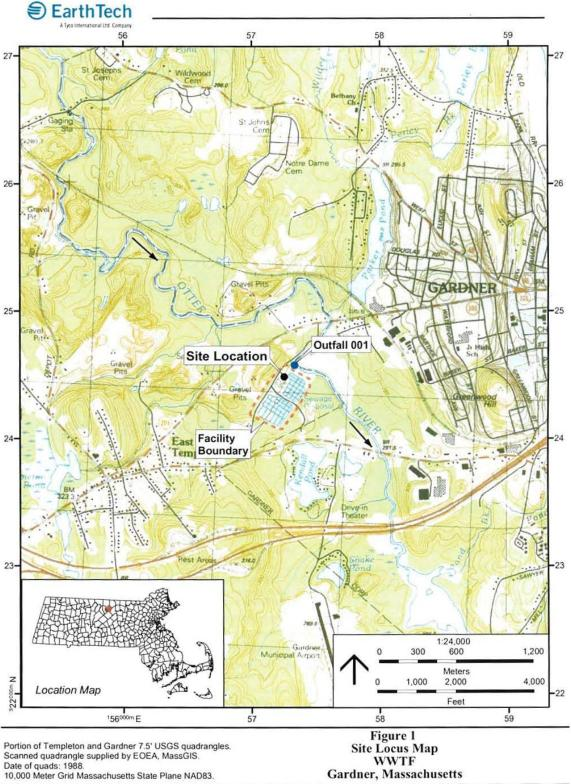


Figure 1. Gardner Outfall Location Map

Gardner, Massachusetts

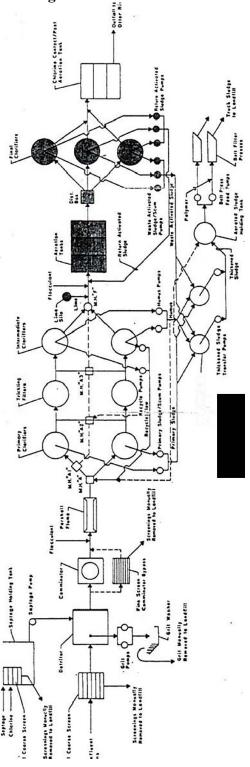


Figure 2. Flow Schematic.

Outfall - Monitoring Location - 001

		1						
Parameter	Flow	Flow	BOD5	BOD5	BOD5	BOD5	BOD5	BOD5
	Annual Rolling Ave	Daily Max	Monthly Ave	Monthly Ave	Monthly Ave	Monthly Ave	Weekly Ave	Weekly Ave
Units	MGD	MGD	lb/d	lb/d	mg/L	mg/L	mg/L	mg/L
Effluent Limit		Report	1093	364	26.2		39.3	
Liliaelit Lililit	<u> </u>	Кероп	1093	304	20.2	0.1	39.3	0.7
Minimum	2.44	2.1	0	0	0	0	0	0
Maximum	2.44	13.9	469	89	20.8	3		
Median	2.86				0.8		3	
No. of Violations		N/A	0	0.0	0.0	0.4		
ito: or violations		14/74						
10/31/2014	2.84	6.3		0		0		0
11/30/2014	2.88		0	, and the second se	0		0	Ĭ
12/31/2014	3.04		54.5		1.8		3.5	
1/31/2015	3.01	3.7	469		20.8		25	
2/28/2015					12.1		24	
3/31/2015			40		1.9		4	
4/30/2015		6.3		0		0		0
5/31/2015				0		0		0
6/30/2015	2.83			0		0		0
7/31/2015		3.5		32.5		1.7		3
8/31/2015				6.9		0.4		4.5
9/30/2015				0		0		0
10/31/2015	2.73			0		0		0
11/30/2015			0		0		0	
12/31/2015	2.51	3.2	0		0		0	
1/31/2016			0		0		0	
2/29/2016					0.8		3	
3/31/2016			0		0		0	
4/30/2016				0		0		0
5/31/2016	2.52	2.96		4.3		0.2		0
6/30/2016				6.4		0.3		2.5
7/31/2016	2.44	2.4		8.3		0.5		2
8/31/2016	2.45			3.3		0.2		1
9/30/2016	2.45	2.4		0		0		0
10/31/2016	2.46	2.3		6.3		0.4		1.5
11/30/2016	2.47	2.9	12.2		0.7		2	
12/31/2016	2.48	2.9	4.6		0.3		1	
1/31/2017	2.52	3.6	15.8		0.6		2.5	
2/28/2017	2.52	6.2	0		0		0	

Outfall - Monitoring Location - 001

Parameter	Flow	Flow	BOD5	BOD5	BOD5	BOD5	BOD5	BOD5
		_	_	Monthly Ave	Monthly Ave	Monthly Ave	Weekly Ave	Weekly Ave
Units	MGD	MGD	lb/d	lb/d	mg/L	mg/L	mg/L	mg/L
Effluent Limit	5	Report	1093	364	26.2	8.7	39.3	8.7
3/31/2017	2.5		14.7		0.6		1.5	
4/30/2017	2.64			73.2		1.3		3.5
5/31/2017	2.8	6.9		0		0		0
6/30/2017	2.89	4.9		20.4		0.5		2
7/31/2017	2.7	2.91		0		0		0
8/31/2017	2.91	2.6		5.8		0.3		1.5
9/30/2017	2.94	3.3		8.6		0.5		1
10/31/2017	3.02	8.9	00.4	23.7		0.8		1
11/30/2017	3.11	4.9	28.4		1		2.5	
12/31/2017	3.13	3	5.6		0.3		1.5	
1/31/2018	3.19		116.1		4.9		8	
2/28/2018	3.27	5.9	174.7		5.4		11.5	
3/31/2018 4/30/2018	3.35 3.29	6.9 6.1	25.9	8.3	0.8	0.3	3	1
5/31/2018	3.29	3.9		31.5		1.5		7.5
6/30/2018	3.17			49.9		3		8.5
7/31/2018	3.00	5.7		16.1		0.8		1.5
8/31/2018	3.11			33.8		1.1		3
9/30/2018	3.42	9.8		89		2.5		4
10/31/2018	3.42	5.6		31.1		0.9		2.5
11/30/2018			144		2.5		3.5	
12/31/2018	3.73	6.8	82.6		2.1		3.5	
1/31/2019		13.9			2.6		5.5	
2/28/2019	3.84				1.8		3.5	
3/31/2019	3.77	6.1	54.9		1.9		3.5	
4/30/2019	3.8		20	85.3		2.3		4
5/31/2019	4	5.5		32.8		1		3
6/30/2019	3.97	3.3		12.5		0.5		2
7/31/2019	2.8			9.2		0.4		1
8/31/2019	2.7	3		21.5		1		2.5
9/30/2019		4.2		52.2		2.6		3.5

Outfall - Monitoring Location - 001

Γ	T	ı	T	T		ı	T	
Parameter	BOD5	BOD5	BOD5	BOD5	TSS	TSS	TSS	TSS
	D '' M			Monthly Ave				
H-4-	Daily Max		Weekly Ave	Min		Monthly Ave		
Units	mg/L	lb/d	lb/d	% 85	lb/d	lb/d	mg/L	mg/L
Effluent Limit	Report	1640	364	63	1093	729	17.4	26.2
Minimum	0	0	0	88	6.9	0	0	0.3
Maximum	26		221.4	100	296.1	191.7	5.3	
Median	3		32.5	99.9	81.1	50.5		
No. of Violations	N/A	03.1	0	0	01.1	0	0	
INO. OF VIOLATIONS	N/A	•	U		U	-	0	
10/31/2014	0		0	99.9		36.9	1.9	
11/30/2014	0			99.9	63.6		1.0	3.1
12/31/2014	8			99	155			4.1
1/31/2015				88	296.1			13.4
2/28/2015				93	166.6			9.6
3/31/2015				99	186			8.4
4/30/2015			0	99.9		191.7	5.3	
5/31/2015	0		0	99.9		91.3		
6/30/2015	0		0	99.9		48	2.2	
7/31/2015	9		60	99		50.5	2.3	
8/31/2015	3		86.3	99.9		47.4	2.6	1
9/30/2015	0		0	99.9		24.2	1.3	
10/31/2015	0		0	99.9		44.2	2.8	
11/30/2015	0	0		99.9	60.3			3.9
12/31/2015	0	0		99.9	81.1			4.7
1/31/2016	0	0		99.9	66.7			3.1
2/29/2016	6	85.1		99	83.8			3.3
3/31/2016		0		99.9	98.7			3.3
4/30/2016			0	99.9		80.7	3	
5/31/2016			0	99.9		60.8		
6/30/2016			48	99.9		63.4		
7/31/2016			33.4	99.9		54.5		
8/31/2016			16.7	99.9		54.5		
9/30/2016			0	99.9		83.9		
10/31/2016			25			51	3	
11/30/2016		33.4		99.9	103			5.5
12/31/2016				99.9	40.7			2.1
1/31/2017	5			99.9	22.2			1
2/28/2017	0	0		99.9	30			1.3

Outfall - Monitoring Location - 001

Parameter	BOD5	BOD5	BOD5	BOD5	TSS	TSS	TSS	TSS
	Daily Max	Weekly Ave	Weekly Ave	Monthly Ave Min	Monthly Ave	Monthly Ave	Monthly Ave	Monthly Ave
Units	mg/L	lb/d	lb/d	%	lb/d	lb/d	mg/L	mg/L
Effluent Limit	Report	1640	364	85	1093	729		26.2
3/31/2017	3	33.8		99.9	219.1			7.1
4/30/2017	5		221.4	98		106.1	1.8	
5/31/2017	0		0	99.9		5.8	0.2	
6/30/2017	4		81.7	99.99		60.3	2	
7/31/2017	0		0	99.9		23.7	1.3	
8/31/2017	3		28.8	99.9		20.4	1.1	
9/30/2017	2		18.3	99.9		51.3	2.4	
10/31/2017	3		18.3	99		85.3	3.7	
11/30/2017	3	110.9		99	92.5			3.2
12/31/2017	2	35		99.9	113.9			4.8
1/31/2018	12	161		98	67.8			2.8
2/28/2018		310.2		97	132.6			3.9
3/31/2018		117.6		99	36.7			1.1
4/30/2018	2		33.4	99.9		66.3		
5/31/2018			157.2	99		28.9		
6/30/2018			141.8	99		82.2	4.6	
7/31/2018			32.5	99.9		3.5	0.2	
8/31/2018			96.3	99.9		0	0	
9/30/2018	4		176.8	99		80.9	1.4	
10/31/2018			72.1	99.9		61.9	1.6	
11/30/2018				98				1.4
12/31/2018				99	56.8			1.4
1/31/2019		124.3		99	70.1			2.4
2/28/2019		104.7		99	6.9			0.3
3/31/2019		107.2		99	32.1			1.4
4/30/2019			132.6	99		0		
5/31/2019			102.6	100		0		
6/30/2019			50	100		6.5		
7/31/2019			23.4	99		25.9		
8/31/2019			54.6	100		0		
9/30/2019	7		73	99		0	0	

Outfall - Monitoring Location - 001

Parameter	TSS	TSS	TSS	TSS	TSS	TSS	рН	рН
						Monthly Ave		
	•		Daily Max		,	Min	Minimum	Maximum
	mg/L	mg/L	mg/L	lb/d	lb/d	%	SU	SU
Effluent Limit	17.4	39.3	Report	1640	729	85	6.5	8.3
Minimum	0		0	17.8	0	93		
Maximum	19		22	421.6	682.2	100	6.8	7.65
Median	4		5		83.4	99	6.55	7.035
No. of Violations	1	0	N/A	0	0	0	0	0
10/31/2014	4	_	4		81.7	99		7.01
11/30/2014		5	5	104.3		98		7.06
12/31/2014		8	8			97	6.57	7.65
1/31/2015		21.5	22	421.6		93	6.5	7.08
2/28/2015		14.5	15			95	6.5	6.85
3/31/2015		13				94	6.5	6.78
4/30/2015	7		10		235.2	96		6.92
5/31/2015			7		159.7	98		6.95
6/30/2015	2.5		3		50.9	99		
7/31/2015			6		80.5	99	6.53	7.14
8/31/2015			4		71.7	99		7.01
9/30/2015			4		48.4	99	6.58	6.93
10/31/2015	5		5		79.2	99	6.5	7.03
11/30/2015		5	5	75.1		98	6.5	7.05
12/31/2015		11	11	183.5		98		
1/31/2016		3.5	4			98		
2/29/2016		4	4	123.4		98		6.97
3/31/2016		4	5	118.4		97	6.5	
4/30/2016			5		120.1	98	6.57	6.92
5/31/2016			5		83.4	98		7.05
6/30/2016	5.5		6		105.5	98		
7/31/2016			10		148.9	99		7.42
8/31/2016			7		110.1	99		7.33
9/30/2016	7.5		11		133	97	6.52	7.21
10/31/2016	9		7		156.8	99	6.5	
11/30/2016		10.5	11	205.2		98		6.87
12/31/2016		6.5	8	122.6		99	6.51	6.81
1/31/2017		2.7	8			99.9		7.07
2/28/2017		4	4	81.7		99	6.56	6.99

Outfall - Monitoring Location - 001

Parameter	TSS	TSS	TSS	TSS	TSS	TSS	рН	рН
	Weekly Ave	Weekly Ave	Daily Max	Weekly Ave	Weekly Ave	Monthly Ave Min	Minimum	Maximum
Units	mg/L	mg/L	mg/L	lb/d	lb/d	%	SU	SU
Effluent Limit	17.4	39.3	Report	1640	729	85	6.5	8.3
3/31/2017		13	22	303.6		96	6.51	6.85
4/30/2017	19		7		682.2	96	6.55	6.92
5/31/2017	1		2		29.2	99.9	6.62	7.01
6/30/2017	4		6		106.3	98	6.5	7.61
7/31/2017	6.5		7		118.4	99	6.51	7.11
8/31/2017	1.5		5		28.8	99.9	6.6	7.22
9/30/2017	4.5		5		93.4	99	6.8	7.28
10/31/2017	8		9		146.8	96	6.72	7.24
11/30/2017		5.5	6	239.4		98	6.59	7.3
12/31/2017		11.5	14	276.5		98	6.51	7.04
1/31/2018		4.5	6	92.6		98	6.69	7.21
2/28/2018		6	8	240.2		98	6.61	7
3/31/2018		3.5	4	106.8		99	6.56	7.07
4/30/2018	4		4		133.4	99	6.52	7.03
5/31/2018	2.5		3		62.6	99	6.6	7.17
6/30/2018	17		20		303.6	98	6.51	7.04
7/31/2018	0.7		2		11.7	99.9	6.58	7.17
8/31/2018	0		0		0	99.9	6.6	7.03
9/30/2018	3		3		203.9	99	6.68	7.18
10/31/2018	3.5		5		123.8	99	6.71	7.13
11/30/2018		2	5			99		7.02
12/31/2018		4.5	4	279		99	6.64	7.01
1/31/2019		0.7	14	17.8		100	6.67	7.07
2/28/2019		12	2	358.6		100	6.59	7.13
3/31/2019		5.5	6	128.4		99	6.56	6.96
4/30/2019	0		0		0	100	6.59	6.91
5/31/2019	0		0		0	100	6.69	6.98
6/30/2019	1		2		25.9	100	6.51	7.01
7/31/2019	3		7		67.6	94	6.68	7.06
8/31/2019			0		0	100	6.78	7.14
9/30/2019	0		0		0	100	6.52	7.12

Outfall - Monitoring Location - 001

		I				l .	I	<u> </u>
Parameter	E. coli	E. coli	TRC	TRC	DO	Ammonia	Ammonia	Ammonia
	Monthly							
	Geometric							
	Mean	Daily Max	Monthly Ave	Daily Max	Daily Min	Monthly Ave	Monthly Ave	Monthly Ave
Units	CFU/100mL	CFU/100mL	ug/L	ug/L	mg/L	lb/d	mg/L	mg/L
Effluent Limit	126	409	15	26	6	Report	1	4.4
Minimum	1			0	6.4	0		
Maximum	29	649	0	0	9.2	298.1	0.1	11.84
Median	4	16	0	0	7.7	0.565	0	0.08
No. of Violations	0	1	0	0	0	N/A	0	2
	_							
10/31/2014	7	21	0	0	8			-
11/30/2014						0		0
12/31/2014						298.1		9.2
1/31/2015						261.54		11.84
2/28/2015						28.69		1.58
3/31/2015						3.09		0.13
4/30/2015		19	0	0	8.7	7.06		0.18
5/31/2015	3	6	0	0	8.3	0.56		0.03
6/30/2015	3	11	0	0	8.1	0	0	
7/31/2015	5	48	0	0	8.1	0	0	
8/31/2015	4	10	0	0	7.5	0	0	
9/30/2015	3	5	0	0	7.9	1.03	0.04	
10/31/2015	3	5	0	0	8.3	0	0	
11/30/2015						0		0
12/31/2015						0		0
1/31/2016						22.1		0.78
2/29/2016						0		0
3/31/2016						0		0
4/30/2016	4	16	0	0	9.1	0		0
5/31/2016	2	4	0	0	8.3	0.5		0.03
6/30/2016	2	7	0	0	7.5			
7/31/2016	5	36	0	0	6.9	0	0	
8/31/2016	3	8	0	0	7.2	0	0	
9/30/2016	7	41	0	0	7.5	0.46	0.03	
10/31/2016	16	201	0	0	7.9	0		
11/30/2016						0.73		0.04
12/31/2016						0.92		0.05
1/31/2017						3.4		0.12
2/28/2017						0		0

Outfall - Monitoring Location - 001

Parameter	E. coli	E. coli	TRC	TRC	DO	Ammonia	Ammonia	Ammonia
	Monthly Geometric Mean	Daily Max	Monthly Ave	Daily Max	Daily Min	Monthly Ave	Monthly Ave	Monthly Ave
Units	CFU/100mL	CFU/100mL	ug/L	ug/L	mg/L	lb/d	mg/L	mg/L
Effluent Limit	126	409	15	26	6	Report	1	4.4
3/31/2017						15.8		0.64
4/30/2017	13		0	0	6.9	47.2		0.85
5/31/2017	3	9	0	0	7.3	0		0
6/30/2017	2	7	0		8.2	0	0	
7/31/2017	1	2	0	0	7.5		-	
8/31/2017	2	4	0	0	7.1	0.75		
9/30/2017	2		0	0	7.2	1.29	0.05	
10/31/2017	7	12	0	0	6.4	0	0	
11/30/2017						0		0
12/31/2017						0.56		0.03
1/31/2018						2.67		0.13
2/28/2018						25.02		0.93
3/31/2018						0		0
4/30/2018	2	4	0	0	7.9	2.15		0.06
5/31/2018	2	5	0	0	9.2	2.84		0.12
6/30/2018	13	18	0	0	8.2	1.79	0.1	
7/31/2018	12	649	0	0	7.1	1.05	0.06	
8/31/2018	5	42	0	0	7.4	0	0	
9/30/2018	29	108	0	0	7	1.94	0.05	
10/31/2018	2	3	0	0	7.2	0.57	0.02	
11/30/2018						4.42		0.08
12/31/2018						2.63		0.08
1/31/2019						4.34		0.15
2/28/2019						0		0
3/31/2019						2.19		0.08
4/30/2019	7	17	0	0	7.2	7.74		0.22
5/31/2019	5	17	0	0	7.7	4.84		0.14
6/30/2019			0	0	7.8		0.05	
7/31/2019	4	34	0	0	8		0.07	
8/31/2019					7.8			
9/30/2019				0	7.4		0.03	

Outfall - Monitoring Location - 001

		1						
Parameter	Ammonia	Ammonia	Ammonia	TKN	TKN	TN	TN	TN
	Weekly Ave	Weekly Ave	Weekly Ave	Monthly Ave	Daily Max	Monthly Ave	Monthly Ave	Daily Max
Units	mg/L	mg/L	lb/d	mg/L	mg/L	lb/d	mg/L	lb/d
Effluent Limit	1	4.4	Report	Report	Report	Report	Report	Report
Minimum	0	0	0	0	0	245.3	9.5	310.6
Maximum	0.2	16.1	847.7	18.2	40.7	1002.9	30.4	1750.4
Median	0	0.2	3.67	0	0	431.25	18.2	528.8
No. of Violations	0	2	N/A	N/A	N/A	N/A	N/A	N/A
10/31/2014	0		0	0	0	420.6		576.5
11/30/2014		0	_	0	0	435.2		553.9
12/31/2014		16	560.45		40.7	1002.9		
1/31/2015		16.1	483.4	14.85	16.5	610.9	_	642.6
2/28/2015		3.3			2.1	431.4	24.6	
3/31/2015		0.3		0.2	0.5		19.8	
4/30/2015		0.35		0	0	585.7	17.2	828.4
5/31/2015		0.1	2.25	0.04	0.15		21.3	630.5
6/30/2015	0		0	0	0	431.5		462.4
7/31/2015	0		0	0.02	0.1	452.6		645.1
8/31/2015	0		0	0	0	428		484
9/30/2015	0		0	0	0			
10/31/2015	0.2		5.17	0	0	406	25.6	
11/30/2015		0	0	0	0			545.4
12/31/2015		0	0	0	0	395	21.3	453.2
1/31/2016		1.95						
2/29/2016		0		0	0			
3/31/2016		0		0	0		14.1	550.4
4/30/2016		0			0.1	355.8		
5/31/2016		0.1	2	0	0	482		
6/30/2016	0		0	0	0			
7/31/2016			0		0		18.1	341.5
8/31/2016			0	0.02	0.1	327	17.8	
9/30/2016			1.83	0.03	0.1	335.8		366
10/31/2016	0		0	0.05	0.2	282.7	17.4	310.6
11/30/2016		0.2	3.67	0	0	304.3		
12/31/2016		0.2	3.67	0.05	0.2	394.3		
1/31/2017		0.6		0	0			566.6
2/28/2017		0	0	0	0	444	19.3	510

Outfall - Monitoring Location - 001

Parameter	Ammonia	Ammonia	Ammonia	TKN	TKN	TN	TN	TN
	Weekly Ave	Weekly Ave	Weekly Ave	Monthly Ave	Daily Max	Monthly Ave	Monthly Ave	Daily Max
Units	mg/L	mg/L	lb/d	mg/L	mg/L	lb/d	mg/L	lb/d
Effluent Limit	1	4.4	Report	Report	Report	Report	Report	Report
3/31/2017		2.1	47.3	0	0	484.2		528.7
4/30/2017		1.9	118.9	1.5	3.1	512.6	12.5	608.6
5/31/2017		0	0	0	0	512	15	547
6/30/2017	0		0	0	0	452	17.1	598
7/31/2017	0		0	0.03	0.1	345.8	18.9	431.6
8/31/2017	0.1		192	0.02	0.1	382.6	20.4	498.7
9/30/2017	0.2		5.17	0	0	508	22.9	652
10/31/2017	0		0	0	0	436	21.9	556
11/30/2017		0	0	0	0	486	18.3	582
12/31/2017		0.1	2.25	0	0	515	21.8	620.5
1/31/2018		0.3	5.84	0	0	391.6	14.9	462.9
2/28/2018		3.5	93.4	1.03	3.9	431.1	13.2	531.1
3/31/2018		0	0	0	0	404.8	12.6	481.4
4/30/2018		0.15	5.38	0	0	387.9	10.5	528.9
5/31/2018		0.2	26.6	0.02	0.1	375.3	16.7	568
6/30/2018	0.2		3.67	0	0	334.2	19.2	400
7/31/2018			1.75	0	0	245.3	13.4	326.9
8/31/2018	0		0	0	0	374.2	10.8	442.9
9/30/2018			811.3	0.08	0.3	512.9		
10/31/2018	0.1		3.42	0	0	477.9		518.9
11/30/2018		0.1						
12/31/2018		0.3			0.3			
1/31/2019		0.1	810.4		0			
2/28/2019		0			0.3			
3/31/2019		0.3	653	0	0	384.7	15	
4/30/2019		0.4		0.55	2			
5/31/2019		0.5		0.14	0.4	374.4		453.4
6/30/2019			798.1	0.11	0.1			
7/31/2019			736.3	0	0		15.8	
8/31/2019			833.7	0	0			
9/30/2019			847.7	0.03	0.1	466.6		

Outfall - Monitoring Location - 001

Parameter	TN	Nitrite+Nitrate	Nitrite+Nitrate	ТР	ТР	TP	TP
	Daily Max	Monthly Ave	Daily Max		Monthly Ave	Monthly Ave	Monthly Ave
Units	mg/L	mg/L	mg/L	lb/d	lb/d	mg/L	mg/L
Effluent Limit	Report	Report	Report	41.7	5	0.12	1
Minimum	11.5					0.01	0.06
Maximum	58.3			11.92		0.1	0.51
Median	22.55					0.06	
No. of Violations	N/A	N/A	N/A	0	0	0	0
40/04/0044	05.0	04.00	05.0		0.00	0.04	
10/31/2014 11/30/2014			25.6 24.6		0.68	0.04	0.13
12/31/2014		11.8					
1/31/2014			27.6 17.8				0.21 0.51
2/28/2015				5.74			0.31
3/31/2015				4.87			0.33
4/30/2015		17.2		4.07	2.88	0.08	
5/31/2015		21.3			1.3	0.06	
6/30/2015		20.8			1.51	0.07	
7/31/2015		20.2	26.6		1.4	0.06	
8/31/2015		24.1	26.4		0.9		
9/30/2015					0.52	0.03	
10/31/2015					0.99	0.06	
11/30/2015		30.4		2.29			0.15
12/31/2015		21.3		4.29			0.23
1/31/2016							0.3
2/29/2016							0.31
3/31/2016							0.24
4/30/2016	15.5	13.03			2.25	0.08	
5/31/2016	25.7	22.8	25.7		1.8	0.08	
6/30/2016	26	20.5	25.95		0.97	0.05	
7/31/2016	20.4	18.1	20.4		0.75	0.05	
8/31/2016	24.9	17.8	24.9		0.81	0.04	
9/30/2016	19.3	18.7	19.3		0.98	0.05	
10/31/2016	19.7	17.4	19.7		1.37	0.08	
11/30/2016	19.6	16.75	19.55	4.75			0.25
12/31/2016	26.3	20.34	26.25	4.66			0.24
1/31/2017			19.98	7.41			0.29
2/28/2017	22.6	19.3	22.6	7.1			0.31

Outfall - Monitoring Location - 001

Parameter	TN	Nitrite+Nitrate	Nitrite+Nitrate	ТР	ТР	ТР	TP
	Daily Max	Monthly Ave	Daily Max	_	Monthly Ave	Monthly Ave	
Units	mg/L	mg/L	mg/L	lb/d	lb/d	mg/L	mg/L
Effluent Limit	Report	Report	Report	41.7	5	0.12	1
3/31/2017		17.02	20.93	3.46			0.11
4/30/2017	16.3	10.97	16.3		3.94	0.08	
5/31/2017	17.6	15	17.6		1.16	0.03	
6/30/2017	25.6	17.1	25.6		2.53	0.09	
7/31/2017					1.41	0.08	
8/31/2017		20.33	25.9		1.05	0.06	
9/30/2017	25.6	23.16	25.6		0.86	0.04	
10/31/2017			27.8		2.21	0.1	
11/30/2017	24.9	16.86	24.9	6.85			0.25
12/31/2017	24.8	21.8	24.8	7			0.3
1/31/2018	22.2	14.91	22.2	8.5			0.31
2/28/2018	19.9	12.15	16	5.17			0.14
3/31/2018	15.6	12.64	15.6	1.88			0.06
4/30/2018	15.1	10.49	15.1		0.67	0.02	
5/31/2018	22.7	16.7	22.7		0.3	0.01	
6/30/2018	21.8	19.2	21.8		1.33	0.08	
7/31/2018	19.6	13.42	19.6		1.86	0.09	
8/31/2018	15	10.83	15		1.8	0.04	
9/30/2018	19.6	13.83	19.6		1.47	0.05	
10/31/2018		14.4	18.3		1.92	0.06	
11/30/2018	11.5	6.9	11.2	11.92			0.22
12/31/2018	17.7	12.08	17.7	5.92			0.16
1/31/2019	17.8	0	0	4.63			0.15
2/28/2019	19.1	17.68	19.1	11.19			0.43
3/31/2019	18.5	15.02	18.5	3.04			0.13
4/30/2019	14.6	11.89	14.6		1.7	0.04	
5/31/2019	15.2	11.97	15.2		2.28	0.06	
6/30/2019	19.7	16.33	19.7		2.18	0.09	
7/31/2019	20.5	15.8	20.5		0.85	0.04	
8/31/2019	24.1	20.85			0.39	0.02	
9/30/2019	26.2	23.05	26.2		0.21	0.01	

Outfall - Monitoring Location - 001

Parameter	ТР	ТР	Copper	Copper	Lead	Lead	Aluminum, total (as Al)	Cadmium, total (as Cd)
	Daily Max	Daily Max	Monthly Ave	Doily May	Monthly Ave	Daily Max	Monthly Ave	Monthly Ave
Units	lb/d	_				,		
Effluent Limit	Report	mg/L Report	ug/L 13.6	ug/L 22	ug/L	ug/L Report	ug/L 87	ug/L 0.5
Emuent Limit	Report	Report	13.0	22	4.4	Report	01	0.5
Minimum	0.92	0.05	0	0	0	0	0	0
Maximum	24.02	0.03	18.6	20.7	5			
Median	4.295			8	0	0		
No. of Violations	N/A	N/A	2	0	_	N/A	0	
	- 47 5	- 47 5			•	- 47 -		<u> </u>
10/31/2014	1.58	0.09	8.6	10.2	0	0	13	0
11/30/2014	4.5		11	11	2	2		
12/31/2014	12.6		10		2	2		
1/31/2015	14.48	0.66	18.6	20.7	5	6		0
2/28/2015	9.82	0.62	15.2	18	2	2	42	0
3/31/2015	6.77	0.28	13.2	17	2		84	0
4/30/2015	6.38	0.17	6.3	6.3	0			0
5/31/2015	3.4	0.14	9	9	2	2	66	0
6/30/2015	1.95	0.09	12	14	2	2	35	0
7/31/2015	2.9	0.12	13	15	0	0	40.5	0
8/31/2015	1.4	0.08	10	10	0	0	17	0
9/30/2015	0.92	0.05	10	10	2	2	30	0
10/31/2015	1.4	0.09	11.6	13	1.9	2.2	30	0
11/30/2015	3.01	0.19	12.5	16	2	2	42	0
12/31/2015	5.85	0.27	13	13	2	2	64	0
1/31/2016	7.81	0.39	9.9	9.9	0	0	20	0
2/29/2016	13.9	0.37	11	11	0	0	24	0
3/31/2016				6	0			
4/30/2016			6.7	6.7	2.1	2.1	60	
5/31/2016		0.12	8	8	0	0		
6/30/2016	1.34		9	9	0			
7/31/2016					0			
8/31/2016			9	9	0	0		
9/30/2016		0.08		12	2			
10/31/2016	1.95				0.8			
11/30/2016	6.29				3			
12/31/2016					0			
1/31/2017	10.8			8	0			
2/28/2017	8	0.37	13	13	2	2	63	0

Outfall - Monitoring Location - 001

_ ,	TD	TD	0	0	Land		Aluminum,	Cadmium,
Parameter	TP	TP	Copper	Copper	Lead	Lead	total (as Al)	total (as Cd)
	Daily Max	Daily Max	Monthly Ave	Daily Max	Monthly Ave	Daily Max	Monthly Ave	Monthly Ave
Units	lb/d	mg/L	ug/L	ug/L	ug/L	ug/L	ug/L	ug/L
Effluent Limit	Report	Report	13.6	22	4.4	Report	87	0.5
3/31/2017	6.14				1	1	70	
4/30/2017	10	0.16	0	0	0.8	0.8		
5/31/2017	2.34		0	0	0	0		
6/30/2017	4.09		0	0	0	0		0
7/31/2017	2.2	0.12	7.3	8	0.1	0.4		0
8/31/2017	1.53		11	11	0	0		
9/30/2017	2.17	0.1	7	7	0			
10/31/2017	5.14			0	0			_
11/30/2017	10.08		8	8	0			
12/31/2017	9.51	0.38	7	7	0			
1/31/2018	16.7		8	8	0			
2/28/2018	10.36		10	10	0			
3/31/2018	3.39		0	0	0			
4/30/2018	2.39		0	0	0			
5/31/2018	1.52	0.07	0	0	2	2		
6/30/2018	3.67	0.22	10	10	0	0	_	
7/31/2018	2.7	0.16	7	7	0.4	0.4		_
8/31/2018	6.31		7	7	0	0		
9/30/2018	3.25			10	0	0		
10/31/2018	5.87	0.16	7	7	0.5			
11/30/2018								
12/31/2018	10.09		0	0	0			
1/31/2019	9.05			8	0			
2/28/2019	24.02			11	0			
3/31/2019	6.31		6	6	0	0		
4/30/2019	5.32		0	0	2.1	2.1		
5/31/2019	6.42				0.2	0.2		
6/30/2019	3.25			5	0.1	0.1	4	
7/31/2019	2.34		5	5	0.1	0.1	4	
8/31/2019	1.21			4	0.1	0.1		
9/30/2019	0.92	0.05	6	6	0.1	0.1	5	0

Outfall - Monitoring Location - 001

Parameter	Mercury, total recoverable	Phosphate, dissolved / orthophosphate (as P)	Aluminum, total (as Al)	Cadmium, total (as Cd)	Mercury, total recoverable
	Monthly Ave		Daily Max	Daily Max	Daily Max
Units	ug/L	mg/L	ug/L	ug/L	ug/L
Effluent Limit	1.3	Report	Report	Report	2.3
Minimum	0	0.01	0	0	0
Maximum	0	0.24	160	0.1	0
Median	0	0.1	32.5	0	0
No. of Violations	0	N/A	N/A	N/A	0
10/31/2014	0		26	0	0
11/30/2014	0	0.05	17	0	
12/31/2014	0	0.03	30	0	
1/31/2015	0	0.12	107	0	
2/28/2015	0	0.06	42	0	
3/31/2015		0.02	99	0	
4/30/2015		0.02	19	0	
5/31/2015			93	0	0
6/30/2015	0		35	0	
7/31/2015	0		49	0	0
8/31/2015	0		17	0	0
9/30/2015	0		30	0	0
10/31/2015	0		40	0	0
11/30/2015	0	0.07	42	0	0
12/31/2015	0	0.12	64	0	0
1/31/2016	0	0.14	20	0	0
2/29/2016	0	0.23	24	0	0
3/31/2016	0	0.14	14	0	0
4/30/2016	0		60	0	
5/31/2016	0		53	0	0
6/30/2016	0		46	0	0
7/31/2016	0		40	0	0
8/31/2016	0		55	0	0
9/30/2016	0		68	0	
10/31/2016	0	0.47	160	0	0
11/30/2016	0	0.17	51	0	0
12/31/2016	0	0.16	72	0	0
1/31/2017	0	0.17	24	0	
2/28/2017	0	0.24	63	0	0

Outfall - Monitoring Location - 001

Danamatan	Mercury, total	Phosphate, dissolved / orthophosphate		Cadmium,	Mercury, total
Parameter	recoverable	(as P)	total (as Al)	total (as Cd)	recoverable
	Monthly Ave	Monthly Ave	Daily Max	Daily Max	Daily Max
Units	ug/L	mg/L	ug/L	ug/L	ug/L
Effluent Limit	1.3	Report	Report	Report	2.3
3/31/2017	0	0.01	70	0	0
4/30/2017	0		59	0	0
5/31/2017	0		19	0	0
6/30/2017	0		27.7	0	0
7/31/2017	0		76	0	0
8/31/2017	0		66	0	0
9/30/2017	0		39	0	0
10/31/2017	0	2.11	0	0	0
11/30/2017	0	0.11	0	0	0
12/31/2017	0	0.14	0	0	0
1/31/2018		0.07	0	0	0
2/28/2018	0	0.08		0	0
3/31/2018		0.03		0	0
4/30/2018			49	0	0
5/31/2018			26	0	0
6/30/2018			40	0	0
7/31/2018			0	0	0
8/31/2018			14	0	0
9/30/2018			33	0	0
10/31/2018	0	0.4	29	0	0
11/30/2018 12/31/2018	0	0.1 0.07	27 57	0	0
					0
1/31/2019 2/28/2019	0	0.05 0.18		0.1	0
3/31/2019				0	0
4/30/2019		0.09	12	0	0
5/31/2019			16	0	0
6/30/2019			4	0	0
7/31/2019			4	0	0
8/31/2019			4	0	0
9/30/2019			5	0	0
9/30/2019	0		l ³	0	ı U

Outfall - Monitoring Location - 001

				Noel Statre
			C-NOEC	7Day
	LC50 Acute	LC50 Acute	Chronic	Chronic
Parameter	Ceriodaphnia	Pimephales	Ceriodaphnia	Pimephales
	Daily Min	Daily Min	Daily Min	Daily Min
Units	%	%	%	%
Effluent Limit	100	100	72	72
Minimum	63	100	25	50
Maximum	100	100	100	
Median	100	100	100	100
No. of Violations	1	0	3	1
10/31/2014	100	100	100	100
1/31/2015	63	100	25	72
4/30/2015	100	100	100	100
7/31/2015	100	100	100	
10/31/2015	100	100	100	50
1/31/2016	100	100	100	100
4/30/2016		100	100	100
7/31/2016	100	100	100	100
10/31/2016	100	100	50	100
1/31/2017	100	100	100	100
4/30/2017	100	100	100	100
7/31/2017	100	100	50	100
10/31/2017	100	100	72	100
1/31/2018	100	100	100	100
4/30/2018	100	100	100	100
7/31/2018	100	100	100	72
10/31/2018	100	100	100	100
1/31/2019	100	100	100	100
4/30/2019	100	100	100	100
7/31/2019	100	100	100	100

Date	Aluminum (mg/L)	Ammonia as N (mg/L)	Cadmium (mg/L)	Calcium (mg/L)	Copper (mg/L)	Lead (mg/L)	Magnesium (mg/L)	Nickel (mg/L)	TSS (mg/L)	TDS (mg/L)	Total Solids (mg/L)	Tot Org Carbon (mg/L)	Zinc (mg/L)	Hardness (mg/L)	pH (measured multiple times)	pH (measured multiple times)	pH (measured multiple times)	median pH
1/13/2014	0.067	<.1		5.9	0.008	0.003	1.1	<.005	4	32	60	5.6	0.014		6.4	6.4	5.8	6.4
4/14/2014	0.12	<.1		4	<.0025	<.005	0.61	<.005	3	206	215	6	0.0090		6.8	5.8	6.8	6.8
7/14/2014	0.22	<.1		7.2	0.0167	<.005	0.83	<.005	12	332	344	13.2	0.0053		7.2	7.4	7.1	7.2
10/13/2014	0.12	<.1		10	<.0025	<.005	1.5	<.005	< 2	312	312	7.9	0.0117		6.9	7.9	7.3	7.3
1/12/2015	0.169	<.1	<.0005	6.78	<.0025	0.0025	1.29	<.005	4	268	272	4.9	0.0157		6.8	6.2	6.3	6.3
4/13/2015	0.24	<.1	<.0005	5.33	0.010	0.0010	0.94	<.005	4	224	228	5.00	0.038		7.2	7.1	6.8	7.1
7/13/2015	0.185	<.1	<.0005	6.18	0.009	0.0030	1.05	<.005	4	176	180	10.2	0.013		7.0	7.0	7.1	7
10/12/2015	0.23	<.1	<.0005	8.96	0.0865	0.0026	1.42	<.005	4	184	188	10.2	0.0237		7.1	7.5	6.7	7.1
1/1/2016	0.25	<.1	<.0005	6.76	0.0065	0.0008	1.32	<.005	< 2	140	140	6.90	0.0195		6.2	7.4	6.5	6.5
4/11/2016	0.21	<.1	<.0005	7.42	0.0037	0.0027	1.17	<.005	< 2	160	160	2.70	0.0091		7.1	6.4	6.9	6.9
7/11/2016	0.36	<.1	<.0005	10.7	0.0063	0.0005	1.77	<.005	2	188	190	10.5	0.0076	34.0	6.9	7.4	7.1	7.1
10/10/2016	0.12	<.1	<.0005	8.25	<.0025	<.005	1.53	<.005	36	176	404	6.80	0.0070	26.9	7.1	7.4	7.6	7.4
1/9/2017	0.17	<.1	<.0005	8.91	<.0025	<.005	1.77	0.002	12	228	240	7.20	0.0210	29.5	6.6	6.7	6.6	6.6
4/12/2017															7.1	6.8	7.7	7.1
5/10/2017	0.254	<.1	<.0005	7.06	<.0025	0.00123	1.26	0.00176	< 2	144	144	5.00	0.0211	5.21				
7/18/2017	0.247	<.1	<.0001	8.56	<.0025	0.002	1.38	0.004	5	196	196	10.2	0.014	27.1	6.7	6.6	6.7	6.7
10/12/2017															6.9	7.5	7.5	7.5
11/9/2017	<.012	<.1	<.0001	78.2	<.005	<.0002	3.70	0.004	3	588	692	7.2	0.016	211				
1/10/2018															6.5	6.6	6.8	6.6
2/7/2018	<.012	0.5	<.0001	93.0	0.008	<.0002	4.34	0.005	4	696	700	7.5	0.030	250				
4/11/2018															6.9	7.2	6.9	6.9
7/13/2018															6.6	6.7	6.6	6.6
8/7/2018	0.145	0.2	<.0001	8.72	<.005	0.003	1.32	<.001	5	172	300	13.8	0.015	27.2				
10/10/2018															6.7	7.2	6.9	6.9
11/7/2018	0.236	<.1	<.0001	6.56	<.005	0.002	1.08	0.002	2	108	144	12.2	0.007	20.8				
1/16/2019															7.1	7.0	7.0	7
2/1/2019	0.138	<.1	<.0001	6.52	<.005	0.0007	1.26	0.001	< 2	92	156	5.0	0.025	21.5				

APPENDIX C
METALS REASONABLE POTENTIAL AND LIMITS CALCULATIONS

Metal	Q_d	(n 1 ∕d	Qs	C _s ²	$Q_{\rm r}$		C _r Criteria		Acute Reasonable Potential	Chronic Reasonable Potential	Li	mits	
	cfs	Acute (μg/l)	Chronic (µg/l)	cfs	μg/l	cfs	Acute (μg/l)	Chronic (µg/l)	Acute (μg/l)	Chronic (µg/l)	C _d & C _r > Criteria	C _d & C _r > Criteria	Acute (μg/l)	Chronic (µg/l)
Aluminum		94.8	87.0		177.5		113.39	107.3	750	87	N	N/A	N/A	8 7.0
Cadmium		0.0	0.5		0.0		0.00	0.39	3.19	0.36	N	N/A	N/A	0.5
Copper	7.74	22.0	13.6	2.24	0.0	9.98	17.05	10.54	20.35	13.10	N/A	N/A	22.0	13.6
Lead	7.74	3.4	4.4	2.27	0.9	7.76	2.80	3.61	135.34	5.27	N	N/A	N/A	4.4
Nickel		0.0	0.0		0.0		0.00	0.00	656.46	72.99	N	N	N/A	N/A
Zinc		0.0	0.0		14.5		3.26	3.3	167.73	167.73	N	N	N/A	N/A

 $^{^{1}}$ Values represent the 95th percentile (for $n \ge 10$) or maximum (for n < 10) concentrations from the DMR data and/or WET testing data during the review period (see

Appendix A). If the metal already has a limit (for either acute or chronic conditions), the value represents the existing limit.

Median concentration for the receiving water just upstream of the facility's discharge taken from the WET testing data during the review period (see Appendix B).

Summary of Massachusetts Out-Of-Basin Wastewater Treatment Plant and Industrial Discharger Total Nitrogen Effluent Data

Permit #	Name	Туре	Design Flow (MGD)	2014-2018 Avg Flow (MGD)	2014 Average Load (lb/day)	Load	2016 Average Load (lb/day)	2017 Average Load (lb/day)	Load	2014-2018 Avg Load (lb/year)
Total Massacl	nusetts Out-of-Basin Load		262	146	11,528	11,215	9,767	10,557	10,631	10,740
Total Massa	achusetts Connecticut River Load		179.6	98	9,184	8,945	7,695	8,390	8,341	8,511
MA0101613	SPRINGFIELD REGIONAL WTP	POTW	67.00	36.26	2,303	2,377	1,643	1,953	1,684	1,992
MA0101508	CHICOPEE WPC	POTW	15.50	7.83	2,220	2,092	1,854	1,872	1,895	1,987
MA0101630	HOLYOKE WPCF	POTW	17.50	8.05	584	644	687	747	593	651
MA0101214	GREENFIELD WPCF	POTW	3.20	3.23	436	467	460	386	482	446
MA0100994	GARDNER WWTF	POTW	5.00	2.89	413	470	377	455	404	424
MA0101818	NORTHAMPTON WWTP	POTW	8.60	3.85	489	412	355	393	453	420
MA0100218	AMHERST WWTP	POTW	7.10	3.76	456	411	335	342	377	384
MA0100455	SOUTH HADLEY WWTF	POTW	4.20	2.37	393	325	288	364	315	337
MA0101478	EASTHAMPTON WWTP	POTW	3.80	3.44	202	186	262	329	639	324
MA0101800	WESTFIELD WWTP	POTW	6.10	2.88	276	225	221	189	211	224
MA0110264	AUSTRALIS AQUACULTURE, LLC	IND	0.30	0.13	149	138	116	107	74	117
MA0101168	PALMER WPCF	POTW	5.60	1.47	142	92	84	100	125	109
MA0100137	MONTAGUE WWTF	POTW	1.80		107	78	55	215	78	107
MA0100099	HADLEY WWTP	POTW	0.54			76	65	109	67	78
MA0100889	WARE WWTP	POTW	1.00	0.55	62	89	87	72	78	77
MA0101257	ORANGE WWTP	POTW	1.10		72	62	58	91	91	75
MA0003697	BARNHARDT MANUFACTURING	IND	0.89		58	78	49	54	96	67
MA0103152	BARRE WWTF	POTW	0.30			81	50	50	49	61
MA0101567	WARREN WWTP	POTW	1.50			42	124	38	55	61
MA0000469	SEAMAN PAPER OF MASSACHUSETTS	IND	1.10		26	97	53	62	46	57
MA0100005	ATHOL WWTF	POTW	1.75			56	40	39	44	51
MA0101061	NORTH BROOKFIELD WWTP	POTW	0.62	0.32	62	51	40	47	50	50
MA0110043	MCLAUGHLIN STATE TROUT HATCHERY	IND	7.50		39	44	43	41	37	41
MA0100919	SPENCER WWTP	POTW	1.08	0.35	28	33	31	29	71	38

Summary of Massachusetts Out-Of-Basin Wastewater Treatment Plant and Industrial Discharger Total Nitrogen Effluent Data

Permit #	Name	Туре	Design Flow (MGD)	2014-2018 Avg Flow (MGD)	2014 Average Load (lb/day)	2015 Average Load (lb/day)	2016 Average Load (lb/day)	2017 Average Load (lb/day)	2018 Average Load (lb/day)	2014-2018 Avg Load (lb/year)
MA0100862	WINCHENDON WPCF	POTW	1.10	0.50	25	33	29	48	40	35
MA0101290	HATFIELD WWTF	POTW	0.50	0.17	51	37	28	28	27	34
MA0101052	ERVING WWTP #2	POTW	2.70	1.78	35	38	38	33	25	34
MA0100340	TEMPLETON WWTF	POTW	2.80	0.27	19	35	18	21	35	26
MAG580004	SOUTH DEERFIELD WWTP	POTW	0.85	0.37	15	33	18	18	27	22
MA0040207	CHANG FARMS INC	IND	0.65	0.22	22	15	34	20	20	22
MA0110035	MCLAUGHLIN/SUNDERLAND STATE FISH HATCHERY	IND	2.10	2.16	25	22	19	20	25	22
MA0102148	BELCHERTOWN WRF	POTW	1.00	0.36	61	13	11	11	5.6	
MAG580002	SHELBURNE WWTF	POTW	0.25	0.16	15	13	17	17	21	17
MAG580005	SUNDERLAND WWTF	POTW	0.50	0.17	20	12	13	10	9.3	
MAG580001	OLD DEERFIELD WWTP	POTW	0.25	0.068	13	14	13	12	12	13
MA0110051	MCLAUGHLIN/BITZER STATE TROUT HATCHERY	IND	1.43	1.70	23	12	12	8.2	8.2	
MA0032573	NORTHFIELD MT HERMON SCHOOL WWTP	POTW	0.45	0.072	22	7.6	15	10	10	13
MA0100102	HARDWICK WPCF	POTW	0.23	0.12	8.2	5.9	13	4.3	17	10
MA0100200	NORTHFIELD WWTF	POTW	0.28	0.080	3.8	6.8	6.5	10	14	8.1
MA0101516	ERVING WWTP #1	POTW	1.02	0.14	7.2	6.1	3.7	10	7.5	6.9
MA0102776	ERVING WWTP #3	POTW	0.010	0.0049	6.1	2.9	6.9	8.0	7.5	
MA0102431	HARDWICK WWTP	POTW	0.040	0.016	7.4	1.5	11	6.9	2.3	
MAG580003	CHARLEMONT WWTF	POTW	0.050	0.016	7.5	4.2	4.8	4.8	4.8	
MA0101265	HUNTINGTON WWTP	POTW	0.20	0.067	4.6	4.1	5.6		5.2	
MA0100188	MONROE WWTF	POTW	0.020	0.013	<u>1.4</u>	1.4	1.2	2.3	1.7	1.6
MA0000272	PAN AM RAILWAYS YARD	IND	0.015	0.011	0.06	0.13	0.12	0.47	0.18	0.19
MA0001350	LS STARRETT PRECISION TOOLS	IND	0.025	0.014	0.03	0.0	0.08	0.07	0.04	0.05
MA0100161	ROYALSTON WWTP	POTW	0.039	0.01298	<u>0.9</u>	0.49	0.43	0.49	0.60	0.59
Total Massa	achusetts Housatonic Load		29.4	18	1,667	1,605	1,509	1,612	1,707	1,626
MA0101681	PITTSFIELD WWTF	POTW	17.00	10.55	1,179	1,176	1,145	1,245	1,319	1,213
MA0000671	CRANE WWTP	POTW	3.10	3.07	155	142	108	116	107	126

Summary of Massachusetts Out-Of-Basin Wastewater Treatment Plant and Industrial Discharger Total Nitrogen Effluent Data

Permit #	Name	Туре	Design Flow (MGD)	2014-2018 Avg Flow (MGD)	2014 Average Load (lb/day)	Load	2016 Average Load (lb/day)	2017 Average Load (lb/day)	2018 Average Load (lb/day)	2014-2018 Avg Load (lb/year)
MA0101524	GREAT BARRINGTON WWTF	POTW	3.20	0.97	110	120	100	99	124	111
MA0100935	LENOX CENTER WWTF	POTW	1.19	0.61	49	67	59	71	78	65
MA0001848	ONYX SPECIALTY PAPERS INC - WILLOW MILL	IND	1.10	0.94	51	39	44	33	22	38
MA0005011	PAPERLOGIC TURNERS FALLS MILL(6)	IND	0.70	0.73	85	17	12	6.5	Term	30
MA0100153	LEE WWTF	POTW	1.25	0.64	18	17	14	15	35	20
MA0101087	STOCKBRIDGE WWTP	POTW	0.30	0.15	10	15	16	13	10	13
MA0103110	WEST STOCKBRIDGE WWWTF	POTW	0.076	0.014	<u>5.3</u>	<u>3.8</u>	4.3	5.0	3.7	4.4
MA0001716	MEADWESTVACO CUSTOM PAPERS LAUREL MILL	IND	1.5	0.34	4.3	7.9	5.7	7.2	7.8	6.6
Total Massa	chusetts Thames River Load		11.8	6	677	666	564	556	583	609
MA0100439	WEBSTER WWTF	POTW	6.00	2.97	389	393	328	292	344	349
MA0100901	SOUTHBRIDGE WWTF	POTW	3.77	1.97	178	149	154	151	130	152
MA0101141	CHARLTON WWTF	POTW	0.45	0.21	40	75	41	68	70	59
MA0100421	STURBRIDGE WPCF	POTW	0.75	0.51	44	21	18	19	20	24
MA0101796	LEICESTER WATER SUPPLY WWTF	POTW	0.35	0.19	24	27	22	26	19	24
MA0100170	OXFORD ROCHDALE WWTP	POTW	0.50	0.24	2.4	1.0	0.23	0.57	0.49	0.9

NOTES:

- 1) italics = estimated load based on average conc & flow from other years, or if no data for any years, assumed concentration of 19.6 mg/L.
- 2) The loads represent annual totals, based on annual daily average flow and daily average nitrogen concentration.
- 3) Term = Permit was terminated in that year
- 4) This summary only includes POTWs and Industrial sources for which there was nitrogen monitoring at the outfalls for treated effluent and/or process wastewater.

Summary of New Hampshire Out-Of-Basin Wastewater Treatment Plant and Industrial Discharger Total Nitrogen Effluent Data

Permit #	Name	Туре	Design Flow (MGD)	2014-2018 Avg Flow (MGD)	2014 Average Load (lb/day)	2015 Average Load (lb/day)	2016 Average Load (lb/day)	2017 Average Load (lb/day)	2018 Average Load (lb/day)	2014-2018 Avg Load (lb/day)
Total New Hai	mpshire Out-of-Basin Load		31.5	18.6	1,662	1,457	1,370	1,555	1,154	1,440
NH0000621	BERLIN STATE FISH HATCHERY	IND	6.1	6.30	8.8	13	13	15	8.7	12
NH0000744	NH DES (TWIN MTN STATE FISH HATCHERY)	IND	1.0	0.78	2.0	5.8	6.2	5.5	5.1	4.9
NH0100099	HANOVER WWTF	POTW	2.3	1.30	<u>341</u>	<u>341</u>	313	350	361	341
NH0100145	LANCASTER WWTF	POTW	1.2	0.79	84	78	45	72	63	68
NH0100153	LITTLETON WWTP	POTW	1.5	0.69	32	36	24	31	45	34
NH0100200	NEWPORT WWTF	POTW	1.3	0.59	97	63	80	80	79	80
NH0100366	LEBANON WWTF	POTW	3.2	1.49	<u>136</u>	<u>136</u>	132	127	152	137
NH0100382	HINSDALE WWTP	POTW	0.3	0.19	<u>18</u>	17	11	20	16	16
NH0100510	WHITEFIELD WWTF	POTW	0.2	0.08	35	22	15	18	24	23
NH0100544	SUNAPEE WWTF	POTW	0.6	0.40	<u>32</u>	<u>32</u>	<u>32</u>	50	33	35
NH0100765	CHARLESTOWN WWTP	POTW	1.1	0.28	22	13	12	19	22	17
NH0100790	KEENE WWTF	POTW	6.0	2.89	<u>533</u>	<u>397</u>	<u>394</u>	<u>452</u>	<u>40</u>	363
NH0101052	TROY WWTF	POTW	0.3	0.08	23	15	12	13	25	18
NH0101150	WEST SWANZEY WWTP	POTW	0.2	0.07	6.1	6.4	7.8	7.8	15	8.7
NH0101168	MERIDEN VILLAGE WATER DISTRICT	POTW	0.1	0.03	0.53	2.5	1.4	2.9	1.3	1.7
NH0101257	CLAREMONT WWTF	POTW	3.9	1.51	<u>161</u>	<u>161</u>	<u>161</u>	163	146	158
NH0101392	BETHLEHEM VILLAGE WWTP (1)	POTW	0.3	0.21	25	26	25	29	25	26
NHG580226	GROVETON WWTP	POTW	0.4	0.12	18	13	10	12	14	13
NHG580315	COLEBROOK WWTP	POTW	0.5	0.22	26	23	21	31	31	26
NHG580391	CHESHIRE COUNTY MAPLEWOOD NURSING HOME	POTW	0.040	0.02	2.1	1.6	1.3	1.5	1.3	1.5
NHG580404	WINCHESTER WWTP	POTW	0.28	0.14	6.1	11	3.9	13	8.3	8.3
NHG580421	LISBON WWTF	POTW	0.3	0.12	26	23	19	17	17	20
NHG580536	STRATFORD VILLAGE SYSTEM	POTW	0.1	0.01	2.2	1.9	3.9	2.5	2.8	2.7
NHG580978	WOODSVILLE WWTF	POTW	0.3	0.19	22	15	19	19	13	18
NHG581206	NORTHUMBERLAND VILLAGE WPCF	POTW	0.1	0.04	2.7	3.3	3.5	2.6	3.1	3.0
NHG581214	STRATFORD-MILL HOUSE	POTW	0.0	0.01	1.4	1.5	2.2	1.8	2.3	1.8
NHG581249	LANCASTER GRANGE WWTP	POTW	0.0	0.00	0.45	0.53	0.45	0.49	0.44	0.47

NOTES:

- 1) italics = estimated load based on average conc & flow from other years, or if no data for any years, assumed concentration of 19.6 mg/L.
- 2) The loads represent annual totals, based on annual daily average flow and daily average nitrogen concentration.
- 3) Term = Permit was terminated in that year
- 4) This summary only includes POTWs and Industrial sources for which there was nitrogen monitoring at the outfalls for treated effluent and/or process wastewater.

Summary of Vermont Out-Of-Basin Wastewater Treatment Plant and Industrial Discharger Total Nitrogen Effluent Data

Total Vermont Out-of-Basin Load 18.3 7.8 1,273 1,255 1,146 1,221 1,421	2014-2018 Avg Load (lb/day)
VT0000108 PUTNEY PAPER COMPANY MILL & LAGOONS IND 0.28 0.16 22 26 20 22 17 VT0000248 FIBERMARK IND 2.00 1.06 117 82 89 106 92 VT0100013 BELLOWS FALLS WWTF POTW 1.40 0.44 136 136 136 102 179 VT0100048 BETHEL POTW 0.13 0.06 10.4 4.0 2.4 6.5 3.5 VT0100064 BRATTLEBORO WWTF POTW 3.01 1.27 487 487 446 501 421 VT0100081 CHESTER MTP POTW 0.19 0.16 16 5.0 4.5 5.6 7.6 VT0100145 LUDLOW WWTF POTW 0.71 0.37 35 27 35 41 42 VT0100277 PUTNEY POTW 0.09 0.05 16 16 11 16 21 VT0100374 SPRINGFIELD WWTF	1,263
VT0000248 FIBERMARK IND 2.00 1.06 117 82 89 106 92 VT0100013 BELLOWS FALLS WWTF POTW 1.40 0.44 136 136 136 102 179 VT0100048 BETHEL POTW 0.13 0.06 10.4 4.0 2.4 6.5 3.5 VT0100064 BRATTLEBORO WWTF POTW 3.01 1.27 487 487 446 501 421 VT0100081 CHESTER MTP POTW 0.19 0.16 16 5.0 4.5 5.6 7.6 VT0100145 LUDLOW WWTF POTW 0.71 0.37 35 27 35 41 42 VT0100277 PUTNEY POTW 0.09 0.05 16 16 11 16 21 VT0100285 RANDOLPH POTW 0.41 0.17 23 23 21 20 28 VT0100374 SPRINGFIELD WWTF POTW	1.6
VT0100013 BELLOWS FALLS WWTF POTW 1.40 0.44 136 136 102 179 VT0100048 BETHEL POTW 0.13 0.06 10.4 4.0 2.4 6.5 3.5 VT0100064 BRATTLEBORO WWTF POTW 3.01 1.27 487 487 446 501 421 VT0100081 CHESTER MTP POTW 0.19 0.16 16 5.0 4.5 5.6 7.6 VT0100145 LUDLOW WWTF POTW 0.71 0.37 35 27 35 41 42 VT0100277 PUTNEY POTW 0.09 0.05 16 16 11 16 21 VT0100285 RANDOLPH POTW 0.41 0.17 23 23 21 20 28 VT0100374 SPRINGFIELD WWTF POTW 2.20 0.98 133 133 133 120 130 VT0100447 WINDSOR-WESTON HEIGHTS POTW <t< td=""><td>22</td></t<>	22
VT0100048 BETHEL POTW 0.13 0.06 10.4 4.0 2.4 6.5 3.5 VT0100064 BRATTLEBORO WWTF POTW 3.01 1.27 487 487 446 501 421 VT0100081 CHESTER MTP POTW 0.19 0.16 16 5.0 4.5 5.6 7.6 VT0100145 LUDLOW WWTF POTW 0.71 0.37 35 27 35 41 42 VT0100277 PUTNEY POTW 0.09 0.05 16 16 11 16 21 VT0100285 RANDOLPH POTW 0.41 0.17 23 23 21 20 28 VT0100374 SPRINGFIELD WWTF POTW 2.20 0.98 133 133 133 120 130 VT0100447 WINDSOR-WESTON HEIGHTS POTW 0.02 0.01 0.40 0.53 1.2 0.88 1.0 VT0100579 ST JOHNSBURY PO	97
VT0100064 BRATTLEBORO WWTF POTW 3.01 1.27 487 487 446 501 421 VT0100081 CHESTER MTP POTW 0.19 0.16 16 5.0 4.5 5.6 7.6 VT0100145 LUDLOW WWTF POTW 0.71 0.37 35 27 35 41 42 VT0100277 PUTNEY POTW 0.09 0.05 16 16 11 16 21 VT0100285 RANDOLPH POTW 0.41 0.17 23 23 21 20 28 VT0100374 SPRINGFIELD WWTF POTW 2.20 0.98 133 133 133 120 130 VT0100447 WINDSOR-WESTON HEIGHTS POTW 0.02 0.01 0.40 0.53 1.2 0.88 1.0 VT0100579 ST JOHNSBURY POTW 1.60 0.83 34 23 13 24 146 VT01000595 LYNDON WWTP P	138
VT0100081 CHESTER MTP POTW 0.19 0.16 16 5.0 4.5 5.6 7.6 VT0100145 LUDLOW WWTF POTW 0.71 0.37 35 27 35 41 42 VT0100277 PUTNEY POTW 0.09 0.05 16 16 11 16 21 VT0100285 RANDOLPH POTW 0.41 0.17 23 23 21 20 28 VT0100374 SPRINGFIELD WWTF POTW 2.20 0.98 133 133 133 120 130 VT0100447 WINDSOR-WESTON HEIGHTS POTW 0.02 0.01 0.40 0.53 1.2 0.88 1.0 VT0100579 ST JOHNSBURY POTW 1.60 0.83 34 23 13 24 146 VT0100595 LYNDON WWTP POTW 0.76 0.15 21 21 16 24 21	5.4
VT0100145 LUDLOW WWTF POTW 0.71 0.37 35 27 35 41 42 VT0100277 PUTNEY POTW 0.09 0.05 16 16 11 16 21 VT0100285 RANDOLPH POTW 0.41 0.17 23 23 21 20 28 VT0100374 SPRINGFIELD WWTF POTW 2.20 0.98 133 133 133 120 130 VT0100447 WINDSOR-WESTON HEIGHTS POTW 0.02 0.01 0.40 0.53 1.2 0.88 1.0 VT0100579 ST JOHNSBURY POTW 1.60 0.83 34 23 13 24 146 VT0100595 LYNDON WWTP POTW 0.76 0.15 21 21 16 24 21	469
VT0100277 PUTNEY POTW 0.09 0.05 16 16 11 16 21 VT0100285 RANDOLPH POTW 0.41 0.17 23 23 21 20 28 VT0100374 SPRINGFIELD WWTF POTW 2.20 0.98 133 133 133 120 130 VT0100447 WINDSOR-WESTON HEIGHTS POTW 0.02 0.01 0.40 0.53 1.2 0.88 1.0 VT0100579 ST JOHNSBURY POTW 1.60 0.83 34 23 13 24 146 VT0100595 LYNDON WWTP POTW 0.76 0.15 21 21 16 24 21	7.6
VT0100285 RANDOLPH POTW 0.41 0.17 23 23 21 20 28 VT0100374 SPRINGFIELD WWTF POTW 2.20 0.98 133 133 133 120 130 VT0100447 WINDSOR-WESTON HEIGHTS POTW 0.02 0.01 0.40 0.53 1.2 0.88 1.0 VT0100579 ST JOHNSBURY POTW 1.60 0.83 34 23 13 24 146 VT0100595 LYNDON WWTP POTW 0.76 0.15 21 21 16 24 21	36
VT0100374 SPRINGFIELD WWTF POTW 2.20 0.98 133 133 120 130 VT0100447 WINDSOR-WESTON HEIGHTS POTW 0.02 0.01 0.40 0.53 1.2 0.88 1.0 VT0100579 ST JOHNSBURY POTW 1.60 0.83 34 23 13 24 146 VT0100595 LYNDON WWTP POTW 0.76 0.15 21 21 16 24 21	16
VT0100447 WINDSOR-WESTON HEIGHTS POTW 0.02 0.01 0.40 0.53 1.2 0.88 1.0 VT0100579 ST JOHNSBURY POTW 1.60 0.83 34 23 13 24 146 VT0100595 LYNDON WWTP POTW 0.76 0.15 21 21 16 24 21	23
VT0100579 ST JOHNSBURY POTW 1.60 0.83 34 23 13 24 146 VT0100595 LYNDON WWTP POTW 0.76 0.15 21 21 16 24 21	130
VT0100595 LYNDON WWTP POTW 0.76 0.15 21 21 16 24 21	0.8
	48
VT010063E CANAAN MTD DOTW 0.10 0.10 17 15 16 10 17	20
14 14 15 16 17 17 17 18 19 19 19 19 19 19 19	17
VT0100633 DANVILLE WPCF POTW 0.07 0.03 2.9 3.5 7.6 4.4 4.3	4.5
VT0100706 WILMINGTON WWTP POTW 0.15 0.08 3.8 15.9 10.0 4.7 17.2	10
VT0100731 READSBORO WPC POTW 0.76 0.04 3.6 3.2 2.8 3.8 4.0	3.5
VT0100749 S. WOODSTOCK WWTF POTW 0.06 0.01 1.9 1.9 0.7 1.2 3.9	1.9
VT0100757 WOODSTOCK WWTP POTW 0.46 0.22 25 23 24 26 22	24
VT0100765 WOODSTOCK - TAFTSVILLE POTW 0.02 0.00 0.32 0.24 0.20 0.55 0.87	0.44
VT0100803 BRADFORD WPCP POTW 0.15 0.08 9.1 9.1 7.7 9.4 8.5	8.8
VT0100846 BRIDGEWATER WWTF POTW 0.05 0.01 1.1 0.91 1.0 1.1 1.1	1.1
VT0100854 ROYALTON WWTF POTW 0.08 0.02 5.2 4.6 4.7 7.7 5.0	5.4
VT0100862 CAVENDISH WWTF POTW 0.16 0.06 15 10 9 11 15	12
VT0100919 WINDSOR WWTF POTW 1.13 0.25 69 69 66 65 71	68
VT0100943 CHELSEA WWTF POTW 0.07 0.02 8.2 8.2 4.8 8.9 9.9	8.0
VT0100951 RYEGATE FIRE DEPARTMENT .#2 POTW 0.01 0.00 0.55 1.1 1.9 2.1 0.76	1.3
VT0100978 HARTFORD - QUECHEE POTW 0.31 0.22 24 53 12 12 10	22
VT0101010 HARTFORD WWTF POTW 1.23 0.61 11 31 30 34 89	39
VT0101044 WHITINGHAM(JACKSONVILLE) POTW 0.06 0.02 3.2 3.5 3.4 2.8 3.1	3.2
VT0101061 LUNENBURG FIRE DISTRICT #2 POTW 0.09 0.06 7.6 6.9 5.6 3.2 7.8	6.2
VT0101109 WHITINGHAM POTW 0.02 0.01 1.2 1.4 1.5 1.2 3.0	1.7
VT0101141 SHERBURNE WPCF POTW 0.31 0.08 8.9 8.3 7.7 10 16	10

NOTES:

¹⁾ italics = estimated load based on average conc & flow from other years, or if no data for any years, assumed concentration of 19.6 mg/L.

²⁾ The loads represent annual totals, based on annual daily average flow and daily average nitrogen concentration.

³⁾ Term = Permit was terminated in that year

⁴⁾ This summary only includes POTWs and Industrial sources for which there was nitrogen monitoring at the outfalls for treated effluent and/or process wastewater.

Appendix E

EPA REGION 1 NPDES PERMITTING APPROACH FOR PUBLICLY OWNED TREATMENT WORKS THAT INCLUDE MUNICIPAL SATELLITE SEWAGE COLLECTION SYSTEMS

This regional interpretative statement provides notice to the public of EPA Region 1's interpretation of the Clean Water Act ("CWA" or "Act") and implementing regulations, and advises the public of relevant policy considerations, regarding the applicability of the National Pollutant Discharge Elimination System ("NPDES") program to publicly owned treatment works ("POTWs") that include municipal satellite sewage collection systems ("regionally integrated POTWs"). When issuing NPDES permits to these types of sanitary sewer systems, it is EPA Region 1's practice to include and regulate the owners/operators of the municipal satellite collection systems through a co-permitting structure. This interpretative statement is intended to explain, generally, the basis for this practice. EPA Region 1's decision in any particular case will be made by applying the law and regulations on the basis of specific facts when permits are issued.

EPA has set out a national policy goal for the nation's sanitary sewer systems to adhere to strict design and operational standards:

"Proper [operation and maintenance] of the nation's sewers is integral to ensuring that wastewater is collected, transported, and treated at POTWs; and to reducing the volume and frequency of ...[sanitary sewer overflow] discharges. Municipal owners and operators of sewer systems and wastewater treatment facilities need to manage their assets effectively and implement new controls, where necessary, as this infrastructure continues to age. Innovative responses from all levels of government and consumers are needed to close the gap." 1

Because ownership/operation of a regionally integrated POTW is divided among multiple parties, the owner/operator of the treatment plant many times lacks the means to implement comprehensive, system-wide operation and maintenance ("O & M") procedures. Failure to properly implement O & M measures in a POTW can cause, among other things, excessive extraneous flow (*i.e.*, inflow and infiltration) to enter, strain and occasionally overload treatment system capacity. This failure not only impedes EPA's national policy goal concerning preservation of the nation's wastewater infrastructure assets, but also frustrates achievement of the water quality- and technology-based requirements of CWA § 301 to the extent it results in sanitary sewer overflows and degraded treatment plant performance, with adverse impacts on human health and the environment.

In light of these policy objectives and legal requirements, it is EPA Region 1's permitting practice to subject all portions of the POTW to NPDES requirements in order to ensure that the treatment system as a whole is properly operated and maintained and that human health and water quality impacts resulting from excessive extraneous flow are minimized. The approach of addressing O&M concerns in a regionally integrated treatment works by adding municipal

¹ See Report to Congress: Impacts and Control of CSOs and SSOs (EPA 833-R-04-001) (2004), at p. 10-2. See also "1989 National CSO Control Strategy," 54 Fed. Reg. 37371 (September 8, 1989).

satellite collection systems as co-permittees is consistent with the definition of "publicly owned treatment works," which by definition includes sewage collection systems. Under this approach, the POTW in its entirety is subject to NPDES regulation as a point source discharger under the Act. This entails imposition of permitting requirements applicable to the POTW treatment plant along with a more limited set of conditions applicable to the connected municipal satellite collection systems.

The factual and legal basis for the Region's position is set forth in greater detail in *Attachment A*.

Attachment A

ANALYSIS SUPPORTING EPA REGION 1 NPDES PERMITTING APPROACH FOR PUBLICLY OWNED TREATMENT WORKS THAT INCLUDE MUNICIPAL SATELLITE SEWAGE COLLECTION SYSTEMS

Exhibit A	List of regional centralized POTW treatment plants and municipal satellite collection systems subject to the co-permittee policy
Exhibit B	Analysis of extraneous flow trends for representative systems
Exhibit C	List of municipal satellite collection systems that have had SSOs
Exhibit D	Form of Regional Administrator's waiver of permit application requirements for municipal satellite collection systems

Introduction

On May 28, 2010, the U.S. EPA Environmental Appeals Board ("Board") issued a decision remanding to the Region certain NPDES permit provisions that included and regulated satellite collection systems as co-permittees. *See In re Upper Blackstone Water Pollution Abatement District*, NPDES Appeal Nos. 08-11 to 08-18 & 09-06, 14 E.A.D. __ (*Order Denying Review in Part and Remanding in Part*, EAB, May 28, 2010).² While the Board "did not pass judgment" on the Region's position that its NPDES jurisdiction encompassed the entire POTW and not only the treatment plant, it held that "where the Region has abandoned its historical practice of limiting the permit only to the legal entity owning and operating the wastewater treatment plant, the Region had not sufficiently articulated in the record of this proceeding the statutory, regulatory, and factual bases for expanding the scope of NPDES authority beyond the treatment plant owner/operator to separately owned/operated collection systems that do not discharge directly to waters of the United States, but instead that discharge to the treatment plant." *Id., slip op.* at 2, 18. In the event the Region decided to include and regulate municipal satellite collection systems as co-permittees in a future permit, the Board posed several questions for the Region to address in the analysis supporting its decision:

(1) Is the scope of NPDES authority limited to owners/operators of the treatment plant, or does the authority extend to owners/operators of the municipal satellite collection systems that comprise the wider POTW?

² The decision is available on the Board's website via the following link: http://yosemite.epa.gov/oa/EAB Web Docket.nsf/30b93f139d3788908525706c005185b4/34e841c87f346d94852577360068976f!OpenDocument.

- (2) If the latter, how far up the collection system does NPDES jurisdiction reach, *i.e.*, where does the "collection system" end and the "user" begin?
- (3) Do municipal satellite collection systems "discharge [] a pollutant" within the meaning of the statute and regulations?
- (4) Are municipal satellite collection systems "indirect dischargers" and thus excluded from NPDES permitting requirements?
- (5) Is the Region's rationale for regulating municipal satellite collection systems as copermittees consistent with the references to "municipality" in the regulatory definition of POTW, and the definition's statement that "[t]he term also means the municipality...which has jurisdiction over the Indirect Discharges to and the discharges from such a treatment works"?
- (6) Is the Region's rationale consistent with the permit application and signatory requirements under NPDES regulations?

See *Blackstone*, *slip op.* at 18, 20, n. 17.

This regional interpretative statement is, in part, a response to the Board's decision. It details the legal and policy bases for regulating as co-permittees publicly owned treatment works ("POTWs") that include municipal satellite collection systems. Region 1's analysis is divided into five sections. First, the Region provides context for the co-permitting approach by briefly describing the health and environmental impacts associated with poorly maintained sanitary sewer systems. Second, the Region outlines its evolving permitting practice regarding regionally integrated POTWs, particularly its attempts to ensure that such entity's municipal satellite collection systems are properly maintained and operated. Third, the Region explains the legal authority to include municipal satellite collection systems as co-permittees when permitting regionally integrated POTWs. In this section, the Region answers the questions posed by the Board in the order presented above. Fourth, the Region sets forth the basis for the specific conditions to which the municipal satellite collection systems are subject as co-permittees. Finally, the Region discusses other considerations informing its decision to employ a co-permittee structure when permitting regionally integrated POTWs.

I. Background

A sanitary sewer system (SSS) is a wastewater collection system owned by a state or municipality that is designed to collect and convey only sanitary wastewater (domestic sewage from homes as well as industrial and commercial wastewater).³ The purpose of these systems is

³ A combined sewer, on the other hand, is a type of sewer system that collects and conveys sanitary sewage and stormwater runoff in a single-pipe system to a POTW treatment plant. *See generally* Report to Congress: Impacts and Control of CSOs and SSOs (EPA 833-R-04-001) (2004), from which EPA Region 1 has drawn this background material.

to transport wastewater uninterrupted from its source to a treatment facility. Developed areas that are served by sanitary sewers often also have a separate storm sewer system (e.g., storm drains) that collects and conveys runoff, street wash waters and drainage and discharges them directly to a receiving water (i.e., without treatment at a POTW). While sanitary sewers are not designed to collect large amounts of runoff from precipitation events or provide widespread drainage, they typically are built with some allowance for higher flows that occur during periods of high groundwater and storm events. They are thus able to handle minor and controllable amounts of extraneous flow (i.e., inflow and infiltration, or I/I) that enter the system. Inflow generally refers to water other than wastewater—typically precipitation like rain or snowmelt—that enters a sewer system through a direct connection to the sewer. Infiltration generally refers to other water that enters a sewer system from the ground, for example through defects in the sewer.

Municipal sanitary sewer collection systems can consist of a widespread network of pipes and associated components (*e.g.*, pump stations). These systems provide wastewater collection service to the community in which they are located. In some situations, the municipality that owns the collector sewers may not provide treatment of wastewater, but only conveys its wastewater to a collection system that is owned and operated by a different municipal entity (such as a regional sewer district). This is known as a satellite community. A "satellite" community is a sewage collection system owner/operator that does not have ownership of the treatment facility and a specific or identified point of discharge but rather the responsibility to collect and convey the community's wastewater to a POTW treatment plant for treatment. *See* 75 Fed. Reg. 30395, 30400 (June 1, 2010).

Municipal sanitary sewer collection systems play a critical role in protecting human health and the environment. Proper operation and maintenance of sanitary sewer collection systems is integral to ensuring that wastewater is collected, transported, and treated at POTW treatment plants. Through effective operation and maintenance, collection system operators can maintain the capacity of the collection system; reduce the occurrence of temporary problem situations such as blockages; protect the structural integrity and capacity of the system; anticipate potential problems and take preventive measures; and indirectly improve treatment plant performance by minimizing deterioration due to I/I-related hydraulic overloading.

Despite their critical role in the nation's infrastructure, many collection systems exhibit poor performance and are subjected to flows that exceed system capacity. Untreated or partially treated overflows from a sanitary sewer system are termed "sanitary sewer overflows" (SSOs). SSOs include releases from sanitary sewers that reach waters of the United States as well as those that back up into buildings and flow out of manholes into city streets.

There are many underlying reasons for the poor performance of collection systems. Much of the nation's sanitary sewer infrastructure is old, and aging infrastructure has deteriorated with time. Communities also sometimes fail to provide capacity to accommodate increased sewage delivery and treatment demand from increasing populations. Furthermore, institutional arrangements relating to the operation of sewers can pose barriers to coordinated action, because many

_

municipal sanitary sewer collection systems are not entirely owned or operated by a single municipal entity.

The performance and efficiency of municipal collection systems influence the performance of sewage treatment plants. When the structural integrity of a sanitary sewer collection system deteriorates, large quantities of infiltration (including rainfall-induced infiltration) and inflow can enter the collection system, causing it to overflow. These extraneous flows are among the most serious and widespread operational challenges confronting treatment works.⁴

Infiltration can be long-term seepage of water into a sewer system from the water table. In some systems, however, the flow characteristics of infiltration can resemble those of inflow, *i.e.*, there is a rapid increase in flow during and immediately after a rainfall event, due, for example, to rapidly rising groundwater. This phenomenon is sometimes referred to as rainfall-induced infiltration.

Sanitary sewer systems can also overflow during periods of normal dry weather flows. Many sewer system failures are attributable to natural aging processes or poor operation and maintenance. Examples include years of wear and tear on system equipment such as pumps, lift stations, check valves, and other moveable parts that can lead to mechanical or electrical failure; freeze/thaw cycles, groundwater flow, and subsurface seismic activity that can result in pipe movement, warping, brittleness, misalignment, and breakage; and deterioration of pipes and joints due to root intrusion or other blockages.

Inflow and infiltration impacts are often regional in nature. Satellite collection systems in the communities farthest from the POTW treatment plant can cause sanitary sewer overflows ("SSOs") in communities between them and the treatment plant by using up capacity in the interceptors. This can cause SSOs in the interceptors themselves or in the municipal sanitary sewers that lead to them. The implication of this is that corrective solutions often must also be regional in scope to be effective.

The health and environmental risks attributed to SSOs vary depending on a number of factors including location and season (potential for public exposure), frequency, volume, the amount and type of pollutants present in the discharge, and the uses, conditions, and characteristics of the receiving waters. The most immediate health risks associated with SSOs to waters and other areas with a potential for human contact are associated with exposure to bacteria, viruses, and other pathogens.

Human health impacts occur when people become ill due to contact with water or ingestion of water or shellfish that have been contaminated by SSO discharges. In addition, sanitary sewer systems can back up into buildings, including private residences. These discharges provide a

⁴ In a 1989 Water Pollution Control Federation survey, 1,003 POTWs identified facility performance problems. Infiltration and inflow was the most frequently cited problem, with 85 percent of the facilities reporting I/I as a problem. I/I was cited as a major problem by 41 percent of the facilities (32 percent as a periodic problem). [BP: Is there anything more recent?]

direct pathway for human contact with untreated wastewater. Exposure to land-based SSOs typically occurs through the skin via direct contact. The resulting diseases are often similar to those associated with exposure through drinking water and swimming (*e.g.*, gastroenteritis), but may also include illness caused by inhaling microbial pathogens. In addition to pathogens, raw sewage may contain metals, synthetic chemicals, nutrients, pesticides, and oils, which also can be detrimental to the health of humans and wildlife.

II. EPA Region 1 Past Practice of Permitting POTWs that Include Municipal Satellite Collection Systems

EPA Region 1's practice in permitting regionally integrated POTWs has developed in tandem with its increasing focus on addressing I/I in sewer collection systems, in response to the concerns outlined above. Up to the early 1990s, POTW permits issued by Region 1 generally did not include specific requirements for collection systems. When I/I and the related issue of SSOs became a focus of concern both nationally and within the region in the mid-1990s, Region 1 began adding general requirements to POTW permits that required the permittees to "eliminate excessive infiltration and inflow" and provide an annual "summary report" of activities to reduce I/I. As the Region gathered more information and gained more experience in assessing these reports and activities, it began to include more detailed requirements and reporting provisions in these permits.

MassDEP also engaged in a parallel effort to address I/I, culminating in 2001 with the issuance of MassDEP Policy No. BRP01-1, "Interim Infiltration and Inflow Policy." Among other provisions, this policy established a set of standard NPDES permit conditions for POTWs that included development of an I/I control plan (including funding sources, identification and prioritization of problem areas, and public education programs) and detailed annual reporting requirements (including mapping, reporting of expenditures and I/I flow calculations). Since September 2001, these requirements have been the basis for the standard operation and maintenance conditions related to I/I.

Regional treatment plants presented special issues as I/I requirements became more specific, as it is generally the member communities, rather than the regional sewer district, that own the collection systems that are the primary source of I/I. Before the focus on I/I, POTW permits did not contain specific requirements related to the collection system component of POTWs. Therefore, when issuing NPDES permits to authorize discharges from regionally integrated treatment POTWs, EPA Region 1 had generally only included the legal entity owning and/or operating the regionally centralized wastewater treatment plant. As the permit conditions were focused on the treatment plant itself, this was sufficient to ensure that EPA had authority to enforce the permit requirements.

In implementing the I/I conditions, Region 1 initially sought to maintain the same structure, placing the responsibility on the regional sewer district to require I/I activities by the contributing systems and to collect the necessary information from those systems for submittal to EPA. MassDEP's 2001 Interim I/I Policy reflected this approach, containing a condition for regional systems:

((FOR REGIONAL FACILITIES ONLY)) The permittee shall require, through appropriate agreements, that all member communities develop and implement infiltration and inflow control plans sufficient to ensure that high flows do not cause or contribute to a violation of the permittees effluent limitations, or cause overflows from the permittees collection system.

As existing NPDES permittees, the POTW treatment plants were an obvious locus of regulation. The Region assumed the plants would be in a position to leverage preexisting legal and/or contractual relationships with the satellite collection systems they serve to perform a coordinating function, and that utilizing this existing structure would be more efficient than establishing a new system of direct reporting to EPA by the collection system owners. The Region also believed that the owner/operator of the POTW treatment plant would have an incentive to reduce flow from contributing satellite systems because doing so would improve treatment plant performance and reduce operation costs. While relying on this cooperative approach, however, EPA Region 1 also asserted that it had the authority to require that POTW collection systems be included as NPDES permittees and that it would do so if it proved necessary. Indeed, in 2001 Region 1 acceded to Massachusetts Water Resources Authority's ("MWRA") request that the contributing systems to the MWRA Clinton wastewater treatment plant ("WWTP") be included as co-permittees, based on evidence provided by MWRA that its specific relationship with those communities would not permit it to run an effective I/I reduction program for these collection systems. EPA Region 1 also put satellite collection systems on notice that they would be directly regulated through legally enforceable permit requirements if I/I reductions were not pursued or achieved.

In time, the Region realized that its failure to assert direct jurisdiction over municipal satellite dischargers was becoming untenable in the face of mounting evidence that cooperative (or in some cases non-existent) efforts on the part of the POTW treatment plant and associated satellites were failing to comprehensively address the problem of extraneous flow entering the POTW. The ability and/or willingness of regional sewer districts to attain meaningful I/I efforts in their member communities varied widely. The indirect structure of the requirements also tended to make it difficult for EPA to enforce the implementation of meaningful I/I reduction programs.

It became evident to EPA Region 1 that a POTW's ability to comply with CWA requirements depended on successful operation and maintenance of not only the treatment plant but also the collection system. For example, the absence of effective I/I reduction and operation/maintenance programs was impeding the Region's ability to prevent or mitigate the human health and water quality impacts associated with SSOs. *See Exhibit B* (Municipal satellite collection systems with SSOs). Additionally, these excess flows stressed POTW treatment plants from a hydraulic capacity and performance standpoint, adversely impacting effluent quality. *See Exhibit C* (Analysis of extraneous flow trends for representative systems). Addressing these issues in regional systems was essential, as these include most of the largest systems in terms of flow, population served and area covered, and serve the largest population centers.

The Region's practice of imposing NPDES permit conditions on the municipal collection systems in addition to the treatment plant owner/operator represents a necessary and logical progression in its continuing effort to effectively address the serious problem of I/I in sewer collection systems.⁵ In light of its past permitting experience and the need to effectively address the problem of extraneous flow on a system-wide basis, Region 1 decided that it was necessary to refashion permits issued to regionally integrated POTWs to encompass all owners/operators of the treatment works (i.e., the regional centralized POTW treatment plant and the municipal satellite collection systems.⁶ Specifically, Region 1 determined that the satellite systems should be subject as co-permittees to a limited set of O&M-related conditions on permits issued for discharges from regionally integrated treatment works. These conditions pertain only to the portions of the POTW collection system that the satellites own. This ensures maintenance and pollution control programs are implemented with respect to all portions of the POTW. Accordingly, since 2005, Region 1 has generally included municipal satellite collection systems as co-permittees for limited purposes, in addition to the owner/operator of the treatment plant as the main permittee subject to the full array of NPDES requirements, including secondary treatment and water-quality based effluent limitations. The Region has identified 25 permits issued by the Region to POTWs in New Hampshire and Massachusetts that include municipal satellite collection systems as co-permittees. See Exhibit A. The 25 permits include a total of 55 satellite collection systems as co-permittees.

III. Legal Authority

The Region's prior and now superseded practice of limiting the permit only to the legal entity owning and/or operating the wastewater treatment plant had never been announced as a regional policy or interpretation. Similarly, the Region's practice of imposing NPDES permit conditions on the municipal collection systems in addition to the treatment plant owner/operator has also never been expressly announced as a uniform, region-wide policy or interpretation. Upon consideration of the Board's decision, described above, EPA Region 1 has decided to supply a clearer, more detailed explanation regarding its use of a co-permittee structure when issuing NPDES permits to regionally integrated POTWs. In this section, the Region addresses the questions posed by the Board in the *Upper Blackstone* decision referenced above.

⁵ Although EPA Region 1 has in the past issued NPDES permits only to the legal entities owning and operating the wastewater treatment plant (*i.e.*, only a portion of the "treatment works"), the Region's reframing of permits to include municipal satellite collection systems does not represent a break or reversal from its historical legal position. EPA Region 1 has never taken the legal position that the satellite collection systems are beyond the reach of the CWA and the NPDES permitting program. Rather, the Region as a matter of discretion had merely never determined it necessary to exercise its statutory authority to directly reach these facilities in order to carry out its NPDES permitting obligations under the Act.

⁶ EPA has "considerable flexibility in framing the permit to achieve a desired reduction in pollutant discharges." *Natural Resources Defense Council, Inc. v. Costle*, 568 F.2d 1369, 1380 (D.C.Cir.1977). ("[T]his ambitious statute is not hospitable to the concept that the appropriate response to a difficult pollution problem is not to try at all.").

(1) Is the scope of NPDES authority limited to owners/operators of the treatment plant, or does the authority extend to owners/operators of the municipal satellite collection systems that comprise the wider POTW?

The scope of NPDES authority extends beyond the owners/operators of the treatment plant to include to owners/operators of portions of the wider POTW, for the reasons discussed below.

The CWA prohibits the "discharge of any pollutant by any person" from any point source to waters of the United States, except, *inter alia*, in compliance with an NPDES permit issued by EPA or an authorized state pursuant to Section 402 of the CWA. CWA § 301, 402(a)(1); 40 C.F.R. § 122.1(b). Where there is a discharge of pollutants, NPDES regulations require the "operator" of the discharging "facility or activity" to obtain a permit in circumstances where the operator is different from the owner. *Id.* § 122.21(b). "Owner or operator" is defined as "the owner or operator of any 'facility or activity' subject to regulation under the NPDES program," and a "facility or activity" is "any NPDES 'point source' or any other facility or activity (including land or appurtenances thereto) that is subject to regulation under the NPDES program." *Id.* § 122.2.

"Publicly owned treatment works" are facilities subject to the NPDES program. Statutorily, POTWs as a class must meet performance-based requirements based on available wastewater treatment technology. See CWA § 402(a)(1) ("[t]he Administrator may...issue a permit for the discharge of any pollutant....upon condition that such discharge will meet (A) all applicable requirements under [section 301]..."); § 301(b)(1)(B) ("In order to carry out the objective of this chapter there shall be achieved...for publicly owned treatment works in existence on July 1, 1977...effluent limitations based upon secondary treatment[.]"); see also 40 C.F.R. pt 133. In addition to secondary treatment requirements, POTWs are also subject to water quality-based effluent limits if necessary to achieve applicable state water quality standards. See CWA § 301(b)(1)(C). See also 40 C.F.R. § 122.44(a)(1) ("...each NPDES permit shall include...[t]echnology-based effluent limitations based on: effluent limitations and standards published under section 301 of the Act") and (d)(1) (same for water quality standards and state requirements). NPDES regulations similarly identify the "POTW" as the entity subject to regulation. See 40 C.F.R. § 122.21(a), (requiring "new and existing POTWs" to submit information required in 122.21(j)," which in turn requires "all POTWs," among others, to provide permit application information).

A municipal satellite collection system is part of a POTW under applicable law. The CWA and its implementing regulations broadly define "POTW" to include not only wastewater treatment plants but also the sewer systems and associated equipment that collect wastewater and convey it to the plants. Under NPDES regulations at 40 C.F.R. §§ 122.2 and 403.3(q), the term "Publicly Owned Treatment Works" or "POTW" means "a treatment works as defined by section 212 of the Act, which is owned by a State or municipality (as defined by section 502(4) of the Act)." Under section 212 of the Act.

"(2)(A) The term 'treatment works' means any devices and systems used in the storage, treatment, recycling, and reclamation of municipal sewage or industrial wastes of a liquid

nature to implement section 1281 of this title, or necessary to recycle or reuse water at the most economical cost over the estimated life of the works, including intercepting sewers, outfall sewers, *sewage collection systems* [emphasis added], pumping, power, and other equipment, and their appurtenances; extensions, improvements, remodeling, additions, and alterations thereof; elements essential to provide a reliable recycled supply such as standby treatment units and clear well facilities; and any works, including site acquisition of the land that will be an integral part of the treatment process (including land used for the storage of treated wastewater in land treatment systems prior to land application) or is used for ultimate disposal of residues resulting from such treatment.

(B) In addition to the definition contained in subparagraph (A) of this paragraph, 'treatment works' means any other method or system for preventing, abating, reducing, storing, treating, separating, or disposing of municipal waste, including storm water runoff, or industrial waste, including waste in combined storm water and *sanitary sewer systems* [emphasis added]. Any application for construction grants which includes wholly or in part such methods or systems shall, in accordance with guidelines published by the Administrator pursuant to subparagraph (C) of this paragraph, contain adequate data and analysis demonstrating such proposal to be, over the life of such works, the most cost efficient alternative to comply with sections 1311 or 1312 of this title, or the requirements of section 1281 of this title."

Under the NPDES program regulations, this definition has been interpreted as follows:

"The term *Publicly Owned Treatment Works* or *POTW* [emphasis in original]...includes any devices and systems used in the storage, treatment, recycling and reclamation of municipal sewage or industrial wastes of a liquid nature. It also includes sewers, pipes and other conveyances only if they convey wastewater to a POTW Treatment Plant. The term also means the municipality as defined in section 502(4) of the Act, which has jurisdiction over the Indirect Discharges to and the discharges from such a treatment works."

See 40 C.F.R. § 122.2, cross-referencing 403.3(q).

The statutory and regulatory definitions plainly encompass both the POTW treatment plant and municipal satellite collection systems. Municipal satellite collection systems are part of a POTW by definition (*i.e.*, they are "sewage collection systems" under section 212(A) and "sanitary sewer systems" under section 212(B)). They are also conveyances that send wastewater to a POTW treatment plant for treatment under 40 C.F.R. 403.3(q)). The preamble to the rule that created the regulatory definition of POTW supports the reading that the treatment plant comprises only a portion of the POTW. *See* 44 Fed. Reg. 62260, 62261 (Oct. 29, 1979).⁷

⁷ "A new provision...defining the term 'POTW Treatment Plant' has been added to avoid an ambiguity that now exists whenever a reference is made to a POTW (publicly owned treatment works). ...[T]he existing regulation defines a POTW to include both the treatment plant and the sewer pipes and other conveyances leading to it. As a result, it is unclear whether a particular reference is to the pipes, the treatment plant, or both. The term "POTW"

Consistent with EPA Region 1's interpretation, courts have similarly taken a broad reading of the terms treatment works and POTW.⁸

(2) If the latter, how far up the collection system does NPDES jurisdiction reach, i.e., where does the "collection system" end and the "user" begin?

NPDES jurisdiction extends beyond the treatment plant to the outer boundary of the municipallyowned sewage collection systems, which are defined as sewers whose purpose is to be a common carrier of wastewater for others to a POTW treatment plant for treatment, as explained below.

As discussed in response to Question 1 above, the term "treatment works" is defined to include "sewage collection systems." CWA § 212. In order to define the extent of the sewage collection system for purposes of co-permittee regulation—*i.e.*, to identify the boundary between the portions of the collection system that are subject to NPDES requirements and those that are not—Region 1 is relying on EPA's regulatory interpretation of the term "sewage collection system." In relevant part, EPA regulations define "sewage collection system" at 40 C.F.R. § 35.905 as:

".... each, and all, of the common lateral sewers, within a publicly owned treatment system, which are primarily installed to receive waste waters directly from facilities which convey waste water from individual structures or from private property and which include service connection "Y" fittings designed for connection with those facilities. The facilities which convey waste water from individual structures, from private property to the public lateral sewer, or its equivalent, are specifically excluded from the definition..."

Put otherwise, a municipal satellite collection system is subject to NPDES jurisdiction under the Region's approach insofar as its purpose is to be a common carrier of wastewater for others to a POTW treatment plant for treatment. The use of this primary purpose test (i.e., common sewer installed as a recipient and carrier waste water from others) allows Region 1 to draw a principled, predictable and readily ascertainable boundary between the POTW's collection system and user. This test would exclude, for example, branch drainpipes that collect and transport wastewater from fixtures in a commercial building or public school to the common lateral sewer. This type

treatment plant" will be used to designate that portion of the municipal system which is actually designed to provide treatment to the wastes received by the municipal system."

⁸ See, e.g., United States v. Borowski, 977 F.2d 27, 30 n.5 (1st Cir. 1992) ("We read this language [POTW definition] to refer to such sewers, pipes and other conveyances that are publicly owned. Here, for example, the City of Burlington's sewer is included in the definition because it conveys waste water to the Massachusetts Water Resource Authority's treatment works."); Shanty Town Assoc. v. Envtl. Prot. Agency, 843 F.2d 782, 785 (4th Cir. 1988) ("As defined in the statute, a 'treatment work' need not be a building or facility, but can be any device, system, or other method for treating, recycling, reclaiming, preventing, or reducing liquid municipal sewage and industrial waste, including storm water runoff.") (citation omitted); Comm. for Consideration Jones Fall Sewage System v. Train, 375 F. Supp. 1148, 1150-51 (D. Md. 1974) (holding that NPDES wastewater discharge permit coverage for a wastewater treatment plant also encompasses the associated sanitary sewer system and pump stations under § 1292 definition of "treatment work").

of infrastructure would not be considered part of the collection system, because it is not designed to be a common recipient and carrier of wastewaters from other users. Rather, it is designed to transport its users' wastewater to such a common collection system at a point further down the sanitary sewer system.

EPA's reliance on the definition of "sewage collection system" from outside the NPDES regulations for interpretative guidance is reasonable as the construction grants regulations at 40 C.F.R. Part 35, subpart E pertain to grants for POTWs, the entity that is the subject of this NPDES policy. Additionally, the term "sewage collection systems" expressly appears in the definition of treatment works under section 212 of the Act as noted above. Finally, this approach is also consistent with EPA's interpretation in other contexts, such as the SSO listening session notice, published in the Federal Register on June 1, 2010, which describes wastewater collection systems as those that "collect domestic sewage and other wastewater from homes and other buildings and convey it to wastewater sewage treatment plants for proper treatment and disposal." *See* "Municipal Sanitary Sewer Collection Systems, Municipal Satellite Collection Systems, Sanitary Sewer Overflows, and Peak Wet Weather Discharges From Publicly Owned Treatment Works Treatment Plants Serving Separate Sanitary Sewer Collection Systems," 75 Fed. Reg. 30395.9

(3) Do municipal satellite collection systems "discharge [] a pollutant" within the meaning of the statute and regulations?

Yes, because they are a part of the POTW, municipal satellite collection systems discharge pollutants to waters of the United States through one or more outfalls (point sources).

The "discharge of a pollutant," triggers the need for a facility to obtain an NPDES permit. A POTW "discharges [] pollutant[s]" if it adds pollutants from a point source to waters of the U.S. (See 40 C.F.R. § 122.2, section (a) of the definition of "discharge of a pollutant.") As explained above, municipal satellite collection systems are part of the POTW. The entire POTW is the entity that discharges pollutants to waters of the U.S. through point source outfalls typically located at the treatment plant but also occasionally through other outfalls within the overall system. The fact that a collection system may be located in the upstream portions of the POTW and not necessarily near the ultimate discharge point at the treatment plant is not material to the question of whether it "discharges" a pollutant and consequently may be subject to conditions of an NPDES permit issued for discharges from the POTW. ¹⁰

⁹ That EPA has in the past looked for guidance from Part 35 when construing the NPDES permitting program, for instance, in the context of storm water permitting, provides further support to the Region that its practice in this regard is sound. *See, e.g.*, "National Pollutant Discharge Elimination System Permit Application Regulations for Storm Water Discharges," 55 Fed. Reg. 47990, 47955 (looking to the definition of "storm sewer" at 40 C.F.R. § 35.2005(b)(47) when defining "storm water" under the NDPES program).

¹⁰ This position differs from that taken by the Region in the *Upper Blackstone* litigation. There, the Region argued that the treatment plant was the sole discharging entity for regulatory purposes. The Region has revised this view upon further consideration of the statute, regulations and case law and determined that the POTW as a whole is the discharging entity.

"Discharge of a pollutant" at 40 C.F.R. § 122.2 is also defined to include "... discharges through pipes, sewers, or other conveyances owned by a State, municipality, or other person which do not lead to a treatment works." (emphasis added). Some municipal collection systems have argued that this sentence means that only municipal discharges that do not lead to a "treatment plant" fall within the scope of "discharge of a pollutant." They further argue that because discharges through satellite collection systems do lead to a treatment plant, such systems do not "discharge [] pollutant[s]" and therefore are not subject to the NPDES permit requirements. This argument is flawed in that it incorrectly equates "treatment works," the term used in the definition above, with "treatment plant." To interpret "treatment works" as it appears in the regulatory definition of "discharge of a pollutant" as consisting of only the POTW treatment plant would be inconsistent with the definition of "treatment works" at 40 C.F.R. § 403.3(q), which expressly includes the collection system. See also § 403.3(r) (defining "POTW Treatment Plant" as "that portion [emphasis added] of the POTW which is designed to provide treatment (including recycling and reclamation) of municipal sewage and industrial waste").

(4) Are municipal satellite collection systems "indirect dischargers" and thus excluded from NPDES permitting requirements?

No, municipal satellite collection systems are part of the POTW, not "indirect dischargers" to the POTW.

Section 307(b) of the Act requires EPA to establish regulatory pretreatment requirements to prevent the "introduction of pollutants into treatment works" that interfere, pass through or are otherwise incompatible with such works. Section 307 is implemented through the General Pretreatment Regulations for Existing and New Sources of Pollution (40 C.F.R. Part 403) and categorical pretreatment standards (40 C.F.R. Parts 405-471). Section 403.3(i) defines "indirect discharger" as "any non-domestic" source that introduces pollutants into a POTW and is regulated under pretreatment standards pursuant to CWA § 307(b)-(d). The source of an indirect discharge is termed an "industrial user." *Id.* at § 403.3(j). Under regulations governing the NPDES permitting program, the term "indirect discharger" is defined as "a non-domestic discharger introducing 'pollutants' to a 'publicly owned treatment works." 40 C.F.R. § 122.2. Indirect dischargers are excluded from NPDES permit requirements by the indirect discharger rule at 40 C.F.R. § 122.3(c), which provides, "The following discharges do not require an NPDES permit: . . . The introduction of sewage, industrial wastes or other pollutants into publicly owned treatment works by indirect dischargers."

Municipal satellite collection satellite systems are not indirect dischargers as that term is defined under part 122 or 403 regulations. Unlike indirect dischargers, municipal satellite collection systems are not "introducing pollutants" to POTWs under 40 C.F.R. § 122.2; they are, instead, part of the POTW by definition. Similarly, they are not a non-domestic *source* that introduces pollutants into a POTW within the meaning of § 403.3(j), but as part of the POTW collect and convey municipal sewage from industrial, commercial and domestic users of the POTW.

The Region's determination that municipal satellite collection systems are not indirect dischargers is, additionally, consistent with the regulatory history of the term indirect discharger.

The 1979 revision of the part 122 regulations defined "indirect discharger" as "a non-municipal, non-domestic discharger introducing pollutants to a publicly owned treatment works, which introduction does not constitute a 'discharge of pollutants'..." *See* National Pollutant Discharge Elimination System, 44 Fed. Reg. 32854, 32901 (June 7, 1979). The term "non-municipal" was removed in the Consolidated Permit Regulations, 45 Fed. Reg. 33290, 33421 (May 19, 1980) (defining "indirect discharger" as "a nondomestic discharger..."). Although the change was not explained in detail, the substantive intent behind this provision remained the same. EPA characterized the revision as "minor wording changes." 45 Fed. Reg. at 33346 (Table VII: "Relationship of June 7[, 1979] Part 122 to Today's Regulations"). The central point again is that under any past or present regulatory incarnation, municipal satellite collection systems, as POTWs, are not within the definition of "indirect discharger," which is limited to dischargers that introduce pollutants to POTWs.

The position that municipal satellite collection systems are part of, rather than discharge to, the POTW also is consistent with EPA guidance. EPA's 1994 Multijurisdictional Pretreatment Programs Guidance Manual, (EPA 833-B94-005) (June 1994), at p. 19, asserts that EPA has the authority to require municipal satellite collection systems to develop pretreatment programs by virtue of their being part of the POTW.

(5) How is the Region's rationale consistent with the references to "municipality" in the regulatory definition of POTW found at 40 C.F.R. § 403.3(q), and the definition's statement that "[t]he term also means the municipality....which has jurisdiction over the Indirect Discharges to and the discharges from such a treatment works?"

There is no inconsistency between the Region's view that municipally-owned satellite collection systems are part of a POTW, and the references to municipality in 40 C.F.R. § 403.3(q), including the final sentence of the regulatory definition of POTW in the pretreatment regulations.

The Region's co-permitting rationale is consistent with the first part of the pretreatment program's regulatory definition of POTW, because the Region is only asserting NPDES jurisdiction over satellite collection systems that are owned by a "State or municipality (as defined by section 502(4) of the Act)." The term "municipality" as defined in CWA § 502(4) "means a city, town, borough, county, parish, district, association, or other public body created by or pursuant to State law and having jurisdiction over disposal of sewage, industrial wastes, or other wastes..." Thus, in order to qualify under this definition, a wastewater collection system need only be "owned by a State or municipality." There is no requirement that the constituent components of a regionally integrated POTW, *i.e.*, the collection system and regional centralized POTW treatment plant, be owned by the same State or municipal entity.

Furthermore, there is no inconsistency between the Region's view that a satellite collection system is part of a POTW, and the final sentence of the regulatory definition of POTW in the pretreatment regulations. As noted above, the sentence provides that "POTW" may "also" mean a municipality which has jurisdiction over indirect discharges to and discharges from the treatment works. This is not a limitation because of the use of the word "also" (contrast this with the "only if" language in the preceding sentence of the regulatory definition).

(6) How does the Region's rationale comport with the permit application and signatory requirements under NPDES regulations?

EPA's authority to require municipal satellite collection systems to separately comply with the permit application requirements, or to provide waivers from these requirements where appropriate, is consistent with NPDES regulations, which provide that all POTWs must submit permit application information set forth in 40 C.F.R. § 122.21(j) unless otherwise directed, and municipal satellite collection systems are part of the POTW.

EPA has the authority to require municipal satellite collection systems to submit permit applications. These entities are operators of parts of the POTW. NPDES regulations characterize the operator "of the POTW" (which by definition includes the sewage collection system) as opposed to the operator "of the POTW treatment plant" as an appropriate applicant. *Id.* § 122.21(a), (requiring applicants for "new and existing POTWs" to submit information required in 122.21(j)," which in turn requires "all POTWs," among others, to provide permit application information). This reading of the regulation is in keeping with the statutory text, which subjects the POTW writ large to the secondary treatment and water quality-based requirements. *See* CWA § 301(b)(1)(B), (C). In fact, the NPDES permit application for POTWs solicits information concerning portions of the POTW beyond the treatment plant itself, including the collection system used by the treatment works. *See* 40 C.F.R. 122.21(j)(1).

Notwithstanding that EPA could require applications for all the municipal satellite collection systems, requiring such applications may result in duplicative or immaterial information. The Regional Administrator ("RA") may waive any requirement of this paragraph if he or she has access to substantially identical information. 40 C.F.R. § 122.21(j). *See generally*, 64 Fed. Reg. 42440 (August 4, 1999). The RA may also waive any application requirement that is not of material concern for a specific permit. Region 1 believes that it will typically receive information sufficient for NPDES permitting purposes from the POTW treatment plant operator's application.

In most cases, EPA Region 1 believes that having a single permit application from the POTW treatment plant operator will be more efficient in carrying out the regulation's intent than multiple applications from the satellite systems. (The treatment plant operator would of course be required to coordinate as necessary with the constituent components of the POTW to ensure that the information provided to EPA is accurate and complete). EPA Region 1 therefore intends to issue waivers to exempt municipal satellite collection systems from permit application and signatory requirements in accordance with 40 C.F.R. § 122.21(j). To the extent the Region requires additional information, it intends to use its information collection authority under CWA § 308.

IV. Basis for the Specific Conditions to which the Municipal Satellite Collection Systems are

<u>Subject as Co-permittees</u>

The legal authority for extending NPDES conditions to all portions of the municipally-owned treatment works to ensure proper operation and maintenance and to reduce the quantity of extraneous flow into the POTW is Section 402(a) of the CWA. This section of the Act authorizes EPA to issue a permit for the "discharge of pollutants" and to prescribe permit conditions as necessary to carry out the provisions of the CWA, including Section 301 of the Act. Among other things, Section 301 requires POTWs to meet performance-based requirements based on secondary treatment technology, as well as any more stringent requirements of State law or regulation, including water quality standards. *See* CWA § 301(b)(1)(B),(C).

The co-permittee requirements are required to assure continued achievement of secondary treatment requirements and water quality standards in accordance with sections 301 and 402 of the Act and to prevent unauthorized discharges of sewage from collection systems. With respect to secondary treatment, the inclusion of the satellite systems as co-permittees is necessary because high levels of I/I dilute the strength of influent wastewater and increase the hydraulic load on treatment plants, which can reduce treatment efficiency (*e.g.*, result in violations of technology-based percent removal limitations for BOD and TSS due to less concentrated influent, or violation of other technology effluent limitations due to reduction in treatment efficiency), lead to bypassing a portion of the treatment process, or in extreme situations make biological treatment facilities inoperable (*e.g.*, wash out the biological organisms that treat the waste).

As to water quality standards, the addition of the satellite systems as co-permittees is necessary to ensure collection system operation and maintenance, which will reduce extraneous flow entering the system and free up available capacity. This will facilitate compliance with water quality-based effluent limitations—made more difficult by reductions in treatment efficiency and also reduce water quality standard violations that result from the occurrence of SSOs. *See Exhibits B* (Municipal satellite collection systems with SSOs) and *C* (Analysis of extraneous flow trends for representative systems). SSOs that reach waters of the U.S. are discharges in violation of section 301(a) of the CWA to the extent not authorized by an NPDES permit.

Subjecting portions of an NPDES-regulated entity upstream of the ultimate discharge point is consistent with EPA's interpretation of the CWA in other contexts. For example, it is well established that EPA has the ability to apply discharge limitations and monitoring requirements to internal process discharges, rather than to outfalls, on the grounds that compliance with permit limitations "may well involve controls applied at points other than the ultimate point of discharge." *See Decision of the General Counsel No. 27 (In re Inland Steel Company)*, August 4, 1975 ("Limitations upon internal process discharges are proper, if such discharges would ultimately be discharged into waters of the United States, and if such limitations are necessary to carry out the principal regulatory provisions of the Act."). In the case of regionally integrated POTWs, placing conditions on satellite collection systems—though located farther up the system than the point of discharge—is a logical implication of the regulations and serves to effectuate the statute.

Without imposing conditions on the satellite communities, standard permit conditions applicable to all NPDES permits by regulation cannot be given full effect. To illustrate, there is no dispute

that the operator of the POTW treatment plant and outfall is discharging pollutants within the meaning the CWA and, accordingly, is subject to the NPDES permit program. NPDES permitting regulations require standard conditions that "apply to all NPDES permits," pursuant to 40 C.F.R. § 122.41, including a duty to mitigate and to properly operate and maintain "all facilities and systems of treatment and control (and related appurtenances) which are installed or used by the permittee to achieve compliance with the conditions of the permit." Id. at § 122.41(d), (e). EPA regulations also require additional conditions applicable to specified categories of NPDES permit, including "Publicly owned treatment works." See id. at § 122.42(b). A municipal satellite collection system, as demonstrated above, falls within the regulatory definition of a POTW. In light of EPA's authority to require appropriate operation and maintenance of collection systems necessary to achieve compliance with an NPDES permit, and because the operator of the POTW treatment plant may not own or operate a significant portion of the wider treatment works (i.e., the collection systems that send flow to the POTW treatment plant), it is appropriate, and in some cases necessary, to extend pertinent, mandated standard conditions to all portions of the POTW, which is subject to regulation in its entirety. The alternative of allowing state and local jurisdictional boundaries to place significant portions of the POTW beyond the reach of the NPDES permitting program would not only be inconsistent with the broad statutory and regulatory definition of the term POTW but would impede Region 1 from carrying out the objectives of the CWA. It would also, illogically, preclude the Region from imposing on POTWs standard conditions EPA has by regulation mandated for those entities.

Other Considerations Informing EPA Region 1's Decision to Use a Co-permittee Permitting Structure for Regionally Integrated POTWs

In addition to consulting the relevant statutes, regulations, and preambles, Region 1 also considered other EPA guidance in coming to its determination to employ a co-permittee structure for regionally integrated POTWs. EPA's 1994 Multijurisdictional Pretreatment Programs Guidance Manual, p. 19, asserts that EPA has the authority to include municipal satellite collection systems as co-permittees by virtue of their being part of the POTW:

If the contributing jurisdiction owns or operates the collection system within its boundaries, then it is a co-owner or operator of the POTW. As such, it can be included on the POTW's NPDES permit and be required to develop a pretreatment program. Contributing jurisdictions should be made co-permittees where circumstances or experience indicate that it is necessary to ensure adequate pretreatment program implementation.

The same logic that led EPA to conclude it had authority to require municipal satellite collection systems to develop a pretreatment program pursuant to an NPDES permit supports EPA Region 1's decision to impose permit conditions on such facilities to undertake proper O & M and to reduce inflow and infiltration.

EPA Region 1 also took notice of federal listening session materials on the June 2010 proposed SSO rule and associated model permits and fact sheet. The position articulated by EPA in these

model documents—specifically the application of standard NPDES conditions to municipal satellite collection systems—generally conform to Region 1's co-permitting approach.

Finally, in addition to federal requirements, EPA Region 1 considered the co-permittee approach in light of state regulations and policy pertaining to wastewater treatment works. The Region found its approach to be consistent with such requirements. Under Massachusetts law, "Any person operating treatment works shall maintain the facilities in a manner that will ensure proper operation of the facilities or any part thereof," where "treatment works" is defined as "any and all devices, processes and properties, real or personal, used in the collection, pumping, transmission, storage, treatment, disposal, recycling, reclamation or reuse of waterborne pollutants, but not including any works receiving a hazardous waste from off the site of the works for the purpose of treatment, storage or disposal, or industrial wastewater holding tanks regulated under 314 CMR 18.00" *See* 314 CMR 12.00 ("Operation and Maintenance and Pretreatment Standards for Wastewater Treatment Works and Indirect Dischargers"). MassDEP has also prioritized this area, issuing detailed operation and maintenance guidelines entitled "Optimizing Operation, Maintenance and Rehabilitation of Sanitary Sewer Collection Systems."

Exhibit A

Name	Issue Date
Massachusetts Water Resources Authority – Clinton (NPDES Permit No. MA0100404)	September 27, 2000
City of Brockton (NPDES Permit No. MA0101010)	May 11, 2005
City of Marlborough (NPDES Permit No. MA0100480)	May 26, 2005
Westborough Wastewater Treatment Plant (NPDES Permit No. MA0100412)	May 20, 2005
Lowell Regional Wastewater Utilities (NPDES Permit No. MA0100633)	September 1, 2005
Town of Webster Sewer Department (NPDES Permit No. MA0100439)	March 24, 2006
Town of South Hadley, Board of Selectmen (NPDES Permit No. MA0100455)	June 12, 2006
City of Leominster (NPDES Permit No. MA0100617)	September 28, 200
Hoosac Water Quality District (NPDES Permit No. MA0100510)	September 28, 200
Board of Public Works, North Attleborough (NPDES Permit No. MA0101036)	January 4, 2007
Town of Sunapee (NPDES Permit No. 0100544)	February 21, 2007
Lynn Water and Sewer Commission (NPDES Permit No. MA0100552)	March 3, 2007
City of Concord (NPDES Permit No. NH0100331)	June 29, 2007
City of Keene (NPDES Permit No. NH0100790)	August 24, 2007
Town of Hampton (NPDES No. NH0100625)	August 28, 2007
Town of Merrimack, NH (NPDES No. NH0100161)	September 25, 200
City of Haverhill (NPDES Permit No. MA0101621)	December 5, 2007
Greater Lawrence Sanitary District (NPDES Permit No. MA0100447)	August 11, 2005

City of Pittsfield, Department of Public Works (NPDES No. MA0101681)	August 22, 2008
City of Manchester (NPDES No. NH0100447)	September 25, 2008
City of New Bedford (NPDES Permit No. MA0100781)	September 28, 2008
Winnipesaukee River Basin Program Wastewater Treatment Plant (NPDES Permit No. NH0100960)	June 19, 2009
City of Westfield (NPDES Permit No. MA0101800)	September 30, 2009
Hull Permanent Sewer Commission (NPDES Permit No. MA0101231)	September 1, 2009
Gardner Department of Public Works (NPDES Permit No. MA0100994)	September 30, 2009

Exhibit B

I/I Flow Analysis for Sample Regional Publicly Owned Treatment Works

I. Representative POTWS

The **South Essex Sewer District** (**SESD**) is a regional POTW with a treatment plant in Salem, Massachusetts. The SESD serves a total population of 174,931 in six communities: Beverly, Danvers, Marblehead, Middleton, Peabody and Salem. The **Charles River Pollution Control District** (**CRPCD**) is a regional POTW with a treatment plant in Medway, Massachusetts. The CRPCD serves a total population of approximately 28,000 in four communities: Bellingham, Franklin, Medway and Millis. Both of these facilities have been operating since 2001 under permits that place requirements on the treatment plant to implement I/I reduction programs with the satellite collection systems, in contrast to Region 1's current practice of including the satellite collection systems as co-permittees.

II. Comparison of flows to standards for nonexcessive infiltration and I/I

Flow data from the facilities' discharge monitoring reports (DMRs) are shown in comparison to the EPA standard for nonexcessive infiltration/inflow (I/I) of 275 gpcd wet weather flow and the EPA standard for nonexcessive infiltration of 120 gallons per capita per day (gpcd) dry weather flow; the standards are multiplied by population served for comparison with total flow from the facility. See *I/I Analysis and Project Certification*, EPA Ecol. Pub. 97-03 (1985); 40 CFR 35.2005(b)(28) and (29).

Figures 1 and 2 show the Daily Maximum Flows (the highest flow recorded in a particular month) for the CRPCD and SESD, respectively, along with monthly precipitation data from nearby weather stations. Both facilities experience wet weather flows far exceeding the standard for nonexcessive I/I, particularly in wet months, indicating that these facilities are receiving high levels of inflow and wet weather infiltration.

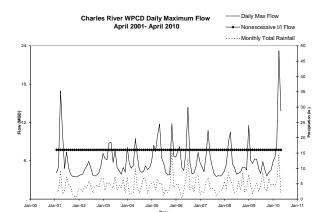
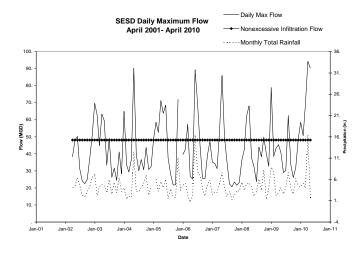


Figure 1. CRPCD Daily Maximum Flow Compared to Nonexcessive I/I Standard

Figure 2. SESD Daily Maximum Flow Compared to Nonexcessive I/I Standard



Figures 3 and 4 shows the Average Monthly Flows for the CRPCD and SESD, which exceed the nonexcessive infiltration standard for all but the driest months. This indicates that these systems experience high levels of groundwater infiltration into the system even during dry weather.

Figure 3. CRPCD Monthly Average Flow Compared to Nonexcessive Infiltration Standard

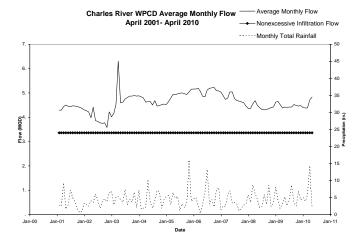
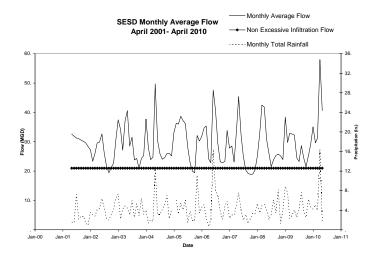


Figure 4. SESD Monthly Average Flow Compared to Nonexcessive Infiltration Standard



II. Flow Trends

Figures 5 and 6 show the trend in Maximum Daily Flows over the period during which these regional facilities have been responsible for implementing cooperative I/I reduction programs with the satellite collection systems. The Maximum Daily Flow reflects the highest wet weather flow for each month. The trend over this time period has been of increasing Maximum Daily Flow, indicating that I/I has not been reduced in either system despite the permit requirements.

Figure 5. CRPCD Daily Maximum Flow Trend

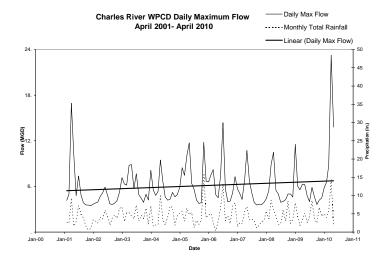
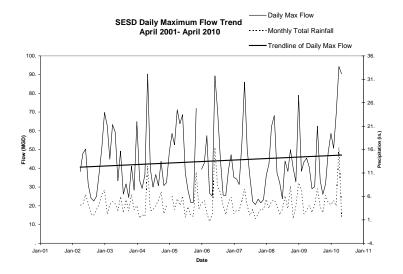


Figure 6. SESD Daily Maximum Flow Trend



III. Violations Associated with Wet Weather Flows

Both the CRPCD and SESD have experienced permit violations that appear to be related to I/I, based on their occurrence during wet weather months when excessive I/I standards are exceeded. Figure 7 shows violations of CRPCD's effluent limits for CBOD (concentration) and TSS (concentration and percent removal). Twelve of the sixteen violations occurred during months when daily maximum flows exceeded the EPA standard.

Figure 7. CRPCD CBOD and TSS Effluent Limit Violations

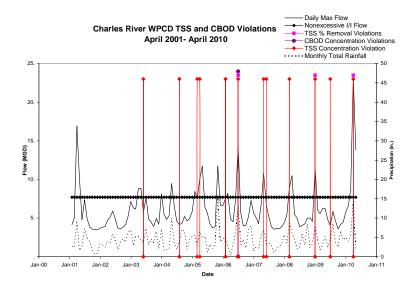
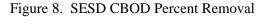
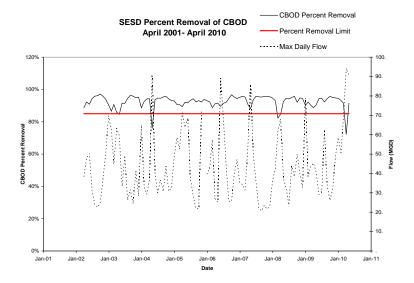


Figure 8 shows SESD's results for removal of CBOD, in percentage, as compared to maximum daily flow. SESD had three permit violations where CBOD removal fell below 85%, all during months with high Maximum Daily Flows.





In addition, both of these regional POTWs have experienced SSOs within the municipal satellite collection systems. In the SESD system, Beverly, Danvers, Marblehead and Peabody have reported SSOs between 2006 and 2008, based on data provided by MassDEP. In the CRPCD system, both Franklin and Bellingham have reported SSOs between 2006 and 2009.

Exhibit C

List of municipal satellite collection systems that have had SSOs

Exhibit D

Form of Regional Administrator's waiver of permit application requirements for municipal satellite collection systems



UNITED STATES ENVIRONMENTAL PROTECTION AGENCY

REGION 1 1 CONGRESS STREET, SUITE 1100 BOSTON, MASSACHUSETTS 02114-2023

Re: Waiver of Permit Application and Signatory Requirements for [Municipal Satellite Sewage Collection System]

Dage	
Dear	

Under NPDES regulations, all POTWs must submit permit application information set forth in 40 C.F.R. § 122.21(j) unless otherwise directed. Where the Region has "access to substantially identical information," the Regional Administrator may waive permit application requirements for new and existing POTWs. *Id.* Pursuant to my authority under this regulation, I am waiving NPDES permit application and signatory requirements applicable to the above-named municipal satellite collection systems.

Although EPA has the authority to require municipal satellite collection systems to submit individual permit applications, in this case I find that requiring a single permit application executed by the regional POTW treatment plant owner/operator will deliver "substantially identical information," and will be more efficient, than requiring separate applications from each municipal satellite collection system owner/operator. Municipal satellite collection system owners/operators are expected to consult and coordinate with the regional POTW treatment plant operators to ensure that any information provided to EPA about their respective entities is accurate and complete. In the event that EPA requires additional information, it may use its information collection authority under CWA § 308. 33 U.S.C. § 1318.

This notice reflects my determination based on the specific facts and circumstances in this case. It is not intended to bind the agency in future determinations where a separate permit for municipal satellites would not be duplicative or immaterial.

If you have any questions or would like to discuss this decision, please contact [EPA Contact] at [Contact Info].

Sincerely,

Regional Administrator

UNITED STATES ENVIRONMENTAL PROTECTION AGENCY – REGION 1 (EPA) WATER DIVISION 5 POST OFFICE SQUARE BOSTON, MASSACHUSETTS 02109 MASSACHUSETTS DEPARTMENT OF ENVIRONMENTAL PROTECTION (MASSDEP) COMMONWEALTH OF MASSACHUSETTS 1 WINTER STREET BOSTON, MASSACHUSETTS 02108

EPA PUBLIC NOTICE OF A DRAFT NATIONAL POLLUTANT DISCHARGE ELIMINATION SYSTEM (NPDES) PERMIT TO DISCHARGE INTO WATERS OF THE UNITED STATES UNDER SECTION 402 OF THE CLEAN WATER ACT (CWA), AS AMENDED, <u>AND</u> MASSDEP PUBLIC NOTICE OF EPA REQUEST FOR STATE CERTIFICATION UNDER SECTION 401 OF THE CWA.

PUBLIC NOTICE PERIOD: July 20, 2020 - August 18, 2020

PERMIT NUMBER: MA0100994

PUBLIC NOTICE NUMBER: MA-017-20

NAME AND MAILING ADDRESS OF APPLICANT:

Gardner Department of Public Works City Hall 95 Pleasant Street Gardner, MA 01440

NAME AND ADDRESS OF THE FACILITY WHERE DISCHARGE OCCURS:

Gardner Wastewater Treatment Facility 52 Plant Road East Templeton, MA 01438

RECEIVING WATER AND CLASSIFICATION:

Otter River (Class B)

PREPARATION OF THE DRAFT PERMIT AND EPA REQUEST FOR CWA § 401 CERTIFICATION:

EPA is issuing for public notice and comment the Draft NPDES Permit for the Gardner WWTF, which discharges treated domestic, commercial and industrial wastewater. Sludge from this facility is transported to the City of Gardner Municipal Wastewater Sludge Landfill Facility for surface disposal. The effluent limits and permit conditions imposed have been drafted pursuant to, and assure compliance with, the CWA, including EPA-approved State Surface Water Quality Standards at 314 CMR 4.00. MassDEP cooperated with EPA in the development of the Draft NPDES Permit. MassDEP retains independent authority under State law to issue a separate Surface Water Discharge Permit for the discharge, not the subject of this notice, under the Massachusetts Clean Waters Act, M.G.L. c. 21, §§ 26-53.

In addition, EPA has requested that MassDEP grant or deny certification of this Draft Permit pursuant to Section 401 of the CWA and implementing regulations. Under federal regulations governing the NPDES program at 40 Code of Federal Regulations (CFR) § 124.53(e), state certification shall contain conditions that are necessary to assure compliance with the applicable provisions of CWA sections 208(e), 301, 302, 303, 306, and 307 and with appropriate requirements of State law, including any conditions more stringent than those in the Draft Permit that MassDEP finds necessary to meet these requirements. In addition,

MassDEP may provide a statement of the extent to which each condition of the Draft Permit can be made less stringent without violating the requirements of State law.

INFORMATION ABOUT THE DRAFT PERMIT:

The Draft Permit and explanatory Fact Sheet may be obtained at no cost at https://www.epa.gov/npdes-permits/massachusetts-draft-individual-npdes-permits or by contacting:

Douglas MacLean
U.S. Environmental Protection Agency – Region 1
5 Post Office Square, Suite 100 (06-1)
Boston, MA 02109-3912
Telephone: (617) 918-1608
maclean.douglas@epa.gov

Following U.S. Centers for Disease Control and Prevention (CDC) and U.S. Office of Personnel Management (OPM) guidance and specific state guidelines impacting our regional offices, EPA's workforce has been directed to telework to help prevent transmission of the coronavirus. While in this workforce telework status, there are practical limitations on the ability of Agency personnel to allow the public to review the administrative record in person at the EPA Boston office. However, any documents relating to this Draft Permit can be requested from the individual listed above.

PUBLIC COMMENT AND REQUESTS FOR PUBLIC HEARINGS:

All persons, including applicants, who believe any condition of this Draft Permit is inappropriate must raise all reasonably ascertainable issues and submit all reasonably available arguments supporting their position by **August 18, 2020,** which is the close of the public comment period. Comments, including those pertaining to EPA's request for CWA § 401 certification, should be submitted to the EPA contact at the address or email listed above. Upon the close of the public comment period, EPA will make all comments available to MassDEP.

Any person, prior to the close of the public comment period, may submit a request in writing to EPA for a public hearing on the Draft Permit under 40 CFR § 124.10. Such requests shall state the nature of the issues proposed to be raised in the hearing. A public hearing may be held after at least thirty days public notice if the Regional Administrator finds that response to this notice indicates significant public interest. In reaching a final decision on this Draft Permit, the Regional Administrator will respond to all significant comments and make the responses available to the public.

Due to the COVID-19 National Emergency, if comments are submitted in hard copy form, please also email a copy to the EPA contact above.

FINAL PERMIT DECISION:

Following the close of the comment period, and after a public hearing, if such hearing is held, the Regional Administrator will issue a final permit decision and notify the applicant and each person who has submitted written comments or requested notice.

KEN MORAFF, DIRECTOR WATER DIVISION UNITED STATES ENVIRONMENTAL PROTECTION AGENCY – REGION 1 LEALDON LANGLEY, DIRECTOR DIVISION OF WATERSHED MGMT MASSACHUSETTS DEPARTMENT OF ENVIRONMENTAL PROTECTION