#### **Publication Numbers:**

**EPA**: EPA-505-B-04-900B **DoD**: DTIC ADA 426957

# Intergovernmental Data Quality Task Force

# Uniform Federal Policy for Quality Assurance Project Plans

# Part 2B, Quality Assurance/Quality Control Compendium: Minimum QA/QC Activities







Final Version 1 March 2005 This page intentionally left blank.

# TABLE OF CONTENTS

EXE	CUTIVI	E SUMMARY	iii
1.0	INITD	ODUCTION	1
1.0	1.1	Purpose	
	1.1		
		Scope of the QA/QC Compendium	
	1.3	Background	
		1.3.1 IDQTF Workgroup	
		1.3.2 Findings from the Information Collection Process	
	1.4	QA/QC Compendium - Key Decisions	
		1.4.1 Relationship of Minimum QA/QC Activities to the Systematic Plan	_
		Process and Site-Specific Project Quality Objectives	
		1.4.2 Organization of the QA Matrix	6
		1.4.3 Relationship of QC Samples to Data Quality Indicators	7
		1.4.4 Data Review Definitions	8
	1.5	Organization of the QA/QC Compendium	8
2.0	FOU	NDATIONS OF THE QA MATRIX	11
	2.1	Data Type: Definitive versus Screening Data	
	2.2	Role of Data Quality Indicators in Selecting QA/QC Samples	
		2.2.1 Introduction to Data Quality Indicators	
		2.2.2 Minimum QC Samples and Data Quality Indicators	
		2.2.3 Proficiency Testing Samples	
		2.2.3.1 Guidelines	
		2.2.3.2 Availability.	
	2.2	2.2.3.3 Cost and Effectiveness Issues	
	2.3	Stages of Data Collection, Analysis, and Use	
		2.3.1 Planning	20
		2.3.2 Sampling and Analysis	
		2.3.3 Data Review	
		2.3.3.1 Data Review – Definitions and Scope	
		2.3.3.2 Implementation of Data Review Activities	
	2.4	Organization of the QA Matrix Based on the CERCLA Process	25
		2.4.1 Investigation Phases	25
		2.4.2 Construction, Post-construction, and Post-ROD Phases	27
2.0	THE		2.1
3.0		QA MATRIX: MINIMUM ACTIVITIES FOR QA/QC UNDER CERCLA	
	3.1	Reading the Matrix	
	3.2	Key Definitions	
	3.3	Applying the Matrix	
	3.4	QA Matrix	32
ДРРЕ	ENDIX	AQC SAMPLES AND DATA QUALITY INDICATORS	53
		B ACRONYMS AND DEFINITIONS	59

# **TABLE OF CONTENTS (Continued)**

# LIST OF TABLES

Table 1.	Evaluation of QC Samples by DQI	15
	Data Review Process Summary	
	Steps of the Major Construction, Post-construction, and Post-ROD Phases	
Table 4.	QA Matrix: Investigation Phases	33
	QA Matrix: Post-ROD Phases	
	LIST OF FIGURES	
Figure 1.	Organization of the QA Matrix	7
_	Potential Participants in the Data Review Process	
_	Example Remedy Scenarios and Comparable EPA/DoD Terminology	

#### **EXECUTIVE SUMMARY**

#### Introduction

This *Quality Assurance/Quality Control Compendium* (QA/QC Compendium) has been prepared by the Intergovernmental Data Quality Task Force (IDQTF) to supplement Part 1 of the *Uniform Federal Policy for Quality Assurance Project Plans* (the UFP-QAPP Manual). The UFP-QAPP Manual and the QA/QC Compendium along with the UFP-QAPP Workbook and Example QAPPs, serve as companion documents to the IDQTF's *Uniform Federal Policy for Implementing Environmental Quality Systems* (UFP-QS). The UFP-QS and the UFP-QAPP were developed as consensus initiatives by the U.S. Environmental Protection Agency (EPA), the Department of Defense (DoD), and the Department of Energy (DOE).

The purpose of the UFP-QAPP is to serve as a single national consensus document for consistent and systematic implementation of project specific guidelines per Section 6 (Part B) of ANSI/ASQ E4 (Quality Systems for Environmental Data and Technology Programs -- Requirements with guidance for use). The purpose of this QA/QC Compendium is to establish minimum specifications for data quality activities for all phases and data uses in the CERCLA process.

#### **Background**

There are inconsistencies in QA/QC activities implemented as part of the CERCLA process across EPA, DoD, and DOE. An IDQTF workgroup collected information on the written policies of EPA Regions and DoD facilities regarding QA/QC activities for CERCLA projects. The findings from that survey showed that less than 1 percent of the possible QA/QC

#### **Applicability Beyond Hazardous Waste**

The QA/QC Compendium was developed to address quality assurance for hazardous waste cleanups but the document may be used as a model for other programs.

activities were required in written policy by more than 75 percent of the participants. The lack of a consistent approach leads to costly negotiations between the Federal agencies and regulatory agencies to establish operable unit, site and/or facility-specific specifications on a case-by-case basis. Such negotiated quality guidelines may be inconsistent with quality specifications negotiated for similar CERCLA projects at other operable units, sites, or facilities within the same or different states, EPA regions, or Federal facility field offices.

The IDQTF workgroup spent almost 2 years collecting and reviewing information and developing a consensus on data quality specifications for each CERCLA phase (e.g., RI, FS), data use (e.g., human health risk assessment), project stage (e.g., planning), and data type (screening versus definitive data). The workgroup assessed the current state of required QA/QC activities and developed a value-added set of minimum QA/QC activities appropriate for all CERCLA phases. This QA/QC Compendium presents the consensus workgroup product, including a table that illustrates the consensus minimum QA/QC activities for each project stage, data use, and data type of the individual CERCLA phases (a QA matrix).

#### Highlights of the QA/QC Compendium

The QA/QC activities identified in this document cannot be easily summarized in an executive summary. However, the following outline of the principles that form the basis of the guidelines may help the user place the more detailed specifications in context:

- Workgroup development of the QA matrix revealed that the differences between minimum QA/QC activities that support screening data versus definitive data are more significant than any differences between CERCLA phases or data uses.
- The specifications in the QA matrix do not substitute for the Systematic Planning Process (SPP) prescribed by E4, the UFP-QS, and the UFP-QAPP Manual. The implementation of a team-based SPP is one of the QA/QC activities in the project planning stage.
- QA/QC activities specified in the QA matrix represent a consensus minimum list of
  activities. QA/QC activities may be added, depending on project objectives and on sitespecific conditions.
- The workgroup performed an analysis of value-added QC samples that provide information on data quality indicators (e.g., precision, accuracy, sensitivity). As a result of this analysis, a reduction was made in the minimum QC samples specified for CERCLA projects based on each sample's respective added value to the understanding of the quality of data.
- The data review project stage includes three types of data review processes: sampling and analysis verification; sampling and analysis validation; and data usability assessment. These three processes encompass sampling data quality (e.g., results from sample collection activities) as well as analytical data quality. In addition, the definitions and examples of activities for these three steps go beyond what is currently considered to be data review.
- Certain issues related to data review are addressed in Section 5.0 of the UFP-QAPP Manual. These include data review inputs, example data review activities, opportunities for streamlining, and documentation of data review activities in the project-specific QAPP.

#### **Organization of This Document**

This document is organized into three sections and two appendices:

- Section 1: Introduction, including scope and background, as well as overview of key decisions
- Section 2: Foundations of the QA matrix, summarizing IDQTF policy decisions regarding key definitions and the minimum activities of the QA matrix itself.
- Section 3: Introduction to the QA matrix, including appropriate matrix use in the development of project-specific QAPPs.
- Appendices: Appendix A provides an evaluation of QC samples and their contribution to understanding specific data quality indicators. Appendix B provides a comprehensive list of acronyms and definitions.

The QA/QC Compendium has been created as a stand-alone document to help the reviewer understand its development and the decisions it embodies; however, should be used along side the other parts of the UFP-QAPP.

## Quality Assurance/Quality Control Compendium: Minimum QA/QC Activities

#### 1.0 INTRODUCTION

This document is a product of the Intergovernmental Data Quality Task Force (IDQTF), which comprises three Federal agencies: the Environmental Protection Agency (EPA), Department of Energy (DOE), and Department of Defense (DoD). The mission of the IDQTF is to develop a quality assurance system for environmental data collection.

The goals of the IDQTF include the following:

- Develop a written agreement that constitutes an adequate quality assurance (QA)/quality control (QC) program.
- Develop a guidance/framework that outlines the roles and responsibilities of the EPA (Headquarters and Regions) and other Federal agencies with regard to OA/OC oversight.
- Develop guidance for implementation of Federal agency-wide specifications and procedures regarding data quality.

The IDQTF is in the process of developing several work products to promote the goals of the task force. This compendium is one of several IDQTF products that are specifically designed to provide Federal consensus policies for the implementation of the national quality standard developed by ANSI/ASQ and known as E4 – Quality Systems for Environmental Data and Technology Programs – Requirements with guidance for use (American National Standards Institute and American Society for Quality, 2004).

#### **Current Products of the IDQTF**

*Uniform Federal Policy for Implementing Environmental Quality Systems* (Final, Version 2, March 2005, also called UFP-QS) – A high-level policy based on E4, Section 5 (Part A), "Management Systems."

Part 1 of the Uniform Federal Policy for Quality Assurance Project Plans (Final, Version 1, March 2005, also called UFP-QAPP Manual) – Designed to implement Section 6 (Part B) of E4, "Collection and Evaluation of Environmental Data."

*UFP-QAPP Workbook* (Final, March 2005, Part 2A of the UFP-QAPP) – Blank worksheets to assist with the preparation of QAPPs by addressing specific requirements of the Manual.

*QA/QC Compendium* (Final, March 2005, Part 2B of the UPF-QAPP) – Designed to supplement the UFP-QAPP Manual with minimum QA/QC activities for investigations and cleanups under the Comprehensive Environmental Response, Compensation, and Liability Act (CERCLA) and similar programs.

Example QAPPs (Part 2C of the UFP-QAPP) – Provides several example QAPPs that are based on the requirements in the Manual.

## 1.1 Purpose

The purpose of this *Quality Assurance/Quality Control Compendium: Minimum QA/QC Activities* (QA/QC Compendium) is to outline the minimum QA/QC activities that should be included in a Quality Assurance Project Plan (QAPP) for sites undergoing investigation and cleanup under CERCLA. These activities are listed in a QA matrix located in Section 3 of this document. The QA matrix is designed to address the problem of inconsistency of QA/QC activities for CERCLA

projects. The goal is to ensure appropriate data quality at CERCLA sites by instituting a set of uniform QA/QC activities common to all CERCLA data collection and use activities

The current practice has been characterized by activities that vary among EPA Regions, facility types, and sites. It is costly in terms of time and expense to negotiate and implement

#### **Applicability Beyond Hazardous Waste**

The QA/QC Compendium was developed to address quality assurance for hazardous waste cleanups but the document may be used as a model for other programs.

different specifications for individual projects, and cumbersome for a manager who has no guidelines to follow. Use of the minimum activities found in this QA/QC Compendium will save time and money, as well as reduce redundant activities and/or activities that add little value to the understanding of the quality of the data. It is anticipated that the members of the IDQTF (DoD, DOE, and EPA) will adopt the specifications advocated in this document.

This document addresses several goals for the management of environmental data collection and use, including:

- Improve the quality of environmental data collection, analysis, and use by ensuring that an appropriate minimum level of QA/QC takes place for every CERCLA phase, data type, and use.
- Reduce costs by:
  - Minimizing project-specific conflicts on QA/QC activities, or
  - Eliminating those QA/QC samples that are redundant or provide limited value to understanding the true quality of data.
- Establish a common understanding of required QA/QC activities across all Federal agencies. This includes all branches of DoD, all EPA Regions, and all DOE facilities.

This QA/QC Compendium supplements Part 1 of the UFP-QAPP, the UFP-QAPP Manual. This document contains:

- Background on the major decisions made by the IDQTF in developing minimum QA/QC activities.
- Definitions of QA/QC activities.
- A list of specific QA/QC activities, organized in a simple matrix format (called a **QA** matrix), that can be applied to CERCLA data collection, analysis, and use.

The users of this QA/QC Compendium should include those persons charged with the task of generating a QAPP. The QA matrix may be used by contractors, project managers, and others dealing with Federal facilities engaged in the CERCLA process. It is designed as an outline of QA/QC activities that should be performed and documents that should be generated during and preceding CERCLA actions. These guidelines may be appropriate for non-CERCLA decisions that are similar in nature, such as the corrective action program of the Resource Conservation and Recovery Act (RCRA). The matrix is comprehensive in that it addresses the CERCLA process from the planning stage to the site closeout stage. The activities are labeled as minimum because it is the intent of the IDQTF that all activities specified in the QA matrix be included in the project-specific OAPP. Additionally, project-specific OA/OC activities may be added by the project team.

## 1.2 Scope of the QA/QC Compendium

The scope of the QA/QC activities in this document includes the sample collection, sample analysis, and data use components of the CERCLA process at Federal facilities. These specifications apply to the collection and use of data for:

- All phases of the CERCLA process (e.g., site investigation, remedial investigation).
- The purpose of making specific decisions using primary (original) data collected during CERCLA phases.
- Both screening data, for intermediate decisions, and definitive data, for final decisions.
- All stages of project management, from planning, to data collection and analysis, to data review.

Secondary data (i.e., data generated for another purpose than the project for which it is used) is not addressed in this document (see Section 2.7 of the UFP-QAPP Manual). In addition, QA/QC activities specific to radiochemical data collection, analysis, and use are not included in the matrix. Radiation QA/QC guidance can be found in the *Multi-Agency Radiation Survey and Site Investigation Manual* (MARSSIM) which provides a nationally consistent consensus approach to conducting radiation surveys and investigations, and the *Draft Multi-Agency Radiological Laboratory Analytical Protocols* (MARLAP) manual which addresses the need for a nationally consistent approach to producing radioanalytical laboratory data that meet a project's or program's data requirements.

Specific attention was paid to the value of different types of QC samples and their role in understanding three data quality indicators (DQIs): precision, accuracy, and sensitivity. Therefore, the final QA matrix listed certain QC samples as minimum activities, but omitted others that may be commonly used because

#### **Use of Minimum Activities in QA Matrix**

Activities in the QA matrix should occur as specified. Activities not specified in the matrix, but necessary to the project, may be added.

they were considered to be of limited value or duplicative of other QC samples. Some of those omitted from the QA matrix may be reinstated by project teams making site-specific decisions.

After careful analysis of each CERCLA phase-data use combination, it became apparent that the greatest commonality of minimum QA/QC activities was with regard to data type. The matrix therefore divides the QA/QC activities into two types of data – screening data and definitive data.

- **Screening data** can support an intermediate or preliminary decision but should eventually be supported by definitive data before a project is complete.
- **Definitive data** should be suitable for final decision-making (of the appropriate level of precision and accuracy, as well as legally defensible).

#### 1.3 Background

#### 1.3.1 IDQTF Workgroup

In 1999, the IDQTF initiated a workgroup to gather information on Federal agencies' understanding of current QA/QC activities under CERCLA. The workgroup was chaired by Robert Runyon, QA Manager from EPA Region 2, and included chemists, other QA personnel, and remedial project managers (RPMs) from the three IDQTF agencies (EPA, DoD, and DOE). The goal of this information collection effort was to determine the level of agreement in written policy among EPA Regions, DoD components, and DOE and to use that as a point of departure for recommending minimum QA/QC activities for all Federal agencies.

During the course of workgroup discussions, a variety of specific issues were examined in depth, including:

- The minimum QA/QC activities to support DQIs (precision, accuracy, and sensitivity) for each project stage.
- Clarity of definitions for QA/QC activities and data types.
- The nomenclature and organization of post-ROD and post-construction project stages.
- The role of CERCLA phases versus data uses as the common denominator of QA/QC activities.
- Definitions of data review activities, and the differences between the current scope of such activities and the desired future scope.

#### 1.3.2 Findings from the Information Collection Process

The information collection and analysis process showed that the most significant common ground among EPA Regions and between EPA and other Federal agencies was the lack of agreement on minimum activities for QA/QC.

For each project stage under a given data use, a list of potential QA/QC activities was provided from which those submitting the information on QA/QC policies could pick (the pick list). Although there are 10,530 possible

#### Findings on Current QA/QC Activities

- There is little current consensus on QA/QC activities for most CERCLA phases and data uses.
- The broadest agreement for QA/QC activities is for definitive data used during a remedial investigation.
- Discrepancies exist between EPA Regions and other Federal agencies on definitions of key terms relating to environmental data QA/QC.

combinations of QA/QC activity, data use, and project stage, the consolidated QA matrix (i.e., combining all information received from the three agencies) revealed that only 37 individual activity-data use-project stage combinations fit in the "most agree" category (i.e., 75% or more of respondents agreed). All 37 combinations were part of the remedial investigation (RI) phase using definitive data. The areas of agreement covered all four primary uses of definitive data in the RI phase: nature of contamination, extent of contamination, human health, and ecological risk assessment.

#### **Understanding the Terms Used in the QA Matrix**

The QA matrix data collection instrument was organized around four key terms. Understanding these terms is important to understanding the information presented in this document.

- **Project stage** refers to the stage of the project preparation, execution, or assessment. Five basic project stages are used in the matrix: planning, field sampling, on-site field measurement, off-site/fixed lab measurement, and data review. (Note: Not all stages are used in every project.)
- **CERCLA phase** refers to the regulation-mandated project phases prior to, during, and following remediation of a site as defined in the National Contingency Plan (NCP). Phases include but are not limited to preliminary assessment (PA), site investigation (SI), remedial investigation (RI), feasibility study (FS), and removal.
- **Data use** refers to the purpose of the data collected and analyzed under a given CERCLA phase. Examples include nature of contamination, human health risk assessment, process control, and compliance determination.
- Data type (i.e., screening data and definitive data) refers to the general level of data quality, based on the ultimate use of the data. Screening data can be used for intermediate decisions, whereas final decisions require the use of definitive data.

## 1.4 QA/QC Compendium - Key Decisions

The information collection process was a point of departure for the workgroup to consider the desired QA/QC activities in the future. This QA/QC Compendium, which is based on the workgroup's information collection and analysis process, reflects the following key decisions:

- The organization of the QA matrix is based on a combination of CERCLA phases and functions. A team-based site-specific systematic planning process is specified in the project planning stage.
- Minimum specifications for QA/QC activities are typically consistent within a specific CERCLA phase, but vary depending upon whether the data to be used are definitive data or screening data.
- QC samples are selected as minimum activities based on the information they provide on specific data quality indicators.
- Data review encompasses both sampling and analytical activities, beginning with a completeness check, through to a data usability assessment based on the decision to be made.

# 1.4.1 Relationship of Minimum QA/QC Activities to the Systematic Planning Process and Site-Specific Project Quality Objectives

In accordance with ANSI/ASQ E4 and the UFP-QS, all environmental data collection and use are to take place in accordance with a site-specific systematic planning process (SPP). Using this scientifically based, logical approach to planning for data collection and use at a site helps to ensure

5

that the amounts and types of data collected are appropriate to the decisions to be made at the site, as well as to the special physical, environmental, and chemical characteristics of the site. The minimum specifications documented in the QA matrix do not take the place of this site-specific SPP. In fact, the development of a team-based SPP is one of the first QA/QC activities performed in the project planning stage.

Although minimum QA/QC activities are specified for all environmental data collection and use, a wide range of site-specific guidelines for those activities should be determined that relate to the ultimate use of the data. These guidelines include, but are not limited to:

- Types of decisions that will be supported by the data.
- Project quality objectives.
- Acceptance criteria for data quality indicators (also known as measurement performance criteria).
- Sampling plan, including location of environmental and QC samples.
- Types of contaminants that require laboratory analysis (on-site, field, or fixed lab).

QA/QC activities specified in the QA matrix represent a minimum list of activities. Other QA/QC activities may be added, depending on the decisions to be made and on site-specific conditions.

#### 1.4.2 Organization of the QA Matrix

The workgroup's final product is a matrix of minimum QA/QC activities, which are organized as follows:

- By **CERCLA phases** (e.g., RI, FS), for investigation phases that occur prior to a Record of Decision (ROD) and for removal actions
- By data uses (e.g., confirmatory sampling), for post-ROD, construction, and post-construction phases
- By data type (i.e., screening versus definitive data)
- By **project stage** (e.g., planning, field sampling)

Each QA/QC activity is listed on the vertical axis under the project stage to which it is related (see Figure 1). Check marks across the matrix identify whether the activity applies to the particular CERCLA phase or data use, and the specific data type. Dashes indicate that the specific activity is not a minimum activity for that CERCLA phase or data use.

CERCLA Phase: Data Use	Site Investigation		
Project Stage Data Type	Screening	Definitive	
Planning			
Field Sampling			
On-Site Field Measurements			
Off-Site/Fixed Lab Measurements			
Data Review			

Figure 1. Organization of the QA Matrix

#### 1.4.3 Relationship of QC Samples to Data Quality Indicators

Assurance of data quality is done, in part, through the use of quality control samples. There are several types of QC samples, and each type is related to a set of data quality indicators (DQIs), which are derived from the parameters of precision, accuracy, representativeness, comparability, completeness, and sensitivity (known as PARCCS parameters). The utility of a specific QC sample depends on its applicability to field and laboratory scenarios (e.g., analytical method, sample matrix) as well as on what kind of information is derived from the result of the QC sample. Which QC samples (e.g., matrix spike, laboratory control sample) should be specified for definitive and screening data was determined by linking the contribution of each QC sample to the performance of a specific DQI.

#### Key Definitions: Data Quality Indicators (DQIs) and QC Samples

- *Data Quality Indicators* refers to the elements that are used to characterize the quality of data. These are reflected in quantitative statistics and qualitative descriptors that are used to interpret the degree of acceptability or utility of data to the user. The principal data quality indicators are precision, accuracy/bias, representativeness, comparability, completeness, and sensitivity.
- *QC Samples* refers to the types of control samples (collected at the site or created in the laboratory) that are analyzed with field samples in order to evaluate the quality of the field results. Examples include matrix spikes, field duplicates, surrogate spikes, laboratory control samples, and equipment blanks.

To determine the relationship of QC samples to data quality, the workgroup evaluated the function of each type of QC sample on the basis of the DQI it was designed to support. Certain types of QC samples were chosen to be minimum activities for the QA matrix based on their contribution to the understanding of one or more DQIs. The following criteria were used during this evaluation:

- Provides an overall measurement of a DOI.
- Identifies specific sources of error (e.g., laboratory, field, transport).

• Provides added value to understanding the data produced from the analysis.

QC samples that either provided the most reliable information on overall data quality or identified specific sources of error were selected to be the minimum activities in the QA matrix. QC samples that are typically operational requirements (e.g., calibration and instrument performance checks) and are needed to run the analytical equipment are not generally included in the matrix because they do not need to be specified as a minimum QA/QC activity. QC samples that were identified by the workgroup as redundant or not informative were also removed from consideration (e.g., bottle blank, water source blank, matrix spike for organics). Table 1 in Section 2.3.1 summarizes the manner in which each QC sample was examined against criteria and the category into which each was placed.

#### 1.4.4 Data Review Definitions

Data review activities encompass a wide range of assessment activities for verification, validation, and usability assessment. Data review is defined by the workgroup as:

The process of examining and/or evaluating data to varying levels of detail and specificity by a variety of personnel who have different responsibilities within the data management process. It includes verification, validation, and usability assessment.

The specifications for data review include two major elements:

- Assessment of the sample design and collection process, in addition to assessment of laboratory analytical data.
- Expansion of the understanding of the three major elements of the data review process verification, validation, and usability assessment. This expanded understanding goes beyond assessing the completeness of data and compliance with method, procedural, and contractual requirements; it includes assessment of performance and review of project-specific criteria found in the QAPP, and assessment of the usability of the data for the site-specific decision for which it was collected.

The data review process is separated into three steps. Each of these three steps has specific activities that should be completed by a data reviewer.

- Verification Review for completeness.
- Validation Review for compliance with methods, procedures, and contracts, as well as for conformity with quality objectives of QAPP.
- Usability Assessment Assess results of previous data review steps to determine usability of data for making required decisions.

#### 1.5 Organization of the QA/QC Compendium

The remainder of this document is organized in two sections. Section 2 describes in more detail the key policy decisions that are the foundation of the QA matrix and the issues that were addressed by the workgroup. Section 3 describes the QA matrix and the minimum QA/QC activities, as well

as what they mean and how to use them. Appendix A contains tables and figures illustrating the contribution of QC samples to DQIs. Appendix B contains a comprehensive list of definitions. Some of these definitions are included in the text as well, in order to enhance reader understanding.

This page intentionally left blank.

#### 2.0 FOUNDATIONS OF THE QA MATRIX

As described in Section 1, the main components of the QA matrix are type of data, CERCLA phase, data use, project stage, and QA/QC activity. Type of data is divided into definitive and screening, depending on the decision to be made using that data. Within those two types of data, the level of quality is organized by CERCLA phase and/or data use. The potential QA/QC activities are sorted by their place in the project process, from planning to the data usability assessment. Selection of QA/QC activities as minimum specifications is based on the value added to data quality.

This section describes in detail each of those components. The discussion of specific QA/QC activities focuses on QC samples and data review. Many of the activities are self-explanatory, so they will not be described in detail.

#### 2.1 Data Type: Definitive versus Screening Data

After careful analysis of each CERCLA phase-data use combination, it became apparent during the development of the matrix that the greatest commonality of minimum QA/QC activities was with regard to data type:

- **Screening data** can support an intermediate or preliminary decision but should eventually be supported by definitive data before a project is complete.
- **Definitive data** should be suitable for final decision-making (of the appropriate level of precision and accuracy, as well as legally defensible).

Either data type can be effective for various decisions. The major differences in QA/QC activities for the consolidated QA matrix are largely between definitive data and screening data, rather than between CERCLA phases or data uses.

Screening data should not be confused with data of poor quality or with field screening technologies. Field analyses may produce either screening or definitive data, depending on the nature of the technology. Although definitive data are held to a more rigorous quality standard, screening data should be of sufficient quality to support the intermediate decision in which they are used. For data to be categorized as definitive, they should be accompanied by a series of quality control measures. These QA/QC activities are outlined in the matrix. Screening data cannot be used to make final decisions (such as no further action or response complete) or for risk assessment, site closure, or listing (or delisting) on the National Priorities List (NPL); however, they can be used to make *intermediate* decisions, even those that are significant, such as decisions regarding placement of monitoring wells or estimates of extent of contamination.

Although screening data are used only for preliminary or intermediate decisions, the quality of the data is still very important. To ensure that screening data meet project quality objectives (PQOs), positive controls should be used to verify that the analysis will detect contaminants in samples when they are present. The purpose of using positive controls is to eliminate false negatives. Examples of positive control samples include a laboratory-fortified blank at the reporting limit, a proficiency test (PT) sample, or a manufacturer-supplied positive control. In addition, confirmatory analyses using definitive data are a minimum activity for screening data to confirm results.

Definitive data are held to a more rigorous quality standard and are used to make final decisions such as level or existence of risk, response complete, or site closure. In general, definitive data refers to analytical data of known quality, concentration, and level of uncertainty, and those levels of quality and uncertainty are consistent with the specifications for the decision to be made. In assessing the usability of definitive data for the decision to be made, it is important to

# **Examples of Appropriate Use of Screening Data for Intermediate Decisions**

- During project scoping to narrow down an analyte list
- During soil removal to identify when the removal is getting close to cleanup objectives. Screening data can indicate when definitive samples should be taken to confirm achievement of cleanup goals.
- During process control functions when construction is underway and engineering adjustments are made to optimize treatment.
- During the remedial investigation to determine well placement.

# **Examples of Appropriate Use of Definitive Data** for Final Decisions

- For listing of a site on the National Priorities List.
- For a determination that no further action is required.
- To identify whether any unacceptable risk is present (risk assessment).
- To confirm achievement of cleanup goals.
- For compliance sampling of air or water discharges.

recognize that acceptable quality and certainty in the data *points* does not mean that the data *set* can be used. For the data set to be usable, the data points (including sample location and procedures) should meet criteria of representativeness, completeness, and comparability. These criteria are set during the planning stage, when the PQOs are established and sampling design rationale is developed.

#### 2.2 Role of Data Quality Indicators in Selecting QA/QC Samples

The *Uniform Federal Policy for Implementing Environmental Quality Systems* (UFP-QS) defines data quality indicators as:

...the quantitative statistics and qualitative descriptors that are used to interpret the degree of acceptability or utility of data to the user. The principal data quality indicators are precision, accuracy/bias, representativeness, comparability, completeness, and sensitivity.

Under Superfund, numerous QC samples are typically specified during investigation and cleanup, with limited knowledge of what the benefits to data quality are. It is the view of the IDQTF workgroup that these QC samples are collected and analyzed at significant cost, and the information

they convey may be either repetitive, not used, or interpreted incorrectly. The workgroup analyzed all the possible types of QC samples currently required and related their contributions to data quality indicators.

Tables A-1 through A-4 in Appendix A outline the contributions that the types of QC samples make to understanding each DQI. The accompanying charts assist in the evaluation of QC samples and explain which activities measure specific indicators at various points in the analytical process. The results of the evaluation of DQIs are reflected in the QA/QC activities identified in the matrix. Appendix B defines each QC sample (as well as other terms), including those not identified as minimum activities at CERCLA sites.

#### 2.2.1 Introduction to Data Quality Indicators

The workgroup systematically considered the DQIs of **precision**, **accuracy/bias**, **and sensitivity** when determining which QC samples should be minimum specifications. In addition, the workgroup examined the DQIs of **comparability** and identified the qualitative measures that can be used to evaluate the achievement of this indicator. Finally, the workgroup recognized that representativeness is generally a factor of the sampling decision, is qualitative in nature and is indicated by project specific PQOs and associated statistical measures (e.g., confidence levels that do not translate into minimum QC samples).

- **Precision** is the degree to which a set of observations or measurements of the same property, obtained under similar conditions, conform to themselves. Precision is usually expressed as standard deviation, variance, or range, in either absolute or relative terms (NELAC, 1999). Examples of QC samples for precision include field duplicates, laboratory duplicates, matrix spike duplicates, analytical replicates, and surrogates.
- Accuracy/Bias is the degree of agreement between an observed value and an accepted reference value. Accuracy includes a combination of random error (precision) and systematic error (bias) components, which are due to sampling and analytical operations (EPA, 1993). Examples of QC samples for accuracy include PT samples, matrix spikes, laboratory control samples (LCSs), and equipment blanks. The contamination subset of accuracy refers to measurements that indicate contamination of a sample. These consist of blanks, which indicate equipment contamination or method errors.
- **Representativeness** is a measure of the degree to which data accurately and precisely represent a characteristic of a population, a parameter variation at a sampling point, a process condition, or an environmental condition (EPA, 1998).
- Comparability is the degree to which different methods, data sets, and/or decisions agree or can be represented as similar. Comparability describes the confidence (expressed qualitatively or quantitatively) that two data sets can contribute to a common analysis and interpolation.
- Sensitivity is the capability of a test method or instrument to discriminate between measurement responses representing different levels (e.g., concentrations) of a variable of interest (NELAC, 1999). Examples of QC samples for determining sensitivity include laboratory-fortified blanks, a method detection limit study, and initial calibration low standards at the quantitation limit. Ultimately, sensitivity is a derived measure that represents values that can be differentiated with some degree of statistical confidence.

#### 2.2.2 Minimum QC Samples and Data Quality Indicators

The workgroup determined each QC sample's value using the known information concerning the QC sample's contribution to measuring precision, accuracy, contamination subset (bias) of accuracy, and sensitivity. Because quality control samples are currently required and impose significant costs, the workgroup attempted to identify which of those samples are not cost-effective, that is, which provide very little additional information on the quality of the data or only duplicate the information.

Each quality control sample found in Appendix A was evaluated using the following criteria:

- Provides overall measurement of accuracy, precision, etc.
- Identifies critical sources of error
- Is an operational requirement
- Is considered not useful to other QC samples or is redundant

QC samples that provided the best overall measure of data quality and identified critical sources of error were kept as minimum QA/QC activities. Other quality control check samples may be added on a project-specific basis but are not minimum specifications for every project. Those QC samples that were identified as an operational requirement were not listed as minimum activities in the matrix. It was assumed that those samples would be collected and analyzed as part of standard procedure. (The exception is the matrix spike for inorganics, which is listed in the QA matrix in order to stress that the sample is for inorganics and not organics.) Table 1 presents the results of the evaluation of QC samples using DQIs. (Definitions in Appendix B provide further explanation of each QC sample.)

The issue of **comparability** can be addressed through several types of QC samples. **Split samples** can contribute to the determination of comparability; however, it is the view of the Workgroup that a split sample (see definition in Appendix B) is useful only when accompanied by a batch-specific proficiency testing (PT) sample. Without the associated PT sample, the only information obtained from split samples is that the results of the samples are different; no acceptance criteria for that difference are available. Therefore, split samples are not a minimum QA/QC activity. They can be added on a project-specific basis and should be used only when accompanied by a PT sample for proper evaluation of results.

#### 2.2.3 Proficiency Testing Samples

In its examination of QC samples that measure DQIs, the workgroup felt that batch-specific PT samples are an excellent measure of the overall accuracy of the data associated with a batch. The comment column in Table 1 provides a description of the criteria by which the specification for a batch-specific PT sample was evaluated. Table A-2 in Appendix A, describes the manner in which a PT sample contributes to an understanding of accuracy.

Table 1. Evaluation of QC Samples by DQI

QC Sample	Overall Measure of DQI	Identifies Critical Sources of Error	Operational Requirement	Not Useful	Comment
				PRECISION	<u> </u>
Co-located Field Duplicate	X				The definition of field duplicate was clarified by differentiating between subsample (in which one sample is collected and then split into two or more portions) and co-located samples (in which two different samples are collected from the same location). In the view of the workgroup, the co-located field duplicate contributes more information about the measurement precision of the sampling process, including the sampling equipment and heterogeneity of the site; therefore, it is a minimum activity in the matrix.
Lab Duplicate		X inorganics X organics			The workgroup felt that laboratory duplicates are usually useful only for inorganic compounds. In order to have a comparable measure of precision for organic compounds, surrogate spikes should be evaluated if no target analytes are detected.
Internal Standard			X		
Subsample Field Duplicate				X	See comment for co-located field duplicate.
Matrix Spike Duplicate				X	Matrix spike duplicates are a commonly used QC sample; however, the results are largely a function of the spiking procedure (e.g., number of analytes spiked, length of time between spiking and extraction). It is the view of the workgroup that they are not an effective measurement of precision in environmental media.
Analytical Replicate				X	

Table 1. Evaluation of QC Samples by DQI (Continued)

QC Sample	Overall Measure of DQI	Identifies Critical Sources of Error	Operational Requirement	Not Useful	Comment
			<u>A</u>	CCURACY/B	IAS
Batch-specific Proficiency Testing Sample	X	X			There are several different types of proficiency testing samples: site-specific, ampulated, and full-volume. In the view of the workgroup, the site-specific PT sample provides the most complete measurement of accuracy. However, it is by far the most expensive and complicated to obtain, and acceptance criteria must be established. Therefore, site-specific PT samples are not a minimum activity. The ampulated PT sample is the least expensive, is readily available, and has known acceptance criteria. It can only be single blind, therefore it provides a less complete measurement of accuracy. The full-volume PT sample is in between the two other types as far as both cost and measurement of accuracy is concerned. It is readily available and has known acceptance criteria and the possibility of being double blind. The specification for a batch-specific PT sample in the matrix is for either an ampulated or full volume PT sample. The specific type should be determined for the project at the scoping meeting (see Section 2.2.3 for further explanation).
Matrix Spike	X inorganics		x inorganics	X organics	The workgroup felt that a matrix spike is more appropriate for inorganic compounds than for organic compounds, while a surrogate spike can be used for organic compounds only. The surrogate spike can identify matrix effects as long as the surrogates properly mimic the analytes of concern.
Surrogate Spike	X organics		X		See comment for matrix spike.
Laboratory Control Sample		X	X		

Table 1. Evaluation of QC Samples by DQI (Continued)

QC Sample	Overall Measure of DQI	Identifies Critical Sources of Error	Operational Requirement	Not Useful	Comment
Calibrations and Instrument Performance Checks			X		
		<u> </u>	ACCURACY/BIA	AS (CONTAMI	NATION SUBSET)
Equipment Blank	X non- dedicated equipment	X			The equipment blank is performed only once a day, and therefore cannot track contamination in every cooler. In addition, it cannot quantify effects for soil. If nondedicated equipment is used, then the equipment blank is useful to test the decontamination technique of those doing the sampling.
Field Blank	X				Field blank is a new term created by the workgroup (see definition in Appendix B). It refers to a trip blank that is carried to the sampling site and is useful for all methods, not just volatile compounds as with the VOA trip blank. A field blank in every cooler will identify if contamination has occurred, whether the equipment is dedicated or not.
Method Blank		X	X		
Instrument Blank			X		
Bottle Blank				X	
Storage Blank				X	
Reagent Blank				X	
VOA Trip Blank				X	See comment for field blank.

Table 1. Evaluation of QC Samples by DQI (Continued)

QC Sample	Overall Measure of DQI	Identifies Critical Sources of Error	Operational Requirement	Not Useful	Comment
Temperature Blank				X	Temperature monitoring of samples is important; however, a temperature blank indicates the temperature of the samples only at the arrival time. There is no way to know if the samples were warmer at some time and then cooled down immediately before delivery. The workgroup felt that instead of a temperature blank, a temperature indicator is needed to notify the recipients when the samples have exceeded a maximum temperature. (See definition of shipping container temperature blank in Appendix B.) The exact nature of the device can be determined by the project team .
				SENSITIVIT	<u>Y</u>
Laboratory- fortified Blank	X				
Initial Calibration Low Standard		X			At the quantitation limit.
Method Detection Limit Study				X	Method detection limit studies are useful for prequalification purposes; however, in the view of the workgroup, they are not useful for interpreting data on a sample-by-sample basis. Therefore, they are not a minimum activity in the matrix.

#### A PT sample is:

A sample, the composition of which is unknown to the laboratory or analyst, which is provided to that analyst or laboratory to assess capability to produce results within acceptable criteria.

#### 2.2.3.1 Guidelines

Batch-specific PT samples are a minimum activity for almost all definitive data uses in the CERCLA program (see Tables 4 and 5 for details). There are different kinds of batch-specific PT samples that can be used. The specification in the QA matrix is that the project team should decide whether a full volume PT sample (one that comes ready for preparation and analysis with the other samples) or an ampulated PT sample (one that comes in liquid form and must be diluted prior to preparation and analysis) should be used for a specific project. (See Appendix B for more complete definitions.) The full volume PT sample can be double blind (the laboratory does not know it is a PT sample and therefore does not know the contaminants and concentrations) or single blind (known to be a PT sample, but with unknown contaminants and concentrations). The ampulated PT sample can only be single blind.

The IDQTF determined that it is not necessary for PT samples to be double blind samples (although it is recommended). In addition, the IDQTF decided that there will be no specification that the PT sample be a site-specific sample, made out of the environmental media present at the site. The cost and time associated with characterizing the site matrix and establishing acceptance criteria were thought to be too extensive, providing little added value for the purpose.<sup>1</sup>

The contaminants and concentrations to be included in the batch-specific PT sample and the acceptance criteria by which the results will be evaluated should be established during the project scoping stage.

## 2.2.3.2 **Availability**

The workgroup felt that in order for a batch-specific PT sample to be useful, it should be in a media similar to that of the environmental samples being tested (e.g., a solid or aqueous media). Ideally, it should also contain contaminants of concern at the site and, if possible, concentrations of concern at the site. The IDQTF recognizes that the number of PT samples available that fit each site's specifications may be limited. Therefore, although the QA matrix lists batch-specific PT samples as a minimum activity, full implementation of this may take some time. Project-specific implementation of this activity should be conducted using common sense, recognizing that initially it will not always be possible to meet the specifications.

<sup>&</sup>lt;sup>1</sup>If the project team agrees to the use of site-specific PT samples (because they are already in use and readily available such as at DOE sites), it is not necessary to analyze an additional ampulated or full volume PT sample.

#### 2.2.3.3 Cost and Effectiveness Issues

The IDQTF recognizes that the specification for batch-specific PT samples can add significant additional cost to the project's analytical budget. Therefore, the use of batch-specific PT samples can be used as a replacement for step IIa of data validation of analytical laboratory results. Discussion of the use of PT samples to streamline data validation is contained in Section 2.3.3.2.

#### 2.3 Stages of Data Collection, Analysis, and Use

QA/QC activities in the matrix are grouped by five project stages: planning, field sampling, on-site field measurements, off-site/fixed lab measurements, and data review. Although field sampling, on-site field measurements, and off-site/fixed lab measurements have similar QA/QC activities, the difference is that the first stage deals with collection of samples, while the latter two stages deal with sample analysis. Thus, if a QA/QC activity is a minimum activity in one stage, it will also be a minimum activity in the other two.

#### 2.3.1 Planning

The planning stage in the QA matrix reflects the scoping and preparation stage of a project. This stage has specifications for a systematic planning process, sampling design rationale, development and approval of a QAPP, scheduling, and training. For the convenience of the matrix user, planning activities involving definitive data and screening data are listed separately in the tables; however, the matrix organization does not demand two different processes (meetings, QAPPs, etc.). The planning stage for a single project should be one coordinated effort that addresses the use of both screening data and definitive data.

#### 2.3.2 Sampling and Analysis

The sampling and analysis phases of the QA matrix are separated into three sections. **Field sampling** activities take place during sample collection. **On-site field measurements** occur when analysis is performed on-site, such as *in-situ* testing (e.g., with a temperature probe), on-site analysis (e.g., turbidity readings), and field trailer/mobile lab analysis. **Off-site/fixed lab measurements** occur when analysis is performed in an off-site laboratory. The sampling and analysis stages include minimum specifications for specific QC samples such as field blanks or matrix spikes. In addition, these stages have guidelines for preparation, such as inspection and maintenance of supplies, and guidelines for review or oversight (e.g., internal/external audits). The three stages have almost identical QA/QC activities, but the CERCLA phase and data use activities will differ depending on whether the data type is definitive or screening.

#### 2.3.3 Data Review

The QA matrix outlines a variety of activities for data review. Because EPA, DoD, and DOE define data review steps differently, the workgroup forged a common understanding of the components of data review.

### 2.3.3.1 <u>Data Review — Definitions and Scope</u>

The workgroup defined data review as:

The process of examining and/or evaluating data to varying levels of detail and specificity by personnel within the data management process. It includes verification, validation, and usability assessment.

The data review process is separated into three steps. Each of these three steps has specific activities that should be completed by a data reviewer.

- **Step I: Verification (completeness check)** Confirmation by examination and provision of objective evidence that the specified requirements (sampling and analytical) have been completed.
- Step II: Validation (IIa Compliance with methods, procedures, and contracts; IIb Comparison with quality objectives of QAPP) Confirmation by examination and provision of objective evidence that the particular requirements for a specific intended use are fulfilled. Validation is a sampling and analytical process evaluation that includes evaluating compliance with method, procedure, or contract requirements, and extends to evaluation of criteria based upon the quality objectives (e.g., PQOs) developed in the QAPP. The purpose of validation is to assess and document the performance associated with the sampling and analysis to determine the quality of specified data.
- **Step III: Usability assessment** Determination of the adequacy of data, based on the results of validation and verification, for the decisions being made. The usability step involves assessing and documenting whether the process execution and resulting data meet project quality objectives documented in the QAPP.

Table 2 describes the objectives, scope, and steps of data review associated with each process term. The table identifies where the scope of the terms or the steps involved in the process are expansions of current practice. Those expansions encompass the following:

- The terms *verification* and *validation* apply to field sampling activities as well as to the analytical component of data generation.
- Validation assesses not only compliance with method, procedure, and contract requirements, but also assesses compliance with QAPP-specific requirements.
- Usability assessments are one of the minimum activities of data review for all CERCLA phases and data uses. This is the final step of data review, and as such, it assesses whether the data are suitable as a basis for decisions.

**Table 2. Data Review Process Summary** 

Process Term	Objective	Scope	Data Review Step
Verification	Review to see if data required for the project are available.	- Sampling* - Analysis	I. Completeness check
Validation	<ul> <li>Assess and document performance of the field sample collection process.</li> <li>Assess and document performance of the analytical process.</li> </ul>	<ul><li>– Sampling*</li><li>– Analysis</li></ul>	IIa. Check compliance with method, procedure, and contract requirements  IIb. Compare with measurement performance criteria from the QAPP*
Usability Assessment*	Assess and document usability to meet project quality objectives.	– Sampling – Analysis	III. Assess usability of data by considering project quality objectives and the decision to be made*

<sup>\*</sup> The scope of the term or the step involved is in expansions of current practice.

#### 2.3.3.2 Implementation of Data Review Activities

Specifications for the implementation of the data review process acknowledge two important issues:

- Data review should take into account the relationship of the data reviewer to the entity that originally performed the work.
- Data review steps can be streamlined in a variety of ways.

#### Relationship of Data Reviewer to Generation of Data

Implementation of the data review process should take into account the relationship of the data reviewer to the entity that performed the work (generated the data). This relationship requires a balance between the need to maintain the integrity of the process (e.g., the entity who generates the analytical or field data may have a conflict of interest in conducting the review and therefore may be precluded from performing the review) and ensuring that those with the appropriate expertise are involved in the data review step. The relationship of the data reviewer to each step of the data review process is described below:

• **Step I (verification):** Both the data generator and client are expected to perform data verification.

#### • Step II (validation):

- -- Step IIa (Compliance with Methods, Procedures, and Contracts). Validation associated with step IIa should be conducted by an entity at least one step removed from the entity that generated the data (field or analytical). In general this will mean that validation step IIa of analytical data will be conducted outside the laboratory, while the validation of the field sampling activities will be conducted by entities working for the prime contractor who are not responsible for the field sampling activities.
- -- Step IIb (Comparison to Quality Objectives of QAPP). Validation step IIb will usually involve those that have been involved in the development of the QAPP and/or the

project, but may also include a reviewing entity that is separate from the entities conducting the work.

• **Step III (usability assessment):** The usability assessment should be performed by the full project team, although it may also involve people outside the project execution.

Figure 2 presents a flow chart of the data review process and the potential participants in each step.

#### Streamlining Data Review

Streamlining of the data review process (streamlining data review) is meant to reduce time and costs while still confirming the quality of the data. Thus, any streamlining option developed and documented by the project team should recognize that:

- The type and amount of data reviewed should be sufficient to develop a clear understanding of the quality of the data.
- The practice of reviewing a subset of data (or of a data indicator such as a successful PT sample) as a substitute for review of all data should be reevaluated if problems are detected that call into question the quality of a data set.

Streamlined data review occurs when efficiencies are created in the data review process by:

- Looking at a subset of data that is representative of a larger universe.
- Examining the data in an alternate manner (e.g., use of a successful batch of specific PT samples as a substitute for validation of some compliance indicators).

Different EPA Regions, DoD components, and DOE facilities have negotiated a variety of streamlining options with different projects. The decision as to the nature and type of streamlining to be conducted will be made on a site-by-site or facility-by-facility basis and documented in the QAPP. The QAPP should also contain decision criteria that allow for revision of the initial streamlining plan. For example, decision criteria contained in the QAPP could specify that if problems are identified in the investigation, then streamlining cannot occur. Other factors may also lead to a revision of the initial streamlining decision, such as intense political interest and concern on the part of the community. The QAPP should contain a clause that prohibits streamlining when conditions are not optimal.

As noted in Section 2.2.3, Proficiency Testing Samples, the specification for batch-specific PT samples was added to foster streamlining of validation. In order for this streamlining activity to be implemented, the project team should agree on the contaminants and concentrations to be included in the batch-specific PT sample (ampulated or full volume), as well as the acceptance criteria by which the results will be evaluated, at the project scoping stage. If established criteria are achieved, then it will not be necessary to conduct validation activities (step IIa) on analytical data. Validation step IIa for sampling activities will still be needed since the batch-specific PT samples cannot substitute for validation of these activities. Section 5.3 of the UFP-QAPP Manual contains further criteria for and direction on streamlining opportunities.

Data Validation Validation **Data Usability** Verification Review Ha IIb **Assessment** Steps Prime Contractor Key Members of Potential Data Staff Independent of Field Team Project Planning Field Crew Members Review Project Subcontractor Prime Contractor Independent Planning Independent Participants Review<sup>3</sup> Team Review<sup>3</sup> Do results comply Field Data Field Sampling Are all with methods, Verification and Field inputs Report<sup>2</sup> procedures, and Measurement1 complete? contracts? **Data Validation** Are the data Report that Are the quality adequate to Data Data addresses the Usability objectives of the performance of support the Generation Report<sup>2</sup> the field and QAPP met? decisions being analytical data2 made? Laboratory Yes Do results comply Analytical Laboratory Are all

Figure 2. Potential Participants in the Data Review Process

1. Data review of field activity and laboratory analysis can occur separately or at the same time and by the same personnel, if appropriate.

with methods,

procedures, and

contracts?

Prime Contractor

Validation

Subcontractor

Independent

Review<sup>3</sup>

2. Does not have to be separate report - may be part of RI/FS or other document.

inputs

Laboratory

Group

Laboratory QC

Prime Contractor

complete?

3. Determined by the project team.

NOTE: A "no" answer to the questions will result in corrective action, flagging, or contact with the client.

Data

Verification

Report<sup>2</sup>

Analysis (Field

or Fixed Lab)1

Potential Data

Review

**Participants** 

Key Members of

Project Planning

Team

Independent

Review<sup>3</sup>

**Data Review** 

Complete

No

Project Rescoping to

fill data gaps

#### 2.4 Organization of the QA Matrix Based on the CERCLA Process

The QA matrix uses a combination of CERCLA phases and data uses as organizing principles:

- CERCLA phases (e.g., remedial investigation) are used to organize investigation activities of the CERCLA process.
- Data uses organize the post-ROD or post-construction phases of the CERCLA process.
   This was in part because DoD, DOE, and EPA use different terms to describe the same CERCLA phase, and because the construction phases have unique activities associated with them

#### 2.4.1 Investigation Phases

Below is a list of the CERCLA phases for investigation or preconstruction activities, a brief explanation of the purpose of each phase, and the data uses that fall under each phase. In the phases for which data use subcategories are not warranted, only the CERCLA phase appears in the matrix (such as for site inspection).

- **Preliminary Assessment (PA)** uses only secondary data (interviews, observations, historical data, etc.). These data are used to assess the likelihood of contamination in an area and the probable nature of the contamination. This phase requires only screening data. Since no new data are generated during this phase, it differs from the other phases in that there are no QA/QC activities except under the data review and usability assessment stages of the project.
- **Site Inspection (SI)** consists of on-site data gathering to determine whether there is a release or potential release of contaminants and the nature of the associated threats to human health and the environment. This phase uses both definitive and screening data and is not divided by data uses. SI data may be used for the following outcomes or decisions: removal, further investigation, hazard ranking system (HRS), or no further action. Decisions for further investigation and removal can be made with screening data if they are intermediate decisions; however, the other decisions should use definitive data only.
- Remedial Investigation (RI) consists of data gathering undertaken by the lead agency or responsible party to determine the nature and extent of risk to human health or the environment due to a contaminant release or potential release. In addition, the data collected during the RI phase may be used to assess various remediation alternatives. The RI phase emphasizes data collection and site characterization, and both screening and definitive data can be used. The QA/QC activities for screening data are not differentiated by data use; however, definitive data contain distinctions between nature of contamination, extent of contamination, risk assessment of human health, and risk assessment of ecological factors.
- Feasibility Study (FS): Extent of Contamination is undertaken by the lead agency to develop and evaluate options for a remedial action. The only additional type of data collection and use in the FS phase is for understanding the extent of contamination. Otherwise the study depends on data collected during other CERCLA phases (generally the RI).

- Treatability Studies are performed at bench or pilot scale. These studies model the treatment system to simulate the remedial technology selected to treat the waste encountered at the site. Bench-scale studies use a composition similar to the waste on a site in order to demonstrate whether the system is effective. Pilot studies use real waste found at a treatment site in order to model parameters for performance, design, and operation. The two types of treatability studies have identical QA/QC activities. Screening and definitive data may be used at different stages of the treatability study process. Screening data can be used to provide daily operational information or when the process is reaching steady state.
- Non-Time-Critical (NTC) Removal the phase that involves implementation and evaluation of removal actions that can be initiated more than 6 months after contamination is identified. An engineering evaluation/cost analysis (EE/CA) is used to determine risk and select cleanup alternatives in this phase. (Note: Because of the project-specific nature of emergency [time-critical] cleanups, it is not possible to define QA/QC activities for time-critical removal actions that would allow for the necessary amount of flexibility. Minimum QA/QC activities for time-critical removals should be defined on a project-specific basis. For this reason, only NTC removals are addressed in the matrix.)

#### 2.4.2 Construction, Post-construction, and Post-ROD Phases

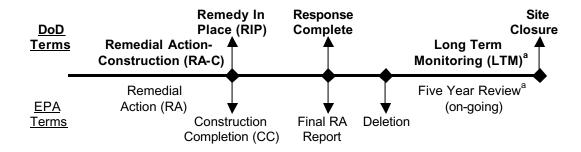
Construction is the project phase during which a remedial action is implemented. Some projects do not require construction but may require monitoring or other activities using sampling and analysis. The post-construction and post-ROD phases include monitoring and operation and maintenance (O&M) of the remedial action. To examine the critical processes and QA/QC activities for these phases, the workgroup established common nomenclature for the different stages and milestones in the process. Once the proper correlation between EPA and DoD terms was made, all QA/QC needs were identified for each phase of the process. (Note: In these phases, activities are differentiated by data use, rather than CERCLA phase.)

Table 3 presents the major construction, post-construction, and post-ROD phases, with a brief summary of the purpose and data uses that would be applicable to each phase. To demonstrate the correlation in nomenclature between EPA and DoD, timelines of remedy scenarios (treatment and off-site disposal, removal and off-site disposal, containment, and groundwater and surface water restoration) were illustrated (see Figure 3).

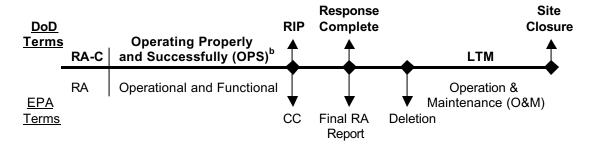
Table 3. Steps of the Major Construction, Post-construction, and Post-ROD Phases

Purpose	Data Uses	EPA Term	DoD Term
Build the remedy (uses engineering data only).	Not applicable to the QA matrix	Remedial action (RA)	Remedial action- construction (RA-C)
Determine if the remedy is working correctly.	<ul><li>Process control</li><li>Process analysis</li></ul>	Operational and functional, and construction complete	Operating properly and successfully (OPS), and remedy in place (RIP)
Verify that the cleanup goal has been achieved.	Confirmation sampling	Final RA report	Response complete
Implement and maintain the remedy over an extended period of time.	<ul> <li>Compliance monitoring</li> <li>Process control</li> <li>Monitoring program effectiveness and optimization</li> </ul>	Long-term remedial action (LTRA), and operation and maintenance (O&M)	Remedial action- operation (RA-O), and long-term monitoring (LTM)
Ensure that the remedy remains effective.	<ul> <li>Monitoring program</li> <li>effectiveness and</li> <li>optimization</li> <li>Effectiveness monitoring</li> <li>Compliance monitoring</li> </ul>	Operation and maintenance (O&M) or five-year review	Long-term monitoring (LTM)
Ensure that site cleanup goals and monitoring requirements have been met.	No new data collected; uses data from long-term monitoring or response-complete phases.	Deletion	Site closure

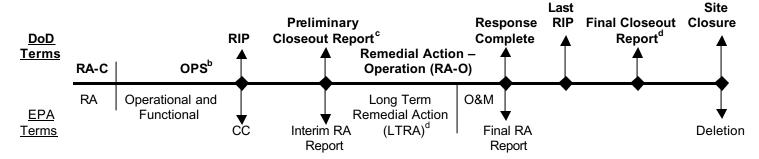
# On-Site Soil Treatment and Off-Site Disposal



# Containment Remedy



# **Groundwater and Surface Water Restoration**



<sup>&</sup>lt;sup>a</sup> If level greater than that of unrestricted use.

<sup>&</sup>lt;sup>b</sup> BRAC

<sup>&</sup>lt;sup>c</sup> If final RA at NPL installation.

<sup>&</sup>lt;sup>d</sup> 10 years, if fund-financed.

From the identification of data uses, the workgroup identified six unique data uses: process analysis, process control, confirmation sampling, monitoring program effectiveness and optimization, compliance determination, and effectiveness monitoring. These data uses are the major categories for the construction, post-construction, and post-ROD phases in the matrix. They are explained in further detail below.

- Construction: Process Analysis is categorized as a construction data use and involves testing to determine whether the remedy is operating properly and as designed, and falls under the operational and functional phase. Data generated here may eventually lead to the commissioning decision of remedy in place (RIP). Both screening and definitive data are acceptable for the process analysis data use. Definitive data have the highest possible level of data quality and should be used for the final OPS (operating properly and successfully, DoD) determination, as well as the RIP decision. Screening data can be used for intermediate decisions.
- Construction: Process Control is a construction data use that takes place during the RA-O/O&M and operational and functional phases. During the operational and functional phase, sophisticated process control is used to prove that the selected technology can operate properly to reach cleanup levels and to optimize the remedy. In the RA-O/O&M phase, process control is used to monitor influent, effluent, and secondary waste streams; optimize the remedial system; and troubleshoot and monitor natural attenuation. Process control specifications apply to both constructed and in-situ remedies. It does not demand the highest level of data quality and therefore is not appropriate for compliance testing. During process control, parameters may be measured in the field, but not necessarily at a fixed analytical laboratory. Both screening and definitive data can be used for process control.
- Construction and Post-construction: Confirmation Sampling is both a construction and post-construction data use that needs definitive data. The data are used to substantiate a response-complete decision (cleanup goal achieved) and may be used to confirm the results of process analysis. The highest level of data quality is demanded. For example, confirmation sampling should be undertaken when excavation is nearing completion to determine that cleanup levels have been reached. It also should be used to confirm that treatment goals have been achieved.
- Post-construction: Monitoring Program Effectiveness/Optimization uses both screening and definitive data and is used in the RA-O/O&M (including monitored natural attenuation) and long-term monitoring phases. The data generated are used to examine the sampling frequency, content, and location of long-term monitoring programs. Data may be used to reduce the frequency of sampling or to refine the analyte list. They may also be used to track trends and model the change in contamination.
- Post-construction: Compliance Determination uses definitive data to confirm that specific regulatory criteria are met. The data are used to measure contaminant levels in effluent, secondary waste streams, disposed waste, backfill, and so forth during the RA-O/O&M phase. The data are also used for permit compliance and monitored natural attenuation. Data generated for compliance determination during the long-term monitoring phase can be used for waste disposal, permit compliance, and five-year reviews. The highest level of data quality is needed for this data use.

• Post-construction and Post-ROD: Effectiveness Monitoring – uses definitive data during the long-term monitoring phase to examine whether a no-action decision remains appropriate and to model and evaluate trends in contamination levels associated with both action and no-action decisions. The data are used to evaluate whether the remedy is operating properly and efficiently and to determine if there is any benefit to changing operational parameters. The highest level of data quality is needed for this data use.

# 3.0 THE QA MATRIX: MINIMUM ACTIVITIES FOR QA/QC UNDER CERCLA

The QA matrix in this section lays out the minimum activities to be used on CERCLA projects. This section identifies the QA/QC activities appropriate to the CERCLA phase, data use, project stage, and type of data (screening or definitive) being generated. For a complete understanding of the QA/QC activities specified, refer to Section 2 of this compendium. The minimum specifications presented in the QA matrix should be used in conjunction with the development of a project-specific QAPP and project quality objectives.

# 3.1 Reading the Matrix

The matrix is organized first according to investigation and construction/post-construction/ post-ROD phases. The first set of tables is for the investigation phases, the second set is for post-investigation (construction, post-construction, and post-ROD) phases. CERCLA phases (SI, RI, construction, etc.) and appropriate data uses are listed across the top of the matrix (the columns of the matrix). Those CERCLA phase-data use combinations are differentiated by data type, that is, as screening or definitive. Each table is divided into project stages (planning, sampling, usability, etc.). Each project stage has a list of specific QA/QC activities, which make up the rows of the matrix. Therefore each cell in the matrix represents a CERCLA phase (and data use) and QA/QC activity. For each CERCLA phase-data use combination, QA/QC activities that should be performed in order to meet minimum data quality guidelines are marked with a check ( ✓ ). Those QA/QC activities that are not minimum specifications for a specific CERCLA phase-data use combination are identified by a dash (–).

### 3.2 Key Definitions

During the development of the QA matrix, the workgroup created or refined definitions of terms used in this compendium. Matrix users should become familiar with the glossary in Appendix B to ensure consistent understanding and application by matrix users. Definitions for specific QC samples and other terminology used throughout the document can be found in the glossary and occasionally in the text.

# 3.3 Applying the Matrix

The activities presented in the matrix are minimum QA/QC activities for the collection and analysis of data at CERCLA sites. The purpose of a minimum set of activities is to streamline the planning and QAPP-writing process. With the baseline specifications established by the QA matrix, a project team can begin establishing project-specific quality objectives and identifying the specific acceptance criteria that relate to the PQOs.

Data quality is a project-specific variable that can be defined using the systematic planning process for a specific project. A project team may determine that, based on project-specific needs, other QA/QC activities should be added. The QA matrix supplements the UFP-QAPP Manual and is meant to complement the specifications of that document. Beyond the actual QA/QC activities in the matrix, additional descriptive information appropriate to the project-specific quality objectives, such as sampling frequency, sample location, and acceptance criteria, should be developed.

During the pre-QAPP coordination stage of the planning process (i.e., planning or scoping session), stakeholders should determine which CERCLA phases and data uses are relevant to the site and what type of data will be collected. Then they should refer to the matrix for the list of minimum QA/QC activities appropriate for those CERCLA phases and data uses. At that point, other QA/QC activities may be added, as appropriate, and the details of how to implement all the QA/QC activities should be defined (i.e., what the specific procedures and criteria will be for each activity).

### 3.4 QA Matrix

In the QA matrix that follows, the first set of tables is for the investigation phase and includes the following CERCLA phases:

- Preliminary assessment
- Site inspection
- Remedial investigation
- Feasibility study
- Treatability study
- Non-time-critical removals

Site investigations, non-time-critical removals, remedial investigations, feasibility studies, and treatability studies may use both screening and definitive data; however, preliminary assessments should use only screening data.

The second set of tables is for post-investigation phases, that is, the construction, post-construction, and post-ROD phases. The construction phase involves two different data uses: process analysis and process control. The following data uses are possible during the post-construction phase:

- Confirmation sampling
- Compliance determination
- Monitoring program effectiveness/optimization
- Effectiveness monitoring

Both screening data and definitive data are allowed for construction (process analysis and process control) and monitoring program effectiveness/optimization during post-construction. Only definitive data is acceptable for confirmation sampling, compliance determination, and effectiveness monitoring during post-construction activities.

Table 4. QA Matrix: Investigation Phases

Data Use:	/4	i rejugi	inata ite (	Assessing the second of the se	inglight Singlight	Jestica di Licentali	iden (	and day	iggi iggi	inguida de la companya de la company	i Con	Saring Cont Cont VE	A ASSAULT	igat, ij
QA/QC Activity		SC	CRE	ENII	NG				D]	EFIN	ITI	VE		
PLANNING P1. Requirement for a Systematic Planning Process (e.g., establishment of Project Quality Objectives [PQOs], Measurement Quality Objectives [MQOs])	*	~	~	~	~	•	~	~	~	~	~	~	~	~
P2. Requirement for a Pre-QAPP Coordination with all Stakeholders (e.g., planning or, scoping session)		•	v	v	v	v	*	~	~	~	~	~	~	~
P3. Requirement for a Sampling Design Rationale (including both rationale for sampling locations and techniques)	1	>	*	>	>	•	>	>	>	>	*	>	>	•
P4. Requirement for a Quality Assurance Project Plan (QAPP) **	-	v	•	v	v	v	*	`		,	~	7	7	•
P5. Requirement for internal QAPP review and approval procedures		~	~	~	~	~	>	>	~	~	>	~	>	~
P6. Requirement for QAPP modifications and/or change- control procedures oo		•	•	v	v	~	•	•	•	-	•		•	•
P7. Documented Schedule and Budget		~	~	~	~	~	~	~	~	~	~	~	~	~
P8. Documented Project Personnel Training, Education, and Experience Criteria and Standard Operating Procedures (SOPs) for verifying qualifications (Includes identification of all project-specific appropriate Quality Assurance [QA]		v	•	v	v	v	•	•	V			`		,
Personnel, including QA Officer)														

<sup>✓ =</sup> Activity is required; -- = Activity is not required

**Table 4. QA Matrix: Investigation Phases** 

Data Use:	/	religi	Juary Site 19	Assessing Resting	Spent Signification of the control o	Jesting Steam	Louis States	and City	discoling to the state of the s	digital of	i Conti	A Control	iden igeneralises	ided its in the state of the st
QA/QC Activity		SC	CRE	ENI	NG				DI	EFIN	ITI	VE		
FIELD SAMPLING														
S1. Requirement for inspection and acceptance of supplies		~	~	~	~	~	~	~	~	~	~	~	~	~
S2. Criteria for field sampling supplies, preservation, and		v	v	~	~	v	~	v	~	v	v	v	v	v
sample container quality control (including verification														
SOPs)														
S3. Description of equipment/instrumentation and personnel qualifications		>	`	>	~	>	~	>	>	>	*	`	>	>
S4. Criteria for acceptable field sampling equipment		v	•	~	~	v	~	•	v	•	~	v	v	>
performance														
S5. Requirement for maintenance and verification of		<b>\</b>	~	<b>&gt;</b>	~	~	~	>	`	>	<b>&gt;</b>	>	>	~
ongoing acceptable field sampling equipment performance														
(including SOPs, e.g., verification of testing, inspection, calibration)														
S6. Criteria for cleaning and decontamination of field		~	v	~	v	v	v	~	~	~	v	v	~	v
sampling equipment (including SOPs)														
S7. Requirement for project-specific field sampling		~	V	~	~	¥	~	~	~	>	V	~	~	¥
performance criteria														
S8. Requirement for documentation and record keeping (e.g., Field logbooks)		v	•	v	V	•	v	v	¥	¥	V	~	¥	~
S9. Procedures (e.g., SOPs, workplan) for field sampling		<b>&gt;</b>	~	~	~	~	~	~	~	~	~	~	~	~
management (Documentation to answer "Is the sample														
traceable?", e.g., sample location, transport, storage, and														
shipping procedures)														

<sup>✓ =</sup> Activity is required; -- = Activity is not required

**Table 4. QA Matrix: Investigation Phases** 

								dil dat	d Hales				iden	jiga 1
Data Use: QA/QC Activity	/	religi SO	inary Site (	Asses As Asses As Asses Asses As As Asses As As Asses As As Asses As As As As As As As As As As As As As	Aight	Testal S	iden i	A SHE TO	DI DI	ingil stight of this of EFIN	NITI	Adding Control	A ASSAME	igal in the state of the state
FIELD SAMPLING (CONT'D)														
S10. Procedures (e.g., SOPs, workplan) for field sample collection (Documentation to answer "Was the sample collected properly?", e.g., sample collection methods)		7	~		~	-	V		•	-	~	•	>	-
S11. Documentation of data management, handling, and tracking controls		>	>	~	>	~	>	>	~	~	~	~	>	>
S12. Requirement for Collocated Field duplicate samples (including acceptance criteria)							•		v	v	v	v		v
S13. Requirement for Field blanks (for dedicated and non-dedicated equipment)							>	>	*	*	*	<b>&gt;</b>		>
S14. Requirement for Field equipment or rinse blanks (for non-dedicated equipment)							V	v	v	v	v	v		v
S15. Requirement for Cooler Temperature Indicator (**Perform as necessary**)							>	>	<b>&gt;</b>	>	<b>&gt;</b>	<b>&gt;</b>		>
S16. Requirement for Matrix spike (MS) (inorganics only) (including acceptance criteria)							~	•	v	•	v	v		7
S17. Requirement for Internal Pre-startup readiness review		>	~	~	~	>	~	~	>	~	>	~	>	~
S18. Requirement for Internal field sampling audits and/or oversight		~	~	~	v	v	~	*	v	•	v	v	¥	•
S19. Requirement for External field sampling audits and/or oversight							>	~	~	~	~	<b>y</b>		~
S20. Requirement for Positive Control Sample, if required by measurement criteria		•	•	•	•	•	•	•	•	•	V	V	•	•

<sup>✓ =</sup> Activity is required; -- = Activity is not required

Table 4. QA Matrix: Investigation Phases

Data Use:		religi	inary inary	Asses in	Sheht Sighth	sestiles restal	Louis Contraction of the Contrac	and day	Alige A	digital of	i Continue	A Control	iden Signatura	igi jugi garagara garagara	Juditality of the control of the con	or of the state of	7/
QA/QC Activity		S(	ZREI	ENI	SZ " NG	<del>// \</del>		<i>7</i> / `	<u>7 Y</u> Di	Z N	VITI	VE.	· ·	<del>/ \</del>			
ON-SITE FIELD MEASUREMENTS		50	J1 <b>(1</b> )		10		_		1/1	31.11	1111	V 112					
F1. Requirement for inspection and acceptance of supplies	T	~	~	~		~	~	~	~	~	~	~	~	~			
F2. Criteria for field supplies, calibration standards, and		~	v			v	v	J	v	v	,	,					
sample container quality control		ľ					Ť						·				
F3. Descriptions of equipment/instrumentation and personnel qualifications		>	~	>		>	~	>	~	>	~	~	~	~			
F4. Criteria for acceptable field measurement/analysis equipment/instrument performance		•	V	•	v	•	V	•	•	•	v	•	v				
F5. Requirement for maintenance/verification of field measurement/analysis equipment performance		~	~	~	~	~	~	~	~	~	~	~	~	~			
F6. Criteria for cleaning and decontamination of field measurement/analysis equipment		~	•	~		~	~	~	v	v	•	v	v				
F7. Requirement for project-specific measurement/analysis performance criteria		~	~	~		~	~	~	~	~	~	~	~	~			
F8. Documentation of measurement/analysis quality system		v	v	v		~	V	~	v	v	~	v	V	~			
F9. Requirement for documentation and record keeping (e.g., analyst logs, field logs)		~	~	~	~	~	~	~	~	~	~	~	~	~			
F10. Procedures (e.g., SOPs, workplan) related to sample management (Documentation to answer "Is the measurement traceable?")		V	v	V		•	v	•		v	•	~	v				
F11. Procedures (e.g., SOPs, workplan) related to sample measurement/analysis (including preparation and cleanup)		~	>	~	>	>	~	>	~	~	~	~	~	~			

<sup>✓ =</sup> Activity is required; -- = Activity is not required

**Table 4. QA Matrix: Investigation Phases** 

	 и ч.												_		
Data Use:	 z reitig	inati ike in	Asses (	Spent	Sedier of Treatal	iden (	aning the city	died of the state	Line of the control o	Continue of the continue of th	String Cont	ideal designations	iger in the state of the state	patitus di	7//
QA/QC Activity	SC	CRE	ENI	NG				DI	EFIN	ITI	VE				
ON-SITE FIELD MEASUREMENTS (CONT'D)															
F12. Description of data deliverables/data package content, generation, and data review procedures	 •	~	7		V	V	~	•	~	~	•	v	~		
F13. Documentation of data management, handling, and tracking controls	 ~	~	~		~	>	~	~	~	~	~	~	~		
F14. Requirement for Laboratory Duplicate samples to measure intralaboratory precision	 					¥	v	v	v	v	v	v	~		
F15. Requirement for Matrix Spike (MS) (inorganics only)	 					>	~	~	>	~	~		~		
F16. Comparability criteria for confirmatory analyses (compare screening and definitive data)	 ~	v	•		•										
F17. Requirement for Confirmatory Analyses	 ~	~	~		~										
F18. Requirement for Proficiency Testing samples - Batch- Specific	 					•	v	v	v	•	•		~		
F19. Requirement for pre-startup measurement/ analysis readiness review	 ~	~	7		~	>	~	~	~	~	~	>	~		
F20. Requirement for internal measurement/analysis audits and/or oversight	 •	~	•		v	v	v	v	V	v	~	v	~		
F21. Requirement for external measurement/analysis audits and/or oversight	 					>	>	~	>	~	~	>	~		
F22. Requirement for Positive Control Sample, if required by measurement criteria	 •	•	V	•	•	¥	•	•	•	•	•	V	~		

<sup>✓ =</sup> Activity is required; -- = Activity is not required

**Table 4. QA Matrix: Investigation Phases** 

Data Use:	/	is a significant of the signific	ijuata Sile (	Asses Asses	Ment Signification	Literal States	iden i	aring City	dises in	ation of the control	il Con	Saring Cont.	Sessing Sessing	ited to
QA/QC Activity		SC	CRE	ENII	NG				D	EFIN	ITI	VE		
OFF-SITE/FIXED LAB MEASUREMENTS														
L1. Requirement for inspection and acceptance of supplies		~	~	~		~	~	~	~	~	~	~	~	~
L2. Criteria for supplies, calibration standards, and sample container quality control (including verification SOPs)		•	•	•		,	v	•	•	v	v	v	•	v
L3. Descriptions of equipment/instrumentation and personnel requirements		~	~	~		~	>	~	~	~	>	~	~	~
L4. Criteria for acceptable laboratory equipment/ instrument performance		•	v	•		,	•	~		٠	•	٠	•	٠
L5. Requirement for maintenance and verification of ongoing acceptable laboratory equipment/instrument performance (including SOPs)		>	>	>		>	>	>	>	~	>	>	>	~
L6. Criteria for cleaning and decontamination of equipment and instruments (including SOPs)		v	V	v		7	V	7	V	V	٧	V	V	v
L7. Requirement for project-specific measurement/ analysis performance criteria		>	>	>		>	>	>	>	~	>	>	~	~
L8. Documentation of a laboratory quality system (e.g., Laboratory QA Manual)		v	•	•		1	~	•	V	v	•	V	•	v
L9. Requirement for documentation and record keeping (e.g., analyst logs)		~	~	7		~	>	~	~	~	>	~	~	~
L10. Procedures (e.g., SOPs, workplan) related to laboratory sample management (Documentation to answer "Is measurement traceable?")		•	•	•		,	`	,	~	~	•	1	•	`

<sup>✓ =</sup> Activity is required; -- = Activity is not required

**Table 4. QA Matrix: Investigation Phases** 

Data Use:	 arein.	inary Site 19	Asses (	shell idili	lesies (	ing Stiller	add day	dises of the state	ingra ingra	is control of the con	Saring Cont	iden significa	ight in the state of the state	gulidedited length
QA/QC Activity	SC	CRE	ENI	NG			7	DI	EFIN	VITI	VE			
OFF-SITE/FIXED LAB MEASUREMENTS (CONT'D)														
L11. Procedures (e.g., SOPs, workplan) related to sample analysis, including preparation and cleanup (Documentation to answer "Was the measurement in control?")	 ~	~	~		~	~	~	*	~	~	~	~	~	
L12. Description of data deliverables/data package content, generation, and data review procedures	 ~	v	v		~	v	V	v	v	¥	v	v	,	
L13. Documentation of data management, handling, and tracking controls	 ~	>	~		>	~	~	~	~	~	~	~	•	
L14. Requirement for Laboratory Duplicate samples (including acceptance criteria)	 					V	,	v	v	7	V	v	~	
L15. Requirement for Matrix Spike (MS) (inorganics only) (including acceptance criteria)	 					~	~	*	*	~	*		~	
L16. Comparability criteria for confirmatory analyses (Includes comparisons between screening and definitive data and/or two definitive methods – reflected through separate columns of the matrix)	 ~	,	~		,									
L17. Requirement for Confirmatory Analyses	 ~	~	~		~									
L18. Requirement for Proficiency Testing samples – Prequalification (including acceptance criteria)	 											V		
L19. Requirement for Proficiency Testing samples – Batch-specific (including acceptance criteria)	 					~	~	*	*	~	~		~	
L20. Requirement for Pre-startup laboratory audits/ readiness reviews	 ~	•	•		1									

<sup>✓ =</sup> Activity is required; -- = Activity is not required

**Table 4. QA Matrix: Investigation Phases** 

Data Use:	/	iyajigi G	Inary Site 19	Assessing the second of the se	Spent Signature	Legist of	iden (	and City	died Sign	ingral district	i Conti	A Cont	de Sirie	ided the sent of
QA/QC Activity		SC	CRE	ENII	NG				DI	EFIN	ITI	VE		
OFF-SITE/FIXED LAB MEASUREMENTS (CONT'D)														
L21. Requirement for Internal laboratory audits and/or oversight		~	>	*		>	<b>&gt;</b>	>	>	>	>	>	>	>
L22. Requirement for External laboratory audits and/or oversight							~	•	•	~	•			•
L23. Requirement for Positive Control Sample, if required by measurement criteria		~	~	>		~	>	>	~	~	~	~	>	~
DATA REVIEW														
D1. Laboratory internal data review SOPs		~	~	~		~	~	~	~	~	~	~	~	~
D2. Laboratory data deliverable requirements (specifications for hard copy and/or electronic data deliverables) – Tabular sample results with QC results														
D3. Laboratory data deliverable requirements (specifications for hard copy and/or electronic data deliverables) – Tabular sample results, QC results, and raw data		>	~	>		~	>	>	~	>	>	~	~	~
D4. Requirement for internal laboratory verification of meeting data deliverable requirements and project-specific MQO requirements		•	v	v		v	•	v	v	7	v	v	•	v
D5. Requirement for verification (completeness review) of sampling and analytical data, and other data deliverables.	~	>	<b>&gt;</b>	7	>	<b>&gt;</b>	<b>&gt;</b>	>	<b>&gt;</b>	•	>	>	•	<b>&gt;</b>
D6. Requirement for review of findings from verification and preparation of report	~	¥	V	V	>	V	>	V	V	`	~	~	~	V

<sup>✓ =</sup> Activity is required; -- = Activity is not required

**Table 4. QA Matrix: Investigation Phases** 

Data Use:	/	religi	inary	Assessing Restrict	Street Street	Legion Steel	iden Cont	and day	discolification of the state of	Sure of Strict o	Sept of	A designation of the second of	idate di distriction de la constantina del constantina de la constantina del constantina de la constantina del constantina del constantina del constantina del constantina del	igen juli	Jalenti Selections Selections	Letter's Land	
QA/QC Activity			CRE	ENI	NG				DI	EFIN	ITI	VE					
DATA REVIEW (CONT'D)																	
D7. Requirement for validation (assessment of sampling and analytical data against technical requirements)	•	~	•	•	•	~	~	~	~	•	•	~	•	~			
D8. Criteria for validation	V	V	v	v	~	v	V	v	V	V	V	V	V	v			
D9. Requirement for documentation of results of validation (e.g., exceedances and exceptions)	Y	~	~	>	~	>	>	>	~	~	~	~	~	~			
D10. Requirement for (regulatory) review of data assessment report							~	v	v	v	v	v	v	•			
D11. Requirement to reconvene project team (see P2) to perform usability assessment							>	~	~	~	~	~	~	~			
D12. Requirement for usability assessment and documentation of results by project team	v	•	~	•	v	~	•	•	v	v	v	v	v	•			
D13. Requirement for preparation and review of final usability report							>	~	~	~	~	~	~	~			

<sup>✓ =</sup> Activity is required; -- = Activity is not required

This page intentionally left blank.

Table 5. QA Matrix: Post-ROD Phases

Data Use:	SCI	roces of Reen	Aratica Araces A	S S S S S S S S S S S S S S S S S S S	on the property of the propert	or contract of the contract of	MITTING TO STATE OF THE STATE O	VE VE	Agirian Control	ide trought beginning	Hidright
QA/QC Activity	SCF	REEN	ING		D	EFIN	ITI	VE			
PLANNING										4	
P1. Requirement for a Systematic Planning Process (e.g., establishment of Project Quality Objectives [PQOs], Measurement Quality Objectives [MQOs])	•	•	•	~	•	•	•	•	•		
P2. Requirement for a Pre-QAPP Coordination with all Stakeholders (e.g., planning meeting, scoping meeting)	v		~	V	~	~		V	v		
P3. Requirement for a Sampling Design Rationale (including both rationale for sampling locations and techniques)	<b>&gt;</b>		>	~	>	>	>	~	~		
P4. Requirement for a Quality Assurance Project Plan (QAPP) **	,	v	v	~	v	V	~	٠	~	** Can be found in other treatability plan). It do document.	
P5. Requirement for internal/external QAPP review and approval procedures	~		~	~	~	~	~	~	~	Process Control. Requand approval procedure	
P6. Requirement for QAPP modifications and/or change-control procedures <sup>99</sup>	•		•	~	•	•	•	•	•	<sup>60</sup> Applies to stand-alon larger documents.	ne QA
P7. Documented Schedule and Budget	~		~	~	~	~	~	~	~		
P8. Documented Project Personnel Training, Education, and Experience Criteria and Standard Operating Procedures (SOPs) for verifying qualifications (Includes identification of all project-specific appropriate Quality Assurance [QA] Personnel, including QA Officer)	V	v	•	,	•	v	•	-	~		

<sup>✓ =</sup> Activity is required; -- = Activity is not required

Table 5. QA Matrix: Post-ROD Phases

Data Use:	4	roces	ride State	Logif (	District Dis	e FIN	Little Control of the	THE	Contraction (Contraction)
QA/QC Activity	SCI	KEEN	IING	<u> </u>	D	EFIN	NITI	VE	
FIELD SAMPLING S1. Requirement for inspection and acceptance of supplies	-					·	·	-	<b>-</b>
S2. Criteria for field sampling supplies, preservation, and sample container quality control (including verification SOPs)	V		•	~				~	•
S3. Description of equipment/instrumentation and personnel qualifications	~		~	~	~	~	~	~	~
S4. Criteria for acceptable field sampling equipment performance	v		v	~	v	v	v	v	v
S5. Requirement for maintenance and verification of ongoing acceptable field sampling equipment performance (including SOPs, e.g. verification of testing, inspection, calibration)			~	~	~	~	~	~	~
S6. Criteria for cleaning and decontamination of field sampling equipment (including SOPs)	•		v	1	v	•	v	v	•
S7. Requirement for project-specific field sampling performance criteria	~		~	~	~	~		~	~
S8. Requirement for documentation and record keeping (e.g., Field logbooks)	~	•	•	-	•	~	v	~	v
S9. Procedures (e.g., SOPs, workplan) for field sampling management (Documentation to answer "Is the sample traceable?", e.g., sample location, transport, storage, and shipping procedures)			>	~	~	>	>	>	>
S10. Procedures (e.g., SOPs, workplan) for field sample collection (Documentation to answer "Was the sample collected properly?", e.g., sample collection methods)	•	7	`	V	7	7	`	~	~

<sup>✓ =</sup> Activity is required; -- = Activity is not required

Table 5. QA Matrix: Post-ROD Phases

Data Use:	8	race <sup>2</sup>	NING			original s	race v	zugi	Control Control
QA/QC Activity	SCI	REE	NING	L	D	EFIN	IIII	VE	
FIELD SAMPLING (CONT'D) S11. Documentation of data management, handling, and tracking controls			~	~	~	~		~	~
S12. Requirement for Collocated Field duplicate samples (including acceptance criteria)				Ž	•	~	v	v	•
S13. Requirement for Field blanks (for dedicated and non-dedicated equipment)				~	>	>	N	>	~
S14. Requirement for Field equipment or rinse blanks (for non-dedicated equipment)				ľ	v	~	N	v	-
S15. Requirement for Cooler Temperature Indicator (**Perform as necessary**)				~	>	<b>&gt;</b>	N	>	~
S16. Requirement for Matrix spike (MS) (inorganics only) (including acceptance criteria)				-	>	,	N	v	7
S17. Requirement for Pre-startup readiness review	~	~	~	~	~	~	~	~	~
S18. Requirement for Internal field sampling audits and/or oversight	v	v	v	V	v	v	v	v	~
S19. Requirement for External field sampling audits and/or oversight				~	~	~		~	~
S20. Requirement for Positive Control Sample, if required by measurement criteria	v	•	~	~	•	~	V	v	v
ON-SITE FIELD MEASUREMENTS F1. Requirement for inspection and acceptance of supplies	~		~	~	~	~	~	~	~

<sup>✓ =</sup> Activity is required; -- = Activity is not required

Table 5. QA Matrix: Post-ROD Phases

Data Use:	/9	ruces v	And	Solition of the second of the	of the state of th	out of the state o	Trice;	VE	Contraction (Contraction)
QA/QC Activity	SCI	REEN	ING	L	D	EFIN	ITI	VE	_
ON-SITE FIELD MEASUREMENTS (CONT'D) F2. Criteria for field supplies, calibration standards, and sample container quality control				7					<b>.</b>
F3. Descriptions of equipment/instrumentation and personnel qualifications	~		~	~	>	~	~	~	~
F4. Criteria for acceptable field measurement/ analysis equipment/instrument performance	v	,	7	~	7	V	,	v	v
F5. Requirement for maintenance/verification of field measurement/ analysis equipment performance	~	>	~	~	>	>	>	~	~
F6. Criteria for cleaning and decontamination of field measurement/analysis equipment	٧		*	~	•	*	•	~	•
F7. Requirement for project-specific measurement/analysis performance criteria	~		>	~	~	~	~	~	~
F8. Documentation of measurement/analysis quality system	v	v	v	V	v	•	~	v	~
F9. Requirement for documentation and record keeping (e.g., analyst logs, field logs)	~	~	>	~	~	~	~	~	~
F10. Procedures (e.g., SOPs, workplans) related to sample management (Documentation to answer "Is the measurement traceable?")			v	~	•	V	•	v	~
F11. Procedures (e.g., SOPs, workplans) related to sample measurement/analysis (including preparation and cleanup)	~	~	~	~	~	~	~	~	~

<sup>✓ =</sup> Activity is required; -- = Activity is not required

Table 5. QA Matrix: Post-ROD Phases

Data Use:		rates o	Traces of the control	Colting	oditi	deli de de la constante de la		VE	Control Control
QA/QC Activity	SCI	REEN	IING		D	EFII	<u>V                                     </u>	VE	·/ \
ON-SITE FIELD MEASUREMENTS (CONT'D)									
F12. Description of data deliverables/data package content, generation, and data review procedures			~	~	~	~		~	~
F13. Documentation of data management, handling, and tracking controls			,	~	v	v		•	•
F14. Requirement for Laboratory duplicate samples to measure intralaboratory precision	~			~	~	~	~	~	~
F15. Requirement for Matrix spike (MS) (inorganics only)				~	~	v		~	v
F16. Comparability criteria for confirmatory analyses (compare screening and definitive data)	~		~						
F17. Requirement for Confirmatory Analyses	v		~						
F18. Requirement for Proficiency Testing samples - Batch-Specific				~	~	~		~	~
F19. Requirement for pre-startup measurement/analysis readiness review	•		•	-	v	v	•	•	•
F20. Requirement for internal measurement/analysis audits and/or oversight	*		~	~	>	~	~	>	~
F21. Requirement for external measurement/analysis audits and/or oversight				~	v	•		V	•
F22. Requirement for Positive Control Sample, if required by measurement criteria	~	~	~	~	>	~	~	>	>

<sup>✓ =</sup> Activity is required; -- = Activity is not required

Table 5. QA Matrix: Post-ROD Phases

Data Use:	/٩	kores v	Andreas A	Solition Contribution	on the state of th	and a supply	Sandi Sandi Surgan	National States	Control Control
QA/QC Activity	SCI	REEN	ING	L	Di	EFIN	ITI	VE	
OFF-SITE/FIXED LAB MEASUREMENTS  L1. Requirement for inspection and acceptance of supplies	·				<b>-</b>	<b>~</b>	-	·	~
L2. Criteria for supplies, calibration standards, and sample container quality control (including verification SOPs)	·		•	*		v			ľ
L3. Descriptions of equipment/ instrumentation and personnel requirements	V		>	>	~	~	~	~	~
L4. Criteria for acceptable laboratory equipment/ instrument performance	v		v	~	~	V	~	V	•
L5. Requirement for maintenance and verification of ongoing acceptable laboratory equipment/instrument performance (including SOPs)	7		>	>	~	~	>	~	>
L6. Criteria for cleaning and decontamination of equipment and instruments (including SOPs)	V		v	¥	V	v	٧	V	v
L7. Requirement for project-specific measurement/analysis performance criteria	<b>&gt;</b>		*	<b>&gt;</b>	>	~	<b>&gt;</b>	>	<b>&gt;</b>
L8. Documentation of a laboratory quality system (e.g., Laboratory QA Manual)	v		v	V	~	v	v	v	•
L9. Requirement for documentation and record keeping (e.g., analyst logs)	>		<b>y</b>	>	~	~	<b>&gt;</b>	~	<b>&gt;</b>
L10. Procedures (e.g., SOPs, workplan) related to laboratory sample management (Documentation to answer "Is the measurement traceable?")	V		v	•	v		-	V	•

<sup>✓ =</sup> Activity is required; -- = Activity is not required

Table 5. QA Matrix: Post-ROD Phases

Data Use	:: / 5	Jugar S	Trans.	Continuity (	of the state of th	sudi s	NITI	Trees Trees	Control Control
QA/QC Activity	SCI	REEN	ING	L	D	EFII	NITI	VE	
OFF-SITE/FIXED LAB MEASUREMENTS (CONT'D) L11. Procedures (e.g., SOPs, workplan) related to sample analysis, including preparation and cleanup (Documentation to answer "Was the measurement in control?")	~		~	~	~	~	~	~	~
L12. Description of data deliverables/data package content, generation, and data review procedures	~		~	V	V	•	v	v	•
L13. Documentation of data management, handling, and tracking controls	~		<b>&gt;</b>	~	>	<b>~</b>	~	~	~
L14. Requirement for Laboratory duplicate samples (including acceptance criteria)	•			1	,	•	v	,	
L15. Requirement for Matrix spike (MS) (inorganics only) (including acceptance criteria)				~	>	~		~	~
L16. Comparability criteria for confirmatory analyses (Includes comparisons between screening and definitive data and/or two definitiv methods – reflected through separate columns of the matrix)	e		•						
L17. Requirement for Confirmatory Analyses	~		~						
L18. Requirement for Proficiency Testing samples - Pre-qualification (including acceptance criteria)									
L19. Requirement for Proficiency Testing samples – Batch-specific (including acceptance criteria)				~	>	~	~	~	~

<sup>✓ =</sup> Activity is required; -- = Activity is not required

Table 5. QA Matrix: Post-ROD Phases

Data Use:		Traces of	rides (	Control	alify of the state	or of the state of	Little Control of the	Triges Triges	Control Control
QA/QC Activity	SCI	REEN	ING		D	EFIN	ITI	VE	
OFF-SITE/FIXED LAB MEASUREMENTS (CONT'D)									
L20. Requirement for Pre-startup laboratory audits/readiness reviews	v		~						
L21. Requirement for Internal laboratory audits and/or oversight	~		~	~	~	~	~	~	~
L22. Requirement for External laboratory audits and/or oversight				V	>	>		>	>
L23. Requirement for Positive Control Sample, if required by measurement criteria	>		~	<b>&gt;</b>	>	~	~	>	~
DATA REVIEW									
D1. Laboratory internal data review SOPs			v	V	v	7	~	7	~
D2. Laboratory data deliverable requirements (specifications for hard copy and/or electronic data deliverables) – Tabular sample results with QC results							>		
D3. Laboratory data deliverable requirements (specifications for hard copy and/or electronic data deliverables) – Tabular sample results, QC results, and raw data				~		•			*
D4. Requirement for internal laboratory verification of meeting data deliverable requirements and project-specific MQO requirements	7		~	>	~	~	~	~	~
D5. Requirement for verification (completeness review) of sampling and analytical data, and other data deliverables	•	>	•	*	,	•	•	,	•
D6. Requirement for review of findings from verification and preparation of report	<b>&gt;</b>	>	~	>	~	~	~	~	~

<sup>✓ =</sup> Activity is required; -- = Activity is not required

Table 5. QA Matrix: Post-ROD Phases

			Analysis A	Contro	July 11	object of the state of the stat	NITTI	Analy as	Control of the contro
QA/QC Activity	SCF	SEEN	ing	io, C	DI OW C	efin	VITI	<u>نځ</u> VE	Jor &
DATA REVIEW (CONT'D)									
D7. Requirement for validation (assessment of sampling and analytical data against technical requirements)	-	•	-	V	v	•		v	
D8. Criteria for validation	~	~	>	>	~	>	~	~	~
D9. Requirement for documentation of results of validation (e.g., exceedances and exceptions)	V	v	•	V	v	v	v	v	•
D10. Requirement for (regulatory) review of data assessment report				>	~	~		~	~
D11. Requirement to reconvene project team (see P2) to perform usability assessment				~	v	¥		v	•
D12. Requirement for usability assessment and documentation of results by project team	~	~	~	>	>	~	~	>	~
D13. Requirement for preparation and review of final usability report				>	v	٧		V	V

<sup>✓ =</sup> Activity is required; -- = Activity is not required

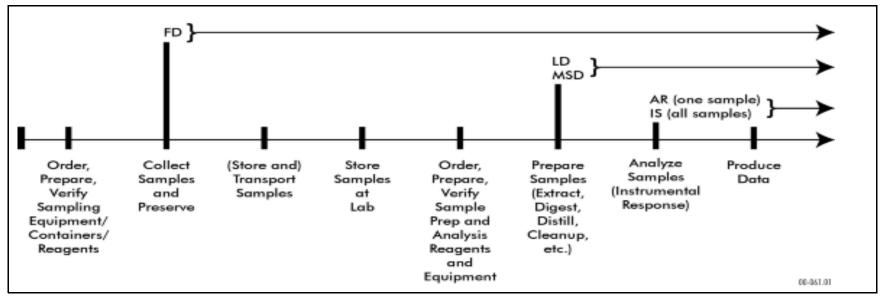
This page intentionally left blank.

# APPENDIX A QC SAMPLES AND DATA QUALITY INDICATORS

This page intentionally left blank.

TABLE A-1. QC SAMPLES THAT CONTRIBUTE TO DETERMINING PRECISION

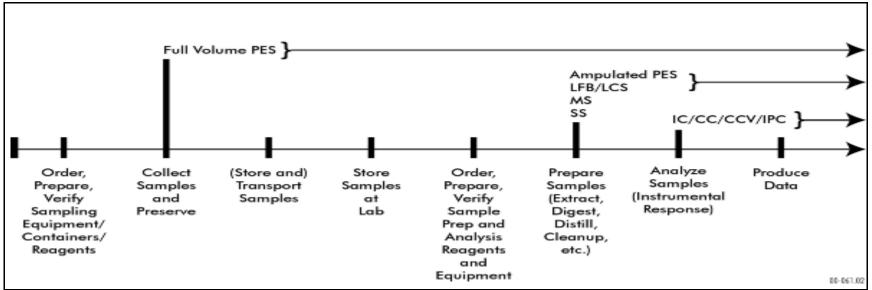
QC Measurement	Sampling Equipment	Sample Container	Preservation	Env. Media	Transport	Storage at Lab	Preparation Reagents	Preparation Equipment	Analysis Reagents	Analysis Equipment	Frequency	Additional Cost?
Field Duplicates (FD) - Co-located	х	х	Х	x	х	x	х	х	х	x	5-10%	Y
Field Duplicates (FD) - Subsample		х	х		х	X	х	х	х	X	5-10%	Y
Laboratory Duplicates (LD)							Х	х	х	X	5-10% (inorganics)	N
Matrix Spike Duplicates (MSD)							х	X	х	х	5-10% (organics)	Y
Analytical Replicates (AR)									х	x	Variable	N
Internal Standards (IS)									X	х	100% (GC/MS) Variable (others)	N



Note: Abbreviations are given in table.

TABLE A-2. QC SAMPLES THAT CONTRIBUTE TO DETERMINING ACCURACY

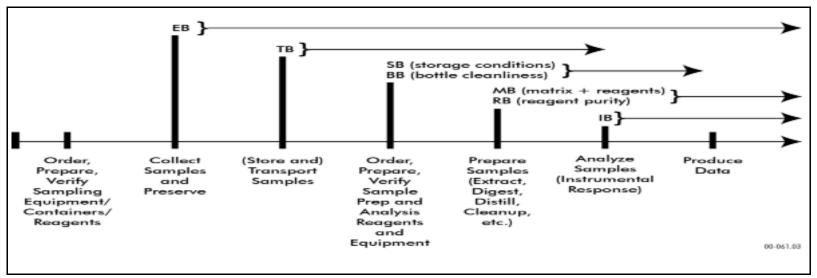
QC Measurement	Sampling Equipment	Sample Container	Preservation	Env. Media	Transport	Storage at Lab	Preparation Reagents	Preparation Equipment	Analysis Reagents	Analysis Equipment	Frequency	Additional Cost?
Site-Specific PT Sample		X	X	х	X	x	Х	Х	х	X	Variable	Y
Full-Volume PT Sample		X	x		X	X	X	х	Х	X	Variable	Y
Ampulated PT Sample							X	X	Х	X	Variable	Y
Matrix Spike (MS)				х			Х	Х	Х	X	5-10%	Y
Surrogate Spikes (SS)				х			х	х	Х	X	100% (organics)	N
Laboratory Control Sample (LCS)							X	x	Х	X	5%	N
Initial Calibration/Continuing Calibration/Continuing Calibration Verification/Instrument Performanc Check Sample (IC/CC/CCV/IPC									x	x	Vařiable	N



Note: PES equivalent to PT (proficiency testing) sample. Other abbreviations are defined in table.

TABLE A-3. QC SAMPLES THAT CONTRIBUTE TO DETERMINING ACCURACY/BIAS (CONTAMINATION SUBSET)

QC Measurement	Sampling Equipment	Sample Container	Preservation	Env. Media	Transport	Storage at Lab	Preparation Reagents	Preparation Equipment	Analysis Reagents	Analysis Equipment	Frequency	Additional Cost?
Equipment Blank (EB)	х	х	х		х	х	х	х	х	х	1 per day per type of sample equip.	Y
Volatile Trip Blank (TB)		X	х		X	х	Х	х	х	Х	1 per cooler of VOA	Y
Bottle Blank (BB)		X					X	Х	X	X	1 per lot of bottles	Y
Storage Blank (SB)						Х	X	Х	х	X	1 per SDG	Y
Method Blank/Reagent Blank (MB/RB)							Х	х	х	х	1 per batch (5%)	N
Instrument Blank (IB)									Х	X	As needed	N
Shipping Container Temperature Blank			Х.								1 per cooler	N



Note: SDB = sample delivery group. Other abbreviations are defined in table.

TABLE A-4. QC SAMPLES THAT CONTRIBUTE TO DETERMINING METHOD SENSITIVITY

QC Measurement	Preparation Reagents	Preparation Equipment	Analysis Reagents	Analysis Equipment	Frequency	Additional Cost?
Laboratory-Fortified Blank (LFB) at Quantitation Limit	х	х	x	X	1 per sample delivery group (SDG)	Y
Method Detection Limit (MDL) Study	х	х	x	х	Annual	N
Initial Calibration Low Standard at Quantitation Limit <sup>a</sup>			X	X	Whenever calibration is performed	N

<sup>&</sup>lt;sup>a</sup> Not run for ICP.

# APPENDIX B ACRONYMS AND DEFINITIONS

This page intentionally left blank.

#### **Acronyms**

ANSI/ASQ American National Standards Institute/American Society for Quality

AR Analytical replicates

BB Bottle blank

CCV Continuing calibration verification

CERCLA Comprehensive Environmental Response, Compensation, and Liability Act

DoD Department of Defense
DOE Department of Energy
DQI Data quality indicator
DQO Data quality objective
EB Equipment blank

EPA Environmental Protection Agency

FS Feasibility study

HRS Hazard Ranking System

IB Instrument blank IC Initial calibration

IDQTF Intergovernmental Data Quality Task Force

IS Internal standard

LCS Laboratory control sample
LD Laboratory duplicate
LFB Laboratory fortified blank

MB Method blank

MDL Method detection limit

MS Matrix spike

MSD Matrix spike duplicate NPL National priorities list NTC Non-time-critical

O&M Operation and maintenance PA Preliminary assessment PQO Project quality objective

PT Proficiency test
QA Quality assurance

QAPP Quality Assurance Project Plan

QC Quality control RB Reagent blank

RI Remedial investigation
ROD Record of Decision
SB Storage blank
SI Site investigation

SOPs Standard operating procedures SPP Systematic planning process

SS Surrogate spike

UFP Uniform Federal Policy

### **Definitions**

**Accuracy.** The degree of agreement between an observed value and an accepted reference value. Accuracy includes a combination of random error (precision) and systematic error (bias), components which are due to sampling and analytical operations. Examples of QC measures for accuracy include PT samples, matrix spikes, laboratory control samples (LCSs), and equipment blanks.

**Aliquot.** A measured portion of a sample taken for analysis.

**Analyte.** A property which is to be measured.

**Analytical replicates.** Injecting multiple aliquots of the same sample extract or conducting multiple measurements on the same sample using the same analytical system to evaluate analytical precision.

**Audit (quality).** A systematic and independent examination to determine whether QA/QC and technical activities are being conducted as planned and whether these activities will effectivelyachieve quality objectives.

**Blank.** A sample subjected to the usual analytical or measurement process to establish a zero baseline or background value. A sample that is intended to contain none of the analytes of interest. A blank is used to detect contamination during sample handling, preparation, and/or analysis.

**Bottle blank.** Sample designed to evaluate contamination introduced from the sample container(s) in a particular lot.

**Co-located samples.** See *field duplicates, co-located samples.* 

**Comparability.** The degree to which different methods or data agree or can be represented as similar. Comparability describes the confidence that two data sets can contribute to a common analysis and interpolation.

**Confirmatory analysis.** The process of generating sufficient evidence to ensure that a result for a specific sample is valid. Analytes must be identified correctly in order to be quantified. The identity and quantity of residues should be confirmed. Analytical methods which lack specificity demand confirmation. This confirmation should be accomplished through an accompanying method with greater specificity.

Continuing calibration verification. A check of the initial calibration that is performed during the course of an analytical shift at period intervals using a calibration check standard. Continuing calibration verification applies to both external standard and internal standard calibration techniques, as well as to linear and nonlinear calibration models. The purpose is to assess the continued capability of the measurement system to generate accurate and precise data over a period of time.

**Contractor.** Any organization or individual contracting to furnish services or items or to perform work

**Cooler temperature indicator.** A device that monitors the temperature inside the sample cooler. Examples may include a continuously recording thermostat, a temperature strip that notes when a maximum temperature has been exceeded, or a shipping container temperature blank.

**Data deliverable.** Reports of analytical results from the laboratory. There are three levels of data deliverables, from most limited to most complete: (1) tabulated sample results; (2) tabulated sample results with QC results; and (3) tabulated sample results, QC results, and raw data printouts.

**Data quality indicators.** The quantitative statistics and qualitative descriptors that are used to interpret the degree of acceptability or utility of data to the user. The principal data quality indicators are precision, accuracy/bias, comparability, completeness, representativeness, and sensitivity.<sup>2</sup> Also referred to as data quality attributes.

**Data quality objectives.** Qualitative and quantitative statements derived from the DQO process, as defined by EPA QA/G-4. DQOs can be used as the basis for establishing the quality and quantity of data needed to support decisions.

**Data quality objectives process.** A systematic planning tool based on the scientific method that clarifies study objectives, defines the appropriate type, quantity, and quality of data, and specifies tolerable levels of potential decision errors needed to answer specific environmental questions and to support proper environmental decisions. The DQO process is one type of systematic planning process. See also *systematic planning process*.

**Data review.** The process of examining and/or evaluating data to varying levels of detail and specificity by a variety of personnel who have different responsibilities within the data management process. It includes verification, validation, and usability assessment.

**Definitive data.** Analytical data of known quality, concentration, and level of uncertainty. The levels of quality and uncertainty of the analytical data are consistent with the requirements for the decision to be made. Suitable for final decision-making.

**Equipment blank.** A sample of water free of measurable contaminants poured over or through decontaminated field sampling equipment that is considered ready to collect or process an additional sample. The purpose of this blank is to assess the adequacy of the decontamination process. Also called rinse blank or rinsate blank.

**Field blank.** A blank used to provide information about contaminants that may be introduced during sample collection, storage, and transport; also a clean sample, carried to the sampling site, exposed to sampling conditions, transported to the laboratory, and treated as an environmental sample.

**Field duplicate (replicate) samples.** 1) A generic term for two (or more) field samples taken at the same time in the same location. They are intended to represent the same population and are taken

<sup>&</sup>lt;sup>2</sup>The definition in the UFP-QS does not include sensitivity; however, sensitivity is considered a principal DQI in the Compendium.

through all steps of the analytical procedure in an identical manner and provide precision information for the data collection activity. 2) The UFP-QAPP recognizes two categories of field duplicate samples defined by the collection method: co-located field duplicates and subsample field duplicates. See also *field duplicates*, *co-located* and *field duplicates*, *subsample*.

**Field duplicate, co-located.** Two or more independent samples collected from side-by-side locations at the same point in time and space so as to be considered identical. These separate samples are said to represent the same population and are carried through all steps of the sampling and analytical procedures in an identical manner. These samples are used to assess precision of the total method, including sampling, analysis, and site heterogeneity. Examples of co-located field duplicates include ambient air monitoring samples, surface water grab samples, and side-by-side sample core soil samples.

**Field duplicate, subsample.** Duplicate (replicate) samples resulting from one sample collection at one sample location. For example, duplicate subsamples may be taken from one soil boring or sediment core.

**Field measurements.** Those activities associated with performing analyses or measurement in the field. They include in-situ testing (e.g., with a temperature probe), on-site analyses (e.g., turbidity readings), and field trailer/mobile lab analyses.

**Field sampling.** The set of procedures associated with the collection of environmental samples.

**Holding time.** The period of time a sample may be stored prior to its required analysis.

**Initial calibration.** Analysis of analytical standards at different concentrations that is used to define the linearity and dynamic range of the response of the analytical detector or method.

**Initial calibration low standard.** Calibration standard whose concentration is at the lowest value at which the analytical instrument is capable of producing acceptable qualitative and quantitative data; the lowest part of the calibration curve (i.e., the quantitation limit).

**Instrument blank.** An aliquot of analyte-free water or solvent processed through the instrumental steps of the measurement process to determine the presence of carryover from the previous analysis. Analysis does not include any sample preparation.

**Internal standard.** A standard added to a test portion of a sample in a known amount and carried through the entire determination procedure as a reference for calibrating and controlling the precision and bias of the applied analytical method.

**Laboratory control sample.** A sample of known composition prepared using reagent-free water or an inert solid that is spiked with analytes of interest at the midpoint of the calibration curve or at the level of concern. It is analyzed using the same sample preparation, reagents, and analytical methods employed for regular samples.

**Laboratory duplicates/replicates.** Two or more representative portions taken from one homogeneous sample by the laboratory and analyzed in the same laboratory. Laboratory duplicate

samples are quality control samples that are used to assess intralaboratory preparatory and analytical precision.

**Laboratory fortified blank.** A low-level LCS sample (e.g., at the quantitation limit) used to evaluate laboratory preparatory and analytical sensitivity and bias for specific compounds.

**Matrix spike.** A sample prepared by adding a known concentration of a target analyte to an aliquot of a specific homogenized environmental sample for which an independent estimate of the target analyte concentration is available. The matrix spike is accompanied by an independent analysis of the unspiked aliquot of the environmental sample. Spiked samples are used to determine the effect of the matrix on a method's recovery efficiency.

**Matrix spike duplicate.** A homogeneous sample used to determine the precision of the intralaboratory analytical process for specific analytes (organics only) in a sample matrix. Sample is prepared simultaneously as a split with the matrix spike sample, as each is spiked with identical, known concentrations of targeted analyte(s).

**Method blank.** A sample of a matrix similar to the batch of associated samples (when available) in which no target analytes or interferences are present at concentrations that impact the analytical results. It is processed simultaneously with samples of similar matrix and under the same conditions as the samples.

**Method detection limit studies.** A statistical determination that defines the minimum concentration of a substance that can be measured and reported with 99 percent confidence that the analyte concentration is greater than zero.

**Oversight.** The oversight process involves independent (outside of work process) internal and external assessment of the quality system and projects for conformance with requirements, effectiveness of requirements in maintaining quality, and taking (or ensuring or effecting) appropriate corrective action.

**Positive control sample.** A prepared standard which undergoes an analytical procedure at a specified frequency for the purpose of providing comparison with an unknown sample based on specified criteria, thereby monitoring recovery to assure that a test and/or its components are working properly and producing correct or expected results. This term is a generic term that can refer to a number or different QC samples which can be used as a "positive control" (e.g., Laboratory Control Sample, Matrix Spike).

**Precision.** The degree to which a set of observations or measurements of the same property, obtained under similar conditions, conform to themselves. Precision is usually expressed as standard deviation, variance, or range, in either absolute or relative terms. Examples of QC measures for precision include field duplicates, laboratory duplicates, matrix spike duplicates, analytical replicates, and internal standards.

**Proficiency testing sample** (sometimes called a performance evaluation (PE) sample). A sample, the composition of which is unknown to the laboratory or analyst, which is provided to that analyst or laboratory to assess capability to produce results within acceptable criteria. PT samples can fall

into three categories: (1) prequalification, conducted prior to a laboratory beginning project work, to establish initial proficiency; (2) periodic (e.g., quarterly, monthly, or episodic) to establish ongoing laboratory proficiency; and (3) batch-specific, which is conducted simultaneously with analysis of a sample batch. A PT sample is sometimes called a performance evaluation sample.

**PT sample, ampulated.** A PT sample that is received as a concentrate and must be diluted to volume before being treated as an analytical sample. It can only be single blind.

**PT sample, full volume.** A PT sample that is received by the laboratory ready to be treated as an analytical sample. It does not require dilution, therefore can be single or double blind.

**PT sample, site-specific.** A PT sample created using well-characterized contaminated media that is treated as an analytical sample by the laboratory to test its capabilities.

**Project quality objectives.** Qualitative and quantitative statements derived from a Systematic Planning Process (e.g., EPA QA/G-4 DQO process) that clarify study objectives, define the appropriate type of data, and specify tolerable levels of potential decision errors. PQOs will be used as the basis for establishing the quality and quantity of data needed to support decisions.

**Quality assurance.** An integrated system of management activities involving planning, implementation, assessment, reporting, and quality improvement to ensure that a process, item, or service is of the type and quality needed and expected by the client.

**Quality assurance project plan.** A formal document describing in comprehensive detail the necessary quality assurance, quality control, and other technical activities that must be implemented to ensure that the results of the work performed will satisfy the stated performance criteria.

**Quality control.** The overall system of technical activities that measure the attributes and performance of a process, item, or service against defined standards to verify that they meet the stated requirements established by the customer; operational techniques and activities that are used to fulfill requirements for quality; also the system of activities and checks used to ensure that measurement systems are maintained within prescribed limits, providing protection against "out of control" conditions and ensuring the results are of acceptable quality.

**Quality system.** A structured and documented management system describing the policies, objectives, principles, organizational authority, responsibilities, accountability, and implementation plan of an organization for ensuring quality in its work processes, products (items), and services. The quality system provides the framework for planning, implementing, and assessing work performed by the organization and for carrying out the required QA and QC.

**Readiness review.** A systematic, documented review of the readiness for the startup or continued use of a facility, process, or activity. Readiness reviews are typically conducted before proceeding beyond project milestones and prior to initiation of a major phase of work.

**Reagent blank.** An aliquot of water or solvent free of measurable contaminants analyzed with the analytical batch and containing all the reagents in the same volume as used in the processing of the samples. The method blank goes through preparatory steps; the reagent blank does not.

**Representativeness.** A measure of the degree to which data accurately and precisely represent a characteristic of a population, a parameter variation at a sampling point, a process condition, or an environmental condition.

**Requirement.** A formal statement of a need and the expected manner in which it is to be met; documented statements that specify activities that must be done; the mandated activities.

**Screening data.** Analytical data of known quality, concentration, and level of uncertainty. The levels of quality and uncertainty of the analytical data are consistent with the requirements for the decision to be made. Screening data are of sufficient quality to support an intermediate or preliminary decision but must eventually be supported by definitive data before a project is complete.

**Secondary data.** Data not originally collected for the purpose for which they are now being used. In addition, the level of QA/QC provided at the time of the original data collection may be unknown.

**Sensitivity.** The capability of a test method or instrument to discriminate between measurement responses representing different levels (e.g., concentrations) of a variable of interest. Examples of QC measures for determining the sensitivity include laboratory-fortified blanks, a method detection limit study, and initial calibration low standards at the quantitation limit.

**Shipping container temperature blank.** A container of water designed to evaluate whether or not samples were adequately cooled during sample shipment.

**Split sample.** Two or more representative portions taken from one sample in the field or laboratory, analyzed by at least two different laboratories and/or methods. Prior to splitting, a sample is mixed (except volatiles, oil and grease, or when otherwise directed) to minimize sample heterogeneity. These are quality control samples used to assess precision, variability, and data comparability between different laboratories. (Split samples should be used when accompanied by a PT sample.)

**Stakeholders.** Individuals or groups of individuals with a strong interest in the Agency's work and policies. This includes "affected parties" (individuals or groups directly affected by EPA policies or decisions).

**Standard Operating Procedures.** A written document that details the method for an operation, analysis, or action with thoroughly prescribed techniques and steps and that is officially approved as the method for performing certain routine or repetitive tasks.

**Storage blank.** Sample composed of water free of measurable contaminants and stored with a sample set in the same kind of sample container. Storage begins upon receipt of sample shipment at the laboratory. The storage blank is analyzed at the end of the sample storage period to assess cross-contamination occurring during sample storage (typically analyzed only for volatile organic compounds).

**Surrogate spike or analyte.** A pure substance with properties that mimic the analyte of interest (organics only). Surrogates are brominated, fluorinated, or isotopically labeled compounds unlikely

to be found in environmental samples. These analytes are added to samples to evaluate analytical efficiency by measuring recovery.

**Systematic planning process.** Systematic planning is a process that is based on the scientific method and includes concepts such as objectivity of approach and acceptability of results. Systematic planning is based on a common sense, graded approach to ensure that the level of detail in planning is commensurate with the importance and intended use of the work and the available resources. This framework promotes communication among all organizations and individuals involved in an environmental program. Through a systematic planning process, a team can develop acceptance or performance criteria for the quality of the data collected and for the quality of the decision.

**Usability assessment.** Evaluation of data based upon the results of validation and verification for the decisions being made. In the usability step, reviewers assess whether the process execution and resulting data meets quality objectives based on criteria established in the QAPP.

**Validation.** Confirmation by examination and provision of objective evidence that the particular requirements for a specific intended use are fulfilled. Validation is a sampling and analytical process evaluation that includes evaluating compliance with methods, procedures, or contracts, and comparison with criteria based upon the quality objectives developed in the project QAPP. The purpose of validation is to assess the performance associated with the sampling and analysis to determine the quality of specified data. [Compliance with method, procedural, and contractual requirements. Comparison to project quality criteria from the QAPP.]

**Verification.** Confirmation by examination and provision of objective evidence that the specified requirements (sampling and analytical) have been completed. This is to be a completeness check.

**Volatile organic compound trip blank**. A clean sample of water free of measurable contaminants that is taken to the sampling site and transported to the laboratory for analysis without having been exposed to sampling procedures. Analyzed to assess the contamination introduced during sample shipment. Typically analyzed only for volatile organic compounds.

# **Bibliography**

Environmental Data Quality Workgroup, 2003. Quality Systems Manual for Environmental Laboratories, Version 2.

EPA, 1993. Interim Final Guidance for Planning for Data Collection in Support of Environmental Decision Making Using the Data Quality Objectives Process (QAMS, EPA QA/G-4).

EPA, February 1994. *USEPA Contract Laboratory Program National Functional Guidelines for Inorganic Data Review* (EPA-540/R-94-013, PB94-963502).

EPA, February 1998. *EPA Guidance for Quality Assurance Project Plans* (EPA QA/G-5, EPA 600/R-98/018).

EPA, July 16, 1998. *Policy and Program Requirements for the Mandatory Agency-Wide Quality System* (EPA Order 5360.0 CHG 1).

EPA, October 1999. *USEPA Contract Laboratory Program National Functional Guidelines for Organic Data Review* (EPA-540/R-99-008, PB99-963506).

EPA, June 2001. Draft Final Contract Laboratory Program Guidance for Field Samplers (EPA-540-R-00-003).

EPA, June 2001. USEPA Contract Laboratory Program National Functional Guidelines for Low Concentration Organic Data Review (EPA-540-R-00-006).

EPA, Environmental Data Registry (EDR 6.0, 2001). http://www.epa.gov/edr/.

EPA Region 1, September 1999. Region 1, EPA- New England Compendium of Quality Assurance Project Plan Guidance, Final.

EPA Region 3, September 1996. Quality Management Plan for EPA Region III (RQMP\96-001).

EPA Region 3. EPA Region III QA Directives.

European Commission on Co-ordinated Analytical Control, 2000. *Quality Control Procedures for Pesticide Residue Analysis*.

Intergovernmental Data Quality Task Force, 2005. *Uniform Federal Policy for Implementing Environmental Quality Systems*, Version 2.

Intergovernmental Data Quality Task Force, March 2005. *Uniform Federal Policy for Quality Assurance Project Plans*.

National Environmental Laboratory Accreditation Conference, July 1999. NELAC Standards.

National Environmental Laboratory Accreditation Conference, June 2000. NELAC Standards.

Naval Facilities Engineering Command, September 1999. *Navy Installation Restoration Chemical Data Quality Manual* (IR CDQM).

Wagner, R.E., and Kotas, W. (eds.), 1992. *Guide to Environmental Analytical Methods, 2<sup>nd</sup> edition*. Genium Publishing Corporation: Schenectady, New York.