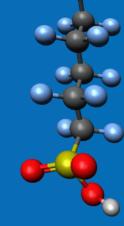


# EPA PFAS INNOVATIVE TREATMENT TEAM (PITT) FINDINGS ON PFAS DESTRUCTION TECHNOLOGIES



**Tim Watkins** 

Acting Director, Center for Public Health and Environmental Assessment US EPA Office of Research and Development

**BOSC Executive Committee Meeting** 

September 30, 2021



# Outline

- Summary of the PFAS Innovative Treatment Team (PITT)
  - Concept
  - Goals
  - Approach
  - Results
- PITT Experiences Working in Communities



# **PFAS Innovative Treatment Team (PITT)**

- Full-time team of multi-disciplined EPA research staff
- Focused efforts and expertise on a single problem: how to remove, destroy, and test PFAS-contaminated media and waste
- For 6 months, the PITT worked to achieve the following goals:
  - Assess current and emerging destruction methods being explored by EPA, universities, other research organizations and industry
  - Explore the efficacy of methods while considering byproducts to avoid creating new environmental hazards
  - Evaluate methods' feasibility, performance and costs to validate potential solutions



# **PITT Goals**

- Develop a "Toolbox" of reviewed solution(s) for the destruction of PFAS in media and contaminated waste to meet the needs of EPA programs and regions, states and tribes, federal agencies, and industry
  - Traditional (combustion) destruction
    - Temperature and time conditions for C-F bond breakage
    - Performance of flue gas cleaning systems
    - Analysis of byproducts
  - Innovative (high risk), non-traditional approaches
    - Destruction performance
    - Byproducts
- Provide decision makers with state of the science data on incineration effectiveness enabling them to better manage end-of-life disposal of PFAScontaining materials





## **PFAS Sources Considered**

- Biosolids, sludge
- Aqueous film forming foam (AFFF)contaminated soils
- AFFF concentrate, spent AFFF
- Municipal Waste Combustors (MWCs), landfills, landfill leachate
- Spent granular activated carbon (GAC), anion exchange resins





## **Non-Combustion Technologies Selected**

- Chemical
- Biological
- Plasma
- Mechanochemical
- Sonolysis
- Ebeam
- UV
- Supercritical water oxidation
- Deep well injection
- Sorption/stabilization
- Electrochemical
- Landfill
- Land application
- Pyrolysis \*

## **Assessment Factors:**

- Technology readiness
- Applicability
- Cost
- Required development remaining
- Risk/reward of technology adoption **Assessment Methods:**
- Subject matter expert discussions
- Literature reviews
- PITT discussions

Technologies selected for further investigation



## PITT Introductory Paper on Four Innovative Technologies Studied

- PFAS problem
- 5 waste characteristics
- 4 innovative technologies
- Crosswalk of wastes and technologies
- Technology readiness level

## TRLs of Technology & PFAS Matrices

	Electrochemical Oxidation	SCWO	Mechanochemical degradation	Pyrolysis
Spent GAC / AEX	TRL 4 <sup>1</sup> (GAC Only)	N/A <sup>11</sup>	TRL 2 <sup>9,11</sup>	TRL 111
Soils	TRL 1 <sup>2</sup>	N/A <sup>11</sup>	TRL 5/69	TRL 111
Biosolids / Sludges	N/A <sup>11</sup>	TRL 6 <sup>5</sup>	TRL 111	TRL 7 <sup>10</sup>
Spent and unused AFFF	TRL 4/6 <sup>1, 3</sup>	TRL 7 <sup>5-8</sup>	TRL 3/4 <sup>9</sup>	N/A <sup>11</sup>
Landfill Leachate	TRL 4 <sup>4</sup>	TRL 4 <sup>7</sup>	N/A <sup>11</sup>	N/A <sup>11</sup>

#### Phase TRL Description

	-S	1	Basic Principles observed		
Deployment Development Research	searc	2	Technology concept formulated		
	Re	3	Experimental proof of concept		
	4	Technology validated in lab			
	ndola	5	Technology validated in relevant environment		
	6	Technology demonstrated in relevant environment			
	ent	7	System prototype demonstration in operational environment		
	loym	8	System complete and qualified		
	Dep	9	Actual system proven in operational environment		
	https://www.twi-global.com/technical-				
knowledge/faqs/technology-readiness-levels					

## BASIS

<sup>1</sup> AECOM
<sup>2</sup> Skinn 2019
<sup>3</sup> Schaefer et al 2019
<sup>4</sup> Pierpaoli et al 2020
<sup>5</sup> 374Water
<sup>6</sup> General Atomics
<sup>7</sup> Aquarden
<sup>8</sup> Battelle
<sup>9</sup> EDL
<sup>10</sup> BioForceTech
<sup>11</sup> PITT



https://www.epa.gov/chemical-research/pfas-innovative-

### treatment-team-pitt



#### INNOVATIVE PFAS DESTRUCTION TECHNOLOGY: SUPERCRITICAL WATER OXIDATION

#### Background

Various industries have produced and used PFAS since the mid-20th century. Per- and polyfluoroalkyl substances (PEAS) are found in consumer and industrial products including non-stick coatings, waterproofing materials, and manufacturing additives. PFAS are stable and resistant to natural destruction in the environment, leading to their pervasive presence in groundwater, surface waters. drinking water and other environmental media (e.g., soil) in some localities. Certain PFA5 are also bioaccumulative and the blood of most US citizens contains detectable levels of several PEAS. The toxicity of PEAS is a subject of current study and enough is known to motivate efforts to limit environmental release and human exposure (EPA. 2020). To protect human health and the environment, EPA researchers are identifying technologies that destroy PFAS in liquid and solid waste streams including concentrated and spent (used) fire-fighting foam, biosolids, soils, and landfill leachate. These technologies should be readily available, cost effective, and produce little to no hazardous residuals or byproducts. The capability to decompose an array of complex molecular structures simultaneously make SuperCritical Water Oxidation (SCWO) an ideal candidate for further development.

#### Supercritical Water Oxidation: Technology Overview

Supercritical water ovidation (SCMO) is a process which can be utilized to destroy hazardous waste compounds. Water above a temperature of 705 "F and pressure of 221.1 bar is considered "supercritical", a special state of water where certain chemical oxidation processes are accelerated. Since the 1980's. SCWO has been used successfully to treat halogenated waste materials (containing fluorine, chlorine, bromine, or iodine) including polychlorinated biphenyls (PCBs) (Abala et al., 2001; Kim et al., 2010). Organic compounds, usually insoluble in liquid water, are highly soluble in supercritical water. In the presence of an oxidizing agent (such as oxygen). supercritical water dissolves and oxidizes various hazardous organic pollutants. Implementation of SCWO at scale has been limited by several technical challenges

#### SuperCritical Water 221.1 Bar 3,210 PSI 705"F Liquir Water

#### Figure 1. SCWO reactions occur above the critical point of er. Image eredit: Jonathan Kamler

including the buildup of corrosive gases during the oxidation reaction, the precipitation of salts, and the high energy requirements

#### Destruction and Removal Efficiency

mperature

As an alternative to disposal of PFAS-laden material in a landfill or combustion in an incinerator, SCWO purports to destroy PFAS by breaking the strong carbon-fluorine bonds and decompose the material into a non-toxic waste stream. SCWO's previous applications to destroy chemical warfare agents, PCBs, halogenated compounds makes it a potential, but currently unproven, alternative for PFAS destruction (Marcono et al. 2004; Mitton et al., 2001). Jama et al., (2020) reported greater than 99% destruction of 12 PFAS. from 3.6 µg/L to <0.036 µg/L from a landfill leachate. These data are preliminary and future experiments analyzing for more PFAS will help to understand if high destruction efficiencies can be expected for complex liquid wastes

#### Research Gans

Technical challenges to implementation of SCWO are presented by the high pressures and temperatures causing potential system degradation and maintenance

## NNOVATIVE PFAS DESTRUCTION TECHNOLOGY:

ELECTROCHEMICAL OXIDATION

nd polyfluoroalkyl substances

igs, waterproofing materials, and

PFAS are stable and resistant to

environmental media (e.g., soil)

h PFAS are also bioaccumulative

e toxicity of PFAS is a subject of

h is known to motivate efforts to

streams including concentrated

and produce little to no hazardous

Electrochemical Oxidation (EC) has

hising technology that may be able

ints with further development,

ation: Technology Overview

trical currents passed through a

is PFAS, has been demonstrated a

(Nzeribe et al. 2019). Advantages

ants. EC treatment of persistent

costs; operation at ambient

Loxidants as additives (Garcia-

nineral build up on the anode, high

st al. 2019; Nzeribe et al. 2019)

mitations. EC may be a promising

n a mobile unit : and no

2018). Limitations of this

otential generation of toxic

destruction of some PFAS,

otential volatilization of

ruction in certain instances

n (EC) is a water treatment

ting foam, biosolids, soils, and

schoologies should be readily

ise and human exposure (EPA,

s citizens contains detectable

environment, leading to their

umer and industrial products

bundwater, surface waters,

Research **BRIEF** 

because of its demonstrated ability to destroy PFAS with lower energy demands than thermal incineration. roduced and used PFAS since the

:kground

erview

ious industries have produced and used PFAS since the

uding non-stick coatings, waterproofing materials, and

sufacturing additives. PFAS are stable and resistant to

king water and other environmental media (e.g., soil)

me localities. Certain PFAS are also bioaccumulative

the blood of most US citizens contains detectable

els of several PFAS. The toxicity of PFAS is a subject of

rent study and enough is known to motivate efforts to

0). To protect human health and the environment, EPA

sarchers are identifying technologies that destroy PEAS

guid and solid waste streams including concentrated

ifill leachate. These technologies should be readily

duals or byproducts. One potential technology to

chanochemical Degradation: Technology

D describes the mechanism of destruction that

-milling device (Cagnetta, Huang et al. 2016).

considered a "greener" method compared to

duce radicals, electrons, heat, and even plasma

kavama 2010) that react with PFAS to produce

echanochemical degradation (MCD).

spent (used) fire-fighting foam, biosolids, soils, and

lable, cost effective, and produce little to no hazardous

rediate PFAS-contaminated solid or semi-solid matrices

sistent organic pollutants undertake in a high-energy

t environmental release and human exposure (EPA

ural destruction in the environment, leading to their

vasive presence in groundwater, surface waters,

-20th century. Per- and polyfluoroalkyl substances

AS) are found in consumer and industrial products,




Figure 1. Mechanisms of EC.

As shown in Figure 1, both direct and indirect exidation mechanisms are possible, although the mechanisms that occur vary with the specific PFAS. Direct oxidation can result by electron transfer from the PFAS compound to the anode, while indirect mechanisms involve

electrochemically-created, powerful oxidants known as radicals (such as the hydroxyl radical, OH:, shown in Figure 1). Through a series of reactions, intermediate products are separated from the parent compound and subsequently defluorinated (Schaefer et al. 2019; Zhuo et al. 2012: Nzeribe et al. 2019). The speed of EC treatment of PFAS is dependent on several variables, includingelectrode composition and surface area; initial PFAS concentration; desired level of treatment; voltage; and co-contaminants. Treatment duration using twodimensional electrodes is expected to be on the order of hours: however, recent advances including development of a reactive EC membrane system may be able to reduce the treatment time to seconds (Le et al. 2019). It is important to note that most of the testing completed to date has used laboratory control waste streams, i.e. clean waters spiked with PFAS rather than real-world waste streams. Real-world waste streams may require

**,EPA** Research BRIEF

> INNOVATIVE PFAS DESTRUCTION TECHNOLOGY: MECHANOCHEMICAL DEGRADATION

> > inorganic fluoride compounds and graphite (Wang et al., 2019)




Figure 1: Ball impacts create radicals from co-milling materials and localized high temperatures that mineralize PFAS.

#### Destruction and Removal Efficiency

MCD has shown promise at the benchtop and pilot scale and has the potential to be an alternative to incinerating solids containing persistent organic pollutants. A recent study by one commercial company showed destruction of greater than 99 percent of persistent organic pollutants in about six tons of soil in an hour with a transportable MCD setup (Bolan et al., 2020), but their work with PEAS is still in its preliminary stages. MCD also has the potential to produced gaseous PFAS emissions but these products of incomplete destruction (PIDs) have not yet been assessed. MCD could also be a unit operation in series with other treatment technologies, processing ash from an incineration unit or treated biosolids from a pyrolysis/gasification unit.

#### Research Gaps

chanochemical degradation (MCD) does not require Further research into the destruction of PFAS with MCD vents or high temperatures to remediate solids and can is needed to understand the effects of various matrices, the function of different co-milling reagents, the rnatives (Bolan et al. 2020). Co-milling reagents like noteotial for loss of volatile PEAS and performance at a, potassium hydroxide, or calcium oxide are added to field application scales. MCD methods for destruction of a react with the fluorine and to produce highly reactive persistent organic pollutants perform best with dry. ditions. The crystalline structures of the co-milling sandy soil and the efficiency decreases as the soil gents are crushed and sheared by the high energy becomes more clay-like. Co-milling reagents and other acts from the stainless-steel milling balls in the rotating conditions can be modified to provide high efficiencies sel (Figure 1). Research has found that these collisions but the destruction of PFAS in a variety of soils has not been fully studied yet. A large scale PFAS remediation project has not yet been undertaken, so design

## ,EPA Research BRIEF

#### INNOVATIVE PFAS DESTRUCTION TECHNOLOGY: PYROLYSIS AND GASIFICATION

#### :kground

ous industries have produced and used PFAS since the 20th century. Per- and polyfluoroalkyl substances \S) are found in consumer and industrial products. uding non-stick coatings, waterproofing materials, and sufacturing additives. PFAS are stable and resistant to ural destruction in the environment, leading to their vasive presence in groundwater, surface waters. king water and other environmental media (e.g., soil) ome localities. Certain PFAS are also bioaccumulative the blood of most US citizens contains detectable is of several PFAS. The toxicity of PFAS is a subject of ent study and enough is known to motivate efforts to t environmental release and human exposure (EPA, 0). To protect human health and the environment, EPA archers are identifying technologies that destroy PFAS quid and solid waste streams including concentrated pent (used) fire-fighting foam, biosolids, soils, and Ifill leachate. These technologies should be readily lable cost effective and produce little to no bazardous duals or byproducts. Pyrolysis and gasification have n identified as promising technologies that may be able teet these requirements with further development, ing, and demonstrations.

#### olysis/Gasification: Technology Overview

alysis is a process that decomposes materials at ierately elevated temperatures in an oxygen-free ironment. Gasification is similar to pyrolysis but uses Il quantities of oxygen, taking advantage of the partial ibustion process to provide the heat to operate the cess. The oxygen-free environment in pyrolysis and the oxygen environment of gasification distinguish these iniques from incineration. Pyrolysis, and certain forms asification, can transform input materials, like biosolids, a biochar while generating a hydrogen-rich synthetic (syngas).

h biochar and syngas can be valuable products. Biochar many potential applications and is currently used as a amendment that increases the soil's capacity to hold er and nutrients, requiring less irrigation and fertilize



Figure 1. Biosolids, from wastewater to beneficial use

on crops. Syngas can be used on-site as a supplemental fuel for biosolids drying operations, significantly lowering energy needs. As an additional advantage, pyrolysis and gasification require much lower air flows than incineration, which reduces the size and canital expense of air pollution control equipment.

PFAS have been found in effluent and solid residual (sewage sludge) streams in wastewater treatment plants (WWTPs),2-6 prompting increasing concern over managment of these materials. In the U.S., WWTP solids have typically been managed in one of three ways: (1) treatment to biosolids followed by land-application; {2} disposal at a lined landfill; or (3) destruction (burning) in a sewage sludge incinerator. WWTP solids are rich in nutrients and the most common U.S. practice is to aerobically or anaerobically digest it to produce a stabilized biosolid product that can be land-applied as fertilizer.7,8 This is done because the nutrients in biosolids deliver nitrogen, phosphorous, and other trace

metals that are beneficial for crops and soil (Figure 1).



### **Electrochemical Oxidation**



### **Pyrolysis & Gasification**

8

## **EPA** United States Environmental Protection Summary of PITT Findings and Accomplishments

- The PITT was successful in significantly accelerating research to evaluate "traditional" thermal treatment of PFAS waste and catalyzing research to identify and evaluate potential innovative approaches for PFAS waste treatment.
- Preliminary results in laboratory and pilot-scale treatment systems demonstrate up to 99% loss of the initial PFAS compounds in the contaminated waste.
  - Still unknown, however, is what PFAS byproducts, if any, are formed.
- PITT efforts also drove the development of new PFAS measurement methods to be used to characterize air emissions sources and evaluate efficacy of PFAS destruction/removal technologies
  - Stationary source air emissions test method Other Test Method 45 (OTM 45)
- PITT scientists contributed to recently released EPA "Interim Guidance on Destroying and Disposing of Certain PFAS and PFAS-Containing Materials That Are Not Consumer Products"
  - <u>https://www.epa.gov/pfas/interim-guidance-destroying-and-disposing-certain-pfas-and-pfas-containing-materials-are-not</u>



# **Building Upon the PITT**

- Continue laboratory and pilot-scale research and development efforts on:
  - Non-combustion, innovative technologies
  - Thermal/combustion technologies
- Identify potential fluorinated byproducts formed during the application of these treatment approaches (non-target compound analyses)
- Exploring opportunities for field sampling at industrial and utility facilities
  - Wastewater Treatment/Sewage Sludge Incineration
  - Municipal Waste Combustion
  - Hazardous Waste Incineration



# PITT Experience with Working in Communities

# PITT Experiences with Working in Communities

- The PITT attempted two field studies to evaluate PFAS treatment/destruction technologies
  - Municipal Waste Combustor facility in Rahway NJ cancelled due to community concerns
  - Pyrolysis Biosolids Treatment facility in Redwood City CA completed but with reduced scope
- Communications and Community Engagement
  - Develop communications materials (Desk Statement, Background, Q&As) which were reviewed, edited and approved by ORD, EPA Regions, and Office of Public Affairs.
  - Focused communication on a few key stakeholders, but decision to not communicate widely in advance of testing
- Challenges
  - PITT initiated in April with a 6-month timeline limited time for community engagement
  - Inaccurate or misinformed coverage from the press

# **PITT Experiences with Working in Communities**

## **Lessons Learned**

- Greater recognition to cumulative impacts in community
- Ensure sufficient time for community engagement and communications
- Consider proactive communications to control key messages
  - Purpose of the study
  - Post study plans and actions
- Strong partnerships are critical
  - EPA Region
  - State
  - Facility

Lessons Learned from PITT experience applied as ORD completed a field study in August at a wastewater treatment plant in Cedar Rapids, IA



## Contacts

## **Brian Gullett**

Lead, PITT Team Center for Environmental Measurement and Modeling US EPA Office of Research and Development 919-541-1534 <u>Gullett.Brian@epa.gov</u>

## Tim Watkins

Acting Director Center for Public Health and Environmental Assessment US EPA Office of Research and Development 919-541-5114 Watkins.Tim@epa.gov

## https://www.epa.gov/chemical-research/pfas-innovative-treatment-team-pitt

The views expressed in this presentation are those of the author and do not necessarily represent the views or policies of the US EPA. Any mention of trade names, products, or services does not imply an endorsement by the US Government or EPA. EPA does not endorse any commercial products, services, or enterprises.